


Doing Business 2014

Understanding Regulations for Small and Medium-Size Enterprises



Comparing Business Regulations for Domestic Firms in 189 Economies

11тн EDITION

A World Bank Group Corporate Flagship

© 2013 International Bank for Reconstruction and Development/The World Bank 1818 H Street NW, Washington, DC 20433 Telephone: 202-473-1000; Internet: www.worldbank.org

Some rights reserved 1 2 3 4 15 14 13 12

A copublication of The World Bank and the International Finance Corporation.

This work is a product of the staff of The World Bank with external contributions. Note that The World Bank does not necessarily own each component of the content included in the work. The World Bank therefore does not warrant that the use of the content contained in the work will not infringe on the rights of third parties. The risk of claims resulting from such infringement rests solely with you.

The findings, interpretations, and conclusions expressed in this work do not necessarily reflect the views of The World Bank, its Board of Executive Directors, or the governments they represent. The World Bank does not guarantee the accuracy of the data included in this work. The boundaries, colors, denominations, and other information shown on any map in this work do not imply any judgment on the part of The World Bank concerning the legal status of any territory or the endorsement or acceptance of such boundaries.

Nothing herein shall constitute or be considered to be a limitation upon or waiver of the privileges and immunities of The World Bank, all of which are specifically reserved.

Rights and Permissions



This work is available under the Creative Commons Attribution 3.0 Unported license (CC BY 3.0) http://creative commons.org/licenses/by/3.0. Under the Creative Commons Attribution license, you are free to copy, distribute, transmit, and adapt this work, including for commercial purposes, under the following conditions:

Attribution—Please cite the work as follows: World Bank. 2013. *Doing Business 2014: Understanding Regulations for Small and Medium-Size Enterprises*. Washington, DC: World Bank Group. DOI: 10.1596/978-0-8213-9984-2. License: Creative Commons Attribution CC BY 3.0

Translations—If you create a translation of this work, please add the following disclaimer along with the attribution: *This translation was not created by The World Bank and should not be considered an official World Bank translation. The World Bank shall not be liable for any content or error in this translation.*

All queries on rights and licenses should be addressed to World Bank Publications, The World Bank Group, 1818 H Street NW, Washington, DC 20433, USA; fax: 202-522-2625; e-mail: pubrights@worldbank.org.

Additional copies of all 11 editions of Doing Business may be purchased at www.doingbusiness.org.

ISBN (paper): 978-0-8213-9984-2 ISBN (electronic): 978-0-8213-9983-5 DOI: 10.1596/978-0-8213-9984-2

Cover design: The Word Express




Doing Business 2014

Understanding Regulations for Small and Medium-Size Enterprises

Comparing Business Regulations for Domestic Firms in 189 Economies

A World Bank Group Corporate Flagship



Resources on the Doing Business website

Current features

News on the Doing Business project http://www.doingbusiness.org

Rankings

How economies rank—from 1 to 189 http://www.doingbusiness.org/rankings

Data

All the data for 189 economies—topic rankings, indicator values, lists of regulatory procedures and details underlying indicators

http://www.doingbusiness.org/data

Reports

Access to Doing Business reports as well as subnational and regional reports, reform case studies and customized economy and regional profiles http://www.doingbusiness.org/reports

Methodology

The methodologies and research papers underlying *Doing Business http://www.doingbusiness.org/methodology*

Research

Abstracts of papers on *Doing Business* topics and related policy issues *http://www.doingbusiness.org/research*

Doing Business reforms

Short summaries of DB2014 business regulation reforms, lists of reforms since DB2008 and a ranking simulation tool *http://www.doingbusiness.org/reforms*

Historical data

Customized data sets since DB2004 http://www.doingbusiness.org/custom-query

Law library

Online collection of business laws and regulations relating to business and gender issues

http://www.doingbusiness.org/law-library http://wbl.worldbank.org

Contributors

More than 10,200 specialists in 189 economies who participate in *Doing Business http://www.doingbusiness.org/contributors/ doing-business*

Entrepreneurship data

Data on business density (number of newly registered companies per 1,000 working-age people) for 139 economies http://www.doingbusiness.org/data/ exploretopics/entrepreneurship

Distance to frontier

Data benchmarking 189 economies to the frontier in regulatory practice http://www.doingbusiness.org/data/distance-to-frontier

Information on good practices

Showing where the many good practices identified by *Doing Business* have been adopted http://www.doingbusiness.org/data/ good-practice

Doing Business iPhone App

Doing Business at a Glance presents the full report, rankings and highlights from each indicator for the iPhone, iPad and iPod touch

http://www.doingbusiness.org/specialfeatures/iphone

Contents

FFE	

Overview About Doing Business: measuring for impact 20

1

Preface

30 Research on the effects of business regulations

Case studies

41	Why are minimum capital requirements a concern for entrepreneurs?
46	What role should risk-based inspections play in construction?
52	Tackling high electricity connection costs: Trinidad and Tobago's new approach
56	Implementing electronic tax filing and payments in Malaysia
60	Implementing trade single windows in Singapore, Colombia and Azerbaija
66	Improving court efficiency: the Republic of Korea's e-court experience

Doing Business 2014 is the 11th in a series of annual reports investigating the regulations that enhance business activity and those that constrain it. Doing Business presents quantitative indicators on business regulations and the protection of property rights that can be compared across 189 economies-from Afghanistan to Zimbabwe—and over time.

Regulations affecting 11 areas of the life of a business are covered: starting a business, dealing with construction permits, getting electricity, registering property, getting credit, protecting investors, paying taxes, trading across borders, enforcing contracts, resolving insolvency and employing workers. The employing workers data are not included in this year's ranking on the ease of doing business.

Data in *Doing Business 2014* are current as of June 1, 2013. The indicators are used to analyze economic outcomes and identify what reforms of business regulation have worked, where and why.

Topic notes Starting a business Dealing with construction permits 82 Getting electricity 86 Registering property 90 Getting credit 96 Protecting investors 100 Paying taxes 105 Trading across borders Enforcing contracts 114 Resolving insolvency 118 Annex: employing workers 123 References 130 Data notes 155 Ease of doing business and distance to frontier Summaries of Doing Business reforms in 2012/13 159 173 Country tables 237 Employing workers data 248 Acknowledgments

Preface

A thriving private sector—with new firms entering the market, creating jobs and developing innovative products-contributes to a more prosperous society. Governments play a crucial role in supporting a dynamic ecosystem for firms. They set the rules that establish and clarify property rights, reduce the cost of resolving disputes and increase the predictability of economic transactions. Without good rules that are evenly enforced, entrepreneurs have a harder time starting and growing the small and medium-size firms that are the engines of growth and job creation for most economies around the world.

Doing Business 2014 is the 11th in a series of annual reports benchmarking the regulations that affect private sector firms, in particular small and medium-size enterprises. The report presents quantitative indicators on 11 areas of business regulation for 189 economies. Four economies have been added this year—Libya, Myanmar, San Marino and South Sudan. The data are current as of June 2013.

The Doing Business project aims to deliver a body of knowledge that will catalyze reforms and help improve the quality of the rules underpinning the activities of the private sector. This matters because in a global economy characterized by constant change and transformation, it makes a difference whether the rules are sensible or excessively burdensome, whether they create perverse incentives or help establish a level playing field, whether they safeguard transparency and encourage adequate levels of competition. To have a tool that allows economies to track progress over time and with respect to each other in the development of the building blocks of a good business environment is crucial for the creation of

a more prosperous world, with increased opportunities for everyone

We have been excited to see a global convergence toward good practices in business regulations. The data show that economies in all regions of the world and of all income levels have made important strides in improving the quality of the rules underpinning private sector activity. This year the findings have been even more encouraging—low-income economies have improved their business regulations at twice the rate that high-income economies have.


These developments support the twin World Bank Group goals of ending extreme poverty and boosting shared prosperity. By providing useful insights into good practices worldwide in business regulations, Doing Business helps mobilize policy makers to reduce the cost and complexity of government procedures and to improve the quality of institutions. Such change serves the underprivileged the most-where more firms enter the formal sector, entrepreneurs have a greater chance to grow their businesses and produce jobs, and workers are more likely to enjoy the benefit of regulations such as social protections and safety regulations.

We encourage you to give feedback on the *Doing Business* website (http://www. doingbusiness.org) and join the conversation as we shape the project in the years to come to make it a more effective mechanism for better business regulation.

Sincerely,

mula

Sri Mulyani Indrawati Managing Director World Bank Group



Overview

Regulation is a reality from the beginning of a firm's life to the end (figure 1.1). Navigating it can be complex and costly. On average around the world, starting a business takes 7 procedures, 25 days and costs 32% of income per capita in fees. But while it takes as little as 1 procedure, half a day and almost nothing in fees in New Zealand, an entrepreneur must wait 208 days in Suriname and 144 in República Bolivariana de Venezuela.

And this is just the tip of the iceberg. Consider what the new firm must go through to complete other transactions at the average level of time and effort required around the world. Preparing, filing and paying the firm's annual taxes could take up another 268 hours of its staff's time. Exporting just one shipment of its final products could take 6 documents, 22 days and more than \$1,500. If the firm needs a simple warehouse, getting the facility ready to start operating could take 26 procedures and 331 days more—to buy the land, register its ownership, build the warehouse and get electricity and other utility connections. Having sorted out these initial formalities, if the firm becomes embroiled in a legal dispute with one of its suppliers or customers, resolving the dispute could mean being stuck in court for 622 days, with costs amounting to 35% of the value of the claim.

To operate and expand, the firm will need financing—from shareholders or from creditors. Raising money in the capital market is easier and less costly where minority shareholders feel protected from self-interested transactions by large shareholders. Good corporate governance rules can provide this kind of protection. But among the 189 economies covered by *Doing Business*, 46 still have only very limited requirements for disclosing majority shareholders' conflicts of interest—or none at all. This undermines trust in the system, making it less likely that investors will take a minority stake in a firm.

Similarly, creditors need guarantees that their loans will be repaid. Information about potential borrowers and solid legal rights for creditors play an important part in providing those guarantees. Yet institutions providing these are not universal among the 189 economies: 35 have no credit bureau or registry that distributes information about borrowers, and 124 lack a modern collateral registry where a creditor can check whether a movable asset being pledged as collateral has any other liens on it. If despite all efforts the firm ends up insolvent, having institutions in place that enable creditors to recover their assets is also important. On average around the world, creditors recover no more than 35% of their initial loan in case of bankruptcy as measured by Doing Business.

In many parts of the world in recent years, *Doing Business* data show that there has been remarkable progress in removing some of the biggest bureaucratic obstacles to private sector activity. Yet small and medium-size enterprises still are subject to burdensome regulations and vague rules that are unevenly applied and that impose inefficiencies on the enterprise sector. This curtails the overall competitiveness of economies and their potential for creating jobs.

WHAT DOES DOING BUSINESS MEASURE—AND WHO PERFORMS WELL?

Through its indicators *Doing Business* measures and tracks changes in the



- In 2012/13, 114 economies implemented 238 regulatory reforms making it easier to do business—18% more reforms than in the previous year.
- If economies around the world followed the best practice in regulatory processes for starting a business, entrepreneurs would spend 45.4 million fewer days each year satisfying bureaucratic requirements.
- Ukraine, Rwanda, the Russian Federation, the Philippines and Kosovo are among the economies improving the most in 2012/13 in areas tracked by Doing Business.
- Reforms reducing the complexity and cost of regulatory processes continue to be the most common. Less than a third of the reforms recorded by *Doing Business* in 2012/13—and in the years since 2009—focused on strengthening legal institutions.
- Sub-Saharan Africa is home to 9 of the 20 economies narrowing the gap with the regulatory frontier the most since 2009. Low-income economies narrowed this gap twice as much as high-income economies did.
- Economies that improve in areas measured by *Doing Business* are on average more likely than others to also implement reforms in other areas—such as governance, health, education and gender equality.
- Economies that perform well on *Doing Business* indicators do not necessarily have smaller governments.

FIGURE 1.1 Regulations as measured by *Doing Business* affect firms throughout their life cycle



regulations applying to domestic small and medium-size companies, operating in the largest business city of each economy, in 10 areas in their life cycle: starting a business, dealing with construction permits, getting electricity, registering property, getting credit, protecting investors, paying taxes, trading across borders, enforcing contracts and resolving insolvency. The aggregate ranking on the ease of doing business is based on these indicators. Doing Business also documents regulations on employing workers, which are not included in the aggregate ranking. In addition, Doing Business tracks good practices around the world to provide insights into how governments have improved the regulatory environment in the past in the areas that it measures (see table 1.5 at the end of this overview).

Regulations that protect consumers, shareholders and the public without overburdening firms help create an environment where the private sector can thrive. Sound business regulation requires both efficient procedures and strong institutions that establish transparent and enforceable rules. *Doing Business* measures both these elements: through indicators relating to the strength of legal institutions relevant to business regulation and through indicators relating to the complexity and cost of regulatory processes. The indicators in the first group measure the strength of the legal and regulatory framework for getting credit, protecting investors, enforcing contracts and resolving insolvency. Those in the second group measure the cost and efficiency of regulatory processes for starting a business, dealing with construction permits, getting electricity, registering property, paying taxes and trading across borders. Based on time-and-motion case studies from the perspective of the business, these indicators measure the procedures, time and cost required to complete a transaction in accordance with the relevant regulations (for a detailed explanation of the Doing Business methodology, see the data notes and the chapter "About Doing Business").

Doing Business is not about less regulation but about better regulation. Accordingly, some Doing Business indicators give a higher score for better and more developed regulation, as the protecting investors indicators do for stricter disclosure requirements for related-party transactions. Other indicators, such as those on dealing with construction permits, automatically assign the lowest score to economies that have no regulations in the area being measured or do not apply their regulations (considered "no practice" economies), penalizing them for lacking appropriate regulation.

The economies ranking highest on the ease of doing business therefore are not those with no regulation but those whose governments have managed to create a regulatory system that facilitates interactions in the marketplace and protects important public interests without unnecessarily hindering the development of the private sector-in other words, a regulatory system with strong institutions and low transactions costs (table 1.1). These economies all have both a well-developed private sector and a reasonably efficient regulatory system that has managed to strike a sensible balance between the protections that good rules provide and the need to have a dynamic private sector unhindered by excessively burdensome regulations.

WHERE IS THE REGULATORY GAP WIDER?

To complement the ease of doing business ranking, a relative measure, Doing Business 2012 introduced the distance to frontier, an absolute measure of business regulatory efficiency. This measure aids in assessing how much the regulatory environment for local entrepreneurs improves in absolute terms over time by showing the distance of each economy to the "frontier," which represents the best performance by any economy observed on each of the Doing Business indicators since 2003 or the year in which data for the indicator were first collected. Because the distance to frontier is an absolute measure, it can be used for comparisons over time. The measure is normalized to range between 0 and 100, with 100 representing the frontier. A higher score indicates a more efficient business environment and stronger legal institutions (for a detailed description of the methodology, see the chapter on the ease of doing business and distance to frontier).

Analysis based on the distance to frontier measure shows that on average across all regions, economies are closest

3

	Feenemu	DB2014	Devel	Frances	DB2014	Devel	Frances	DB20
ink	Economy	reforms	Rank	Economy	reforms	Rank	Economy	refor
1	Singapore	2	64	St. Lucia	0	127	Honduras	0
2	Hong Kong SAR, China	1	65	Italy	3	128	Egypt, Arab Rep.	0
3	New Zealand	1	66	Trinidad and Tobago	1	129	Kenya	C
4	United States	0	67	Ghana	0	130	Bangladesh	1
5	Denmark	0	68	Kyrgyz Republic	0	131	Bosnia and Herzegovina	C
6	Malaysia	3	69	Turkey	3	132	Uganda	1
7	Korea, Rep.	1	70	Azerbaijan	3	132	Yemen, Rep.	(
		1						
8	Georgia	I	71	Antigua and Barbuda	0	134	India	(
9	Norway	0	72	Greece	3	135	Ecuador	1
10	United Kingdom	2	73	Romania	3	136	Lesotho	1
11	Australia	1	74	Vanuatu	1	137	Cambodia	(
12	Finland	0	75	Czech Republic	1	138	West Bank and Gaza	1
13	Iceland	1	76	Mongolia	3	139	Mozambique	2
14	Sweden	1	77	Dominica	0	140	Burundi	6
		·						
15	Ireland	0	78	Moldova	3	141	Bhutan	2
16	Taiwan, China	0	79	Guatemala	3	142	Sierra Leone	(
17	Lithuania	2	80	Seychelles	0	143	Tajikistan	2
18	Thailand	1	81	San Marino	0	144	Liberia	2
19	Canada	0	82	St. Vincent and the Grenadines	0	145	Tanzania	2
20	Mauritius	3	83	Zambia	1	146	Uzbekistan	6
20		0	84	Bahamas, The	2	140		(
	Germany	0					Nigeria	
22	Estonia	1	85	Sri Lanka	4	148	Madagascar	2
23	United Arab Emirates	3	86	Kosovo	3	149	Sudan	(
24	Latvia	4	87	Morocco	3	150	Gambia, The	1
25	Macedonia, FYR	6	88	Uruguay	1	151	Iraq	(
26	Saudi Arabia	0	89	Croatia	5	152	Iran, Islamic Rep.	(
27		0	90	Albania	1	152	Algeria	(
	Japan							
28	Netherlands	2	91	Barbados	0	154	Burkina Faso	1
29	Switzerland	0	92	Russian Federation	5	155	Mali	(
30	Austria	0	93	Serbia	0	156	Micronesia, Fed. Sts.	(
31	Portugal	1	94	Jamaica	3	157	Тодо	3
32	Rwanda	8	95	Maldives	1	158	Comoros	1
33	Slovenia	1	96	China	2	159	Lao PDR	
34	Chile	1	97	Solomon Islands	0	160	Djibouti	
		1					,	
35	Israel	2	98	Namibia	0	161	Suriname	2
36	Belgium	0	99	Vietnam	2	162	Bolivia	(
37	Armenia	2	100	Palau	2	163	Gabon	3
38	France	1	101	St. Kitts and Nevis	0	164	Afghanistan	2
39	Cyprus	0	102	Costa Rica	2	165	Syrian Arab Republic	(
40	Puerto Rico (U.S.)	0	102	Malta	1	166	Equatorial Guinea	(
41	South Africa	1	104	Kuwait	1	167	Côte d'Ivoire	4
42	Peru	0	105	Nepal	1	168	Cameroon	(
43	Colombia	2	106	Belize	0	169	São Tomé and Príncipe	(
14	Montenegro	2	107	Grenada	0	170	Zimbabwe	(
15	Poland	2	108	Philippines	3	171	Malawi	1
16	Bahrain	1	109	Paraguay	1	172	Timor-Leste	(
+0 17		0				172		1
	Oman		110	Pakistan	0		Mauritania	
18	Qatar	1	111	Lebanon	0	174	Benin	2
19	Slovak Republic	0	112	Ukraine	8	175	Guinea	3
50	Kazakhstan	2	113	Papua New Guinea	0	176	Niger	4
51	Tunisia	0	114	Marshall Islands	0	177	Haiti	(
52	Spain	1	115	Guyana	1	178	Senegal	
53	Mexico	3	116	Brazil	0	179	Angola	(
54	Hungary	0	117	Dominican Republic	0	180	Guinea-Bissau	
55	Panama	4	118	El Salvador	1	181	Venezuela, RB	1
56	Botswana	1	119	Jordan	0	182	Myanmar	
57	Tonga	1	120	Indonesia	1	183	Congo, Dem. Rep.	3
58	Bulgaria	0	120	Cape Verde	2	184	Eritrea	(
	Brunei Darussalam	1		•	0	185		
59		1	122	Kiribati			Congo, Rep.	3
50	Luxembourg	0	123	Swaziland	2	186	South Sudan	(
51	Samoa	0	124	Nicaragua	2	187	Libya	(
52	Fiji	0	125	Ethiopia	0	188	Central African Republic	
53	Belarus	4	126	Argentina	1	189	Chad	

Note: The rankings for all economies are benchmarked to June 2013 and reported in the country tables. This year's rankings on the ease of doing business are the average of the economy's percentile rankings on the 10 topics included in this year's aggregate ranking. The number of reforms excludes those making it more difficult to do business. *Source: Doing Business* database.

to the frontier—or best practice—in the area of starting a business. And they are furthest from the frontier on average in resolving insolvency. Starting a business is also the area where all regions are closest together, in line with the evidence on convergence presented later in the overview. Performance in such areas as getting credit, enforcing contracts and resolving insolvency varies considerably across regions.

Across most areas measured by *Doing Business*, OECD high-income economies are closer to the frontier on average than those of any other region (figure 1.2). The exceptions are starting a business and registering property, where Europe and Central Asia is slightly ahead. Sub-Saharan African economies are furthest from the frontier on average in 6 of the 10 areas measured by *Doing Business*: starting a business, getting electricity, paying taxes, trading across borders, protecting investors and resolving insolvency

Regional performance varies considerably across the areas measured by Doing Business. In several areas Europe and Central Asia has an average performance similar to that of OECD high-income economies. But in dealing with construction permits this region is further from the regulatory frontier than any other. East Asia and the Pacific follows Europe and Central Asia closely in some areas but outperforms that region in dealing with construction permits, getting electricity, paying taxes and trading across borders. Latin America and the Caribbean has a performance remarkably similar to that of East Asia and the Pacific except in paying taxes.

The Middle East and North Africa has a very diverse performance. In some areas, such as paying taxes, it is almost as close to the frontier as OECD high-income economies. In other areas, such as getting credit, the Middle East and North Africa has the lowest performance among regions. South Asia has a gap with the frontier similar to that of Sub-Saharan Africa in most areas, though it substantially outperforms that region in 3 areas starting a business, resolving insolvency and getting credit.

The distance to frontier measure provides one perspective on variation in

performance across areas of regulation measured by Doing Business. Rankings of economies in these areas provide another. The ease of doing business ranking is just one number—aggregating an average of more than 300 data points for each economy. Not surprisingly, the full set of rankings and data across Doing Business topics for an economy can present a very different picture than the aggregate ranking (figure 1.3). Take Estonia, which stands at 22 in the ease of doing business ranking. Its rankings on individual topics range from 7 in trading across borders to 68 in protecting investors. Japan's lowest 3 rankings (in paying taxes, starting a business and dealing with construction permits) average 117, while its highest 3 (in resolving insolvency, protecting investors and trading across borders) average 13. Japan's ranking on the overall ease of doing business is 27. Three economies added to the Doing Business sample this year-Libya, Myanmar and South Sudan-show similar variation across topics (box 1.1).

This variation can point to important regulatory obstacles for firms. An economy may make it easy to start a business, for example. But if getting financing is difficult, the constraints will hamper the growth of new firms, discouraging entrepreneurship.

WHAT IS THE BIGGER PICTURE?

Doing Business recognizes that the state plays a fundamental role in private sector development. Governments support economic activity by establishing and enforcing rules that clarify property rights and reduce the cost of resolving disputes, that increase the predictability of economic interactions and that provide contractual partners with core protections against abuse. So it is no surprise to find that there is no evidence suggesting that economies that do well on Doing Business indicators tend to have governments driven by a "smaller government" philosophy. Indeed, the data suggest otherwise. It is generally the bigger governments (as measured by government consumption expenditure as a percentage of GDP), not the small ones, that tend to provide more of the protections and efficient rules promoted by Doing Business.

Economies performing well on *Doing Business* indicators include examples with large governments as well as those

FIGURE 1.2 OECD high-income economies are closest to the frontier in regulatory practice



Source: Doing Business database.

5

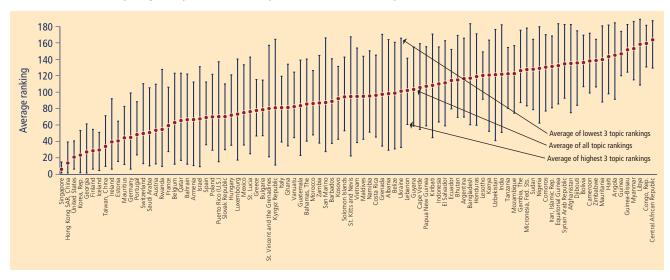


FIGURE 1.3 An economy's regulatory environment may be more business-friendly in some areas than in others

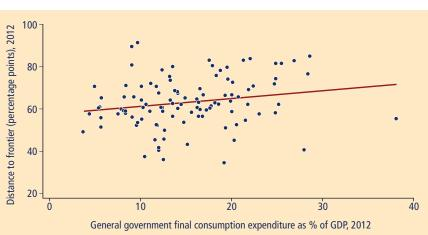
Note: Rankings reflected are those on the 10 Doing Business topics included in this year's aggregate ranking on the ease of doing business. Figure is illustrative only, it does not include all 189 economies covered by this year's report. See the country tables for rankings on the ease of doing business and each Doing Business topic for all economies.

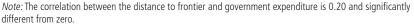
Source: Doing Business database.

with small ones. Denmark, with among the largest governments in the world, is number 5 in the ease of doing business ranking; the Netherlands, also with one of the largest governments, is number 28. Hong Kong SAR, China, with a relatively small government, is number 2 in the ranking. Economies performing poorly on Doing Business indicators also include examples with large and small governments. Zimbabwe, with a large government relative to GDP, ranks at 170; Equatorial Guinea, with a small government, ranks at 166. Nevertheless, on average economies with smaller governments do not perform better on Doing Business indicators than those with larger governments (figure 1.4).

Moreover, economies performing well on *Doing Business* indicators are on average more inclusive along at least 2 dimensions. They tend to have smaller informal sectors, meaning that more people have access to the formal market and can benefit from such regulations as social protections and workplace safety regulations (figure 1.5). And they are more likely to have gender equality under the law as measured by the World Bank Group's *Women, Business and the Law* indicators.¹ These 2 aspects of inclusiveness reflect in part a desire by governments to more effectively allocate resources. This means not hampering the productivity of formal businesses through overly burdensome rules. And it means not needlessly depriving the economy of the skills and contributions of women. Overall, economies with smarter business regulations are more likely to nurture an environment conducive to greater economic inclusion. No set of indicators can possibly capture the full complexity of a particular reality—in the case of the *Doing Business* indicators, that faced by entrepreneurs as they go about their activities while attempting to comply with the rules established by government. Having a state-of-the-art business registry has less impact on job creation or private sector investment in an economy if roads are lacking, crime is





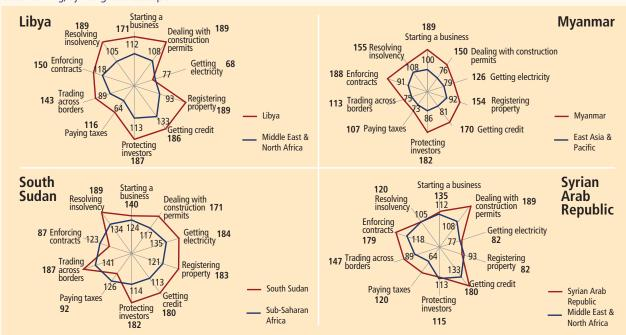


Source: Doing Business database; World Bank, World Development Indicators database.

BOX1.1 The right time to improve business regulations

For the first time, this year's report measures business regulations in Libya, Myanmar and South Sudan, economies that emerged from conflict or are starting to open up to the global economy after years of isolation. This is the right time to improve business regulations. Old laws and regulations still apply in Myanmar, including the Companies Act of 1914, the Code of Civil Procedure of 1908 and the Evidence Act, 1872. In Libya the civil code and the civil and commercial procedure codes all date back to 1953. In South Sudan the challenge is not updating old laws and regulations but creating new ones from scratch. This process takes time. Yet since independence in 2011, South Sudan has passed a company law, tax law and insolvency law.

Doing Business provides baseline data that can help inform policy makers designing laws and their implementation. Data in this year's report show that these 3 economies rank among the bottom 10 on the ease of doing business. Although their performance varies somewhat across *Doing Business* topics, the data consistently show that these economies have complex and costly regulatory procedures and weak institutions relevant to business regulation (see figure). But in all 3 economies new laws are under discussion that may affect future editions of the *Doing Business* data. *Doing Business* will continue to measure and monitor potential improvements.



There are many areas for regulatory improvement in fragile and conflict-affected states Global ranking, by *Doing Business* topic

Note: Numbers are economy and regional average rankings, with 1 denoting the highest ranking on a topic and 189 the lowest. Source: Doing Business database.

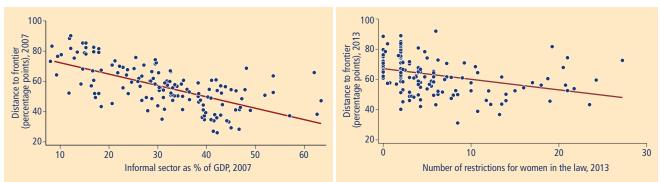
In economies affected by conflict, reforming business regulations is almost always a difficult task—even as firms often face increasing challenges in the business regulatory environment. Civil strife, a substantial weakening in the state's ability to enforce the law and other characteristics of conflict-affected states often bring about a substantial worsening of the conditions in which the private sector operates. The Syrian Arab Republic was the economy that showed the greatest deterioration in 2012/13 in the areas measured by *Doing Business*. The time and cost associated with trading across borders increased substantially, for example, and no building permits are being issued in Damascus, making it impossible to legally build new construction.

Yet there is encouraging news from other fragile and conflict-affected states. A recently published report, *Doing Business in the g7+ 2013*, shows that all economies in the g7+ group have improved their business regulatory environment since 2005, narrowing the gap with the best performance observed globally by *Doing Business.*^a Sierra Leone, Burundi, Guinea-Bissau, Timor-Leste, Côte d'Ivoire, Togo and the Solomon Islands are all among the 50 economies making the biggest improvements between 2005 and 2012.

a. A special report, Doing Business in the g7+ 2013 compares business regulations in economies of the g7+ group: Afghanistan, Burundi, the Central African Republic, Chad, the Comoros, the Democratic Republic of Congo, Côte d'Ivoire, Guinea, Guinea-Bissau, Haiti, Liberia, Papua New Guinea, Sierra Leone, the Solomon Islands, South Sudan, Timor-Leste and Togo. The g7+ group is a country-owned and country-led global mechanism established in April 2010 to monitor, report and draw attention to the unique challenges faced by fragile states.

7





Note: The correlation between the distance to frontier and the size of the informal sector is -0.65. The correlation between the distance to frontier and the number of restrictions for women in the law is -0.34. Both relationships are significant at the 1% level after controlling for income per capita. The number of restrictions for women in the law refers to those measured by *Women, Business and the Law,* a data set capturing 47 legal restrictions on women's employment and entrepreneurship. *Source: Doing Business and the Law* hand Montenegro 2010; World Bank Group, *Women, Business and the Law* database.

rampant and state capture or corruption is the norm. To understand the challenges faced by businesses, the *Doing Business* rankings and underlying data therefore need to be used in conjunction with other information. Of course, sound business regulations are not the only thing on which a thriving business environment depends. Other areas beyond the focus of *Doing Business* are also important—including stable macroeconomic policy, a well-educated workforce and well-developed infrastructure, just to name a few.

WHAT GAINS WERE ACHIEVED IN 2012/13?

Reforming in any area of government policy is a challenge. Business regulation is no exception. Implementing regulatory changes often requires agreement among multiple agencies in a government. Consider a onestop shop for business registration. Creating one involves coordination across the business registry, the statistical office, the municipal tax office and the state tax office, to name just a few. But 96 economies have nevertheless done so.

Governments undertake such reforms because reducing the complexity and cost of regulatory processes or strengthening legal institutions relevant to business regulation brings many benefits. Governments benefit from cost savings because the new systems often are easier to maintain (though setting up a new system involves an initial fixed cost). Firms benefit from more streamlined and less costly processes or more reliable institutions. And economies as a whole benefit from new firm start-ups, more jobs, growth in trade and greater overall economic dynamism (see the chapter on research on the effects of business regulations).

In 2012/13 such efforts continued around the world: 114 economies implemented 238 regulatory reforms making it easier to do business, about 18% more reforms than in the previous year. This is the second highest number of reforms implemented in a year since the financial crisis of 2009.

Inroads in reducing formalities

The results of these reforms are tangible. They can be quantified by adding up all the regulatory procedures, payments and documents required for a small to mediumsize firm to complete a set of transactions-such as to start a business, register property and so on-in every economy covered by Doing Business. In 2012 such formalities would have come to a total of 21,272 and taken 248,745 days to complete (table 1.2). Thanks to the regulatory reforms undertaken in 2012/13, this regulatory maze now contains about 300 (1.3%) fewer formalities than in 2012.² Compared with 2005, the first year in which data for 9 of the 10 Doing Business indicator sets were first collected, the number of formalities has fallen

by about 2,400 (11%) and the time by about 40,000 days.

These calculations are for a hypothetical case taking 1 firm through all procedures measured by Doing Business in every economy covered. But some economies are much larger than others, and in these economies the burden of poor regulation affects a larger number of firms. In the 107 economies covered by both Doing Business and the World Bank's Entrepreneurship Database, an estimated 3.1 million limited liability companies were newly registered in 2012 alone.³ Assuming that they followed the rules and regulations for company incorporation in their home economy as measured by Doing Business, these 3.1 million firms together dealt with 18.7 million different procedures and spent 46.9 million days to get incorporated. But if all 107 economies followed best practice in regulatory processes for starting a business, these new firms would have had to spend only 1.5 million days dealing with the local bureaucracy, leaving them a greater share of their time and entrepreneurial energy to devote to their new business. In other words, because not all economies followed best practice, entrepreneurs spent an extra 45.4 million days satisfying bureaucratic requirements.

Patterns across regions

Patterns of regulatory reform vary across regions. In 2012/13 South Asia had the largest share of economies (75%) with

TABLE 1.2 Total formalities, time a	and cost to complete	e one transaction in	every economy
	2012	2013	Savings
Starting a business			
Procedures (number)	1,393	1,335	58
Time (days)	5,590	4,700	890
Cost (US\$)	203,765	201,648	2,117
Minimum capital (US\$)	523,148	480,337	42,811
Dealing with construction permits			
Procedures (number)	2,865	2,777	88
Time (days)	33,532	31,951	1,581
Cost (US\$)	2,773,595	2,570,251	203,344
Getting electricity			
Procedures (number)	1,010	1,002	8
Time (days)	20,651	20,625	26
Cost (US\$)	5,640,846	5,506,263	134,583
Registering property			
Procedures (number)	1,105	1,090	15
Time (days)	10,082	9,488	594
Cost (US\$)	5,476,360	5,543,489	-67,129
Paying taxes			
Payments (number per year)	5,141	5,046	95
Time (hours per year)	50,804	50,607	197
Trading across borders			
Documents to export (number)	1,174	1,175	-1
Time to export (days)	4,171	4,132	39
Cost to export (US\$ per container)	278,546	286,385	-7,839
Documents to import (number)	1,372	1,369	3
Time to import (days)	4,702	4,661	41
Cost to import (US\$ per container)	334,393	344,573	-10,180
Enforcing contracts			
Procedures (number)	7,212	7,207	5
Time (days)	117,847	117,489	358
Resolving insolvency			
Time (years)	460	454	6
	2012	2013	Total savings
	2012		<u>~</u>
Total formalities (number)	21,272	21,001	271
Total formalities (number) Total time (days)			

Source: Doing Business database.

regulatory reforms in at least 1 area measured by *Doing Business.*⁴ Europe and Central Asia, continuing its steady pace of regulatory reform, had the second largest share (73%), closely followed by Sub-Saharan Africa (66%). In East Asia and the Pacific 60% of economies had at least 1 regulatory reform, while in Latin America and the Caribbean only 53% did. The Middle East and North Africa had the smallest share of economies implementing regulatory reforms in at least 1 area (40%), a development that is partly linked to the current political turmoil in the region.

As in previous years, reforms aimed at reducing the complexity and cost of regulatory processes were more common around the world than those focused on strengthening legal institutions relevant to business regulation (figure 1.6). In South Asia, for example, 75% of economies implemented at least 1 reform reducing regulatory complexity and cost, while only 25% had at least 1 aimed at strengthening legal institutions. The pattern is similar across all other regions except East Asia and the Pacific.

WHO IMPROVED THE MOST IN 2012/13?

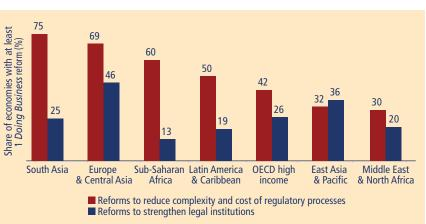
In 2012/13, 29 economies implemented in net 3 or more reforms improving their business regulatory systems or related institutions as measured by *Doing Business*. These 29 include economies from all income groups: high income (5), upper middle income (9), lower middle income (12) and low income (3). And they include economies from all regions.

Among the 29 economies, 10 stand out as having narrowed the distance to frontier the most: Ukraine, Rwanda, the Russian Federation, the Philippines, Kosovo, Djibouti, Côte d'Ivoire, Burundi, the former Yugoslav Republic of Macedonia and Guatemala (table 1.3). Five of these—Burundi, Guatemala, FYR Macedonia, Rwanda and Ukraine—have placed among the economies improving the most in previous years. Together, 10 economies implemented 49 reforms making it easier to do business in 2012/13. Of these reforms, 38 were aimed at reducing the complexity and cost of regulatory processes and 11 at strengthening legal institutions.

Ukraine was the top improver in 2012/13, implementing reforms in 8 of the 10 areas measured by Doing Business. Ukraine made starting a business easier by eliminating a separate procedure for registration with the statistical office and abolishing the fee for value added tax registration. It made dealing with construction permits easier by instituting a riskbased approval system that streamlined procedures for simpler buildings with fewer risk factors. And an amendment to the property rights law simplifying the process for registering ownership rights to real estate made both dealing with construction permits and registering property easier.

In addition, Ukraine's private credit bureau (IBCH) began collecting data on firms from banks, expanding the information available to creditors and debtors. The introduction of simpler forms for value added tax and the unified social contribution reduced the time required for tax compliance. The implementation of the new customs code reduced the time to





Note: Reforms to reduce the complexity and cost of regulatory processes are those in the areas of starting a business, dealing with construction permits, getting electricity, registering property, paying taxes and trading across borders. Reforms to strengthen legal institutions are those in the areas of getting credit, protecting investors, enforcing contracts and resolving insolvency. *Source: Doing Business* database.

export and import. And an amendment to the bankruptcy law made resolving insolvency easier. Dealing with construction permits was the most common area of regulatory reform among the top improvers. Nine

				Reforms making it easier to do business								
		Ease of doing business rank	Starting a business	Dealing with construction permits	Getting electricity	Registering property	Getting credit	Protecting investors	Paying taxes	Trading across borders	Enforcing contracts	Resolving insolvency
1	Ukraine	112	\checkmark		\checkmark	\checkmark	\checkmark			\checkmark		\checkmark
2	Rwanda	32	\checkmark	\checkmark		\checkmark	\checkmark	\checkmark		\checkmark		\checkmark
3	Russian Federation	92	\checkmark	\checkmark	\checkmark	\checkmark				\checkmark		
4	Philippines	108		\checkmark			\checkmark					
5	Kosovo	86	\checkmark	\checkmark		\checkmark						
6	Djibouti	160	\checkmark				\checkmark					\checkmark
7	Côte d'Ivoire	167	\checkmark	\checkmark		\checkmark					\checkmark	
8	Burundi	140	\checkmark	\checkmark	\checkmark	\checkmark			\checkmark	\checkmark		
9	Macedonia, FYR	25		\checkmark	\checkmark	\checkmark	\checkmark	\checkmark				
10	Guatemala	79	\checkmark	\checkmark					\checkmark			

TABLE 1.3 The 10 economies improving the most across 3 or more areas measured by Doing Business in 2012/13

Note: Economies are selected on the basis of the number of their reforms and ranked on how much they improved in the distance to frontier measure. First, *Doing Business* selects the economies that implemented reforms making it easier to do business in 3 or more of the 10 topics included in this year's aggregate ranking. Regulatory reforms making it more difficult to do business are subtracted from the number of those making it easier. Second, *Doing Business* ranks these economies on the improvement in their distance to frontier score from the previous year. The improvement in their score is calculated not by using the data published in 2012 but by using comparable data that capture data revisions. The choice of the most improved economies is determined by the largest improvements in the distance to frontier score among those with at least 3 reforms.

Source: Doing Business database.





Note: The distance to frontier measure shows how far on average an economy is at a point in time from the best performance achieved by any economy on each *Doing Business* indicator since 2003 or the first year in which data for the indicator were collected. The measure is normalized to range between 0 and 100, with 100 representing the frontier. The data refer to the 183 economies included in *Doing Business 2010* (2009). Six economies were added in subsequent years. The vertical bars show the change in the distance to frontier from 2009 to 2013. The 20 economies improving the most are highlighted in red. *Source: Doing Business* database.

of the 10 made changes in this area. Improvements in construction permitting often show results only after a long lag following the approval of new laws or systems. In Russia it took more than a decade for the national urban planning code of 1997 to be implemented in Moscow. The mayor finally adopted the code in April 2011, replacing multiple ad hoc regulations. But builders in Moscow are only now experiencing the positive effects of its implementation. In Guatemala City the municipality expanded the onestop shop for construction permitting to include the water company, EMPAGUA, in 2012.

Property registration was another common focus, with 7 of the top improvers implementing changes in this area. The Rwanda Natural Resources Authority implemented a systematic land registration program, and now 90% of properties in the country are registered. In March 2013 Burundi established a one-stop shop for property transfers.

Guatemala, FYR Macedonia, the Philippines, Rwanda and Ukraine simplified the process of paying taxes for firms. Expanding or introducing online filing and payment systems and simplifying tax forms were the most common features of the reforms in these economies. Other top improvers enhanced insolvency legislation, strengthened the legal rights of creditors or increased the scope of credit information available. The Philippines improved credit information sharing by guaranteeing borrowers' right to access their data in the country's largest credit bureau. In FYR Macedonia new amendments to the Law on Contractual Pledge, adopted in June 2012, allow more flexibility in the design of debt agreements using movable collateral. And in Djibouti a new commercial code that replaced the one from 1986 strengthened the legal rights of creditors and improved the insolvency framework.

Improvements to the import and export process were also common. Russia introduced a new data interchange system in 2009 enabling traders to submit customs declarations and supporting documents electronically. The number of users has since grown, and it is now the most popular method of submitting customs declarations. Rwanda implemented an electronic single-window system in January 2013 at the Rusumo border post with Tanzania, the post used to access the port of Dar es Salaam. Connected to such institutions as the Rwanda Bureau of Standards and the Rwanda Development Board, the system allows traders to

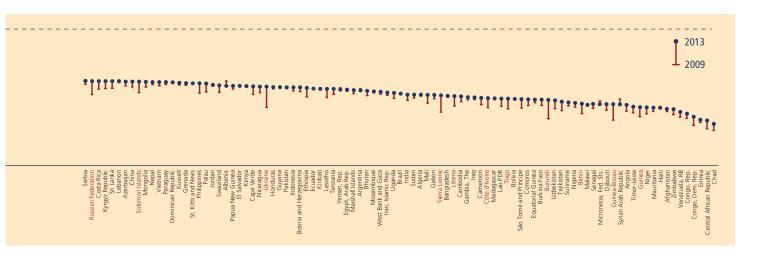
receive verifications and approvals electronically.

Four economies among the 10 top improvers reduced the complexity and cost of getting an electricity connection. Russia made obtaining a connection simpler and less costly by streamlining procedures and setting standard connection tariffs.

Only 2 of the 10 top improvers strengthened the protections of minority investors—Rwanda and FYR Macedonia. And only 1 made enforcing contracts easier— Côte d'Ivoire, by introducing a specialized commercial court.

WHO IMPROVED THE MOST IN THE PAST 5 YEARS?

Many of the top improvers in 2012/13 have been actively reforming business regulations for several years. This year's report presents the global trends since 2009. That year was chosen for 2 main reasons. First, starting with 2009 provides 5 annual data points, allowing analysis of medium-term improvements. And second, it means that the distance to frontier measure can be used to analyze the improvement across all 10 topics now included in the ease of doing business ranking, since 2009 was the first



year in which data were collected for the getting electricity indicators.

Regulations have become more businessfriendly over time, but for a large number of economies there is ample room for more improvement. On average since 2009, the 183 economies included in the analysis have narrowed the gap with the regulatory frontier by 3.1 percentage points (figure 1.7). In 2009 these economies were 41.3 percentage points from the frontier on average, with the closest economy 9.3 percentage points away and the furthest one 72.3 percentage points away. Now these 183 economies are 38.1 percentage points from the frontier on average, with the closest economy 7.8 percentage points away and the furthest economy 68.8 percentage points away.

Two-thirds of the reforms recorded by *Doing Business* in the past 5 years focused on reducing the complexity and cost of regulatory processes; the remaining third sought to strengthen the institutional framework for business regulation. Among the 183 economies, only 7 implemented no changes in any of the areas measured by *Doing Business*—Antigua and Barbuda, Bolivia, Eritrea, Iraq, Kiribati, the Federated States of Micronesia and the United States. Except for the United States, these are economies that typically rank low on the ease of doing business.

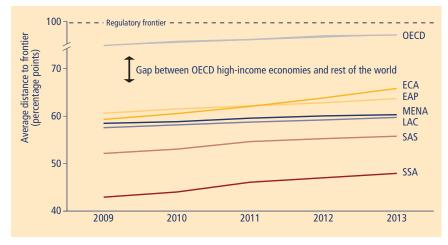
In some economies the absence of regulatory reforms may reflect a turbulent political and institutional environment, which sharply limits the government's ability to focus on creating a more business-friendly regulatory environment. Civil conflicts, widespread poverty and serious constraints in administrative capacity may make it difficult, for example, to strengthen creditors' rights, create a more efficient judicial system or expand the range of protections afforded to minority shareholders. In other economies, however, the issue is not capacity or resource constraints but the policy choices the authorities have made, often biased against the private sector. In these economies the distance to frontier measure reveals a significant worsening in the quality of the business regulatory environment over the past several years, with small and medium-size enterprises facing a growing number of cumbersome restrictions and distortions.

Improvement across regions and income groups

Since 2009 all regions of the world and economies at all income levels have improved their business regulations on average. Moreover, improvement is happening where it is most needed. The regions where regulatory processes are longer and costlier and regulatory institutions are weaker are also those where the biggest improvements have occurred. Over the past 5 years Sub-Saharan Africa reduced the gap with the regulatory frontier by 3 times as much as OECD highincome economies did (figure 1.8). And low-income economies improved their average distance to frontier score at twice the rate that high-income economies did (figure 1.9). Part of the explanation is that high-income economies were much closer to the frontier to start with and therefore had less room to improve. But lowincome economies have nevertheless made an important effort to improve business regulations since 2009.

Business regulatory reform is particularly relevant in low-income economies. Information presented in this year's report shows the link between better business regulations and economic growth (see the chapter on research on the effects of business regulations). Moreover, recent research shows that economic growth remains the most important factor in determining the pace of income growth for poor people.⁵ Together, this evidence indicates that having sensible business regulations contributes to reducing poverty



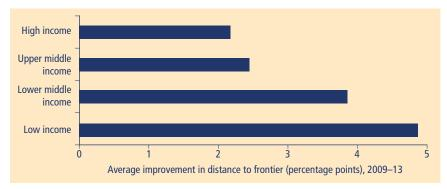


Note: The distance to frontier measure shows how far on average an economy is at a point in time from the best performance achieved by any economy on each *Doing Business* indicator since 2003 or the first year in which data for the indicator were collected. The measure is normalized to range between 0 and 100, with 100 representing the frontier. The data refer to the 183 economies included in *Doing Business 2010* (2009) and to the regional classifications for 2013. Six economies were added in subsequent years. EAP = East Asia and the Pacific; ECA = Europe and Central Asia; LAC = Latin America and the Caribbean; MENA = Middle East and North Africa; OECD = OECD high income; SAS = South Asia; SSA = Sub-Saharan Africa. *Source: Doing Business* database.

and boosting shared prosperity, the twin goals of the World Bank Group.

Across regions, starting a business emerges as the area with the largest share of reforms since 2009. Among OECD high-income economies resolving insolvency and paying taxes are the areas with the highest shares of reformers. A similar pattern can be seen in Europe and Central Asia, where 73% of economies reformed in resolving insolvency and 85% in paying taxes. These reform choices partly reflect the response to the global financial crisis, which created a pressing need to streamline insolvency processes and lighten the burden of tax administration on the enterprise sector.





Note: The distance to frontier measure shows how far on average an economy is at a point in time from the best performance achieved by any economy on each *Doing Business* indicator since 2003 or the first year in which data for the indicator were collected. The measure is normalized to range between 0 and 100, with 100 representing the frontier. The data refer to the 183 economies included in *Doing Business 2010* (2009) and to the income group classifications for 2013. Six economies were added in subsequent years. *Source: Doing Business* database.

Beyond starting a business, different regions focused their regulatory reform efforts on different areas. In Sub-Saharan Africa the second greatest area of focus since 2009 has been trading across borders, while in South Asia economies were more likely to focus on registering property. In East Asia and the Pacific and Latin America and the Caribbean the focus was on paying taxes, and in the Middle East and North Africa on getting credit.

Although starting a business has been the most common area of regulatory reform, it is not the area with the biggest improvements at the regional level since 2009—mainly because the starting point in 2009 was already closer to the regulatory frontier than it was in other areas. OECD high-income economies narrowed the gap with the frontier the most in resolving insolvency, Europe and Central Asia in paying taxes, South Asia in registering property, and the Middle East and North Africa, East Asia and the Pacific and Sub-Saharan Africa in getting credit.

The 20 economies narrowing the gap the most

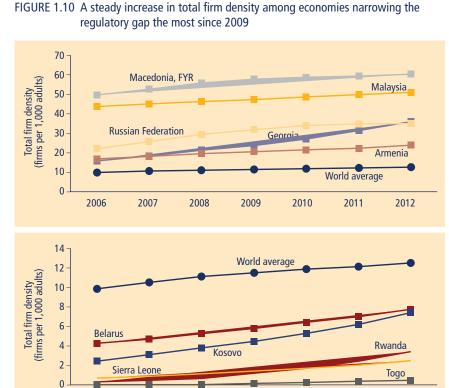
Of the 20 economies narrowing the gap with the regulatory frontier the most since 2009, 9 are in Sub-Saharan Africa, 8 are in Europe and Central Asia, 2 are in East Asia and the Pacific, and 1 is an OECD high-income economy (figure 1.7). None are in the Middle East and North Africa or Latin America and the Caribbean, the regions that consistently have smaller numbers of reformers. Among the 20 economies are both small and large economies as well as economies at all income levels, though there is a higher incidence of low- and lower-middle-income economies. Together over the past 5 years, these 20 economies implemented 253 regulatory reforms making it easier to do business, about 20% of the global total for the period. Two of them-Ukraine and Rwanda-implemented at least 1 regulatory reform in every area measured by Doing Business. In line with the global trend, starting a business was the most common area of regulatory reform among the 20 economies, followed by paying taxes.

The 20 economies narrowing the regulatory gap the most are dynamic in other

ways as well. Overall, new firm creation in these economies has at least kept pace with the world average in recent years. Total firm density—the number of firms per 1,000 adults-has steadily increased (figure 1.10). In Russia, for example, the number of firms per 1,000 adults grew from 22 in 2006 to 35 in 2012. In a few of the Sub-Saharan African economies the number increased more than 10fold. In Rwanda the number of firms per 1,000 adults rose from 0.3 to 3.4. While this is still substantially below the world average of 12.4, the increase over time is impressive. Globally, both total firm density and new firm density (the number of new firms created per 1,000 adults) are significantly correlated with performance on the Doing Business indicators (figure 1.11).

IN WHAT AREAS HAS THE GAP BEEN NARROWING THE MOST?

Among the more encouraging trends shown by *Doing Business* data over the past decade is the gradual convergence in economies' performance in the areas tracked by the indicators. Economies with the weakest regulatory institutions and the most complex and costly regulatory processes tend to undertake regulatory reform less often. But when they do, they focus on the areas where their regulatory performance is worse, slowly but steadily beginning to adopt some of the better practices seen among the best performers. Here is an example: In 2005 the time to start a business in the economies



Note: Data refer to limited liability companies. Other economies among the 20 narrowing the regulatory gap the most are excluded from the figure because of missing data.

2009

2010

2008

Source: World Bank Group Entrepreneurship Snapshots, 2013 edition.

2007

ranking in the worst quartile on this indicator averaged 113 days. Among the best 3 quartiles it averaged 29 days. Today that gap is substantially narrower. While the difference is still substantial

2006

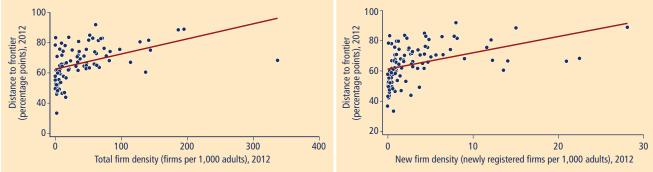
at 33 days, it is considerably smaller than the 85 days in 2005 (figure 1.12).

2011

2012

Similar trends can be seen in other indicators measuring the complexity and cost





Note: The correlation between the distance to frontier and total firm density is 0.44. The correlation between the distance to frontier and new firm density is 0.43. Both correlations are significant at the 1% level. Data refer to limited liability companies. *Source: Doing Business* database; World Bank Group Entrepreneurship Snapshots, 2013 edition.

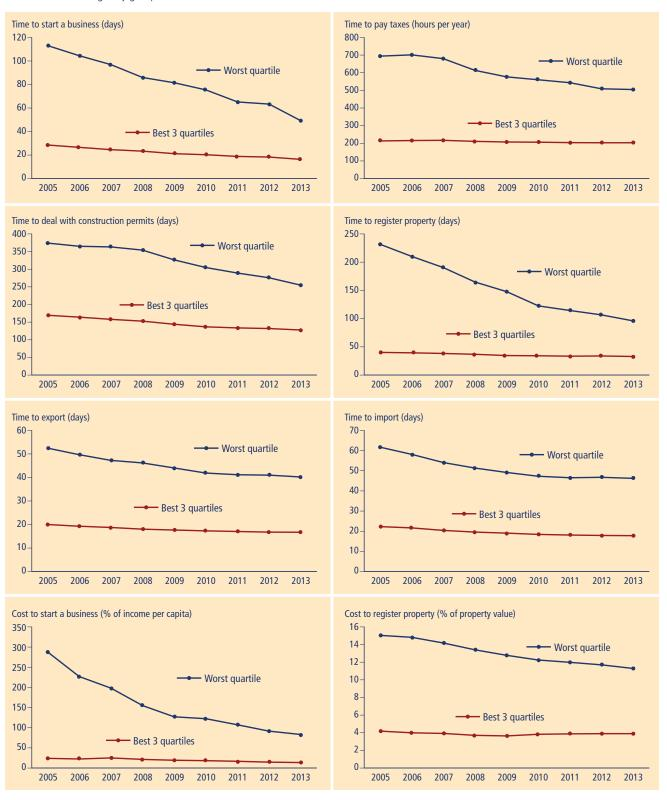


FIGURE 1.12 Strong convergence across economies since 2005 Averages by group

Note: Economies are ranked in quartiles by performance in 2005 on the indicator shown. The data refer to the 174 economies included in *Doing Business 2006* (2005). Fifteen economies were added in subsequent years. *Source: Doing Business* database.

of regulatory processes. These trends are wholly in keeping with the World Bank Group's mandate of helping to narrow the differences between high- and uppermiddle-income economies at relatively advanced stages of development and low- or lower-middle-income economies facing more adverse circumstances. Accelerating this convergence is at the heart of effective development policies, and the improvements in performance on *Doing Business* indicators by economies around the world are an encouraging sign.

A similar convergence can be seen when the data are aggregated by region. While OECD high-income economies continue to have the strongest legal institutions and the least complex and costly regulatory processes on average, Europe and Central Asia has been narrowing the gap with their performance, more so than any other region. To a great extent this reflects efforts by the 8 economies joining the European Union in 2004, which have largely continued on a path of comprehensive and ambitious economic and institutional reforms. In the period leading up to EU entry the incentive was to meet the entry criteria. But after 2004 the emphasis shifted to ensuring that they could compete with their more developed high-income partners. Thus in 2012, for example, Poland was the economy that had narrowed the gap with the regulatory frontier the most over the previous year, among all 185 economies ranked. This suggests that the economic integration in the European Union over the past decade has been an effective mechanism in promoting convergence. Indeed, Poland is now classified as a high-income economy, a remarkable achievement over 2 decades.

Every region has a leading champion in the scope of improvements made since 2005—whether Poland for OECD high-income economies, China for East Asia and the Pacific or Colombia for Latin America and the Caribbean. And this year a small country in Sub-Saharan Africa, Rwanda, overtook another small country—Georgia, in Europe and Central Asia—as the economy advancing furthest toward the regulatory frontier since 2005 (table 1.4).

DO DOING BUSINESS REFORMS GO HAND IN HAND WITH OTHER REFORMS?

Since its inception in 2003 *Doing Business* has recorded more than 2,100 regulatory reforms making it easier to do business, about 25% of which have been inspired or informed by the report and the associated database.⁶ Most economies that undertake regulatory reforms as recorded by *Doing Business* do so as part of a broader reform agenda. Data show that governments investing resources in *Doing Business* reforms in the past decade have also introduced many policy changes in other important areas.

One such area is governance. Data show that improvements in the areas measured by Doing Business are positively correlated with changes in general regulatory quality, a key element of the overall quality of governance. This suggests that economies reforming in areas tracked by Doing Business are likely to be reforming regulation more broadly, not just business regulation. There is also a positive association between improvements in Doing Business indicators and improvements in rule of law and control of corruption. This result is confirmed using other data sources as well. Economies that have improved their performance on Doing Business indicators have also improved their performance on governance measures such as those published by Transparency International, Freedom House and the World Bank, in its Country Policy and Institutional Assessments (CPIA) (figure 1.13).7

Another such area is health and education. Economies that implement reforms in areas measured by Doing Business also improve health and education at least as fast on average as economies not focusing on such reforms (figure 1.14). This relationship is assessed using the Human Development Index and its components on health and education.⁸ The result suggests that a focus on improving the quality of the regulatory framework underpinning private sector activity need not imply a simultaneous lack of attention to improvements in health and education. The cost to amend a company or secured

transactions law, or to create a onestop shop for company incorporation, is insignificant compared with the cost to build a hospital or university. There is no evidence to support the view that progress in one policy area necessarily preempts progress in others.

In addition, many economies implementing reforms in areas measured by *Doing Business* are also putting in place measures to improve gender equality. Among the 42 economies identified by *Women, Business and the Law* as having moved their laws and regulations toward greater gender equality over the past 2 years, 65% also reformed in areas tracked by *Doing Business* during the same period.

WHAT IS IN THIS YEAR'S REPORT?

This year's report presents for the first time a separate chapter about research on the effects of business regulations. There is a rapidly growing body of empirical research examining the impact of improvements in many of the regulatory areas tracked by the *Doing Business* indicators, and this chapter provides a useful—and encouraging—synthesis. This year's report also presents an expanded data set. It includes 189 economies, featuring for the first time data for Libya, Myanmar, San Marino and South Sudan.

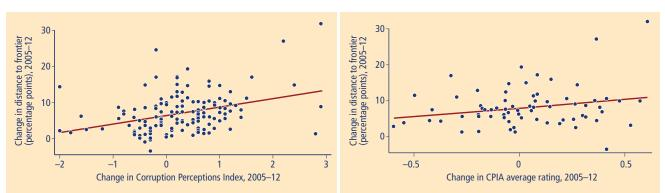
Like previous reports, this year's report includes case studies. These focus on good practices in 6 of the areas measured by Doing Business indicator sets, with a particular focus on e-government and online government services. The case studies look at the role of minimum capital requirements in starting a business; risk-based inspections in dealing with construction permits; the cost structure in getting electricity; singlewindow systems in trading across borders; e-filing and e-payment in paying taxes; and e-courts in enforcing contracts. In choosing case studies and describing attempts in different parts of the world to implement better practices, the report has attempted to illustrate experiences and highlight processes with broad relevance for governments considering similar reforms. There are potentially useful

			Distance	to frontier (percent	tage points)	
	Economy	Region	2005	2013	Improvement	Total regulatory reforms
1	Rwanda	SSA	37.4	70.5	33.1	34
2	Georgia	ECA	48.4	80.8	32.3	36
3	Belarus	ECA	41.1	67.1	26.0	29
4	Ukraine	ECA	38.2	61.3	23.1	26
5	Macedonia, FYR	ECA	54.3	74.2	19.9	31
6	Burkina Faso	SSA	30.6	50.0	19.4	20
7	Kyrgyz Republic	ECA	44.9	63.7	18.8	14
8	Tajikistan	ECA	30.8	48.4	17.6	14
9	Burundi	SSA	33.2	50.6	17.4	21
0	Egypt, Arab Rep.	MENA	38.0	55.1	17.1	23
1	Mali	SSA	34.3	51.2	16.9	16
2	Sierra Leone	SSA	37.3	54.1	16.8	20
3	China	EAP	45.0	60.9	15.9	18
4	Poland	OECD	57.6	73.4	15.8	22
5	Azerbaijan	ECA	49.0	64.6	15.6	18
6	Colombia	LAC	55.1	70.3	15.2	27
7	Ghana	SSA	52.0	67.0	15.0	12
8	Guinea-Bissau	SSA	32.9	47.2	14.2	7
9	Croatia	ECA	49.1	63.2	14.0	23
20	Côte d'Ivoire	SSA	36.5	50.2	13.7	14
21	Guatemala	LAC	51.1	64.7	13.6	18
22	Kazakhstan	ECA	48.4	61.8	13.5	20
23	Armenia	ECA	56.2	69.7	13.5	23
24	Madagascar	SSA	41.9	54.2	12.3	19
25	Mauritius	SSA	61.4	73.5	12.0	23
26	Angola	SSA	32.5	44.5	12.0	9
27	Senegal	SSA	35.7	47.6	12.0	11
28	Morocco	MENA	52.0	63.9	11.8	18
29	Russian Federation	ECA	49.9	61.6	11.6	22
30	Тодо	SSA	36.7	48.1	11.3	9
31	Yemen, Rep.	MENA	43.9	55.1	11.2	7
32	Saudi Arabia	MENA	60.1	71.3	11.1	19
3	Lao PDR	EAP	37.2	48.3	11.1	12
34	Czech Republic	OECD	57.6	68.7	11.1	22
35	Moldova	ECA	54.5	65.6	11.1	21
36	Timor-Leste	EAP	27.9	38.8	10.9	6
87	India	SAS	40.7	51.3	10.6	17
8	Mozambique	SSA	45.0	55.5	10.5	12
9	Niger	SSA	31.8	42.3	10.5	11
10	Peru	LAC	60.0	70.4	10.4	19
1	São Tomé and Principe	SSA	35.7	46.0	10.3	5
2	Costa Rica	LAC	49.7	60.0	10.3	12
3	Malaysia	EAP	71.4	81.6	10.2	17
4	Uzbekistan	ECA	38.2	48.3	10.0	19
5	Slovenia	OECD	60.0	70.0	10.0	17
6	Lesotho	SSA	46.0	56.0	10.0	9
7	Zambia	SSA	54.8	64.8	10.0	10
8	Mexico	LAC	61.9	71.8	9.9	19
9	Cambodia	EAP	40.3	50.1	9.8	8
50	Solomon Islands	EAP	51.3	61.0	9.8	5

Note: Rankings are based on the absolute difference for each economy between its distance to frontier in 2005 and that in 2013. The data refer to the 174 economies included in *Doing Business* 2006 (2005). Fifteen economies were added in subsequent years. The distance to frontier measure shows how far on average an economy is at a point in time from the best performance achieved by any economy on each *Doing Business* indicator since 2003 or the first year in which data for the indicator were collected. The measure is normalized to range between 0 and 100, with 100 representing the frontier. EAP = East Asia and the Pacific; ECA = Eastern Europe and Central Asia; LAC = Latin America and the Caribbean; MENA = Middle East and North Africa; OECD = OECD high income; SAS = South Asia; SSA = Sub-Saharan Africa. *a. Reforms making it easier to do business as recorded by Doing Business since 2005.*

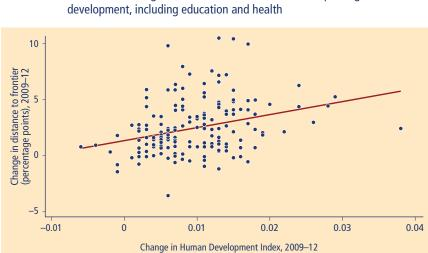
Topic Making it easy to	Practice Putting procedures online	Economies ^a	Examples Azerbaijan; Chile; Costa Rica; Hong Kong SAR, China; FYR
start a business			Macedonia; New Zealand; Peru; Singapore
	Having no minimum capital requirement	99	Cape Verde; Greece; Kazakhstan; Kenya; Kosovo; Lithuania; Mexico; Mongolia; Morocco; Netherlands; Serbia; United Kingdom; West Bank and Gaza
	Having a one-stop shop	96	Bahrain; Benin; Burkina Faso; Burundi; Côte d'Ivoire; Georgia; Guatemala; Republic of Korea; Kosovo; Peru; Vietnam
Making it easy	Having comprehensive building rules	140	Azerbaijan; Comoros; France; Taiwan, China
to deal with construction	Using risk-based building approvals	87	Belize; Estonia; Indonesia; Namibia
permits	Having a one-stop shop	36	Burundi; Guatemala; Malaysia; Montenegro
Making it easy to obtain	Streamlining approval processes (utility obtains excavation permit or right of way if required)	107 ^b	Armenia; Austria; Cambodia; China; Kuwait; Malaysia; Panam
an electricity connection	Providing transparent connection costs and processes	103 ^c	France; Germany; Ireland; Netherlands; Trinidad and Tobago
	Reducing the financial burden of security deposits for new connections	98	Argentina; Austria; Brazil; Kyrgyz Republic; Latvia; Mozambiqu Nepal; Russian Federation
	Ensuring the safety of internal wiring by regulating the electrical profession rather than the connection process	41	Denmark; Germany; Iceland; Japan; San Marino
Making it easy to	Using an electronic database for encumbrances	116	Chile; Denmark; Jamaica; Republic of Korea; Sweden
register property	Offering cadastre information online	51	Colombia; Finland; Malaysia; South Africa; United Kingdom
	Offering expedited procedures	18	Kazakhstan; Mongolia; Nicaragua; Portugal; Romania
	Setting fixed transfer fees	10	Georgia; New Zealand; Russian Federation; Rwanda; Slovak Republic
Making it easy to get credit	Legal rights Allowing out-of-court enforcement	124	Australia; Guatemala; India; Peru; Russian Federation; Serbia;
	Allowing a general description of collateral	92	Lanka Cambodia; Canada; Nigeria; Puerto Rico (U.S.); Romania; Rwanda; Singapore
	Maintaining a unified registry	65	Afghanistan; Bosnia and Herzegovina; Ghana; Honduras; Montenegro; New Zealand; Romania
	Credit information		Montenegro, New Zealana, Nomania
	Distributing data on loans below 1% of income per capita	128	Brazil; Bulgaria; Germany; Kenya; Malaysia; Sri Lanka; Tunisia
	Distributing both positive and negative credit information	109	China; Croatia; India; Italy; Jordan; Panama; South Africa
	Distributing credit information from retailers or utilities as well as financial institutions	57	Fiji; Lithuania; Nicaragua; Rwanda; Saudi Arabia; Spain
Protecting	Allowing rescission of prejudicial related-party transactions ^d	74	Brazil; Ghana; Iceland; India; Mauritius; Rwanda
nvestors	Regulating approval of related-party transactions	62	Belarus; Bulgaria; France; Thailand; United Kingdom
	Requiring detailed disclosure	52	Hong Kong SAR, China; New Zealand; Singapore; United Aral Emirates; Vietnam
	Allowing access to all corporate documents during the trial	47	Chile; Ireland; Israel; Slovak Republic; Tanzania
	Requiring external review of related-party transactions	43	Australia; Arab Republic of Egypt; Sweden; Turkey; Zimbabwe
	Allowing access to all corporate documents <i>before</i> the trial Defining clear duties for directors	31 30	Greece; Indonesia; Japan; South Africa; Timor-Leste Colombia; Kuwait; Malaysia; Mexico; Slovenia; United States
Making it easy to	Allowing self-assessment	160	Argentina; Canada; China; Rwanda; Sri Lanka; Turkey
ay taxes	Allowing electronic filing and payment	76	Australia; Colombia; India; Lithuania; Malta; Mauritius; Tunisi
	Having one tax per tax base	55	FYR Macedonia; Namibia; Paraguay; United Kingdom
Aaking it easy	Allowing electronic submission and processing	151 ^e	Greece; Lao PDR; South Africa; Uruguay
o trade across	Using risk-based inspections ^f	134	Botswana; Georgia; Mauritania; United States
oorders	Providing a single window ^f	73 ^g	Azerbaijan; Colombia; Mexico; Mozambique
Aaking it easy to	Maintaining specialized commercial court, division or judge	90	Canada; Côte d'Ivoire; Hungary; Luxembourg; Mauritius; Togo
enforce contracts	Allowing electronic filing of complaints	17	Austria; Israel; Malaysia; United Arab Emirates; United States
Making it easy to esolve insolvency	Requiring professional or academic qualifications for insolvency administrators by law	110	The Bahamas; Belarus; Colombia; Namibia; Poland; United Kingdom
. conte insolvency	Allowing creditors' committees a say in insolvency proceeding decisions	109	Australia; Bulgaria; Philippines; United States; Uzbekistan
	Specifying time limits for the majority of insolvency procedures	97	Albania; Italy; Japan; Republic of Korea; Lesotho; Ukraine
	Providing a legal framework for out-of-court workouts	84	Argentina; Hong Kong SAR, China; Latvia; Philippines; Romar
Among 154 econor Based on data from Rescission is the rig	<i>Doing Business 2013.</i> ht of parties involved in a contract to return to a state identical to ill electronic data interchange system, 107 a partial one.	that before th	ey entered into the agreement.

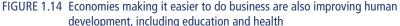




Note: For years before 2009 the distance to frontier data exclude the getting electricity indicators because data for these indicators are not available. The correlation between the change in the distance to frontier and the change in the Corruption Perceptions Index is 0.36. The correlation between the change in the distance to frontier and the change in the CPIA average rating is 0.23. Both relationships are significant at the 5% level after controlling for income per capita. The CPIA data refer to 77 economies covered in 2005.

Source: Doing Business database; Transparency International data; World Bank data.





Note: The correlation between the change in the distance to frontier and the change in the Human Development Index is 0.31. The relationship is significant at the 1% level after controlling for income per capita. Source: Doing Business database; United Nations Development Programme data.

lessons to be learned from the experiences of others.

The kind of data delivered by Doing Business over the years has sustained the interest of policy makers. One reason is that implementing coherent economic policies in the face of a rapidly changing global economy and an uncertain economic outlook is a great challenge. Many of the factors shaping the environment in which economic policies are formulated lie well outside the control of most policy makers,

especially those in the developing world; global interest rates, the international prices of primary commodities, the quality of macroeconomic management in the larger economies, are all examples that come to mind. But the rules and regulations that governments choose to put in place to underpin private sector activity are largely homemade. Whether the rules are sensible or excessively burdensome, whether they create perverse incentives or help establish a level playing field, whether they safeguard transparency and

encourage adequate competition-all this is largely within the control of governments. As governments over the past decade have increasingly understood the importance of business regulation as a driving force of competitiveness, they have turned to Doing Business as a repository of actionable data providing useful insights into good practices worldwide (table 1.5).

NOTES

- 1. See http://wbl.worldbank.org for more information about the Women, Business and the Law project.
- 2. Formalities include procedures in starting a business, dealing with construction permits, getting electricity, registering property and enforcing contracts; documents in trading across borders; and payments in paying taxes. The reduction is the difference between the total number captured in Doing Business 2013 and that captured in Doing Business 2014, across all economies covered by Doing Business.
- 3. The total number of firms registered exceeds 3.1 million, but because Doing Business focuses only on limited liability companies a subset of firms was chosen here.
- 4. The share of economies with 1 or more regulatory reforms of any type might not be the same as the sum of the share of economies with at least 1 reform to strengthen legal institutions and the share with at least 1 reform to reduce the complexity and cost of regulatory processes (see figure 1.6) because economies can have reforms of both types.

- 5. Dollar, Kleineberg and Kraay 2013.
- 6. These are reforms for which *Doing Business* is aware that information provided by the *Doing Business* report was used in shaping the reform agenda.
- 7. One of the 16 questions in the CPIA uses *Doing Business* indicators as guideposts.
- 8. The correlation between the change in the distance to frontier and the change in the health component of the Human Development Index is 0.28. The correlation between

the change in the distance to frontier and the change in the schooling component of the Human Development Index is 0.16. Both relationships are significant at the 1% level after controlling for income per capita.



- The choice of indicators for *Doing Business* has been guided by economic research and firm-level data.
- Doing Business captures several important dimensions of the regulatory environment as it applies to local firms.
- In constructing the indicators *Doing Business* uses 2 types of data—data that come from readings of laws and regulations and data that measure the complexity and cost of regulatory processes.
- The indicators are developed around standardized case scenarios with specific assumptions. One such assumption is the location of a business in the largest business city of the economy.
- The objective of *Doing Business*: regulations designed to be efficient, accessible to all who use them and simple in their implementation.
- Over the past 11 years more than 25,000 professionals in 189 economies have assisted in providing the data that inform the Doing Business indicators.

About *Doing Business*: measuring for impact

Sound business regulations are important for a thriving private sector—and a thriving private sector is important for overall development. In the developing world the private sector is the largest employer, providing an estimated 90% of jobs.¹ Having the right business regulations and related institutions is therefore essential for the health of an economy.²

This is the 11th Doing Business report. Before the first report was produced, in 2003, few measures of business regulations existed, and even fewer that were globally comparable. Earlier efforts from the 1980s and 1990s drew on perceptions data. These expert or business surveys focused on broad aspects of the business environment and often captured the experiences of businesses. These surveys often lacked the specificity and cross-country comparability that Doing Business provides-by focusing on well-defined transactions, laws and institutions rather than generic, perceptions-based questions on the business environment.

Doing Business measures business regulations for local firms. The project focuses on small and medium-size companies operating in the largest business city of an economy. Based on standardized case studies, it presents quantitative indicators on the regulations that apply to firms at different stages of their life cycle. The results for each economy can be benchmarked to those for 188 other economies and over time.

De jure rules, such as those that are the focus of *Doing Business*, can be measured in a standardized way and are directly amenable to policy reforms. But these measures may not reflect the de facto experiences of firms. Data collected through

firm-level surveys can better measure actual experiences. Over the years the choice of indicators for *Doing Business* has therefore been guided by economic research and firm-level data, in particular from the World Bank Enterprise Surveys. These surveys provide data highlighting the main obstacles to business activity as reported by entrepreneurs in more than 120 economies. Among the factors that the surveys have identified as important to businesses have been access to finance and electricity—inspiring the design of the *Doing Business* indicators on getting credit and getting electricity.

The design of the Doing Business indicators has also drawn on theoretical insights gleaned from extensive research literature. One early inspiration was a background paper for the World Bank's World Development Report 2002: Building Institutions for Markets, which created an index measuring the efficiency of judicial systems.³ This paper contributed to a new stream of research literature in law and economics. The background papers developing the methodology for each of the Doing Business indicator sets are part of this research stream.⁴ These papers established the importance of the rules and regulations that *Doing Business* measures for such economic outcomes as trade volumes, foreign direct investment, market capitalization in stock exchanges and private credit as a percentage of GDP.

Rules and regulations are under the direct control of policy makers—and policy makers intending to change the set of incentives under which businesses operate will often start by changing rules and regulations that have an impact on firm behavior. *Doing Business* goes beyond identifying an existing problem in the regulatory framework and points to specific regulations or regulatory procedures that may lend themselves to regulatory reform. And its quantitative measures of business regulations enable research on how specific regulations affect firm behavior and economic outcomes.

The first *Doing Business* report covered 5 topics and 133 economies. This year's report covers 11 topics and 189 economies. Ten topics are included in both the aggregate ranking on the ease of doing business and the distance to frontier measure.⁵ The *Doing Business* methodology makes it possible to update the indicators in a relatively inexpensive and replicable way.

The project has benefited from feedback from governments, academics, practitioners and independent reviewers-most recently an independent panel appointed by the president of the World Bank Group. The panel's recommendations came too late for significant changes to this year's report, but the project will explore options for improvement in coming editions. To this end, operational oversight for the project will be moved to the Development Economics Vice Presidency of the World Bank Group, to strengthen synergies between Doing Business and other World Bank Group flagship reports. The initial goal remains: to provide an objective basis for understanding and improving the regulatory environment for business.

WHAT DOING BUSINESS COVERS

Doing Business captures several important dimensions of the regulatory environment as it applies to local firms. It provides quantitative measures of regulations for starting a business, dealing with construction permits, getting electricity, registering property, getting credit, protecting investors, paying taxes, trading across borders, enforcing contracts and resolving insolvency. *Doing Business* also measures regulations on employing workers.

This year's report does not present rankings of economies on the employing workers indicators or include the topic in the aggregate ranking on the ease of doing business. It does present the data on the employing workers indicators. Additional data on labor regulations collected in 189 economies are available on the *Do-ing Business* website.⁶

An emphasis on smart regulations

Doing Business is not about eliminating the role of the state from private sector development. On the contrary, Doing Business recognizes that the state has a fundamental role in private sector development. A key premise of Doing Business is that economic activity requires good rules. These include rules that establish and clarify property rights, reduce the cost of resolving disputes, increase the predictability of economic interactions and provide contractual partners with core protections against abuse. The objective is to have regulations designed to be efficient, accessible to all who use them and simple in their implementation.

Accordingly, some Doing Business indicators give a higher score for better and more developed regulation, as the protecting investors indicators do for stricter disclosure requirements for related-party transactions. Other indicators, such as those on dealing with construction permits, automatically assign the lowest score to economies that have no regulations in the area measured or do not apply their regulations (considered "no practice" economies), penalizing them for lacking appropriate regulation. Still others give a higher score for a simplified way of applying regulation with lower compliance costs for firms—as the starting a business indicators do, for example, if firms can comply with business start-up formalities in a one-stop shop or through a single online filing portal. And finally, some indicators recognize economies that apply a risk-based approach to regulation as a way to address environmental and social concerns-that is, by imposing greater regulatory requirements on activities that pose a higher risk to the population and lesser regulatory requirements on lower-risk activities.

Among the 30 economies ranking highest on the ease of doing business, a substantial number—Canada, Denmark, Germany, Japan, the Republic of Korea, New Zealand, Norway, Sweden—come from a tradition of the government having quite a prominent presence in the economy, including through setting out rules to regulate different aspects of private sector activity. Yet all these economies perform well not only on the *Doing Business* indicators but also in other international data sets capturing dimensions of competitiveness. The economies performing best in the *Doing Business* rankings therefore are not those with no regulation but those whose governments have managed to create rules that facilitate interactions in the marketplace without needlessly hindering the development of the private sector. Ultimately, *Doing Business* is about smart regulations, and these can be provided only by a well-functioning state (figure 2.1).

Two types of data

In constructing the indicators the *Doing* Business project uses 2 types of data. The first comes from readings of laws and regulations in each economy. The Doing Business team, in collaboration with local expert respondents, examines the company law to find, for example, the disclosure requirements for related-party transactions. It reads the civil law to find the number of procedures necessary to resolve a commercial sale dispute through local courts. It reviews the labor code to find data on a range of issues concerning employer-employee relations. And it plumbs other legal instruments for other key pieces of data used in the indicators, several of which have a large legal dimension. Indeed, about three-quarters of the

FIGURE 2.1 How does *Doing Business* define SMART business regulations?

S

Μ

A

R

Т

STREAMLINED—regulations that accomplish the desired outcome in the most efficient way

MEANINGFUL—regulations that have a measurable positive impact in facilitating interactions in the marketplace

ADAPTABLE—regulations that adapt to changes in the environment

RELEVANT—regulations that are proportionate to the problem they are designed to solve

TRANSPARENT—regulations that are clear and accessible to anyone who needs to use them data used in *Doing Business* are of this type and are easily verifiable against the law. The local expert respondents play a vital role in corroborating the *Doing Business* team's understanding and interpretation of rules and laws.

Data of the second type serve as inputs into indicators on the complexity and cost of regulatory processes. These indicators measure the efficiency in achieving a regulatory goal, such as the number of procedures to obtain a building permit or the time taken to grant legal identity to a business. In this group of indicators cost estimates are recorded from official fee schedules where applicable. Time estimates often involve an element of judgment by respondents who routinely administer the relevant regulations or undertake the relevant transactions. To construct the time indicators, a regulatory process such as starting a business is broken down into clearly defined steps and procedures (for more details, see the discussion on methodology in this chapter). In constructing the starting a business indicators Doing Business builds on Hernando de Soto's pioneering work in applying the time-andmotion approach in the 1980s to show the obstacles to setting up a garment factory on the outskirts of Lima.⁷

In developing the data of this second type, the *Doing Business* team conducts several rounds of interaction with the expert respondents—through conference calls, written correspondence and visits by the team—until there is convergence on the final answer.⁸ For data of the first type, because they are based on the law, there is less need for convergence and for a larger sample of experts to ensure accuracy.

WHAT DOING BUSINESS DOES NOT COVER

The *Doing Business* data have key limitations that should be kept in mind by those who use them.

Limited in scope

The *Doing Business* indicators are limited in scope. In particular:

• Doing Business does not measure the full range of factors, policies and in-

stitutions that affect the quality of the business environment in an economy or its national competitiveness. It does not, for example, capture aspects of security, the prevalence of bribery and corruption, market size, macroeconomic stability (including whether the government manages its public finances in a sustainable way), the state of the financial system, the state of the rental or resale property market or the level of training and skills of the labor force.

· Even within the relatively small set of indicators included in Doing Business, the focus is deliberately narrow. The getting electricity indicators, for example, capture the procedures, time and cost involved for a business to obtain a permanent electricity connection to supply a standardized warehouse, but they do not attempt to measure the reliability of the electricity supply itself. Through these indicators Doing Business thus provides a narrow perspective on the range of infrastructure challenges that firms face, particularly in the developing world. It does not address the extent to which inadequate roads, rail, ports and communications may add to firms' costs and undermine competitiveness (except to the extent that the quality of ports and roads is measured through the trading across borders indicators). Doing Business covers 11 areas of a company's life cycle, through 11 specific sets of indicators (table 2.1). Similar to the indicators on getting electricity, those on starting a business or protecting investors do not cover all aspects of commercial legislation. And those on employing workers do not cover all areas of labor regulation; for example, they do not measure regulations addressing health and safety issues at work or the right of collective bargaining.

• Doing Business does not attempt to measure all costs and benefits of a particular law or regulation to society as a whole. The paying taxes indicators, for example, measure the total tax rate, which in isolation is a cost to businesses. The indicators do not measure, nor are they intended to measure, the benefits of the social and economic programs funded through tax revenues. Measuring business laws and regulations provides one input into the debate on the regulatory burden associated with achieving regulatory objectives. Those objectives can differ across economies. Doing Business provides a starting point for this discussion.

Limited to standardized case scenarios

A key consideration for the *Doing Busi*ness indicators is that they should ensure

Complexity and cost of regulatory processes				
Procedures, time, cost and paid-in minimum capital requirement				
Procedures, time and cost				
Procedures, time and cost				
Procedures, time and cost				
Payments, time and total tax rate				
Documents, time and cost				
Movable collateral laws and credit information systems				
Disclosure and liability in related-party transactions				
Procedures, time and cost to resolve a commercial dispute				
Time, cost, outcome and recovery rate				
Flexibility in the regulation of employment				

Note: The employing workers indicators are not included in this year's ranking on the ease of doing business nor in the calculation of distance to frontier or any data on the strength of legal institutions included in figures in the report.

TABLE 2.1 Doing Business—benchmarking 11 areas of business regulation

comparability of the data across a global set of economies. The indicators are therefore developed around standardized case scenarios with specific assumptions. One such assumption is the location of a notional business—the subject of the *Doing Business* case study—in the largest business city of the economy. The reality is that business regulations and their enforcement very often differ within a country, particularly in federal states and large economies. But gathering data for every relevant jurisdiction in each of the 189 economies covered by *Doing Business* would be far too costly.

Doing Business recognizes the limitations of the standardized case scenarios and assumptions. But while such assumptions come at the expense of generality, they also help ensure the comparability of data. For this reason it is common to see limiting assumptions of this kind in economic indicators. Inflation statistics, for example, are often based on prices of a set of consumer goods in a few urban areas, since collecting nationally representative price data at high frequencies would be prohibitively costly in many countries. To capture regional variation in the business environment within economies, Doing Business has complemented its global indicators with subnational studies in some economies where resources and interest have come together (box 2.1).

Some Doing Business topics include complex areas, and so it is important that the standardized cases are carefully defined. For example, the standardized case scenario usually involves a limited liability company or its legal equivalent. The considerations in defining this assumption are twofold. First, private limited liability companies are, empirically, the most prevalent business form for firms with more than one owner in many economies around the world. Second, this choice reflects the focus of Doing Business on expanding opportunities for entrepreneurship: investors are encouraged to venture into business when potential losses are limited to their capital participation.

Limited to the formal sector

The *Doing Business* indicators assume that entrepreneurs have knowledge of and comply with applicable regulations.

BOX 2.1 Comparing regulations at the local level: Subnational Doing Business

Subnational Doing Business expands the Doing Business analysis beyond the largest business city of an economy. It captures differences in regulations or in the implementation of national laws across locations within an economy (as in India) or a region (as in South East Europe). Projects are undertaken at the request of governments.

Subnational Doing Business produces disaggregated data on business regulations in locations where information has been nonexistent or where national data are insufficient to fully assess the regulatory environment. But it is more than a data collection exercise. Subnational Doing Business has proved to be a strong motivator for regulatory reform:

- Subnational Doing Business involves multiple interactions with government partners at national, regional and municipal levels, resulting in local ownership and capacity building.
- The data produced are comparable across locations within the economy and internationally, enabling locations to benchmark their results both locally and globally. Comparisons of locations that are within the same economy and therefore share the same legal and regulatory framework can be revealing: local officials find it hard to explain why doing business is more difficult in their jurisdiction than in a neighboring one.
- Pointing out good practices that exist in some locations but not others in an
 economy helps policy makers recognize the potential for achieving a regulatory performance far better than that suggested by the ranking captured in the
 global *Doing Business* report. This can prompt discussions of regulatory reform
 across different levels of government, providing opportunities for local governments and agencies to learn from one another.
- Subnational Doing Business indicators are actionable, because most of the areas measured are within governments' mandate. In addition, the reports provide policy recommendations and examples of good practice that are easy to replicate because of the shared legal traditions and institutions.

Since 2005 subnational reports have covered 355 cities in 55 economies, including Brazil, China, India, Kenya, Morocco, Pakistan and the Philippines.^a This year subnational studies were completed in Colombia and Italy, and a report covering one data set was produced for Hargeisa (Somaliland). Studies are ongoing in 15 cities and 3 ports in the Arab Republic of Egypt, in 31 states and the Federal District in Mexico and in 36 states and the Federal Capital Territory in Nigeria. In addition, 2 regional reports were published this year:

- Doing Business in the g7+, comparing business regulations in economies of the g7+ group—Afghanistan, Burundi, the Central African Republic, Chad, the Comoros, the Democratic Republic of Congo, Côte d'Ivoire, Guinea, Guinea-Bissau, Haiti, Liberia, Papua New Guinea, Sierra Leone, the Solomon Islands, South Sudan, Timor-Leste and Togo.^b The g7+ group is a country-owned and country-led global mechanism established in April 2010 to monitor, report and draw attention to the unique challenges faced by fragile states.
- Doing Business in the East African Community, covering Burundi, Kenya, Rwanda, Tanzania and Uganda.
- a. Subnational reports are available on the *Doing Business* website at http://www. doingbusiness.org/subnational.
- b. Doing Business does not collect data for Somalia, also a member of the g7+ group.

In practice, entrepreneurs may not know what needs to be done or how to comply, and may lose considerable time in trying to find out. Or they may deliberately avoid compliance altogether—by not registering for social security, for example. Where regulation is particularly onerous, levels of informality tend to be higher.⁹ Compared with their formal sector counterparts, firms in the informal sector typically grow more slowly, have poorer access to credit and employ fewer workers—and these workers remain outside the protections of labor law.¹⁰ Firms in the informal sector are also less likely to pay taxes.

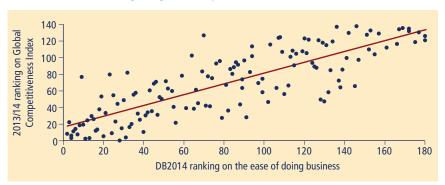
Doing Business measures one set of factors that help explain the occurrence of informality and give policy makers insights into potential areas of regulatory reform. Gaining a fuller understanding of the broader business environment, and a broader perspective on policy challenges, requires combining insights from *Doing Business* with data from other sources, such as the World Bank Enterprise Surveys.¹¹

WHY THIS FOCUS?

Why does *Doing Business* focus on the regulatory environment for small and medium-size enterprises? These enterprises are key drivers of competition, growth and job creation, particularly in developing economies. But in these economies up to 65% of output is produced in the informal sector, often because of excessive bureaucracy and regulation—and in the informal sector firms lack access to the opportunities and protections that the law provides. Even firms operating in the formal sector might not all have equal access to these opportunities and protections.

Where regulation is burdensome and competition limited, success tends to depend on whom one knows. But where regulation is transparent, efficient and implemented in a simple way, it becomes easier for aspiring entrepreneurs to compete on an equal footing and to innovate and expand. In this sense *Doing Business* values good rules as a key to social inclusion. Enabling growth—and ensuring that all people, regardless of income level, can participate in its benefits—requires an environment where new entrants with drive and good ideas





Note: Relationships are significant at the 1% level after controlling for income per capita. *Source: Doing Business* database; WEF 2013.

can get started in business and where good firms can invest and grow, thereby creating more jobs.

Doing Business functions as a barometer of the regulatory environment for domestic businesses. To use a medical analogy, Doing Business is similar to a cholesterol test. A cholesterol test does not tell us everything about our health. But our cholesterol level is easier to measure than our overall health, and the test provides us with important information, warning us when we need to adjust our behavior. Similarly, Doing Business does not tell us everything we need to know about the regulatory environment for domestic businesses. But its indicators cover aspects that are more easily measured than the entire regulatory environment, and they provide important information about where change is needed.

To test whether Doing Business serves as a proxy for the broader business environment and for competitiveness, one approach is to look at correlations between the Doing Business rankings and other major economic benchmarks. Closest to Doing Business in what it measures is the set of indicators on product market regulation compiled by the Organisation for Economic Co-operation and Development (OECD). These indicators are designed to help assess the extent to which the regulatory environment promotes or inhibits competition. They include measures of the extent of price controls, the licensing and permit system, the degree of simplification of rules and procedures, the administrative burdens and legal and regulatory barriers, the prevalence of discriminatory procedures and the degree of government control over business enterprises.¹² These indicators—for the 39 countries that are covered, several of them large emerging markets—are correlated with the *Doing Business* rankings (the correlation here is 0.49).

There is a high correlation (0.84) between the Doing Business rankings and the rankings on the World Economic Forum's Global Competitiveness Index, a much broader measure capturing such factors as macroeconomic stability, aspects of human capital, the soundness of public institutions and the sophistication of the business community (figure 2.2).¹³ For several of these factors the Global Competitiveness Index uses data collected by other organizations. For others it uses primary data, collected through surveys of the business community's perceptions of the business environment.¹⁴ Self-reported experiences with business regulations, such as those captured by the Global Competitiveness Index, often vary much more within economies (across respondents in the same economy) than across economies, suggesting that different firms experience the same regulatory environment in very different ways.15

DOING BUSINESS AS A BENCHMARKING EXERCISE

By capturing key dimensions of regulatory regimes, *Doing Business* provides a rich opportunity for benchmarking. Such a benchmarking exercise is necessarily incomplete, just as the *Doing Business* data are limited in scope. It is useful when it aids judgment, but not when it supplants judgment.

Since 2006 *Doing Business* has sought to provide 2 perspectives on the data that it collects: it presents "absolute" indicators for each economy for 10 of the 11 regulatory topics that it addresses, and it provides rankings of economies for these 10 topics, by topic and also in the aggregate. Judgment is required in interpreting these measures for any economy and in determining an economically sensible and politically feasible path for regulatory reform.

Reviewing the Doing Business rankings in isolation may reveal unexpected results. Some economies may rank unexpectedly high on some topics. And some economies that have had rapid growth or attracted a great deal of investment may rank lower than others that appear to be less dynamic. As economies develop, they may add to or improve on regulations that protect investor and property rights. Many also tend to streamline existing regulations and prune outdated ones. One finding of Doing Business is that dynamic and growing economies continually reform and update their business regulations and the implementation of those regulations, while many poor economies still work with regulatory systems dating to the late 1800s.

For reform-minded governments, how much the regulatory environment for local entrepreneurs improves in an absolute sense matters far more than their economy's ranking relative to other economies. To aid in assessing the absolute level of regulatory performance and how it improves over time, this year's report again presents the distance to frontier measure. This measure shows the distance of each economy to the "frontier," which represents the highest performance observed on each of the indicators across all economies included in *Doing Business* since 2003.

At any point in time the distance to frontier measure shows how far an economy is from the highest performance. And comparing an economy's score at 2 points in time allows users to assess the absolute change over time in the economy's regulatory environment as measured by *Doing Business*, rather than simply the change in the economy's performance relative to others. In this way the distance to frontier measure complements the yearly ease of doing business ranking, which compares economies with one another at a point in time.

Doing Business uses a simple averaging approach for weighting component indicators and calculating rankings and the distance to frontier measure. Other approaches were explored, including using principal components and unobserved components.¹⁶ They turn out to yield results nearly identical to those of simple averaging. In the absence of a strong theoretical framework that assigns different weights to the topics covered for the 189 economies by Doing Business, the simplest method is used: weighting all topics equally and, within each topic, giving equal weight to each of the topic components.¹⁷

Each topic covered by Doing Business relates to a different aspect of the business regulatory environment. The rankings of each economy vary, often substantially, across topics, indicating that strong performance by an economy in one area of regulation can coexist with weak performance in another. A quick way to assess the variability of an economy's regulatory performance across the different areas is to look at the topic rankings (see the country tables). Guatemala, for example, stands at 79 in the overall ease of doing business ranking. Its ranking is 13 on the ease of getting credit, 23 on the ease of registering property and 34 on the ease of getting electricity. At the same time, it has a ranking of 116 on the ease of trading across borders, 145 on the ease of starting a business and 157 on the strength of investor protections (see figure 1.3 in the overview).

HOW GOVERNMENTS USE DOING BUSINESS

Doing Business offers policy makers a benchmarking tool useful in stimulating policy debate, both by exposing potential

challenges and by identifying good practices and lessons learned. Despite the narrow focus of the indicators, the initial debate in an economy on the results they highlight typically turns into a deeper discussion on their relevance to the economy and on areas where business regulatory reform is needed, including areas well beyond those measured by *Doing Business*.

Part of a broad approach to policy reform

Many of the Doing Business indicators can be considered "actionable." For example, governments have direct control over the minimum capital requirement for new firms. They can invest in company and property registries to increase the efficiency of these public agencies. They can improve the efficiency of tax administration by adopting the latest technologies to facilitate the preparation, filing and payment of taxes by the business community. And they can undertake court reforms to shorten delays in the enforcement of contracts. But some Doing Business indicators capture procedures, time and costs that involve private sector participants, such as lawyers, notaries, architects, electricians or freight forwarders. Governments may have little influence in the short run over the fees these professions charge, though much can be achieved by strengthening professional licensing regimes and preventing anticompetitive behavior. And governments have no control over the geographic location of their economy, a factor that can adversely affect businesses.

While Doing Business indicators are actionable, this does not necessarily mean that they are all "action-worthy" in a particular context. Business regulatory reforms are one element of a strategy aimed at improving competitiveness and establishing a solid foundation for sustainable economic growth. There are many other important goals to pursuesuch as effective management of public finances, adequate attention to education and training, adoption of the latest technologies to boost economic productivity and the quality of public services, and appropriate regard for air and water quality to safeguard people's health. Governments have to decide what set of priorities best fits the needs they face. To say that governments should work toward a sensible set of rules for private sector activity (as embodied, for example, in the *Doing Business* indicators) does not suggest that doing so should come at the expense of other worthy policy goals.

There is no evidence that *Doing Business* reforms are crowding out reforms in other areas, such as in fiscal policy or in health and education. Indeed, governments are increasingly recognizing that improving competitiveness and creating a better climate for private sector activity requires actions across a broad front, addressing factors and policies that extend well beyond those captured by the *Doing Business* indicators.

Over several years of engaging with authorities in a large number of economies, the Doing Business team has never seen a case where the binding constraint to, say, improvements in tax administration or contract enforcement was the feverish pace of reforms in other policy areas. Increasingly, the opposite seems to be the case, with governments recognizing the synergies of multifaceted reforms across a broad range of areas. Moreover, because the areas measured by Doing Business indicators encompass many government departments-typically including the ministries of justice, commerce, industry, finance, trade and energy, to name just a few-the administrative burden of regulatory reforms is more equitably shared.

Another factor has also helped sustain the interest of policy makers in the Doing Business data. Implementing coherent economic policies in the face of a rapidly changing global economy and an uncertain economic outlook is a great challenge. Many of the factors shaping the environment in which economic policies are formulated lie well outside the control of most policy makers, especially those in the developing world. But the rules and regulations that governments put in place to underpin private sector activity are largely homemade. Whether these rules are sensible or excessively burdensome, whether they create perverse incentives or help establish a level playing field, whether they safeguard transparency and encourage adequate competition—all this is largely within the control of governments.

Insights into good practices

As governments over the past decade have increasingly understood the importance of business regulation as a driving force of competitiveness, they have turned to *Doing Business* as a repository of actionable, objective data providing unique insights into good practices worldwide. Reform-minded governments seeking success stories in business regulation find examples in Doing Business (box 2.2). Saudi Arabia, for example, used the company law of France as a model for revising its own law. Many African governments may look to Mauritius-the region's strongest performer on Doing Business indicators—as a source of good practices to inspire regulatory reforms in their own countries. Governments shared knowledge of business regulations before the Doing Business project began. But

Doing Business made it easier by creating a common language comparing business regulations around the world.

Over the past decade governments worldwide have been actively improving the regulatory environment for domestic companies. Most reforms relating to *Doing Business* topics have been nested in broader reform programs aimed at enhancing economic competitiveness, as in Colombia, Kenya, Liberia and the Russian Federation. In structuring reform programs for the business environment, governments use multiple data sources and indicators. This recognizes the reality that the Doing Business data on their own provide an incomplete roadmap for successful business regulatory reforms.¹⁸ It also reflects the need to respond to many stakeholders

BOX 2.2 How economies have used *Doing Business* in regulatory reform programs

To ensure the coordination of efforts across agencies, such economies as Brunei Darussalam, Colombia and Rwanda have formed regulatory reform committees, reporting directly to the president. These committees use the *Doing Business* indicators as one input to inform their programs for improving the business environment. More than 45 other economies have formed such committees at the interministerial level. In East and South Asia they include the Republic of Korea; Malaysia; the Philippines; Taiwan, China; and Vietnam. In the Middle East and North Africa: Morocco, Saudi Arabia and the United Arab Emirates. In Europe and Central Asia: Croatia, Georgia, Kazakhstan, Kosovo, the Kyrgyz Republic, the former Yugoslav Republic of Macedonia, Moldova, Montenegro, Poland, the Russian Federation, Tajikistan, Ukraine and Uzbekistan. In Sub-Saharan Africa: Botswana, Burundi, the Central African Republic, the Comoros, the Democratic Republic of Congo, the Republic of Congo, Côte d'Ivoire, Guinea, Kenya, Liberia, Malawi, Mali, Nigeria, Sierra Leone, Togo and Zambia. And in Latin America: Chile, Costa Rica, the Dominican Republic, Guatemala, Mexico, Panama and Peru.

Since 2003 governments have reported more than 530 regulatory reforms that have been informed by *Doing Business.*^a Many economies share knowledge on the regulatory reform process related to the areas measured by *Doing Business.* Among the most common venues for this knowledge sharing are peer-to-peer learning events—workshops where officials from different governments across a region or even across the globe meet to discuss the challenges of regulatory reform and to share their experiences. In recent years such events have taken place in Panama and Colombia (for Latin America and the Caribbean), in South Africa (for Sub-Saharan Africa), in Georgia (for Europe and Central Asia), in Malaysia (for East Asia and the Pacific) and in Morocco (for the Middle East and North Africa).

a. These are reforms for which *Doing Business* is aware that information provided by the *Doing Business* report was used in shaping the reform agenda.

and interest groups, all of whom bring important issues and concerns to the reform debate.

When the World Bank Group engages with governments on the subject of improving the investment climate, the dialogue aims to encourage the critical use of the Doing Business data-to sharpen judgment and promote broad-based reforms that enhance the investment climate rather than a narrow focus on improving the Doing Business rankings. The World Bank Group uses a vast range of indicators and analytics in this policy dialogue, including its Global Poverty Monitoring Indicators, World Development Indicators, Logistics Performance Indicators and many others. The open data initiative has made data for many such indicators conveniently available to the public at http://data.worldbank.org.

METHODOLOGY AND DATA

The *Doing Business* data are based on domestic laws and regulations as well as administrative requirements. The data cover 189 economies—including small economies and some of the poorest economies, for which little or no data are available in other data sets. (For a detailed explanation of the *Doing Business* methodology, see the data notes.) *Doing Business* uses 4 main sources of information: *Doing Business* respondents, the relevant laws and regulations, the governments of the economies covered and the World Bank Group regional staff.

Doing Business respondents

Over the past 11 years more than 25,000 professionals in 189 economies have assisted in providing the data that inform the Doing Business indicators. This year's report draws on the inputs of more than 10,200 professionals.¹⁹ Table 21.2 in the data notes lists the number of respondents for each indicator set. The Doing Business website shows the number of respondents for each economy and each indicator. Respondents are professionals who routinely administer or advise on the legal and regulatory requirements covered in each Doing Business topic. They are selected on the basis of their expertise in the specific areas covered by

Doing Business. Because of the focus on legal and regulatory arrangements, most of the respondents are legal professionals such as lawyers, judges or notaries. The credit information questionnaire is completed by officials of the credit registry or bureau. Freight forwarders, accountants, architects, engineers and other professionals answer the questionnaires related to trading across borders, taxes and construction permits. Certain public officials (such as registrars from the commercial or property registry) also provide information that is incorporated into the indicators.

Doing Business does not survey firms for 2 main reasons. The first relates to the frequency with which firms engage in the transactions captured by the indicators, which is generally low. For example, a firm goes through the start-up process once in its existence, while an incorporation lawyer may carry out several dozen such transactions in a year. The incorporation lawyers and other experts providing information to Doing Business are therefore better able to assess the process of starting a business than are individual firms. The second reason is that the Doing Business questionnaires mostly gather legal information, which firms are unlikely to be fully familiar with. For example, few firms will know about all the many legal procedures involved in resolving a commercial dispute through the courts, even if they have gone through the process themselves. But a litigation lawyer would have no difficulty in identifying all the necessary steps.

The annual data collection exercise is an update of the database. The Doing Business team and the contributors examine the extent to which the regulatory framework has changed in ways relevant for the features captured by the indicators. The data collection process should therefore be seen as adding each year to an existing stock of knowledge reflected in the previous year's report, not as creating an entirely new data set. Here is an example: In Doing Business 2012 and Doing Business 2013 there were an average of 13 economies for which changes in legislation affected the scores embedded in the protecting investors indicators. For all other economies the protecting investors data remained unchanged.

Relevant laws and regulations

Most of the Doing Business indicators are based on laws and regulations. Doing Business respondents both fill out written questionnaires and provide references to the relevant laws, regulations and fee schedules, aiding data checking and quality assurance. Having representative samples of respondents is not an issue, as the texts of the relevant laws and regulations are collected and answers checked for accuracy. For example, the Doing Business team will examine the commercial code of Greece to confirm the paid-in minimum capital requirement, look at the banking law of Ghana to see whether borrowers have the right to access their data at the credit bureau and read the tax code of Guatemala to find applicable tax rates. Indeed, 72% of the data embedded in the Doing Business indicators are based on a reading of the law. In principle in these cases, as long as there are no issues of language, the role of the contributors is largely advisory-helping in the corroboration of the Doing Business team's understanding of the laws and regulationsand there are quickly diminishing returns to an expansion in their number.

For the other 28% of the data the team conducts extensive consultations with multiple contributors to minimize measurement error. For some indicators-for example, those on dealing with construction permits, enforcing contracts and resolving insolvency-the time component and part of the cost component (where fee schedules are lacking) are based on actual practice rather than the law on the books. This introduces a degree of judgment. The Doing Business approach has therefore been to work with legal practitioners or professionals who regularly undertake the transactions involved. Following the standard methodological approach for time-and-motion studies, Doing Business breaks down each process or transaction, such as starting a business or registering a building, into separate steps to ensure a better estimate of time. The time estimate for each step is given by practitioners with significant and routine experience in the transaction. When time estimates differ, further interactions with respondents are pursued to converge on one estimate or a narrow range that reflects the majority of applicable cases.

Governments and World Bank Group regional staff

After receiving the completed questionnaires from the Doing Business respondents, verifying the information against the law and conducting follow-up inquiries to ensure that all relevant information is captured, the Doing Business team shares the preliminary findings of the report with governments through the Board of Executive Directors and the regional staff of the World Bank Group (figure 2.3). Through this process government authorities and local World Bank Group staff in the 189 economies covered can alert the team about, for example, regulatory reforms not picked up by the respondents or additional achievements of regulatory reforms already captured in the database. In response to such feedback, the Doing Business team turns to the local private sector experts for further consultation and, as needed, corroboration. In addition, the team responds formally to the comments of governments or regional staff and provides explanations of the scoring decisions.

Improvements to the methodology

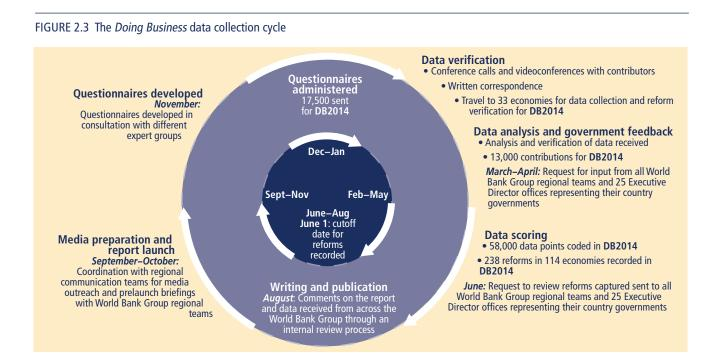
The methodology has undergone continual improvement over the years. For enforcing contracts, for example, the amount of the disputed claim in the case study was increased from 50% of income per capita to 200% after the first year of data collection, as it became clear that smaller claims were unlikely to go to court. Another change related to starting a business. The minimum capital requirement can be an obstacle for potential entrepreneurs. *Doing Business* measured the required minimum capital regardless of whether it had to be paid up front or not. In many economies only part of the minimum capital has to be paid up front. To reflect the relevant barrier to entry, the paid-in minimum capital has been used rather than the required minimum capital.

This year's report includes an update in the methodology for 2 indicator sets paying taxes and trading across borders. For trading across borders, documents that are required purely for purposes of preferential treatment are no longer included in the list of documents (for example, a certificate of origin if the use is only to qualify for a preferential tariff rate under trade agreements). For paying taxes, the value of fuel taxes is no longer included in the total tax rate because of the difficulty of computing these small taxes. Fuel taxes continue to be counted in the number of payments.

In addition, the rule establishing that each procedure must take at least 1 day was removed for procedures that can be fully completed online in just a few hours. When the indicators were first developed in 2002, online procedures were not widespread globally. In the ensuing years there has been an impressive acceleration in the adoption by governments and the private sector of the latest information and communication technologies for the provision of various services. While at the time Doing Business did not see the need to create a separate rule to account for online procedures, the widespread use of the new technologies today suggests that such distinction is now justified and the Doing Business methodology was changed this year to reflect the practice. This change affects the time indicator for starting a business, dealing with construction permits and registering property.²⁰ For procedures that can be fully completed online, the duration is now set at half a day rather than a full day.

Data adjustments

All changes in methodology are explained in the data notes as well as on the *Doing Business* website. In addition, data time series for each indicator and economy are available on the website, beginning with the first year the indicator or economy was included in the report. To provide a comparable time series for research, the data set is back-calculated to adjust for changes in methodology, including those



described in the previous section, and any revisions in data due to corrections. The data set is not back-calculated for year-toyear revisions in income per capita data (that is, when the income per capita data are revised by the original data sources, *Doing Business* does not update the cost measures for previous years). The website also makes available all original data sets used for background papers.

Information on data corrections is provided in the data notes and on the website. A transparent complaint procedure allows anyone to challenge the data. Over the past year the team received and responded to more than 140 queries on the data. These queries led to corrections of less than 8.5% of the data points. If errors are confirmed after a data verification process, they are expeditiously corrected.

NOTES

- World Bank 2005; Stampini and others 2011.
- See, for example, Alesina and others (2005); Perotti and Volpin (2005); Fisman and Sarria-Allende (2010); Antunes and Cavalcanti (2007); Barseghyan (2008); Klapper, Lewin and Quesada Delgado (2009); Freund and Bolaky (2008); Chang, Kaltani and Loayza (2009); Helpman, Melitz and Rubinstein (2008); Klapper, Laeven and Rajan (2006); World Bank (2005); and Ardagna and Lusardi (2010).
- 3. Djankov, La Porta and others 2001.
- These papers include Djankov and others (2002); Djankov and Shleifer (2007); Djankov and others (2008); Djankov and Pham (2010); Djankov and others (2003); Djankov and others (2008); Botero and others (2004); and Djankov and others (2010).
- For more details on how the aggregate ranking is created, see the chapter on the ease of doing business and distance to frontier.
- 6. http://www.doingbusiness.org.
- 7. De Soto 2000.
- Questionnaires are administered annually to local experts in 189 economies to collect and update the data. The local experts for each economy are listed on the *Doing Busi*ness website (http://www.doingbusiness. org) and in the acknowledgments at the end of this report.

- Kaplan, Piedra and Seira 2011; Cuñat and Melitz 2007; Micco and Pagés 2006; Cardenas and Rozo 2009; Dulleck, Frijters and Winter-Ebmer 2006; Ciccone and Papaioannou 2007; Klapper, Lewin and Quesada Delgado 2009; Branstetter and others 2013; Bruhn 2011, 2013; Sharma 2009.
- 10. Schneider 2005; La Porta and Shleifer 2008.
- 11. http://www.enterprisesurveys.org.
- 12. OECD, "Indicators of Product Market Regulation," http://www.oecd.org/. The measures are aggregated into 3 broad families that capture state control, barriers to entrepreneurship and barriers to international trade and investment. The 39 countries included in the OECD market regulation indicators are Australia, Austria, Belgium, Brazil, Canada, Chile, China, the Czech Republic, Denmark, Estonia, Finland, France, Germany, Greece, Hungary, Iceland, India, Ireland, Israel, Italy, Japan, Korea, Luxembourg, Mexico, the Netherlands, New Zealand, Norway, Poland, Portugal, Russia, the Slovak Republic, Slovenia, South Africa, Spain, Sweden, Switzerland, Turkey, the United Kingdom and the United States.
- The World Economic Forum's Global Competitiveness Report uses Doing Business data sets on starting a business, employing workers, protecting investors and getting credit (legal rights), representing 7 of a total of 113 different indicators (or 6.19%).
- 14. The World Economic Forum constructs much of the Global Competitiveness Index mainly from secondary data. For example, it uses macroeconomic data from the International Monetary Fund's World Economic Outlook database, penetration rates for various technologies from the International Telecommunication Union, school enrollment rates and public health indicators from the World Bank's World Development Indicators database and indicators from other such sources, including Doing Business. It also supplements the secondary data with some primary data, collected from relatively small-sample opinion surveys of enterprise managers (Executive Opinion Surveys), for components accounting for 64% of the indicators captured in the index. By contrast, the Doing Business indicators are based entirely on primary data.
- Hallward-Driemeier, Khun-Jush and Pritchett (2010), analyzing data from World Bank Enterprise Surveys for Sub-Saharan Africa, show that de jure measures such as *Doing*

Business indicators are virtually uncorrelated with ex post firm-level responses, providing evidence that deals rather than rules prevail in Africa. The authors find that the gap between de jure and de facto conditions grows with the formal regulatory burden. The evidence also shows that more burdensome processes open up more space for making deals and that firms may not incur the official costs of compliance but still pay to avoid them.

- A technical note on the different aggregation and weighting methods is available on the *Doing Business* website (http://www. doingbusiness.org).
- For more details, see the chapter on the ease of doing business and distance to frontier.
- One study using *Doing Business* indicators illustrates the difficulties in using highly disaggregated indicators to identify reform priorities (Kraay and Tawara 2011).
- 19. While about 10,200 contributors provided data for this year's report, many of them completed a questionnaire for more than one *Doing Business* indicator set. Indeed, the total number of contributions received for this year's report is more than 13,000, which represents a true measure of the inputs received. The average number of contributions per indicator set and economy is just over 6. For more details, see http://www.doingbusiness.org/contributors/doing-business.
- 20. For getting electricity the rule that each procedure must take a minimum of 1 day still applies because in practice there are no cases in which procedures can be fully completed online in less than a day. For example, even though in some cases it is possible to apply for an electricity connection online, additional requirements mean that the process cannot be completed in less than 1 day.



- Since 2003, 1,578 research articles using *Doing Business* data have been published in peer-reviewed academic journals and another 4,464 have been posted online.
- According to the findings of the research, reforms simplifying business registration lead to more firm creation. Nevertheless, firms that do not see the benefits of formalizing are less likely to respond to policies aimed at improving business regulations.
- Increasing trade openness has larger effects on growth when labor markets are more flexible.
- Research supports the view that the cumbersome, poorly functioning regulatory business environments undermine entrepreneurship and economic performance.
- The introduction of collateral registries and debt recovery tribunals leads to better performing credit markets.

Research on the effects of business regulations

Doing Business has provided new data on business regulations, enabling research on them to flourish. Extensive empirical literature has assessed how the regulatory environment for business affects a broad range of economic outcomes at both the macro and micro levels-including productivity, growth, employment, trade, investment, access to finance and the informal economy. Since 2003, when this report was first published, 1,578 research articles discussing how regulations in the areas measured by Doing Business influence economic outcomes have been published in peer-reviewed academic journals. Another 4,464 working papers have been posted online.1

To provide some insight into the findings of this fast-growing literature, this chapter reviews articles published in top-ranking economics journals over the past 5 years or disseminated as working papers in the past 2 years.² The chapter only covers studies that use *Doing Business* data for analysis or motivation, or else rely on conceptually and methodologically similar indicators (tables 3.1 and 3.2).

The methodologies underpinning empirical work affect the reliability of its findings and ability to influence future research and policies. Papers in the regulatory business environment literature also vary in how much they can demonstrate causal effects between better business regulation and outcomes of interest.

At one end, some studies simply document cross-country correlations between business regulatory variables and outcome variables, showing whether these variables are positively or negatively associated. But such studies cannot indicate whether and how much business regulatory variables changed outcome variables because with this method it is difficult to isolate the effects of other factors.

At the other end, some studies use natural experiments, in the spirit of randomized evaluations, that to some extent control for everything else affecting the outcome variable and can isolate the causal part of this relationship (box 3.1). For example, assume that the goal is to assess how a regulatory reform affects productivity in a given economy. Simple correlations can only show whether the reform is positively or negatively associated with productivity. But natural experiments make it possible to see if the reform has a positive or negative impact on productivity—as well as the magnitude of that impact. A methodology called difference-in-difference estimation, which is similar in principle to natural experiments and is commonly used in the literature, also allows for the assessment of the sign and magnitude of the impact of a reform on an outcome variable (box 3.1).

Other estimation methods frequently used in economic analysis are panel data and instrumental variable analyses, which lie somewhere between pure cross-sectional analysis and natural experiments in terms of their ability to show whether there is a causal link between variables of interest. Panel data include both cross-sectional and time series data-for instance, a dataset that covers multiple economies over time. Such data enable researchers to control for the impact of economy-specific factors that do not vary over time, such as location. This methodology can yield more convincing results than pure cross-sectional analysis. But in many cases, given the complexity of economic settings, they may not establish causality between regulatory changes and outcomes of interest.

BOX 3.1 What are randomized evaluations and natural experiments?

Randomized evaluations bring experimental methods normally used in medicine or chemistry into economics. This approach tries to transform the world into a lab where researchers can clearly define control groups and treatment groups, with the treatment groups receiving interventions and control groups do not. Such experiments can be randomized by design when the choice of being part of either group is random.

For instance, when assessing how school books affect children's learning, one can design a randomized experiment where chance determines which children get books and which do not. Such experiments are almost impossible to conduct for business regulations. For example, it is impossible to randomly assign who has access to a new one-stop shop for business registration and who does not. So researchers look for natural experiments—interventions not designed by them— with treatment and control groups and where the rule assigning the data to the groups is unrelated to the outcome being studied. This is a fundamental characteristic of a natural experiment because without it causal interpretation is not possible.

For business regulations a control group can be formed by collecting data from, for example, cities in an economy not affected by a change in a law, regulation or economic policy, while a treatment group can be formed by collecting the same data from affected cities but otherwise identical to unaffected ones. To see if the change in a law, regulation or economic policy affected an outcome variable—say, income—one can assess whether the incomes of the treatment and control cities differed significantly after the change. For a causal interpretation to be possible, the treatment and control cities should have evolved similarly if the change had not been made. This assumption is unlikely to hold in most cases, making natural experiments rare.

A more commonly used methodology in the literature similar in principle to natural experiments and has weaker assumptions is called difference-in-difference estimation. The main difference between natural experiments and difference-in-difference estimation is that in natural experiments treatment and control groups are assumed to be analogous prior to intervention and evolved similarly in the absence of intervention. In difference-in-difference estimation, these assumptions do not need to hold priori. The differences between treatment and control groups are removed by subtracting the change in means of control group from the change in means of treatment group over the time period considered in the study. The impact of intervention on outcome variable then is estimated using panel data technique and differenced data.

Instrumental variable analysis allows researchers to establish the direction and magnitude of causality by incorporating an exogenous "instrumental variable" closely correlated with the variable being considered (say, regulatory reform) and not with the outcome variable (say, productivity). For instance, Acemoglu, Johnson and Robinson (2002) use an instrumental variable to analyze how institutions affect income per capita. Because economies with strong institutions tend to have high incomes and vice versa, cross-sectional or panel data analysis would not allow the authors to separate the impact of institutions on income from the impact of income on institutions.

To address this two-way relationship, the authors use mortality rates of European settlers as an instrument for institutions because it is closely correlated with the institutional environment in former colonies but not with their incomes. The idea is that European colonizers did not establish institutions in economies with high mortality rates. Thus the mortality rates of colonizers hundreds of years ago shaped the current institutions of many economies, independent of their current incomes, making it an appropriate instrumental variable for institutions and allowing the authors to assess how institutions affect incomes. However, the credibility of this approach depends on the plausibility of the assumption that the instrument has no direct effect on the outcome of interest. For example, if there is a direct link between mortality rates of European settlers and current incomes (for example, through climate, which affects the disease environment), this approach will not be effective in isolating causal effects of institutions on income.

FIRM ENTRY AND LABOR MARKET REGULATIONS

One of the most cited theoretical mechanisms on how excessive business regulation affects economic performance and development is that it makes it too costly for firms to engage in the formal economy, causing them not to invest or to move to the informal economy. Recent studies have conducted extensive empirical testing of this proposition using *Doing Business* and other related indicators.

Bruhn (2011, 2013), among the leading studies employing natural experiments, use quarterly national employment data collected by the Mexican government between 2000 and 2004 and the fact that different regions started implementing business registration reform-called Systems of Fast Opening of Firms (SARE)at different times to identify how the reform affected the occupational choices of business owners in the informal economy. Bruhn (2011) finds that reform increased the number of registered businesses by 5%, which was entirely because former wage employees started businesses-not because formerly unregistered businesses got registered. Bruhn (2011) also shows that the reform increased wage employment by 2% and reduced the income of incumbent businesses by 3% due to increased competition.

TABLE 3.1 Recent research using <i>Doing Business</i> and related indicators by area of study and methodology					
Methodology/area of study	Natural experiments and difference-in-difference estimators	Instrumental variable panel estimators	Other panel estimators	Instrumental variable cross-sectional estimators	Other cross-sectional estimators
Firm entry and labor market regulations	Branstetter and others 2013; Bruhn 2013, 2011; de Mel, McKenzie and Woodruff 2013; Kaplan, Piedra and Seira 2011; Monteiro and Assunção 2012		Dreher and Gassebner 2013		Amin 2009
Trade regulations and costs			Chang , Kaltani and Loayza 2009; Busse, Hoekstra and Königer 2012; Portugal-Perez and Wilson 2011; Şeker 2011	Djankov, Freund and Pham 2010; Freund and Rocha 2011	Hoekman and Nicita 2011
Regulations on courts, credit markets, bankruptcy laws and investor protection	Giannetti and Jentzsch 2013; Giné and Love 2010; Lilienfeld-Toal, Mookherjee and Visaria 2012; Love, Martinez- Peria and Singh 2013; Visaria 2009	Cavalcanti 2010; John, Litov and Yeung 2008	Büyükkarabacak and Valev 2012	Houston and others 2010	
Tax regulations	Monteiro and Assunção 2012		Lawless 2013		Djankov and others 2010
Business regulatory environment and economic performance	Amiti and Khandelwal 2011	Barseghyan 2008; Freund and Bolaky 2008	Dall'Olio and others 2013; Dutz and others 2011	Djankov, McLiesh and Ramalho 2006	

Note: Janiak (2013) and di Giovanni and Levchenko (2013) are not included here because they are theoretical papers, not empirical. Nevertheless, the authors use Doing Business data to calibrate their theoretical models.

To take into account the effects of individual characteristics of informal business owners on their occupational choices after the reform, Bruhn (2013) separates informal business owners into 2 groups: those with characteristics similar to formal business owners and those with characteristics similar to wage workers. It then estimates the impact that the reform had on the occupational choices of the 2 groups. Bruhn finds that in municipalities with high pre-reform obstacles to formal entrepreneurship, the reform caused 14.9% of informal business owners with characteristics similar to those of formal business owners to shift to the formal economywhile it caused 6% of informal business owners with characteristics similar to those of wage workers to shift to wage employment. These results suggest that the informal economy has different types of business owners who react to reforms differently. For example, some individuals become informal business owners because of cumbersome regulations while others do so temporarily until they find a job.

Kaplan, Piedra and Seira (2011) use the same data from Mexico to construct a counterfactual scenario showing how quickly new firms would have been created without the business registration reform. Their scenario uses two control groups: municipalities that did not adopt the reform and industries not eligible for it. The idea is that control municipalities and industries are good proxies for what would have happened in treatment municipalities and industries in the absence of the reform. The authors find that the simplified entry regulations led 5% of informal firms to shift to the formal economy, though they note that this effect is not permanent.

Bruhn (2013) explains the modest percentage shift of firms from the informal economy in response to the reform as partly resulting from lower benefits of formalization and the fact that the reform only covered business registration at the municipal level and business owners still needed to register with the federal tax authority. But Kaplan, Piedra and Seira (2011) point out that the cost of taxes, the scarcity of marketable ideas and the limited benefits of being formal are far more important obstacles to creating and formalizing firms. Accordingly, they conclude that for reform to have a large impact on formality and firm creation, it should be comprehensive.

Branstetter and others (2013) offer further evidence that simpler business registration helps create formal firms. The authors use nationwide, micro-level matched employer-employee data from Portugal collected in 2000 and 2006 to examine the impact of a reform program, called On the Spot Firms, introduced in 2005. The program substantially cut business registration procedures and costs by introducing one-stop-shops. Using a difference-in-difference methodology based on a comparative analysis of firms established before and after the program to isolate the program's impact on business start-ups, the authors find that reducing the time and cost of firm registration increased the number of start-ups by 17% and created about 7 new jobs a month per 100,000 county inhabitants in eligible industries.

TABLE 3.2 Summary findings of recent research using <i>Doing Business</i> and related indicators by methodology			
Methodology	Findings of recent research		
Natural experiments/ difference-in-difference estimates	In Portugal cutting the time and cost of firm registration increased the number of business start-ups by 17% and created about 7 new jobs a month per 100,000 county inhabitants in eligible industries. The start-ups created after the reform are smaller, more likely to be owned by women, headed by relatively inexperienced and poorly educated entrepreneurs and have lower sales per worker than start-ups created before the reform (Branstetter and others 2013).		
	In municipalities with high constraints to formal entrepreneurship, business registration reform caused 14.9% of informal business owners with characteristics similar to those of formal business owners to shift to the formal economy in Mexico (Bruhn 2013).		
	A reform that simplified business registration in Mexican municipalities increased registration by 5% and wage employment by 2.2%. It also decreased the income of incumbent businesses by 3% due to increased competition (Bruhn 2011).		
	Providing information about registration or paying for it do not necessarily increase formalization, particularly when there are other barriers to it (de Mel, McKenzie and Woodruff 2013).		
	Simplified entry regulations led 5% of informal firms to shift to the formal economy in Mexico, though this effect is not permanent (Kaplan, Piedra and Seira 2011).		
	Mandatory credit reporting systems improve financial intermediation and access, particularly when used in conjunction with credit information systems (Giannetti and Jentzsch 2013).		
	A reform making bankruptcy laws more efficient significantly improved the recovery rate of viable firms in Colombia (Giné and Love 2010).		
	Debt recovery tribunals in India caused a decrease in the borrowing and fixed assets of small firms and an increase in the borrowing, fixed assets, and profits of large firms (Lilienfeld-Toal, Mookherjee and Visaria 2012).		
	Introduction of collateral registries for movable assets increased the firms' access to finance by around 8%. The impact was larger for smaller firms (Love, Martinez-Peria and Singh 2013).		
	Debt recovery tribunals reduced nonperforming loans by 28% and interest rates on larger loans, implying that faster processing of debt recovery suit cut the cost of credit in India (Visaria 2009).		
	Business licensing among retail firms rose 13% after a tax reform in Brazil (Monteiro and Assunção 2012).		
	Import competition leads to much smaller quality upgrading in OECD economies with more cumbersome regulations, while in non-OECD economies with more cumbersome regulations it does not have effect on quality (Amiti and Khandelwal 2011).		
Instrumental variable panel estimates	When credit market frictions are low, a reduction in credit market frictions decreases the impact of financial shocks on macroeconomic volatility (Cavalcanti 2010).		
	Strong investor rights lead to higher corporate risk-taking and growth (John, Litov and Yeung 2008).		
	An increase in entry costs of 80% of income per capita decreases total factor productivity by 22% and output per worker by 29% (Barseghyan 2008).		
	A 1% increase in trade is associated with more than a 0.5% increase in income per capita in economies with flexible entry regulations, but has no positive income effects in more rigid economies (Freund and Bolaky 2008).		
Other panel data estimates	Cumbersome procedures and high levels of minimum capital are negatively associated with firm entry. Stringent regulations go hand in hand with corruption (Dreher and Gassebner 2013).		
	Increasing trade openness has larger effects on growth when labor markets are more flexible (Chang, Kaltani and Loayza 2009).		
	Better regulations are associated with lower time and costs of trading in developing economies (Busse, Hoekstra and Königer 2012).		
	Good, efficient infrastructure and a healthy business environment are positively linked to export performance (Portugal-Perez and Wilson 2011).		
	Improvements in trade facilitation and entry regulations raise export volumes and reduce distortions caused by restrictions on access to foreign markets (Seker 2011).		
	Public credit registries and private credit bureaus reduce the probability of bank crises, particularly in low-income economies (Büyükkarabacak and Valev 2012).		
	Complex tax systems are associated with lower numbers of foreign direct investment in an economy but do not affect its level. A high corporate tax rate, on the other hand, is negatively related to both the number and level of foreign direct investment. A 10% reduction in tax complexity is comparable to a 1% reduction in effective corporate tax rates (Lawless 2013).		
	Improvements in the <i>Doing Business</i> indicators are positively associated with increases in labor productivity in the manufacturing and services sectors in EU-15 and EU-12 countries, though this association is stronger in EU-12 countries (Dall'Olio and others 2013).		
	Doing Business indicators such as getting credit, protecting investors and trading across borders are positively associated with product and process innovation for young firms in non-OECD countries (Dutz and others 2011).		
	(continued on payt page)		

TABLE 3.2 Summary findings of recent research using <i>Doing Business</i> and related indicators by methodology (continued)			
Methodology	Findings of recent research		
Instrumental variable cross-sectional estimates	One day of delay in transport time reduces trade by at least 1%. The impact of this delay is larger for time-sensitive agricultural and manufacturing products and for transit times abroad for landlocked economies (Djankov, Freund and Pham 2010).		
	A 1-day increase in transit time reduces exports by an average of 7% in Sub-Saharan Africa (Freund and Rocha 2011).		
	Stronger creditor rights increase bank risk-taking and the likelihood of financial crises as well as growth. Sharing information among creditors, on the other hand, reduces the likelihood of financial crisis and increases growth (Houston and others 2010).		
	Economies with good business regulatory environments grow faster. Output growth is 2.3% higher for the best quartile in the sample than for the worst (Djankov, McLiesh and Ramalho 2006).		
Other cross-sectional estimates	Labor reforms can increase employment in the retail sector by 22% and reduce informal economic activity by 33% (Amin 2009).		
	Import and export costs are highly negatively related to trade volume (Hoekman and Nicita 2011).		
	Higher effective corporate tax rates are associated with lower investment, foreign direct investment and entrepreneurial activity (Djankov and others 2010).		

The authors also find that start-ups created after reform tend to be smaller, more likely to be owned by women, headed by relatively inexperienced and poorly educated entrepreneurs and have lower sales per worker than start-ups created before the reform, suggesting that the pre-reform regulatory barriers to entry mattered mostly for marginal firms.

Excessive entry regulation can be detrimental to entrepreneurship and a source of corruption. To test this, Dreher and Gassebner (2013) use panel data for 43 economies from 2003 to 2005. They find that high numbers of procedures and high minimum capital requirements impede firm entry. Furthermore, high levels of regulation go hand in hand with corruption. The authors find that corruption is used to "grease the wheels," reducing the burdensome impact of regulations.

Using a field experiment in Sri Lanka with one control and four treatment groups and offering incentives to informal firms to formalize, de Mel, McKenzie and Woodruff (2013) find that providing information on registration or paying for it do not necessarily increase formalization. These interventions had a low impact because many firms that did not register had informal leases or agreements and were not able to provide authorities with the required proof of ownership for the land where they operated.

Thus business entry regulations cannot be seen in isolation because the benefits of improving the start-up process are conditional on many other factors, including land regulations, taxation and labor regulations. In addition, firms that do not see the benefits of formalizing are less likely to respond to policies aimed at improving business registration. This conclusion is supported by Bruhn and McKenzie (2013), who survey the current literature on business entry reforms. Small informal firms in particular do not seem to benefit from simpler business entry and are not more likely to formalize after such policy interventions.

Overregulated labor markets, like overregulated business entry, can also lead to a large informal economy and high unemployment because they increase barriers to formal employment and make markets too rigid to adjust to changing conditions in an economy. Amin (2009) examines this point using data on 1,948 formal retail stores in 16 major states and 41 cities of India from 2006. Based on cross-sectional regression analysis and controlling for a large number of factors that affect unemployment, he shows that labor regulations in India's retail sector undermine job creation. He further notes that labor reforms could increase employment in the retail sector by as much as 22% for an average store-a significant effect given that the retail sector is India's second largest employer, accounting for more

than 9.4% of the formal jobs. Amin also shows that labor reforms can shrink the informal economy by 33%.

Using a theoretical model where a few large firms account for a disproportionate share of economic activity and calibrating this model with Doing Business data, di Giovanni and Levchenko (2013) show that reducing entry costs to levels similar to those in the United States improves welfare as measured by real income per capita by 3.3%. One of the study's main assumptions is the distribution of firm size. In economies where large firms do not account for a disproportionate share of economic activity (which is more likely in developing economies), gains from lowering entry barriers-such as those measured by Doing Business—are likely to be larger.

TRADE REGULATIONS AND COSTS

As the world's economies have become more interlinked, both public and private sectors have become increasingly concerned about becoming more competitive in global markets. But in many economies, companies engaged in international trade still struggle with high trade costs arising from transport, logistics and regulations, impeding their competitiveness and preventing them from taking full advantage of their production capacity. With the availability of *Doing Business* indicators on trading across borders—which measure the time, procedural and monetary costs of exporting and importing—several empirical studies have assessed how trade costs affect the export and import performance of economies.

Hoekman and Nicita (2011) use cross-sectional data from 105 economies in 2006 and a gravity-type regression model that controls for logistics quality and several tariff and nontariff costs to show that import and export costs are highly negatively related to trade volume. Similarly, Djankov, Freund and Pham (2010) assess the impact of time delays in exporting on aggregate bilateral trade volumes in 98 economies in 2005 using instrumental variable analysis to identify the causation between time delays and trade volumes. As an instrumental variable they use landlocked economies and their export delays in neighboring economies during the transport of their containers to ports. The intuition here is that trade volumes of an economy are less likely to affect transit times in neighboring economies because they account for a small share of trade in those economies. The authors show that, on average, each day of delay reduces trade by at least 1%. They also find a larger effect on time-sensitive agricultural and manufacturing products and on transit times abroad for landlocked economies.

Portugal-Perez and Wilson (2011) use panel data from 101 developing economies between 2004 and 2007 to assess how infrastructure, border and transport efficiency and the business environment affect export performance. Border and transport efficiency is measured by a Doing Business indicator on the number of days and procedures it takes to export and import in an economy, while the measure of the business environment combines various institutional indicators including government transparency, corruption, public trust in government, government favoritism for well-connected firms and irregular payments for exports and imports. After controlling for country fixed effects and several other factors affecting export performance, the authors find that good infrastructure, transport and port efficiency and a healthy business

environment are associated with strong export performance.

This conclusion is supported by studies on Sub-Saharan Africa and other developing economies. Using cross-sectional data for Sub-Saharan economies, Freund and Rocha (2011) investigate whether 3 types of export costs-time spent on inland transit, customs and ports, and documents-have different effects on bilateral exports. To control for the potential impact of export volumes on each type of export cost, and to establish causality between export costs and volumes, the authors use instrumental variable analysis for landlocked economies. Each component of export costs listed above is instrumented with the corresponding variable faced by exporters in the transit economy. For example, time spent on exports during inland transit is instrumented by time spent on inland transit in neighboring economies to take containers to ports. The assumption is that export costs incurred in neighboring economies are less likely to be affected by the export volumes of exporting economies.

The authors also separate the impacts of two sets of inland transit time: distance to ports and congestion costs such as border delays, road security, fleet class and competition. Inland transit has the largest negative impact on exports, especially congestion costs. A 1-day increase in transit time reduces exports by an average of 7% in Sub-Saharan Africa, which donors should consider when crafting "aid for trade" policies in Africa and elsewhere. In a related study, Busse, Hoekstra and Königer (2012) use panel data from 2004 to 2009 for 99 developing economies, including 33 of the least developed ones, to show that regulatory improvements are linked to lower trade times and financial costs.

Different types of regulations, not just for trade, can help reap the benefits of international trade. Şeker (2011) focuses on the links between export volumes and regulations on trade and entry. The analysis uses two *Doing Business* indicators—time to export and number of procedures required to start a business—for 137 economies between 2005 and 2007. Şeker finds that improvements in trade facilitation and entry regulations raise export volumes and reduce distortions caused by restrictions on access to foreign markets. These findings suggest that investment climate reforms help economies respond to export opportunities.

Chang, Kaltani and Loayza (2009) use *Doing Business* indicators on labor market flexibility and firm entry and exit to analyze how regulatory reforms supporting open trade affect economic growth. They find that increasing trade openness has larger effects on growth when labor markets are more flexible—making it easier for firms to adjust to changing conditions—and firms can enter and exit markets more easily.

REGULATIONS ON COURTS, CREDIT MARKETS, BANKRUPTCY LAWS AND INVESTOR PROTECTION

Courts, credit markets, bankruptcy laws and investor protection are among the regulatory areas covered by *Doing Business* that have received less attention in most developing economies when it comes to the number of reforms. Recent empirical work provides eye-opening evidence on these issues.

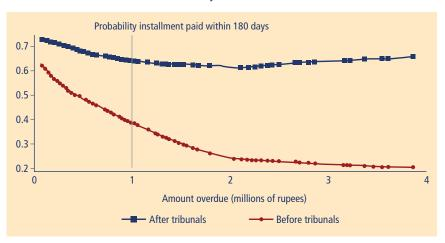
Visaria (2009) uses project loan data for 1993-2000 from a large private bank with branches throughout India to assess how debt recovery rates were affected by debt recovery tribunals introduced by India in 1993 to shorten debt recovery suits and strengthen the rights of lenders to recover assets of defaulting borrowers. To isolate the effect of the tribunals on debt repayments, Visaria analyzes loan repayments in states that had the tribunals relative to states that did not, covering the same period and controlling for stateand industry-specific characteristics. Her analysis finds that the tribunals reduced nonperforming loans by 28%, implying that faster processing of debt recovery suits cuts the cost of credit (figure 3.1).

In another study on debt recovery tribunals in India, Lilienfeld-Toal, Mookherjee and Visaria (2012) use firm-level panel data for 1993-2000 and take into account the elasticity of credit supply and the asset size of borrowers. They show that the tribunals caused a reduction in the borrowing and fixed assets of small firms but an increase in the borrowing, fixed assets and profits of large firms. The reason is that interest rates increased after the tribunals making it harder for small firms to apply for large loans given that they had insufficient collateral.

In the majority of the world economies movable assets are less likely to be accepted as collateral for loans than immovable assets limiting the access of small firms to finance. A study on this point is provided by Love, Martinez-Peria and Singh (2013) who examine the impact of the introduction of movable assets as collaterals on firms' access to bank finance using data from Enterprise Surveys and Doing Business indicator on collateral registries for movable assets in 73 countries between 2002 and 2011. Their difference-in-difference estimation that compares firms' access to finance over time and across countries with and without such registries reveals that in countries introducing movable assets as collaterals the number of firms with access to finance increased by around 8%. They also show that the benefits of the introduction of these registries are larger for smaller firms.

Cavalcanti (2010) present theoretical and empirical analyses of the complementary effect of financial shocks and credit market imperfections on macroeconomic volatility using data for 62 economies between 1981 and 1998. They measure credit market frictions by using Doing Business indicators on contract enforcement costs and anti-creditor bias. In contrast to the widely held view that the impact of financial shocks on macroeconomic volatility increases with credit market frictions, the authors' theoretical model shows that the effects of financial shocks can increase or decrease with credit market frictions, depending on the source and initial level of such frictions. Their panel data analysiswhich instruments indicators on contract enforcement costs and anti-creditor bias with their past values to establish a causal link between them and macroeconomic volatility-shows that in economies with fewer credit market frictions, reductions in both contract enforcement costs and anti-creditor bias dampen the impact of financial shocks on macroeconomic volatility. But in economies with extensive





Note: The figure plots the probability of loan repayments before and after the Indian government created debt recovery tribunals in 1993 to reduce the time taken to resolve cases. *Source:* Visaria 2009.

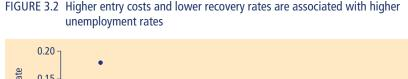
credit market frictions, a reduction in anti-creditor bias actually increases the impact of financial shocks on macroeconomic volatility.

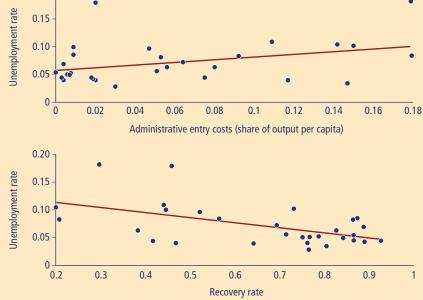
Credit reporting systems reduce information asymmetries in financial markets. Giannetti and Jentzsch (2013) use panel data for 172 economies between 2000 and 2008 to test how credit reporting and identification systems affect financial intermediation. They use a more sophisticated method than standard panel data analysis by creating a synthetic control group that is intended to consist of countries as similar as possible to those that did not implement credit reporting and identification system reforms. The authors find that mandatory credit reporting systems improve financial intermediation and access, particularly when used in conjunction with credit information systems.

Credit information systems can also reduce the likelihood of bank crises because they reduce information asymmetries between banks and borrowers, enabling banks to make better lending decisions. In addition, they increase the probability of loan repayments because bad credit histories make it harder for borrowers to obtain future loans. Büyükkarabacak and Valev (2012) use panel data from 98 economies for 1975 to 2006 to study how sharing credit information affects the likelihood of bank crises. They find that the existence of public registries, private bureaus or both reduced the probability of bank crises, particularly in low-income economies.

Houston and others (2010) reach similar conclusions. The authors merge data for 2002 to 2007 from nearly 2,400 banks in 69 economies with Doing Business indicators on creditor rights and credit information sharing. Based on both cross-sectional and instrumental variable regression analyses that use legal origins (English, French, German and Nordic) as instrumental variables for the creditor rights and credit information sharing indicators, they find that stronger creditor rights increase bank risk-taking and the likelihood of financial crises. But stronger creditor rights are also associated with higher growth. On the other hand, sharing information among creditors always seems to have positive effects-reducing the likelihood of financial crisis and raising economic growth.

Laws and regulations that protect investors and help them quickly resolve issues related to their businesses can be crucial for business creation and survival because they encourage investment, facilitate smooth business operations and help viable firms recover if they become insolvent. John, Litov and Yeung (2008) provide an interesting analysis





Source: Janiak 2013.

of investor protection. They investigate the relationship between laws and regulations protecting investors, risk-taking and economic growth using firm and national data for 39 economies from 1992 to 2002. Investor protection is measured by variables including the rule of law, disclosure standards and shareholder rights that include minority shareholders. The findings of their instrumental variable panel data regression analysis, which instruments firms' risk-taking by a logarithm of initial assets, disclosure, rule of law and anti-director rights index, show that corporate risk-taking and growth are positively affected by the quality of investor protection, supporting the proposition that protecting investors promotes entrepreneurial activity and economic growth because it enables entrepreneurs to make risky but high value added investments.

To investigate the relationship between efficient bankruptcy laws and recovery rates among economically viable firms, Giné and Love (2010) use data on a large number of firms that filed for bankruptcy in Colombia between 1996 and 2003 and analyze how a 1999 reform in bankruptcy laws affected recovery rates. Their analysis, which compares the length of reorganization and liquidation cases before and after the reform, finds that the reform significantly improved the recovery rate of viable firms.

Janiak (2013) uses a theoretical model calibrated using Doing Business data to assess the impact of firm entry and exit regulations on unemployment. He finds that firm exit regulations explain half of the unemployment gap between continental Europe and the United States. These findings are based on the assumptions that there is perfect competition in the market, the degree of returns to scale is 0.85 and firms buy fixed capital on entry, some of which is sunk because of exit regulations. Janiak also finds that when the degree of returns to scale is lower, regulation explains more of the unemployment gap and entry regulations become more influential than exit regulations (figure 3.2). This is because when entry costs are high, firms need to earn more profit to recover those costs by increasing their size. However, when there are decreasing returns to scale (i.e. returns to scale below unity), the marginal product of labor and capital will fall as firms expand, causing firms to decrease their demand for labor, which in turn will increase unemployment. Therefore, the higher the degrees of diminishing returns to scale (the lower the returns to scale from unity) the higher the impact of entry costs on unemployment.

TAX REGULATIONS

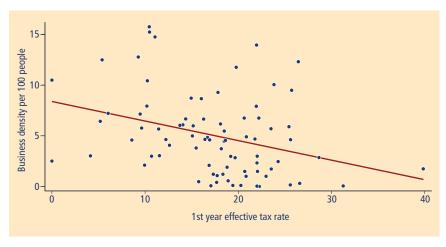
Tax regulations are one of the most contentious topics in public policy and economics and have prompted a large body of theoretical and empirical work investigating the effects of high tax rates and cumbersome and complex tax codes and procedures. Though determining the optimal tax system is difficult because different economies need different systems to maximize their welfare, there is less uncertainty—from both theoretical and empirical perspectives—about the distortionary effects of high taxes and cumbersome tax systems.

Djankov and others (2010) examine how effective corporate tax rates affect entrepreneurship and investment using cross-sectional data from 85 economies in 2004. The authors collected the corporate income tax data based on a standardized case study used for the paying taxes indicator of *Doing Business*. They find that higher effective corporate tax rates are strongly associated with lower aggregate investment, foreign direct investment and entrepreneurial activity (figure 3.3).

Lawless (2013) investigates the impact of high corporate tax rates and tax complexity on foreign direct investment in 57 economies. Using panel data regression analysis and controlling for a wide range of factors affecting such investment, she finds that complex tax systems are associated with fewer-but not smaller-foreign direct investments. A high corporate tax rate, on the other hand, is negatively associated with both numbers and size of foreign investments. Lawless shows that a 10% reduction in tax complexity is comparable to a 1% reduction in effective corporate tax rates in terms of its effect on foreign direct investment.

Monteiro and Assunção (2012) examine the effect on the formal economy of a tax reform, called SIMPLES, that reduced the number of taxes and tax procedures for micro and small firms in Brazil. Based on a cross-sectional survey of firms in Brazilian

FIGURE 3.3 Higher effective tax rates are associated with lower business density



Source: Djankov and others 2010.

state capitals and metropolitan areas, the authors estimate the impact of SIMPLES on formal business licensing through natural experiments that compare firms eligible to benefit from the reform and those that are not. Their finding that business licensing among retail firms rose by 13% after SIMPLES was enacted is robust to a series of sensitivity tests—indicating that tax simplification helps expand the formal economy.

BUSINESS REGULATORY ENVIRONMENT AND OVERALL ECONOMIC PERFORMANCE

The research reviewed so far was about the effects of different business regulations on intermediate outcomes. But it is also important to know whether strengthening the business regulatory environment has a significant impact on the overall economic performance of firms and economies, through for example its effect on growth rate of output, productivity and innovation. A number of studies have assessed how much a good business regulatory environment, as measured by aggregate *Doing Business*, matters for economic growth, higher productivity and innovation.

Djankov, McLiesh, and Ramalho (2006) shed some light on this issue using cross-sectional data from 135 economies covering the period from 1993 to 2002 and instrumenting business regulation indicators with their legal origins (English, French, German, Nordic and socialist), the main religion in the economy (Catholic, Muslim, Protestant or other), percentage of English-speaking population, initial income per capita and geographic latitude. They find that economies with good business regulatory environments grow faster and that output growth is 2.3% higher for the best quartile in the sample than for the worst.

Dall'Olio and others (2013) provide further insight on links between the business environment and growth. Using the aggregate Doing Business indicator and its sub-indexes, such as construction permits, trading across borders, paying taxes and employing workers, they investigate whether structural or firm-specific characteristics contributed more to labor productivity growth in the European Union between 2002 and 2008. Panel data analysis found that improvements in the Doing Business indicators are positively associated with increased labor productivity in manufacturing and services in EU-15 and EU-12 countries, though the magnitude of this association is larger in EU-12 countries.³

Freund and Bolaky (2008) draw on data for 126 economies between 2000 and 2005 and use predicted trade, generated from a regression of bilateral trade on distance, as an instrument for trade openness to establish the direction of causality from *Doing Business* indicators covering areas including business entry, labor and property registration—to openness. They find that trade leads to higher living standards in economies with flexible regulatory environments but not in those with rigid regulatory environments. They also show that business regulation is more important than financial development, higher education enrollment or rule of law for complementing trade liberalization. In addition, the authors find that a 1% increase in trade is associated with more than a 0.5% increase in income per capita in economies with flexible entry regulations, but has no positive income effects in more rigid economies.

Using World Bank Enterprise Surveys data from a large number of manufacturing firms between 2002 and 2006 in 71 economies, Dutz and others (2011) show that the aggregate *Doing Business* indicator, as well as its sub-indexes (including getting credit, protecting investors and trading across borders), are positively associated with product and process innovation for young firms in non-OECD countries. Based on their findings, the authors emphasize the importance of business environment in spurring incentives for competition and innovation.

The literature has shown that entry costs increase the size of the informal economy and decrease job creation, which are likely to hurt economic performance. Barseghyan (2008) investigates how entry costs affect output and productivity using Doing Business data on entry costs for 97 economies and instrumental variable estimation. He instruments entry costs by geographic latitude, share of the population speaking a major European language, European settler mortality rates in the early stages of colonization and indigenous population density in the early 16th century. Barseghyan shows that higher entry costs significantly reduce output per worker by lowering total factor productivity. He finds that an increase in entry costs of 80% of income per capita decreases total factor productivity by 22% and output per worker by 29%.

On a related issue, Amiti and Khandelwal (2011) examine how improvements in business regulatory environment, measured by aggregate *Doing Business*, affect the quality upgrading of products based on disaggregated data from 56 economies for 10,000 products. The authors use panel data regression analysis and a

natural experiment to investigate how the regulatory environment and import competition affect product quality upgrading in economies that are OECD members and those that are not. For OECD members the authors find that import competition leads to much smaller quality upgrading in economies with more cumbersome regulations. In non-OECD economies import competition does not lead to any quality improvements if regulations are more cumbersome. These findings suggest that reforms might be needed for import competition to improve product quality because of impediments created by bureaucratic red tape, nontariff barriers and other entry regulations.

CONCLUSION

The empirical work reviewed in this chapter provides evidence that cumbersome, poorly functioning regulatory business environments undermine entrepreneurship and the economic performance of firms and economies. They do so by, for example, impeding entry to production and labor markets, which promotes the informal economy and unemployment, and by making trading, accessing credit markets and resolving legal issues more expensive for businesses. Thus efforts to promote economic and social development should focus on formulating policies that make business regulatory environments work for entrepreneurs and small and medium-size firms—and not obstruct their creation, productivity and competitiveness.

These results are encouraging, showing the relevance of the policy reforms in the areas measured by Doing Business. But further research is needed. For instance, although empirical research provides ample evidence for positive links between better business regulations and economic performance, more rigorous research is needed to better understand whether and to what extent the former causes the latter. Some of the most convincing evidence to date comes from natural experiments, which have focused mostly on firm entry regulation. Other areas of business regulations-such as trade, taxation, labor markets, credit markets and protecting investors-would benefit greatly from future research using similar techniques. Furthermore, given that only a handful of studies separate out the impact of business regulatory environment on the overall performance of economies, such as economic growth, productivity and investment, more research on these issues would substantially enhance our understanding of the multifaceted relationships between business regulations, economic performance and development.

Policymakers contemplating business regulatory reforms should consider designing these reforms and their implementation in ways that lend themselves well to empirical analysis of their effects, so that they can better understand whether their reforms are leading to desired outcomes. This may consist of (i) collecting careful baseline and followup data, and (ii) deliberately deciding to phase in reforms for different groups of users, perhaps even randomly selecting locations in which reforms will be piloted, in order to be able to draw conclusions about the causal impacts of their reforms.

NOTES

- Based on searches for citations in the 9 background papers that form the basis for the *Doing Business* indicators in the Social Science Citation Index and Google Scholar (http://scholar.google.com).
- The only exception to this rule is that Djankov, McLiesh and Ramalho (2006) is included in the review although it was published more than five years ago, given that it is one of the few studies examining the impact of overall regulatory business environment on economic growth.
- The EU-12 are those that have joined the European Union since 2004: Bulgaria, Cyprus, the Czech Republic, Estonia, Hungary, Latvia, Lithuania, Malta, Poland, Romania, the Slovak Republic and Slovenia. The EU-15 consists of Austria, Belgium, Denmark, Finland, France, Germany, Greece, Ireland, Italy, Luxembourg, the Netherlands, Portugal, Spain, Sweden and the United Kingdom.

Why are minimum capital requirements a concern for entrepreneurs?

Minimum capital requirements significantly slow entrepreneurship.¹ Such requirements also fail to serve their intended purpose of protecting consumers and creditors from hastily established and potentially insolvent firms. In recent years many governments have stopped requiring new businesses to deposit minimum capital in banks or with notaries before they can begin operations.

What is a minimum capital requirement? It is the share capital that must be deposited by shareholders before starting business operations. For the Doing Business starting a business indicator the paid-in minimum capital is usually the amount that an entrepreneur needs to deposit in a commercial bank or with a notary when, or shortly after, incorporating a business, even if the deposited amount can be withdrawn soon after a company is created.² In most cases this required amount is specified in an economy's commercial code or company law.³ Research shows that the existence of a minimum capital requirement directly hinders business development and growth.4

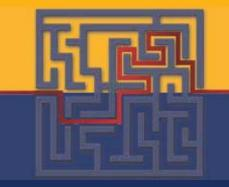
Of the 189 economies studied in Doing Business 2014, 99 have no minimum capital requirements. Some economies never required firms to deposit money for incorporation, while 39 have eliminated minimum capital requirements in the past seven years. Armenia, Belarus, Bulgaria, Denmark, Kosovo, the Republic of Korea, the Kyrgyz Republic and the United Kingdom are among these economies that have cut or eliminated such requirements. For instance, Belarus halved its minimum capital requirement for private limited liability companies in 2008, then abolished it a year later. In 2009 Bulgaria reduced its minimum capital requirement by 99%, to less than \$2. That same year,

Denmark slashed its minimum capital requirement for limited liability companies from about \$22,000 to about \$14,000. All of these changes lower the costs to entrepreneurs to operate in the formal sector. The other 90 economies still require entrepreneurs to deposit capital before registering a business. This amount varies greatly—from €1 in Germany to more than \$58,000 in Myanmar.

WHERE IS THE MINIMUM CAPITAL REQUIREMENT MORE PREVALENT?

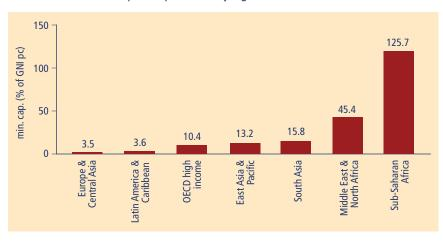
Across regions, minimum capital requirements are lowest in Europe and Central Asia, Latin America and the Caribbean and OECD high-income economies (figure 4.1). In Latin America and the Caribbean only 10 of 32 economies require new businesses to deposit minimum capital, with the Dominican Republic imposing the most-almost half of income per capita, or about \$2,500. Still, most of the 10 economies that had enforced capital requirements keep them low. In Suriname it is about \$30-0.4 percent of income per capita-and in Bolivia it is \$40, equivalent to 1.8 percent of income per capita. And in the past 10 years other economies in the region, such as Mexico, St. Kitts and Nevis, and Uruguay, have eliminated minimum capital requirements altogether.

Among OECD high-income economies, Austria and Slovenia have the highest minimum capital requirements, asking entrepreneurs to commit more than 40% of gross national income per capita. In Sub-Saharan Africa 13 economies have minimum capital requirements exceeding 200% of income per capita. An extreme example is Niger, where the minimum



- Across regions, minimum capital requirements are lowest in Europe and Central Asia.
- Of the 189 economies studied in Doing Business 2014, 99 do not have minimum capital requirements for firms. Some economies have never had them, while 39 have eliminated them in the past seven years.
- Minimum capital requirements are comparatively higher in lowincome economies.
- Paid-in minimum capital is often a fixed amount that does not take into account firms' economic activities, size or risk related to their activity.
- Higher minimum capital requirements are associated with less access to finance for small and medium-size firms.
- Higher minimum capital requirements are associated with weaker regulations on minority investor protections and tend to enable the informal economy.





Note: Myanmar is excluded from the sample as it is a significant outlier. *Source: Doing Business* database.

capital requirement is equivalent to 528% of income per capita—about \$2,000.

Globally, except in South Asia, minimum capital requirements have been cut over the past seven years. The biggest changes have occurred in the Middle East and North Africa, where the share of economies with minimum capital requirements of less than 5% of income per capita fell from over 60% in 2006 to 6% in 2013 (figure 4.2). In 2011 Jordan reduced its minimum capital requirement from about \$14,000 to less than \$2. Similarly, in 2013, Morocco eliminated its minimum capital requirement for limited liability companies. Many economies in Europe and Central Asia and the OECD high-income region have also sharply cut or eliminated minimum capital requirements.

In South Asia only India and Maldives still have minimum capital requirements. In India it is about \$1,900; in Maldives, \$135. In general, South Asia is lagging behind on business entry regulatory reforms compared with other regions. For instance, in 2012/13, Sri Lanka was the only economy of 8 in those studied that simplified business registration–compared with 10 of 21 in Europe and Central Asia.⁵

Minimum capital requirements are relatively higher in low-income economies than in lower-middle, upper-middle and high-income ones. Among high-income economies, 25% have a minimum capital requirement ranging from 1.5% to 230% of income per capita—from about \$1,500 in Malta to more than \$50,000 in Bahrain. Bahrain and Oman require new limited liability companies to deposit the equivalent of more than 200% of income per capita in bank accounts to complete registration and commence business operations.

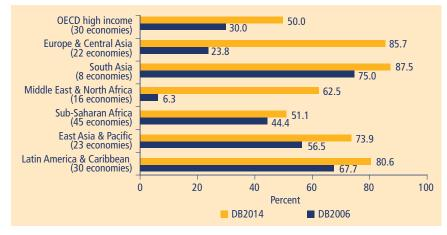
Of the 34 low-income economies studied, 18 do not have minimum capital requirements. Among the other 16, 11 are members of the Organization for the Harmonization of Business Law in Africa,⁶ which has fixed the minimum capital requirement at about \$2,000.

DO MINIMUM CAPITAL REQUIREMENTS FULFILL THEIR REGULATORY FUNCTIONS?

The minimum capital requirement finds its roots in continental Europe of the 20th century.7 Back then, the minimum paidup capital was stipulated by law and its primary legislative purpose was to protect creditors and nurture confidence in financial markets. Nowadays, despite the financial burden that minimum capital requirements impose on potential entrepreneurs, some argue that they protect investors and consumers from new firms that are set up carelessly, might not be financially viable and will likely close soon after launching. Advocates of this argument claim that minimum capital requirements enable prospective investors to consider investments more cautiously.

But this regulatory fix does not adequately address the problem. Paid-in minimum capital is often a fixed amount that does not take into account firms' economic activities, size or risks. In some cases it is the same for different types of companies as well. For instance, a small company





Note: The data sample for DB2006 (2005) includes 174 economies. The sample for DB2014 (2013) also includes The Bahamas, Bahrain, Barbados, Brunei Darussalam, Cyprus, Kosovo, Liberia, Luxembourg, Malta, Montenegro, Qatar and San Marino, for a total of 185 economies. DB2006 data have been adjusted for data revisions and changes in methodology and regional classifications of economies. *Source: Doing Business* database. in the services industry with low startup capital has to pay as much as a large manufacturing company with high initial capital in Gabon, despite the difference in business activity and size. Moreover, funds tied up in minimum capital requirements, particularly in economies where the amount is sizable, could impose financial constraints on companies that have other needs, such as hiring, buying equipment or developing services.⁸

Others argue that minimum capital requirements shield firms from insolvency and so protect creditors and investors.9 But lenders tend to base their decisions on commercial risks rather than government-imposed minimum capital requirements.¹⁰ Creditors usually prefer to evaluate firms' income statements, business plans and other representative indicators. Thus, many economies have found other ways to protect investors, particularly with limited liability companies. For instance, Hong Kong SAR, China outlines solvency safeguards in its Companies Act and does not require a specific amount of paid-in minimum capital for business incorporations. Furthermore, companies have different probabilities of becoming insolvent. Even with a minimum capital requirement there is no guarantee that a firm would not face insolvency because of other factors such as poor management and decision making, bad business conditions and market changes.¹¹

If the enforced minimum capital requirement is too high, it might impede the development of start-ups. It could block potential entrepreneurs seeking to start businesses as alternatives to unemployment.¹² In Ethiopia the official unemployment figure is more than 20%, yet the minimum capital requirement is 184% of income per capita. Though the minimum capital requirement alone does not account for Ethiopia's high unemployment, it does hamper the development of small and medium-size formal businesses that might be a source of employment.¹³

Some researchers also argue that high minimum capital requirements distort healthy competition by putting at disadvantage entrepreneurs with less financial capacity.¹⁴ A firm is expected to use its financial resources to establish the business and day-to-day operations. So freezing capital in a bank account may undermine a company's growth. In Bolivia and Ghana minimum capital can be withdrawn in full only after a company's dissolution. Moreover, high minimum capital requirements can enable fraudulent activities that they are supposed to prevent. Entrepreneurs eager to incorporate companies but lacking the required funds, often falsify company incorporation forms or withdraw funds soon after incorporation.¹⁵

If the capital requirement is too low, it fails to screen out potentially unviable businesses. A low requirement does little to protect creditors if a company undergoes financial distress.¹⁶ In many economies the requirement is merely symbolic because governments and company registries cannot predetermine how much money might be needed to cover companies' liabilities if they become insolvent.17 For example, France, Germany, Japan and Jordan have minimum capital requirements of less than \$5. In addition, a minimum capital requirement does not limit company debt because once the capital amount has been established, there are usually no limits on the borrowing of companies.18

Minimum capital requirements are especially futile if funds can be withdrawn and possibly used to cover expenses unrelated to the business soon after a company is incorporated. For instance, in Estonia, Luxembourg and Thailand entrepreneurs can withdraw start-up capital immediately after incorporating a business—so minimum capital requirements provide no security to potential creditors.¹⁹

A better way to make markets more efficient and protect creditors would be to enforce mandatory disclosure of information, such as mandatory filing of annual financial accounts in company registries and enhancing the supervisory role of company registries. Other forms of creditor protection already exist in many economies, including corporate governance monitoring, setting of interest rates and contractual provisions such as bond indentures and loan agreements.²⁰ The United States, for instance, once imposed significant requirements on how much capital had to be contributed and maintained in a corporation. But those

rules have lost virtually all of their value for stockholders and creditors because better approaches have been developed. Today creditors must rely primarily on negotiated contractual protections, as stipulated in statutory and incorporation agreements.²¹

A study of 5 EU economies shows that eliminating minimum capital requirements makes it easier to start small and medium-size enterprises. The number of registered businesses has increased in 4 of the economies studied that have lowered or abolished minimum capital requirements (France, Germany, Hungary and Poland). Research also shows that, in addition to significantly increasing the total number of limited liability companies, such legal reforms have raised the number of new firms created.²²

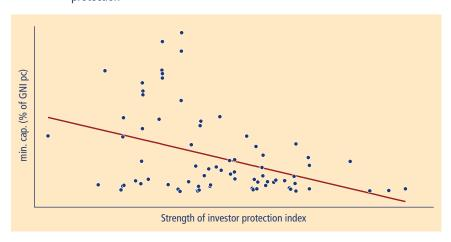
Another study on the effects of deregulation of corporate laws on company incorporation shows that entrepreneurs have taken advantage of recent rulings by the European Court of Justice allowing them to select the economy where they incorporate regardless of their initial location. For instance, cross-country incorporation from businesses in other EU economies increased significantly in the United Kingdom, driven by low capital requirements and start-up costs.²³

WHAT IS THE ECONOMIC RELEVANCE OF MINIMUM CAPITAL REQUIREMENTS?

Through the analysis of minimum capital requirements it is possible to identify 2 main types of correlations: one relating minimum capital requirements to other types of regulations and another relating minimum capital requirements with economic outcomes, such as the size of the informal economy. All the results presented here are based on correlations and cannot be interpreted as causal.

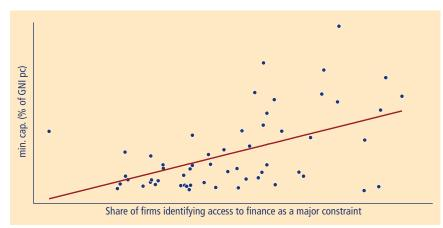
The analysis shows that minimum capital requirements are related to 2 types of regulations: insolvency laws and its implementation and minority shareholder protection. The efficiency of insolvency laws is measured by the *Doing Business* recovery rate indicator. The regression analysis suggests that minimum capital

FIGURE 4.3 Higher minimum capital requirements are associated with weaker investor protection



Source: Doing Business database.





Source: World Bank Enterprise Surveys, 2012.

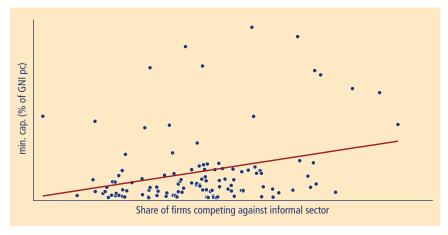


FIGURE 4.5 Higher minimum capital requirements are associated with more informality

requirements might not help creditors recover their investments. There is a strong negative association between such requirements as measured as a percentage of an economy's income per capita and the recovery rate of creditors. The recovery rate for investors tends to be higher in economies that do not have minimum capital requirements.²⁴ So, indeed, such requirements do not play a crucial role in safeguarding creditors against company bankruptcies.

The negative correlation between minimum capital requirements and the strength of investor protection index (which measures legally required minority shareholder protections provided by law) is also significant (figure 4.3).^{25,26} Economies that do not have minimum capital requirements or set them very low tend to better protect investors by being more likely to promote transparency in corporate transactions, provide easy access to corporate information and have stricter director liability standards.

With regards to economic outcomes, the analysis shows that in economies with high minimum capital requirements, small and medium-size firms have less access to bank financing.²⁷ The analysis also reveals a strong correlation between the amount of minimum capital required and the percentage of small and medium-size enterprises that cite access to finance as a major constraint to their business operations (figure 4.4).

Furthermore, there is a strong positive association between minimum capital requirements and the percentage of firms in economies who say that the informal economy severely constrains their growth (figure 4.5). If entry costs are prohibitively high, entrepreneurs might be disinclined to formalize their businesses. There is also a strong negative relationship between the number of years that firms operate without formal registration and the burden of minimum capital requirements.²⁸ Based on this relationship, higher minimum capital requirements are associated with longer periods when firms operate without formal licenses. The less money that firms have to spend on minimum capital requirements, the less likely they are to compete against informal businesses as

Source: World Bank Enterprise Surveys, 2012.

those firms have a greater incentive to become formally registered.

There is also a strong negative association between minimum capital requirements and the number of new formal businesses.²⁹ This result supports the argument that minimum capital requirements deter entrepreneurial activity, creating obstacles for business development.

CONCLUSION

Despite its shortcomings, minimum capital requirements remain a reality for many economies, especially in the Middle East and North Africa and Sub-Saharan Africa. But every year more economies slash or eliminate how much money entrepreneurs must deposit to start businesses. Governments can take various other steps to protect investors and creditors, minimize risks of bankruptcy and safeguard consumers from potentially hazardous products.

NOTES

This case study was written by Valentina Saltane and Paula Garcia Serna.

- vanStel, Storey and Thurik (2007); Blanchflower, Oswald and Stutzer (2001); Klapper and Love (2011); Dreher and Gassebner (2011).
- The paid-in minimum capital measured by the starting a business indicator represents the amount an entrepreneur needs to deposit within 3 months of business incorporation. In the following sections it is referred to as minimum capital.
- For instance, in Belgium the required minimum capital is defined in the Company Code, in Ecuador in the Companies Act and in Togo in the Organisation pour l'Harmonisation en Afrique du Droit des Affaires (OHADA) Uniform Act on the General Commercial Law.
- 4. vanStel, Storey and Thurik (2007); Blanchflower, Oswald and Stutzer (2001).
- Belarus, Bulgaria, Kazakhstan, Kosovo, Lithuania, FYR Macedonia, Romania, Serbia, Ukraine and Uzbekistan.
- OHADA members are Benin, Burkina Faso, Cameroon, the Central African Republic, Chad, the Comoros, the Republic of Congo, Côte d'Ivoire, the Democratic Republic of Congo, Gabon, Guinea, Guinea-Bissau, Mali, Niger, Senegal and Togo.

- 7. The German AktG of 1937 and the Italian Civil Code of 1942.
- 8. Chan 2009.
- 9. Miola 2005.
- 10. Djankov 2009; Ewang 2007; Alonso Ledesma 2007.
- 11. Mülbert 2006.
- 12. Hornuf and others 2011.
- 13. World Development Indicators 2012 and *Doing Business* database.
- 14. Chan 2009.
- 15. Chan 2009.
- 16. Miola 2005.
- 17. Ewang 2007.
- 18. Alonso Ledesma 2007.
- 19. Miola 2005.
- 20.Miola 2005.
- 21. Booth 2005.
- 22. Hornuf and others 2011.
- 23. Becht, Mayer and Wagner 2008.
- 24. The results are significant at the 5% level after controlling for income per capita.
- 25. The strength of the investor protection index is the average of the extent of the disclosure index, the extent of the director liability index and the ease of the shareholder suits index. The index ranges from 0 to 10, with higher values indicating more investor protection.
- 26. The results are significant at the 5% level after controlling for income per capita.
- 27. The results are significant at the 5% level after controlling for income per capita.
- 28. The results are significant at the 5% level after controlling for income per capita.
- 29. The results are significant at the 5% level after controlling for income per capita.



- Inspections during the construction of buildings are crucial, but assessing the potential risks of a building—such as its environmental impact—is even more important.
- Risk-based inspections, which focus on what to inspect and when, have become more popular in the past decade. They are conducted to ensure a building's structural safety, fire safety, worker safety and public safety.
- In Australia risk management for construction emerged in 1999 but not all aspects of the system were incorporated immediately. The 2005 Building Professionals Act introduced the accreditation and regulation of private inspectors, creating competition between the public and private sectors.
- France strengthened its liability regimes and introduced a riskbased inspections system based on building classifications that already existed in the law but were never implemented.
- Economies seeking to adopt riskbased inspections should consider that successful implementation requires strong legislation for construction, strong enforcement institutions, conflict resolution mechanisms, adequate resources and a liability and insurance regime.

What role should risk-based inspections play in construction?

Construction accounts for a large share of GDP in most economies. In 2005, during a period of high growth, it was the source of at least 7% of GDP in Bangladesh, India and the United Arab Emirates. Governments often use construction to stimulate economic activity because of its benefits for people across socioeconomic strata.¹ From New York to Shanghai, economies are competing to build the tallest, biggest, most beautiful buildings.

Ensuring safety in construction is not easy. A single structural failure can cause an entire building to collapse, often leading to injuries and deaths. The collapse of the Kihonge high-rise in Kenya in 2006, a multistory Melcom department store in Ghana in 2012 and the Rana Plaza Building—a multiuse building including a garment factory—in Bangladesh in 2013 show that strong regulation for building construction and equally strong enforcement of the law are essential for worker and public safety. Furthermore, the monetary costs incurred by governments or private sector to replace the buildings or fix the damages can be substantial.

These incidents do not imply that these countries do not officially require inspections. Ghana's Building Inspectorate is legally required to inspect buildings at 4 stages before the official final inspection. Similarly, Bangladesh's City Development Authority is supposed to conduct excavation and foundation inspections before conducting a final inspection. But such inspection requirements do not do enough to guarantee worker and public safety.

Inspections during the construction of buildings are crucial—but assessing potential risks might be even more important. For example, several factors must be taken into account when building a power plant, such as the pollution it is expected to emit, which will affect how thoroughly it needs to be inspected. Accordingly, there has been growing consensus in the construction industry on the need for supervisory bodies to consider the potential risks imposed by a building, rather than applying the same inspections standards to all buildings. Many economies are adopting innovative approaches to construction controls, with the focus shifting from random, systematic and untargeted inspections to more targeted, selective and risk-based inspections.

Both developed and developing economies have implemented risk-based inspections, which take into account the varying risks for different types of buildings. Since 2005, 18 economies have incorporated elements of risk-based inspection systems.² For example, Germany adopted a system similar to Australia's that makes private inspectors responsible for ensuring buildings' safety and thus responsible for conducting the required inspections based on the type of building.

Over the past three decades other governments have also worked with the private sector to develop risk-based inspections, resulting in new laws and regulations that make safety a central focus of the construction industry while maintaining efficiency. Risk-based inspections, as opposed to random, untargeted inspections, allow governments to allocate resources where they are most needed without compromising worker and public safety. But their effectiveness depends on several factors, including strong oversight, proper enforcement of legislation, sufficient resources and technical expertise.

Economies require inspectors to inspect buildings to ensure that builders comply

with legal requirements for worker safety (construction inspections), structural integrity (building inspections) and fire safety. There can be too few inspections or too many; neither approach benefits the construction industry or the public interest.

In some economies obtaining a construction permit requires dozens of procedures. It can take more than a year to comply with these, and they can cost several times annual income per capita. Moreover, the process is often little more than a way to extract rents and so is associated with corruption. In contrast, countries such as France, New Zealand and the United Kingdom have created permit procedures that strike a much better balance, ensuring high levels of public safety while not burdening the private sector with excessive red tape. Builders in such economies are creating simpler structures that are generally subject to less requirements and inspections due to their lower risks.

WHAT TYPES OF INSPECTIONS ARE THERE?

Unannounced or unscheduled inspections are known as random inspections. They can occur at any time and any stage of a construction project. There can be as many inspections as the building inspector deems necessary. For a 30-week construction project—the model measured by *Doing Business*—several economies have 1 random inspection, while the Lao People's Democratic Republic and Liberia have 12 and Guinea has 15.³

Though random inspections can reveal more instances of noncompliance with building regulations than do phased inspections, they also create more opportunities for graft. And requiring a lot of inspections might not be necessary for smaller buildings that do not pose serious environmental or hazardous risks. Still, having no inspections is a safety risk.

Phased inspections occur during specific phases of construction. They occur regardless of a building's size, location or use. Economies such as Canada and the United Kingdom recommend conducting such inspections in 9 phases, but this number might differ for other economies

TABLE 5.1 The United Kingdom requires a range of building inspections		
Phased inspections required for all buildings	Inspections based on risk assessment	
 Commencement of works Excavation of foundation Superstructure, structural frame or components First fix (pre-plaster) In-situ testing, such as for drains, sound, air pressure, electrical and fire alarms Intermediate inspections when required Pre-occupation issue of a completion certificate 	In addition to key stage inspections, high- risk sites must undergo extra inspections. The assessment is adjusted accordingly during construction.	

based on factors such as geographical location.⁴ Thus both countries have implemented hybrid systems that include both phased and risk-based inspections. On the other hand, Bhutan inspects all buildings at 7 phases of construction, without additional risk-based inspections. A phased inspection strategy demands that authorities have enough resources to inspect every building at each required phase. An insufficient number of inspectors can lead to missed, hurried or incomplete inspections.

Source: http://www.teignbridge.gov.uk.

Risk-based inspections have become more popular in the past decade, resolving some of the issues from random and phased inspections. Though many riskbased inspection systems include a minimum number of phased inspections for all buildings, they typically give priority to buildings with high risks-such as environmental ones-and optimize the process. For example, the United Kingdom has defined key stages of inspections for all buildings, plus additional inspections based on the building's risk level (table 5.1). Hence risk-based inspections focus on what to inspect and when. Risk-based inspections are conducted to ensure a building's structural safety, fire safety, worker safety and public safety but in a more efficient manner. Riskier buildings face more inspections. Having fewer inspections for less risky buildings lowers costs without compromising safety, increasing flexibility and enabling inspectors to move away from random and phased inspections.

In addition to defining the inspections that must take place for different types of buildings, risk-based inspections systems have involved a growing shift in risk, responsibility and liability from public bodies to private engineers and inspectors. Private practitioners tend to have the skills, expertise and experience to function without controls or with limited controls.⁵ They are also held liable for the safety of buildings and subject to independent oversight.

HOW ARE RISK-BASED INSPECTIONS IMPLEMENTED?

Efforts to develop risk-based inspections must consider several elements, including:

- Classifying and assessing buildings. Building classifications and assessments are important for determining the frequency and scope of inspections. Not all buildings face the same risks. Thus risk evaluation requires a holistic approach, and understanding the risks associated with different types of buildings is essential for successful risk-based inspections. Building classification is just as important when determining the necessary levels of review for the building plans prior to construction, for construction of the building itself and for assessment of the building after construction to ensure its compliance with safety standards.
- Identifying who will conduct inspections. Risk-based inspections rely on professional inspectors who are responsible for ensuring that buildings are constructed according to safety standards. If violations occur, inspectors must hold insurance to cover the loss of any structural damages. Accordingly, only experts certified by the state or a legal body should perform inspections.
- Identifying the responsibilities of those authorities. Inspectors' mandates must

be clearly defined. In addition, a formal enforcement mechanism must be in place to ensure compliance with regulations and administer penalties for violations, as well as a conflict resolution mechanism in cases of disagreement between inspectors and developers.

Different economies have taken different approaches to risk-based inspections. In the 1990s Austria introduced three classes of construction so not every building requires a building permit, as had been the case:

- First class. For small expansions or other small construction works exempt from building permits and planning and zoning reviews.
- Second class. For construction works up to 20 square meters that do not require building permits and technical reviews. But these projects are subject to planning reviews, and signatures must be obtained from neighbors to ensure they have no objections to the project.
- Third class. These projects require building permits with third-party review of all crucial elements. A subcategory in the third class known as the "light procedure" requires little or no independent review of building design and construction. In Vienna a structural review is the only requirement for this subcategory. Though notifications to the relevant agency are required once certain stages of construction are completed, inspections are the exception rather than the rule under the light procedure.⁶

Economies that have been using riskbased inspections the longest, such as Australia and France, have comprehensive classifications of building categories and risks based on size and use. Their systems have proved quite successful over the years. Thus the case study has focused on the experiences of these two countries.

AUSTRALIA AND FRANCE: TWO EXAMPLES OF GOOD PRACTICE

Australia: privatizing inspections

In Australia risk management for construction emerged in 1999 based on techniques developed by Standards Australia, an independent nonprofit considered the country's leading nongovernmental standard-setting body.7 Buildings began being inspected by local councils, and risk assessments by those councils determined the number of inspections needed, with standards varying by council. But the 2005 Building Professionals Act allowed for accreditation and regulation of private inspectors.8 By opening to the private sector, Australia introduced competition to a system that had primarily been the responsibility of local councils. Furthermore, in 2005 Australia amended its Building Code to introduce a risk-based categorization system for buildings that inspectors had to follow (see next section for more details on the categorization).

In addition, in 2010 changes were made to the Building Professionals Board, which had been the sole body authorized to accredit private inspectors, regulate the profession and enforce disciplinary and legal actions against private inspectors. Now principal certifying authorities can accredit professionals from various backgrounds—including engineers, planners and building and land surveyors—to serve as inspectors. In addition, the board became responsible for accrediting, regulating and enforcing actions against certified inspectors.⁹

As a result principal certifying authorities can retain both private and council inspectors, who report back during and after construction. By law, principal certifying authorities must be designated to conduct the mandatory inspections at the critical stages (stipulated in the Environmental Planning and Assessment Act), manage inspections and decide if additional inspections are needed based on a building's risk level. The principal certifying authority must also issue the certificate of construction (a mandatory certificate that must be obtained prior to the commencement of construction works) and certify the safety of the building upon completion of construction. The principal certifying authority is held liable if any issues arise related to the building construction.¹⁰ However, inspectors must obtain an annual professional insurance up to a minimum of AUD 1,000,000 in order to be retained in their position.

France: establishing insurancedriven building control and mandating risk-based inspections

France's 1978 Spinetta Law provided a legal framework for creating technical control agencies and dramatically modifying liabilities in construction works.¹¹ Until then it was unclear who was responsible for inspecting buildings during construction. The government had limited involvement in the construction industry. Builders and architects were simply required to have 10-year warranty insurance for damages caused by a building collapse. Furthermore, while previous legislation had stipulated various categorizations of buildings, it had never stipulated what types of inspections should be conducted for each category.

Under the Spinetta Law only private, state-licensed technical control agencies can inspect construction sites.¹² Technical controllers cannot be directly involved in construction-related activities. They must be accredited for 5-year terms based on requirements defined by a state decree, including for technical competence and professional conduct.¹³ Technical control agencies must verify buildings' strength, safety and compliance with building regulations, including standards for seismic construction and accessibility for the disabled. In addition, all parties involved in construction-such as contractors, builders, and technical control agencies-must obtain insurance covering defects in construction. Compliance with regulations has improved dramatically since the Spinetta Law was implemented.14

Building classifications in Australia and France

A building's risk level is based on its classification, use and height. Volume 1 of the 2005 Building Code of Australia considers all buildings low risk regardless of their class if they are less than 4 stories except class 9 (table 5.2).¹⁵ Class 9 buildings are considered high risk due to their uses and regardless of their height. Moreover, some buildings are considered high risk because of their importance as class 3 or 4 buildings. Class 3 buildings house more than 250 guests, motels or guest

TABLE 5.2 What building classifications does Australia use?				
Building class	Use	Risk level		
1	Standalone residence	n.a.		
2, 3, 4	Residential	Low for up to three stories Medium for more than three stories but less than 25 meters High for more than 25 meters		
5, 6, 7	Office building for commercial purposes	Low for up to three stories Medium for more than three stories but less than 25 meters High for more than 25 meters		
8	Laboratory	Low for up to three stories Medium for more than three stories but less than 25 meters High for more than 25 meters		
9	Building of a public nature	High		
10	Other domestic utilities	n.a.		

Note: Buildings in any class with a risk level of 3 or 4 are considered high-risk buildings. n.a. = not applicable. *Source:* 2005 Building Code of Australia.

houses. Class 4 is the residential part of buildings classified under classes 5, 6, 7, 8 or 9. For example, if an office building has one floor with residential apartments, that floor is classified as class 4.

Risk levels and building classes enable principal certifying authorities to develop inspections that protect public safety. For example, 2 buildings might be considered low risk because of their height. But depending on their uses, 1 might require more inspections because of the complexity of its construction. In addition to the risk-based inspections that principal certifying authorities deem necessary, several critical inspections are set by law for each building class, including standalone residences (class 1) and garages and parking lots (class 10). For classes 1 and 10, 7 inspections are required, compared with just 3 for class 7 warehouses.16

In France building classifications are mainly based on occupancy and use, though height also plays a role. Only nonresidential buildings that receive visitors—such as malls, office buildings or movie theaters (*établissement recevant du public*, or ERP) and residential buildings up to 50 meters tall are categorized. The 5 categories for these buildings are based on the number of people they can house

TABLE 5.3 What building classifications does France use for ERP?				
Classification	Number of people the building houses	Mandatory inspection required?		
Category 1	More than 1,500	YES		
Category 2	701-1,500	YES		
Category 3	301-700	YES		
Category 4	300	YES		
Category 5 ^a	300 or fewer ^b	NO		

Note: In addition to ERP, residential buildings up to 50 meters high are also classified according to the 5 categories above.

a. Includes only visitors.

b. Refers to small construction works with or without sleeping quarters.

Source: 2009 Building and Housing Code of France.

(table 5.3). For categories 1 to 4 the threshold includes both employees and visitors, while only visitors are considered for category 5 (which has more lenient safety regulations).

Mandatory inspections are required for categories 1 to 4 and are classified into 2 main categories: L and S. Each category has sub-categories that relate to a specific part of the building such as framing, roofing or thermal performance.

- Category L (Legal aspects—excluding seismic risk level): This type of control focuses on the structural strength, the foundation, the framing, the roofing and the mandatory equipment to be used for each step.
- Category S (Safety): This category concerns the safety of the workers on the construction site.

Depending on a building's class and type, the safety control agency conducts either category L or S inspections. High-risk buildings have both types of inspections. A special category, category PS (Paraseismic), is applied to zones prone to seismic activity. In this case, all three categories of inspections are mandatory.

WHAT CHALLENGES HAVE BEEN FACED?

Economies seeking to adopt risk-based inspections can face several challenges. First, economies with weak legal institutions will find it nearly impossible to implement such a complex system. It requires passing legislation that, among other things, clearly stipulates categorization of buildings, identifies qualification and licensing requirements for private practitioners, calls for strong oversight mechanisms and calls for the establishment of agencies that are wellequipped and trained to ensure the safety standards of buildings. Having clear zoning and land regulations is also key. In some economies implementing riskbased inspections has been a challenge because authorities do not know if the building that will be constructed is in a high-risk zone (such as a zone prone to flooding or seismic activity, has natural reserves, is a historical heritage site, or the like).

Second, enforcement of the legal framework is essential to ensuring its successful implementation. The relevant agencies must be independent enough to enforce the law and exercise their right to conduct any needed oversight. For example, they must establish mechanisms whereby clients can submit complaints about their dissatisfaction with an inspector, then investigate the case and take disciplinary actions against the inspector if the case is confirmed. Corruption can be reduced as well in these cases; without the proper enforcement mechanisms, it becomes easier to engage in paying bribes to the inspectors. Economies with successful risk-based inspections have strong legal institutions and solid enforcement mechanisms.

Consider Brazil, where the construction industry has expressed strong and growing demand for risk-based inspections. But because of a weak legal framework and poor dissemination of a risk assessment methodology, only São Paulo was able to implement risk-based inspections—and the system remains limited. Many practitioners lacked sufficient knowledge and were not well-trained to properly identify the various types of risk involved in the different types of buildings.¹⁷

Establishing a conflict resolution mechanism can also be challenging. It entails establishing a system where entities adversely affected by permitting authorities' decisions can appeal them. Like the enforcement mechanisms, conflict resolution mechanisms can only be successful if there is technical competence, procedural safeguards and transparent processes. For example, Canada's Building Code Commission members have the appropriate technical expertise and are appointed from both the regulatory and industry sectors. The commission's decisions are binding and hearings on technical issues almost never exceed 6 to 8 weeks.18

Another main challenge is securing adequate resources. Developing a sound risk management system to implement risk-based inspections requires investing time and money. Risk-based inspections involve identifying and assessing the risks of every building. Such efforts are time-consuming and require staff with technical expertise. Thus sufficient financial resources have to be allocated to training. And to allocate these resources wisely, agencies must be run by individuals who are technically competent and can act independently.

Still, economies can start with smaller steps that do not require extensive resources. In 2012 the municipality of Ciudad de Guatemala issued a new technical manual on construction permits that introduced a risk-based approach to inspections conducted during construction. Low-risk projects—buildings smaller than 3,000 square meters with 3 floors or fewer—were exempted from inspections during construction but remain subject to a final inspection. Before, random inspections for low-risk projects occurred about once a month.

Finally, economies implementing riskbased inspections must develop liability and insurance systems. Doing so helps hold building inspectors and enforcement agencies accountable and deters them from delaying the issuance of permits. Building inspectors in those economies, such as Australia, France and the United Kingdom, hold insurance regimes that guarantee compensation in case of defects. But in most developing economies implementing such a regime can be a challenge since insurance systems are not readily available.¹⁹

WHAT BENEFITS HAVE BEEN REALIZED?

Implementing risk-based inspections can present enormous challenges, but the benefits are greater. After France implemented its Spinetta Law, construction-related conflicts and litigation fell, protection improved for owners and contracting authorities, and building safety, quality and compliance with building standards increased. The reforms also lowered repair costs.²⁰

Indicators of construction quality—as measured by the percentage of buildings for which insurance claims are filed and related repair costs relative to the cost of the building—have also improved. For instance, repair costs as a percentage of construction costs fell from more than 4% in the 1990s to 3.6% for buildings completed after 2001. That these figures are both low and declining reflects the system's effectiveness.²¹

In 1984 the United Kingdom began modernizing its building regulation. As in Australia, builders can now choose whether to have inspections conducted by licensed private inspectors or local public authorities. This has greatly benefited clients because if they choose a private inspector, they can involve the inspectors at an earlier stage of the process (meaning, before construction even begins). A public inspector is only involved during construction. In 2012, 60 or so private inspectors-including several large corporate inspection firmshandled 30% of building control work. Introducing a private alternative to public building control has made the process more efficient and expedited services.²² Inspections in the United Kingdom are not free of charge, so by having clients choose private inspectors, local public authorities are losing revenue and thus have an incentive to compete with the private sector.

But much of the success of these economies has also been a result of strong implementation and oversight of the privatized systems. First, a robust system of qualification and licensing requirements exists for private inspectors. Inspectors in these economies have extensive technical expertise, which results in higher compliance with building codes.²³ And enforcement agencies operate with considerable independence and can hold private practitioners accountable for wrongdoing. Without these necessary safeguards, the effectiveness of a privatized system can remain limited.

For example, the former Yugoslav Republic of Macedonia privatized its design and construction reviews process. Many requirements and documentation were streamlined or eliminated. In just one year the time needed to obtain a construction permit was cut by 22 days and the number of procedures required by 10 as measured by Doing Business. For inspections, FYR Macedonia introduced two categories of buildings: those of national importance and those of local importance, such as commercial warehouses. The 5 phased inspections previously required by the State Inspectorate for Construction and Urban Planning for buildings of local importance were eliminated, and construction oversight can now be performed by independent professionals hired by investors. But licensing requirements for engineers are not yet robust and oversight of their work remains weak.

CONCLUSION

Introducing risk-based inspections is challenging. Among the many prerequisites are sound legislation, accurate categorization of buildings and effective agencies with sufficient resources, welltrained workers and legal mandates to conduct inspections. Economies that have successfully implemented such systems have seen more efficient inspections of their construction industries without compromising the safety of workers, the public or buildings.

Australia privatized its inspection system, while France strengthened and clarified its liability regime. Technical controllers must be licensed, and technical control agencies are held accountable for building safety. And while Australia categorizes buildings based on their uses, France categorizes its buildings based on their occupancy. Though the two countries took different approaches, both emerged with far more efficient construction inspection systems.

NOTES

This case study was written by Marie Lily Delion and Joyce Ibrahim.

- World Bank, https://openknowledge. worldbank.org/bitstream/handle/10986/7671/416300PK.txt?sequence=2); http://siteresources.worldbank. org/SOUTHASIAEXT/Resources/Publications/448813-1202436185914/ch4PIIC.pdf.
- 2. World Bank Group 2013b. The economies are Australia, Austria, Republic of Congo, Czech Republic, Denmark, Finland, Germany, Iceland, Ireland, Kenya, Mali, Mauritius, the Netherlands, New Zealand, Portugal, Slovak Republic, Spain and the United Kingdom.
- 3. Doing Business database.
- http://www.rbwm.gov.uk/web/bc_nine_ stages_of_work.htm.; http://ottawa.ca/en/ residents/laws-licenses-and-permits/building-and-renovating/building-inspections
- 5. World Bank Group 2013b.
- 6. World Bank Group 2013b.
- 7. Baccarini 2000.
- 8. Independent Commission Against Corruption Act, Section 3, 1988.
- 9. Building Professionals Board, http://www. bpb.nsw.gov.au.

- Environmental Planning and Assessment Act (EPAA) 1979. These classes are 1 (standalone houses) and 10 (other domestic utilities such as garages).
- While technical control agencies are primarily responsible for the inspection of buildings, they also play a role at the outset with the design and plans of the building.
- 12. Building and Housing Code of France (Code de la construction et de l'habitation), Articles L111-23 to L111-26, 2009.
- Law on Liability and Insurance System (Loi sur l'assurance-construction), Article 10, 1978.
- 14. World Bank Group 2013b.
- 15. Building Code of Australia, Volume 1, 2005.
- Clause 162A of the Environmental Planning and Assessment Act 1979 addresses the critical inspections required for each category.
- 17. Martins and others 2011.
- 18. World Bank Group 2013b.
- 19. World Bank Group 2013b.
- 20. World Bank Group 2013b.
- 21. World Bank Group 2013b.
- 22. World Bank Group 2013b.
- 23. World Bank Group 2013b.



- Around the world, high connection costs are a barrier to getting electricity. The getting electricity indicator shows that connection costs for entrepreneurs are highest in Sub-Saharan Africa.
- The most effective regulatory systems govern connection costs in a way that is cost effective for utilities and fair for customers.
- Studies often focused on the balance between connection costs and consumption tariffs. But when analyzing connection costs, few studies assessed cost allocation between new customers requesting connections and future customers who might benefit from them, which is the focus of this case study.
- Trinidad and Tobago lowered connection costs by introducing a capital contribution scheme to resolve the "free rider" issue (which occurs when first customers fund the entire construction works, to the benefit of future customers).
- The new scheme was implemented through extensive collaboration among multiple stakeholders, including the regulator, electricity utility and entrepreneurs.

Tackling high electricity connection costs: Trinidad and Tobago's new approach

Access to electricity is essential for firms. Yet many entrepreneurs around the world struggle with high costs to connect to electricity grids. In 2013 the cost to connect a single warehouse to a power supply ranged from an average of \$19,112 in South Asia to \$38,500 in Sub-Saharan Africa. Globally the average was \$29,134 (figure 6.1). Self-supply is much more costly—often prohibitively so.¹ Moreover, high electricity connection costs often go hand in hand with high transmission and distribution losses.²

Experts contacted by *Doing Business* identified high connection costs as the main barrier to accessing electricity in their countries (figure 6.2). That was the case for all income groups except low-income economies, for whom a lack of generation capacity is the main barrier.

UTILITIES SPREAD NEW CONNECTION COSTS BETWEEN TARIFFS AND CONNECTION FEES

Every electricity utility has to recoup the costs of a generation plant, transmission and distribution networks and to foster income for future expansion. One way of doing so is by levying network costs to new customers, in the form of an advance lump sum payment to facilitate infrastructure works for an electricity supply. This lump sum is called customer's capital contribution.

If a customer is not near the existing network or the network is already fully used and new capacity is required, the cost of extending the network might be high. In such cases customers have to pay all or part of the capital cost—which might be a significant barrier to obtaining a new connection, especially in low-income areas. Alternatively, if a large share of the costs is recovered through tariffs rather than through advance lump sum payments, new customers enjoy a significant benefit at the expense of other customers.

UTILITIES HAVE TO BALANCE NEW CONNECTION COSTS BETWEEN PRESENT AND FUTURE REQUESTS

Many studies have focused on the balance between connection costs and tariffs. This case study highlights one way of striking the right balance between costs for new and future connection requests.

Costs for electricity connections are usually set by distribution companies and often reviewed by regulators when such agencies exist. Because utilities allocate costs for new connections between existing and prospective customers, they also have to balance economic efficiency and fairness. But it is often difficult to distinguish between capital works for specific customers and those needed for projected growth or safety and reliability. That leaves room for new customers to pay for investments in the network that will benefit other customers as well.

Consider a customer who wants to connect a warehouse to electricity. The customer's premises could get connected to an existing transformer with sufficient spare capacity, or the utility could install a new transformer. This latter case could happen because a transformer is required for the customer but it could also be that the utility has development plans and wants to connect future customers to this transformer. Transformers are expensive. Customers can end up paying for more

FIGURE 6.1 The average cost to connect to electricity varies by region

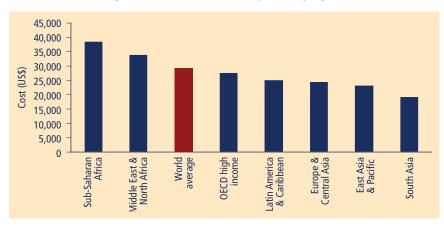
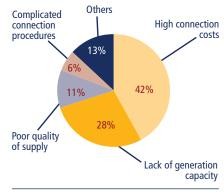


FIGURE 6.2 High connection costs are the main barrier to accessing electricity



Source: Doing Business database.

than is needed for connection requests, subsidizing future customers. Explicit rules on the allocation of costs are essential for fairness to customers.

In addition, connection costs are not fully transparent in many economies. Utilities often present customers with individual budgets instead of regulated capital contribution policies aimed at spreading the fixed costs of expanding networks. It makes it even more difficult for customers to assess how connection costs are spread among their requests and possibly reinforce the electricity network.

WHAT HAS THE GETTING ELECTRICITY DATA SHOWN?

While there are many datasets on energy demand and supply quality, previously no global dataset existed on benchmarking connection costs across economies. The getting electricity indicator offers an annual comparison of the procedures, time and cost of obtaining an electricity connection in 189 economies, with data going back to 2009. Of the 3 indicators, costs vary most. This study aims to identify bottlenecks and good practices about calculating costs for new customers. Economies have tackled high connection costs in different ways. In Japan, it costs nothing for an entrepreneur to connect a warehouse to electricity-the costs of expanding the distribution network are covered by electricity tariffs. Papua New Guinea's

utility has a payment scheme that allows customers to pay capital contributions in monthly electricity bills.

The indicator shows that costs can usually be divided into 2 categories: a clearly regulated connection fee based on a formula or set as a fixed price, and variable costs for the connection that take into account the labor and material required. Where a new connection can be made directly to the low-voltage network, regulated and fixed fees represent a larger share of the connection cost in high-income economies. In general, the higher the income per capita is in an economy, the higher is the share of regulated fees in the total cost.

Sweden is among those that provide clear regulation of fees. For the 140-kilovoltampere (kVA) connection assumed in the getting electricity case study, costs are fixed and based on an average for similar projects in the area. Information on fees also tends to be more easily accessible in higher-income economies—in a regulation, on a website or through a brochure or board at a customer service office.

TRINIDAD AND TOBAGO'S EFFORTS TO MAKE ACCESSING ELECTRICITY FAIRER

Trinidad and Tobago's strategy for lowering electricity connection costs focused on finding a fair scheme to allocate costs between new and future customers. In Source: Doing Business database.

2006 T&TEC—Trinidad and Tobago's public, regulated electricity utility—got complaints about the costs of connecting to electricity. The most controversial issue was the capital contribution. Where the distance of the customer was far from the network or the network was fully used and new capacity was required, extending the network would increase the overall cost.

Customers paid for extensions (less the offset of revenues from the connection in the third year) required to connect to the system. If another customer sought a connection the new customer would be able to use the assets funded by the first customer. So a free-rider problem arose. There was no mechanism to reimburse customers that had funded connection assets shared by others whose emergence was not anticipated at the time of original application.

The legal basis for the capital contribution imposed by T&TEC arose from the T&TEC Act, Chapter 54:70 which states that clients had to pay for new electricity connections if they were more than 60 feet away from the existing grid. T&TEC presented individual quotes to customers who had no basis to contest them should they want to. A customer requesting a new connection of 140 kVA for a warehouse located 150 meters away from the existing network had to pay more than \$8,000 in Port of Spain in 2009.

ESTABLISHING A CAPITAL CONTRIBUTION WORKING GROUP HELPED

Trinidad and Tobago's regulator, the Regulated Industries Commission (RIC), recognized that the capital contribution was contentious because the calculation of connection costs was complex and somewhat subjective. In 2006 the RIC established a working group to review capital contributions. The group was comprised of representatives from nongovernmental organizations, the Chamber of Industry and Commerce, Bureau of Standards, Ministry of Legal Affairs, Electricity Commission and the RIC. The chair of the group was a representative from the Network of NGOs of Trinidad and Tobago for the Advancement of Women.

The group adopted a comprehensive approach that examined procedures and acts regulating capital contributions and looked into what utilities in other economies were doing. Their research focused on whether there was a clear, formal capital contribution policy, the issues addressed in the policy (such as for exemptions, reimbursement and dispute resolution) and the methods used to determine the capital contribution.

The group found that globally, service providers give users different ways to connect to electricity networks. One involves customers paying the total costs incurred as a result of connecting a new load to the system, including the costs of network reinforcement. Another involves customers paying only for the assets required to connect to a system, excluding the costs of extending and reinforcing the distribution system. A third option followed by a few service providers, where the costs of assets for a new connection are deemed part of the general system and so are recoverable from all users through tariffs or system charges.

RECOMMENDATIONS FROM THE CAPITAL CONTRIBUTION WORKING GROUP AND FINAL PROPOSAL BY THE REGULATED INDUSTRIES COMMISSION

The Capital Contribution Working Group submitted its report to the Regulated Industries Commission in early 2007, and the report was widely circulated to stakeholders and the public.³ The document was finalized in 2008 and implemented by T&TEC in 2009/10, making connection costs fairer and more transparent. The groups also made 3 main recommendations for Trinidad and Tobago that have been implemented:

- Introducing a reimbursement scheme. To ensure that connection costs are more widely spread across different users, assets eventually shared by customers connecting later must be reimbursed to initial customers by T&TEC (figure 6.3).
- Setting connection costs with revenue from electricity supply. T&TEC is required to show that a connection is not commercially viable without a capital contribution and that it should be no

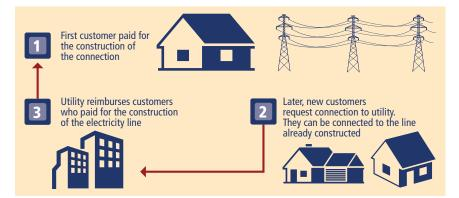
more than what it would cost to be commercially viable. This approach allows a balanced allocation of costs because a new connection is also a source of future revenue. But large industrial customers still bear the full capital costs of connecting to the network, and connection costs are small relative to the company's turnover.

Involving the private sector. Customers
can use T&TEC employees or contractors for conducting connection
works. But T&TEC should prepare
a list of prequalified contractors for
customers, specify technical criteria
and inform customers about the average costs of works in various areas.
Many economies have opened their
electricity markets to prequalified
contractors—offering more options to
customers and helping utilities meet
the demand for new connections in
a timely, cost-effective way.

OBSTACLES TO IMPLEMENTING THE NEW POLICY

As with any new policy, there was some resistance from the party administering the changes. T&TEC initially found it difficult to get its staff to support the new policy. Workers considered reimbursement the most burdensome issue because it required keeping records of the first client and subsequent ones, along with the works concluded for each. The task is tedious, as a detailed break-down of the works and associated costs is needed to identify future parts that benefit customers connected later. T&TEC upgraded its system to track new connections with the required details and provided training to implement the policy. The Regulated Industries Commission also extensively publicized the new policy in major newspapers and met repeatedly with T&TEC leadership and distribution staff.

FIGURE 6.3 How does the reimbursement of capital contribution work?



THE SCHEME IS WORKING

By 2013 T&TEC had implemented the regulator's recommendations. When installing new connections, the electricity company's engineers clearly mark the installed equipment and materials and link them with the customer's records in the utility's database. If new customers request connections, the utility personnel inspect the location and verify if the surrounding network has been marked earlier. Based on this information, T&TEC staff calculates how much should be reimbursed to previous customers.

This reform has allowed for a broader distribution of connection costs in Trinidad and Tobago. It has also lowered the cost for connecting a standardized warehouse as measured by the getting electricity indicator. After the reform the cost of a connection for a small warehouse dropped by more than eight times, to less than \$1,000 in 2013.

WHAT WORKED WELL?

• *Having an active regulator.* A study of regulators in Latin America and the

Caribbean found that Trinidad and Tobago's Regulated Industries Commission ranks highest in electricity governance.⁴ The commission's strong push for reform of the capital contribution policy made it work.

- Involving stakeholders from the start. Bringing in stakeholders from the beginning and getting the utility on board was a good idea. The utility was part of the working group, and its views were taken into account at all stages. Public consultations were conducted by the Regulated Industries Commission on the Working Group's report and enabled people to contribute to the process.
- Learning from other utilities. The Regulated Industries Commission and T&TEC conducted extensive research on reform and learned from global good practices—and so made

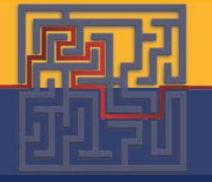
well-informed recommendations and decisions.

 Clearly communicating about the reform. The Regulated Industries Commission conducted a thorough public relations campaign—including television, radio and newspapers—to explain the new policy. People could call in during television and radio programs to ask questions, an approach that was highly appreciated. Most of the questions were about reimbursement and contestability.

NOTES

This case study was written by Maya Choueiri, Caroline Frontigny and Jayashree Srinivasan.

- 1. Foster and Steinbucks 2009.
- 2. Geginat, Gonzalez and Saltane 2012.
- 3. Regulated Industries Commission 2008.
- 4. World Bank 2009.



- By 2012, 76 of the economies measured by *Doing Business* had implemented electronic tax filing (e-filing) and electronic payment (e-payment) systems.
- In 2004 Malaysia's Inland Revenue Board (IRB) launched e-filing and e-payment for income taxes.
- IRB encountered several implementation challenges, key among them the public's initial reluctance to use the new system. So IRB increased its promotion efforts, upgraded the system and hired staff to show taxpayers how to use it.
- The number of individuals and companies using e-filing jumped from 5% of active taxpayers in 2006 to 37% in 2012.
- The time that businesses need to comply with Malaysia's tax regulations fell from 190 hours in 2004 to 133 in 2012 as measured by *Doing Business*.

Implementing electronic tax filing and payments in Malaysia

Taxation is essential for sustainable economic development, and tax administration is a basic function of a successful state. Taxation also helps make a government accountable to its citizens. When governments spend taxpayers' money, they are more accountable to make budget decisions transparent and accessible.

By 2012, 76 of the economies measured by *Doing Business* had implemented electronic tax filing and payment systems. This case study examines Malaysia's experience with modernizing manual tax filing and payment and moving to a paperless online system. Malaysia shows the opportunities that technology can provide to taxpayers and governments—as well as the challenges that may emerge during the transition.

In 2004 Malaysia's Inland Revenue Board (IRB) spearheaded an initiative to implement a system for filing and paying taxes that would promote electronic, paperless transactions. IRB's goal was to become a global leader in tax administration. It sought to shift from the conventional way of submitting paper forms to earn the public's trust and confidence.

Tax systems in developing economies, like those in more developed ones, face both new challenges and new possibilities as a result of technological change. Malaysia's ongoing reform of its electronic tax filing and payment system shows how and under what conditions technology can benefit both tax authorities and taxpayers.¹

BENEFITS OF ELECTRONIC TAX FILING AND PAYMENT

The goal of any tax authority is to establish a system of tax administration that allows for the collection of required taxes at minimum cost. A tax authority engages in many activities, such as processing returns and related information from taxpayers, entering tax return data into a database, matching returns against filing requirements, processing tax payments and matching them against assessments, and issuing assessments and refunds. One way to boost a tax authority's efficiency is by expanding its use of information and communication technology. Such technology can facilitate a broad range of services, including registering taxpayers, filing returns, processing payments, issuing assessments and checking against third-party information.

E-filing systems increase the quality and quantity of information available to tax officers, enabling them to complete transactions faster and more accurately. Returns filed electronically have much lower error rates than paper returns and substantially cut the need to impose penalties and other punitive measures to foster compliance. The more efficient handling provided by electronic returns allows tax officers to issue assessments and refunds more quickly, and taxpayers know right away if their returns have been accepted by the tax authorities.² E-filing lowers the cost of handling returns-allowing administrative resources to be reallocated to other tasks such as auditing, customer services and tracking non-compliance.

The benefits of e-filing and e-payment systems extend to other electronic processes in the tax authority. E-filing and e-payment allow for better, safer data storage that can be used to implement a risk management system for auditing and enforcement. Automation helps establish a good system for tracking case files, which is essential for effective auditing and increases the speed and quality of data provided to auditors.³ In addition, e-filing systems are usually complemented by software that standardizes and facilitates processes for taxpayers, making compliance easier.

Finally, well-designed electronic systems can lower corruption by reducing face-toface interactions. To ensure that taxes are collected efficiently and reduce opportunities for corruption, a generally accepted principle is that tax authorities should not handle money directly. Ideally, tax officials should have little direct contact with taxpayers and so less discretion in deciding how to treat them.

E-filing is also easy, flexible and convenient for taxpayers. E-filing makes it possible to file returns from a taxpayer's home, library, financial institution, workplace, tax professional's business or even stores and shopping malls. With an integrated e-filing and e-payment system, taxes can be filed and paid online from any place.⁴

GLOBAL EXPERIENCES WITH AND LESSONS FROM ELECTRONIC FILING

Singapore was one of the first economies to adopt electronic systems in its public administration. In 1992 the Inland Revenue Department was replaced by the Inland Revenue Authority of Singapore, which developed an integrated, computerized tax administration system.⁵

The authority's first step was shifting from a hard-copy filing system to paperless imaging. Going electronic made administrative processes more efficient by freeing staff from unproductive paper shuffling, enabling better taxpayer service. The time needed to issue assessments dropped from 12-18 months to 3-5 between 1992 and 2000.6 This change allowed staff to work more on auditing and investigation. Automated standard taxation procedures also made the system less dependent on the subjective expertise of individual tax officers, reducing the potential for corruption. Return processing, auditing and payment functions were separated, and officials' attitudes toward taxpayers improved.

Chile's Internal Revenue Service was the country's first public agency to adopt online technology—well before most other public services. Electronic methods were intended to facilitate tax compliance and decrease direct interaction with taxpayers. Chile is one of the few economies that have managed to approach nearly 100% use of electronic systems. Online tax returns were submitted for the first time in 1998.⁷

Chile faced several barriers at the outset of e-filing. Taxpayers had limited Internet access, and tax preparers were reluctant to use the new system because they were unfamiliar with the technology and saw it as a threat to their profession. In addition, the revenue service's information technology system could not handle the huge congestion of tax returns, especially in the few days just before the deadline. So Chile continuously upgraded its electronic system and offered prefilled electronic forms to simplify the process for taxpayers. The tax authority also introduced ambitious initiatives to overcome connectivity shortages by creating a public-private network of more than 880 e-filing centers, providing more than 30,000 connectivity points. In addition, it made arrangements with internet cafes so that taxpayers could use their equipment for free and trained operators at access points. It even developed a mobile training and awareness unit that traveled to different parts of the country to help people file taxes online.8

The use of technology to foster tax compliance by the United States Internal Revenue Service (IRS) shows that more developed economies also face challenges in increasing the use of e-filing. The IRS introduced e-filing of federal tax returns in 1986. Though this system predated Singapore's, it was initially less comprehensive. In fact, even though the number of electronic returns filed increased over time, the potential savings from that increase were partly offset by the ongoing use of paper filings for complex returns. But by 2012 the IRS achieved 80% e-filing of major returns.⁹

Initially, e-filing was not entirely paperless. Until 1999 electronic filers still had to submit signed paper documents. The IRS realized that when taxpayers switched to e-filing, the time savings partly offset the costs of processing the still-large volume of signed paper documents.¹⁰ In 1999 the IRS introduced an electronic option to replace signed paper documents. In addition to lowering processing costs, e-filing has cut the time required to get refunds— making more taxpayers willing to file returns electronically.¹¹

MALAYSIA'S EXPERIENCE

Seeking the benefits of electronic tax systems and reflecting the government's vision of leveraging online technology, Malaysia's Inland Revenue Board (IRB) launched its electronic system for taxes in 2004. IRB aimed to increase revenue collection by improving taxpayer services. The goal was to cut time and cost and to allow taxpayers to comply with tax obligations more easily, enabling IRB to maintain a good reputation with taxpayers even as it widened its tax base.

With the new system, taxpayers can complete forms and provide needed payment details online instead of sending them by mail or taking them to a tax office. The online system was developed by IRB's information technology department. IRB implemented a roaming public key infrastructure system that gives users secure access to sensitive information from any location without having to carry digital identification. The electronic system integrated tax filing and payment on one server—a major advantage over manual procedures.

For every tax filing or payment, taxpayers have to log in, select and complete the appropriate forms, sign and submit them digitally. An acknowledgment is received immediately. The e-filing system automatically calculates the necessary payment details. It also limits deductions that taxpayers are entitled to based on deduction rules—enabling taxpayers to avoid mistakes that would result in penalties.

In addition, prefilled online tax returns have been available since 2006, starting with taxpayers basic information and later extended to include their incomes and reliefs. In 2012 IRB enhanced its e-filing system by introducing smartphone filing for individual taxpayers. That same year, it introduced organizational e-filing for company managing directors to enable companies to use their digital certificates to file returns electronically. Previously, directors had to use their personal certificates.

In addition, IRB introduced automatic refunds. Due to the big number of refund cases and to expedite refunds, refunds were directly credited to taxpayers' accounts through electronic fund transfers—reducing the number of unclaimed checks¹².

IMPLEMENTATION CHALLENGES

IRB encountered several challenges implementing e-filing and e-payment, key among them is the public's readiness to use it. When the system was introduced in 2004, both Malaysian and non-Malaysian citizens could choose to file their tax returns manually or electronically. The private sector was not involved in the development of the project. Its feedback was sought later.

Two years into the project, few Malaysians were using e-filing. Though taxpayers and tax preparers recognized its benefits, the number of taxpayers using the e-filing system remained far below expectations, with individuals and firms using e-filing accounting for just 5% of the taxpayer population in 2006.¹³ There may be many reasons for this initial lack of enthusiasm. When tax systems change, taxpayers and tax authorities take time and incur costs adapting to and adopting them.

The low use of the electronic system was mainly due to the initial reluctance of Malaysian taxpayers to abandon paper-based processes. Studies were conducted to analyze taxpayers' intentions to file electronically and their willingness to do so.¹⁴ Uncertainty about the security and privacy of information transmitted online was one of the reasons for low use of e-filing. The new system also created anxiety for users uncomfortable with the technology. Returns had to be completed online; users could not complete soft copies of their returns offline and upload them to IRB.

A CHANGE IN STRATEGY

Because of the low initial participation in the electronic system, in 2008 IRB expanded its promotion efforts, sponsoring seminars, talks and television advertisements and distributing flyers and pamphlets. IRB also set up booths at conventions and held roadshows to promote the electronic system and raise public awareness, using the slogan "as easy as 1, 2, 3." IRB also realized the importance of involving the private sector and asked professional bodies such as tax preparers and accountants to share ideas on how to enhance the online system. IRB also gathered feedback from taxpayers through its customer care centers and branches.

At first some taxpayers and tax preparers reported that the server was slow and often failed. Authorities responded with several upgrades to make it accessible with different browsers. IRB also installed computers in its offices so that taxpayers could file electronically, and hired workers to train taxpayers on how to use the system. And it launched a program to help taxpayers during the peak filing season. Special counters with extended operating hours at all branches were made available for the public to submit their returns through e-filing.

A tax authority gains the most benefits from e-filing when it achieves 100% use of the online system for filing and paying taxes. Accordingly, IRB provided incentives and services to encourage e-filing. For example, IRB offers a grace period of 15 days from its official deadline if returns are filed electronically.¹⁵ In addition, if a tax return is submitted late, the IRB penalty is 5% less if the return was submitted electronically. The charter for IRB clients was redrawn to include a pledge to refund any excess taxes within 30 working days from the date of receipt if the returns were filed electronically.

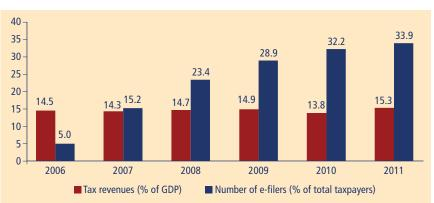
IRB continues to encourage taxpayers to file online. Among its latest initiatives, it is offering to do presentations at companies with at least 200 employees who use the service. The use of the online system has picked up dramatically: by 2012, 37% of active taxpayers filed electronically.¹⁶

POSITIVE OUTCOMES

Malaysia's efforts are showing results. Between 2006 and 2011 the share of individuals and companies filing electronically increased from 5% to 34% (figure 7.1). Over the same period, tax collections increased from 14.5% of GDP to 15.3%.¹⁷ Further analysis would be needed to fully understand the link between e-filing and revenues.

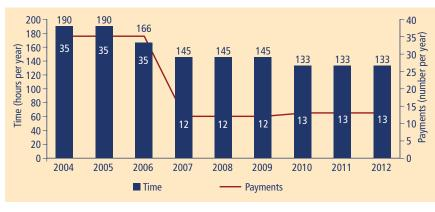
IRB's ongoing efforts to improve its electronic tax system have lowered the administrative burden of complying with corporate tax obligations as measured by *Doing Business*. In 2006 it took 24 fewer





Source: World Bank, World Development Indicators database; Malaysia Inland Revenue Board data.





Source: Doing Business database.

hours to file taxes than in 2005 (figure 7.2). By 2007 far more small and medium-size companies were filing electronically, further reducing time to comply with corporate income and labor taxes obligations from 166 hours in 2006 to 145 in 2007. In 2010 tax preparers deployed new software linked to IRB's e-filing system. In addition, IRB improved its e-filing system and introduced online filing of tax estimates. These improvements cut compliance time to 133 hours a year.

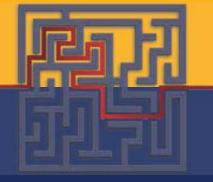
CONCLUSION

Electronic systems for filing and paying taxes, if implemented well and used by most taxpayers, benefit both tax authorities and taxpayers. Malaysia's experience has shown the opportunities that technology can provide as well as the challenges that may emerge as the users are phasing in the change over time.

NOTES

This case study was written by Joanna Nasr.

- 1. Bird and Zolt 2008.
- 2. Edwards-Dowe 2008.
- 3. Bird and Zolt 2008.
- 4. Edwards-Dowe 2008.
- 5. World Bank 2000.
- 6. World Bank 2000.
- Alvarez Voullième, Capdevila de la Cerda, Flores Labra, Foxley Rioseco and Navarro Haeussler 2006.
- 8. Dohrmann and Pinshaw 2009.
- 9. Electronic Tax Administration Advisory Committee 2012.
- 10. GAO 2002.
- 11. Kopczuk and Pop-Eleches 2005.
- 12. Malaysia Inland Revenue Board data.
- IRB data. This is the percentage of taxpayers who used e-filing but did not necessarily pay taxes electronically.
- 14. Abdul Aziz and Idris 2012; Azmi and Kamarulzaman 2010.
- 15. Malaysia Inland Revenue Board website. For corporate taxpayers, the due date is 7 months from the closing of account. If a company's accounting period ends with the calendar year (which is usually the case), the deadline for manual submission is the end of July, with an additional 15 days if filings are submitted electronically.
- 16. Malaysia Inland Revenue Board data.
- 17. World Bank, World Development Indicators database.



- Trade single window systems can cut trade times and costs by making information flows more efficient and streamlining trade procedures.
- Implementing a single window system involves many stakeholders and requires long-term commitment from government and business.
- Systems must fit the environment and level of development where they operate.
- Singapore's TradeNet system, in operation since 1989, has evolved into a highly integrated virtual platform.
- Colombia's Single Window for Foreign Trade, launched in 2005, has adopted a gradual approach, adding functions and integrating agencies over time.
- Azerbaijan has sought to learn from other economies while implementing its single window system.

Implementing trade single windows in Singapore Colombia and Azerbaijan

An economy's competitiveness is driven by many factors, including how quickly, reliably and cost-effectively the private sector can trade goods. Today's manufacturers and agricultural producers operate in a global supply chain. Thus an efficient international trade system can increase economic opportunities and improve livelihoods—especially in poor economies with small domestic markets.

But in many parts of the world, international traders must spend a lot of time preparing and submitting information to government offices ranging from customs to port authorities, each with its own rules and form requirements. These reporting requirements are often confusing, overlapping and onerous. In Madagascar the government offices involved in trade span 350 kilometers, and hard copies of forms had to be submitted to each until an electronic platform introduced in 2011 transformed the document submission process and reduced delays (see the chapter on trading across borders).

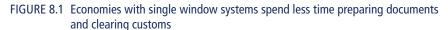
A single window system can improve information flows by sharing needed information with all parties involved in trade, including private participants such as banks and insurance companies and public agencies such as immigration and vehicle registration authorities. The key concept for an effective system is to enable traders to submit standardized information and documents through a single gateway, eliminate redundant processes by traders and government agencies and improve coordination and cooperation between authorities.¹ Reducing multiple data submissions to different agencies helps minimize errors during data entry too.

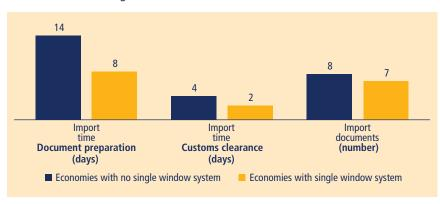
Single window systems have other benefits. One that collects data systematically enables consignments to be categorized more easily based on the associated risk by allowing creation of trader profiles, limiting physical inspections to risky cargo and potentially making trade procedures more secure and efficient. By combining a portal where up-to-date information on tariffs and other legal and procedural requirements are available and by integrating a payment system, duties and other charges can be paid more quickly and accurately, raising government revenues.

Today 73 economies have single window systems of varying complexity.² Exporting and importing a standardized cargo container is faster in such economies. In addition, fewer documents are required for importing, but the impact is smaller than the impact on time—an average of 6.6 documents in economies with single window systems compared with 7.8 in those without—underscoring the point that single window systems are mainly making submission of information more efficient (figure 8.1).

Using a single window to lodge information can even fight corruption by reducing interactions between traders and authorities. And it can make the clearance process more predictable and enhance transparency. Among the 73 economies with single window systems, 86% make information on duties and tariffs publicly available, while only 54% of the other 110 economies measured by *Doing Business* do so.

Though a single window system brings considerable gains, implementation is a major undertaking involving many stakeholders and requiring long-term commitment from multiple players in government and business.³ Implementation





Source: Doing Business database.

takes many years and might have to be done in phases. Though their overarching goals are the same, single window systems differ greatly, highlighting the need to adapt them to each economy—taking into account the computerization of users, internet connectivity and the capacity of implementing bodies.

This case study describes the experiences of Singapore, Colombia and Azerbaijan. In the late 1980s Singapore became one of the first economies to embrace the single window concept, and it has evolved into a highly integrated virtual system, recognized as global good practice. Colombia's single window was launched in 2005 and has also developed in stages. Today the system links 21 trade entities and is continuously adapting its system to make things more efficient for traders and government. Azerbaijan's single window is the newest covered in this chapter and provides a revealing contrast to Singapore's mature system. Azerbaijan launched its system in 2009 and so is still in the early stages of implementation. But the government is leveraging its position as a latecomer by learning from other economies.

By choosing 3 economies in different regions with different degrees of single window implementation, this case study aims to show the various approaches that governments take and the challenges encountered of pursuing effective single windows. The case study does not aim to promote a particular type of single window system nor endorse the experiences of these economies.

SINGAPORE

Singapore's single window for trade—TradeNet, which began operating in 1989 began as an electronic data interchange system that allows computer-to-computer exchange of structured trade messages between the government and members of Singapore's trading community.⁴

After experiencing a recession in the 1980s, Singapore's government established a high-level committee to review the weaknesses of the economy and develop strategies to improve economic competitiveness. One of the committee's recommendations was to increase the use of information technology in trade.

The government had previously established a 2-day standard for normal processing of trade documents. But traders wanted quicker turnaround for just-intime inventory management and deemed that waiting 2 days for normal processing (which could extend to 4 days for permit approvals) was too long.

So the government embarked on a large-scale effort to streamline the regulatory processes involved in approving trade permits. Committees of senior government officials and business leaders were created to ensure sufficient backing for using technology to reengineer and improve trade regulations and processes.

From vision to implementation

Singapore's government created a steering committee for TradeNet to oversee the conceptualization of a national electronic data interchange system for trade declarations and permits. Three subcommittees—1 each for sea shipping, air shipping and government agencies-were then formed to improve exporting and importing processes, and to specify functional requirements and propose data standards. Before TradeNet some clearances were done manually and no overall computer system coordinated them. Every subcommittee developed profiles of essential trade documentation activities and cut the more than 20 forms used in international trade to a single online form for nearly all trade. This form was the core of the new computerized system.

The government created a private company to manage TradeNet, which in 1988 led to the formation of Singapore Network Services, now known as CrimsonLogic. Though funded by government agencies, the company is structured as a private, for-profit firm. The government reasoned that this approach would not require it to bear the cost of operating a nationwide network of infrastructure and services. Each account user pays \$20 a month and less than \$3 per transaction or permit. The first transaction on TradeNet was a shipping application submitted on January 1, 1989. By the end of that year TradeNet handled 45% of documentation for sea and air shipments in Singapore.

Overcoming obstacles

Early on, the main challenge was to convince users to switch to electronic trade declaration. Singapore adopted a phased approach to minimize the efforts involved in making the change. First it implemented electronic processing and approval of trade permit applications for noncontrolled and nondutiable goods, later extended to controlled and dutiable goods. In the initial phase the system was piloted on 50 users. Even after the system was extended, using it was voluntary for more than 2 years and did not become mandatory until 1991.

Singapore also launched a nationwide campaign to promote the system and smooth the transition to it. Even today, when the government rolls out major changes to the system, it deploys mass marketing and communication programs to raise awareness and prepare users.

While promoting the new electronic system, the government recognized the challenges facing some businesses. Some companies were more computerized, so adjustments and burdens imposed by the new system differed. The government provided training and assistance for operations. Singapore Customs conducted courses, and public terminals were installed for small companies. And to encourage companies to switch, manual processing fees were raised to S\$10 a document, while TradeNet users paid S\$6.⁵ Thanks to such initiatives, today TradeNet handles more than 30,000 declarations a day, processes 99% of permits in 10 minutes and receives all collections through interbank deductions.⁶

What's next?

Since 2007 Singapore has been pushing to extend aspects of TradeNet to commercial transactions in the trade community through TradeXchange. This system includes trade-finance transactions (for example, cargo insurance applications and supporting documents for factoring applications) and commercial documents (including commercial invoices and waybills). The government envisions achieving a more seamless flow of information along the supply chain. But as in other economies with similar initiatives—u-TradeHub in the Republic of Korea, the Digital Trade & Transportation Network in Hong Kong SAR, China-the system is yet to be embraced by the business world at large.

Singapore is an active member of the Association of Southeast Asian Nations (ASEAN), a regional body that has embraced the concept of single window systems and has an ambitious goal to establish an ASEAN-wide single window by 2015. Plans call for integrating members' national single windows so that a single submission of information suffices for all ASEAN members.

COLOMBIA

Colombia began developing its single window system for foreign trade—Ventanilla Unica de Comercio Exterior (VUCE) in Spanish—in the early 2000s.⁷ After years of financial crises and economic slowdowns, in 2002 the new administration made modernizing public agencies and services a high priority. As part of a wide-ranging e-government initiative, the Ministry of Commerce, Industry and Tourism introduced the single window for foreign trade with the support of the Ministry of Information and Communications Technologies.

The push for new technology in the public sector came at a time when Colombia was becoming increasingly integrated with global trade markets. Negotiations for a free trade agreement with the United States began in 2003 and went into force in 2012, while other accords were negotiated with the European Union, Israel, Japan, the Republic of Korea and Turkey, among many others. The public and private sectors agreed on the need to address the bureaucratic, uncoordinated, inefficient nature of significant parts of the public administration. The government also wanted better information systems.

Many ministries and public agencies involved in foreign trade were working in isolation, sharing little or no information on trade procedures despite requiring essentially the same information from users and each other. Depending on the type of good exported or imported, traders had to visit and complete similar procedures at the different agencies in charge of issuing permits and approvals-such as the Colombian Agricultural Institute, National Institute for the Surveillance of Drugs and Food and Ministry of Commerce, Industry and Tourism. This led to duplicated processes, inefficient controls and reduced transparency in public administrations. For traders it increased delays and transactions costs.

After consulting with stakeholders, reviewing the process and identifying bottlenecks, Colombia's government established an action plan and created a task force to lead efforts to harmonize requirements, procedures and documents among the entities involved in foreign trade. That led to the creation of the single window for foreign trade, which became operational in early 2005.

Features and implementation

The single window connects 21 public agencies involved in foreign trade—mostly ministries and health and safety entities and 3 private companies that provide e-signature certificates and legal information on registered traders. The single window links them with importers, exporters, customs agents and brokers through an online platform that allows users to request procedures, approvals, authorizations and other certifications needed to import and export goods. In addition, tax identification and business registration records are available to the agencies connected to the system.

The single window is being implemented in stages. The first involved the import module, which handled import registration requests and import licenses for certain products. By November 2006, after the module's gradual rollout, all such requests were made electronically. That same year the government introduced the export module for export authorizations. The third component, the single foreign trade form module, went online in 2008 and integrates registers of domestic producers and handles some export quota requests.

Existing laws and regulations offered the legal basis for using electronic signatures and payments, though implementation was not always easy. For example, some banks and companies were initially unprepared to conduct payments online.

In 2010 a fourth module of simultaneous inspection was launched. Key among its features is a system to facilitate exchange of information among control entities and anti-narcotics agencies so that inspections can be conducted simultaneously. The current scope is for containerized maritime exports.

From resistance to endorsement

At first, users and the officials in charge of processing requests resisted switching from the paper-based system. But their resistance eased thanks to the staged implementation of the modules, each featuring transition periods and training and outreach for all the parties involved. Officials also educated and trained users through conferences, workshops, official communications and e-learning software. Moreover, the private sector tested electronic procedures through the single window before they were fully operational, making evident the advantages of the system from an early stage.

The single window has provided benefits to entities involved in trade, increasing efficiency and cutting times and costs. According to government sources, the system streamlined 135 procedures and 35 forms needed for importing into 1 step for traders, eliminating the need to visit agencies, reducing reliance on messenger services and minimizing the use of hard copies. The average response time has dropped by about 5 days for requests made at territorial offices that require approval from an agency linked to the single window.8 In addition, it takes 30% less time to issue a license requested through the system.9

The system has enhanced the safety and integrity of trade transactions and generated more reliable data on foreign trade procedures and volumes for customs and other government agencies. There have also been gains for the entities linked to the single window for foreign trade. Besides better coordination and lower costs, the system has enabled agencies to expand their geographic reach and increase users. Updated equipment and electronic systems are helping agencies improve internal processes as well—a benefit not originally anticipated. The system has increased use of e-payment systems and e-signatures for procedures that go beyond foreign trade. According to an index that assesses e-government, Colombia ranks 43rd in the world, second only to Chile among Latin American and Caribbean economies.10

A work in progress

Despite all the improvements, Colombia's move toward a fully integrated single window system is still a work in progress, and challenges remain. The speeds at which the different entities linked to the single window have implemented electronic and streamlined procedures internally have varied. For example, the Colombian National Tax and Customs Authority (DIAN) is electronically linked to the single window but handles declarations for export and import through a separate system. Furthermore, though the single window allows traders in Colombia to conduct processes related to approvals and authorizations electronically, reliance on paper and manual procedures during importing and exporting persists, creating processing delays that slow the flow of trade transactions.

The government recognizes these constraints and is examining how to ensure that all agencies involved in trade reach the desired levels of efficiency. A 2012 decree established time limits for the agencies linked to the single window. Between 2012 and early 2013 that decree helped to cut response times for import registration requests at the Ministry of Commerce, Industry and Tourism by more than 95% (figure 8.2).

In addition, Colombia's single window system is being reengineered to optimize business processes. In addition to enhancing data management, the effort aims to standardize the information in line with international standards. As a result some functions of the single window were made inactive in late 2012 and will not become operational again until 2014.

The Colombian government is working to include new functionalities for the 4th module of simultaneous inspection systems for exports and to develop a similar system for imports. A risk management module for reviewing and approving import requests according to established criteria is planned for launch in 2014. Furthermore, a logistic module to link public and private users to facilitate the information exchange at ports and airports will be developed.

AZERBAIJAN

The government of Azerbaijan has long considered establishing a single window system a key step toward modernizing customs services and improving the trade environment. The desire for a single window has been further motivated by the need to simplify and expedite exchanges of information between the public and private sectors and to increase transparency in trade.¹¹ With these goals in mind, in 2008 the president of Azerbaijan made the State Customs Committee the lead authority for controlling goods and transportation crossing state borders.¹²

Choosing from global good practices

As a first step, the State Customs Committee analyzed the process for inspecting goods and transportation passing through border checkpoints. It also studied global good practices for implementing a single window and researched international norms and standards.

The government considered 3 types of common single windows. The first is based on the principle of a single authority, where customs authorities are responsible for exercising or coordinating all border control functions for other

FIGURE 8.2 Response times for import registration requests plummeted at Colombia's Ministry of Commerce, Industry and Tourism between 2012 and early 2013



Source: Colombia Ministry of Commerce, Industry and Tourism.

agencies. The Netherlands and Sweden use such a system. The second type is a single system, which collects standardized data from traders, then processes and distributes it to all agencies involved in international trade. The United States uses such a system. The third type is an automated system, where traders submit a single electronic declaration to relevant authorities for processing and approvals and these agencies send users electronic releases and approvals. Mauritius and Singapore use this type of single window.¹³

Azerbaijan chose to implement the single authority model, which involved transferring certain responsibilities from relevant agencies to the Customs Committee.

Implementation

Before the introduction of single window the same documents had to be submitted multiple times to various authorities operating at the border. Each authority (such as veterinary, phytosanitary and quarantine agencies) relied on their local databases, which were not connected electronically. Such lack of coordination hindered control and coordination at the border as well as caused delays for the traders.

To prepare for the transition to the single window, the Customs Committee established a commission to implement the new system. The government identified the main authorities to be integrated into the single window system as the Customs Committee, Ministry of Agriculture, Ministry of Health, Ministry of Internal Affairs, Ministry of Taxes, Ministry of Transport, Central Bank, State Road Police, State Committee on Standardization, Metrology and Patents, a state sea administration and a state nuclear and radiological agency under the Ministry of Emergency Situations. Among the challenges for the State Customs Committee was to prepare its staff to work with the new system. The government improved the staffing of local customs authorities and developed hardware and software for the system.14

Upon the single window implementation, the Customs Committee became responsible for controlling and checking all required permits and certificates for goods crossing the borders. While traders no longer interact directly with relevant agencies (veterinary, phytosanitary and quarantine agencies), these agencies still monitor the clearances performed by customs on their behalf. This approach has helped to eliminate duplication of control function at the border and has simplified document processing.

Introduction of the single window has also led to the development of a central database used by various government authorities. It gathers information on the types of goods and transportation crossing the border, the exchange of electronic certificates among relevant ministries, pre-arrival information for declared goods and pre-arrival notices for transportation crossing the border, reports on violations of customs rules, financial reports of traders and reports on savings in foreign currency.¹⁵

Azerbaijan's single window system is fully financed by the government. As a first step, an automated customs clearance system was implemented at inland border crossings on January 1, 2009 and became available to users free of charge. Implementation continued through 2011 in Baku and Sumgayit.¹⁶ In addition, an article on the single window was included in the new customs code that entered into force on January 1, 2012. It establishes that 29 customs checkpoints at the state border are to follow the single window principle—meaning that the single window covers all of the country's customs posts.¹⁷

Building on initial successes

The efforts to implement a single window were well received by the private sector, and even in its initial phases the single window system helped reduce waiting times for customs procedures at the border from 2 to 3 hours to 15 to 20 minutes.¹⁸

Most small and medium-size enterprises, however, still physically submit customs declarations and supporting documents for customs clearance. In May 2011 the president signed a decree requiring government agencies to introduce electronic services as a first priority.¹⁹ Plans are to mainstream electronic submission of all documents for customs clearance, introduce e-signatures and e-payments and integrate information systems of other state agencies such as the railway, airports and Caspian seaports by 2016.

LESSONS

Single window systems can benefit the entire trading community, public and private, by streamlining complex systems of

BOX 8.1 United Nations recommendations for establishing trade single window systems

The UN has identified key factors for successful implementation of single windows:

- Political will
- Strong lead agency
- Partnership between government and trade community
- Establishment of clear project boundaries and objectives
- User friendliness and accessibility
- Enabling legal environment
- International standards and recommendations
- Identification of possible obstacles
- Appropriate financial model for the system
- Communications, promotion and marketing

Source: UN/CEFACT 2005.

intertwined and duplicative data submission. The need to make trade more efficient is greater in a globalized economy, where fast and cheap delivery of goods is essential. Governments considering the implementation of such systems can look to other economies to learn what has worked well and what had to be overcome for a smooth transition to a new system.

Though the overarching principles and motivations for implementing single window systems are the same, the systems in Azerbaijan, Colombia and Singapore differ enormously. The maturity and level of integration of these systems vary, partly because of differences in when they started being implemented. As important, these economies have learned from their peers and developed systems adapted to the environment and level of development where they operate.

Still, Azerbaijan, Colombia and Singapore offer some common lessons. To successfully implement single window systems economies must do so through strong political will and commitment. Moreover, to sustain momentum for reform over many years and move things forward, it is crucial to have a lead agency as well as collaboration between government and the trade community (box 8.1).

A single window system is a longterm commitment

Singapore's single window system is more than 20 years old and still evolving. Yet there are many nonperforming single windows around the world. A single window is analogous to a complex piece of machinery with many moving parts: it only needs 1 faulty part to derail the entire system.²⁰ Perhaps some projects were too ambitious or expensive, lacked high-level government commitment or funding, or were poorly managed. As seen in Colombia, some governments take an incremental approach—adding functions and integrating more entities over time.

Overcoming behavioral hurdles requires persistence

The 3 economies studied show that moving from a paper-based to an electronic system requires behavioral changes among users in both government and the trading community. People used to writing information in a paper-based system must be trained to enter it on a computer, and may feel that it takes longer to do so. Moreover, the switch might require additional investments, such as computer purchases and internet connections. For developing economies adequate electricity supply might also be a large constraint. Thus the authority in charge of implementation must have the patience and persistence to ensure sufficient time, training and outreach.

Collaboration with the private sector is essential

The business community must be fully on board with the move to a single window system, and its needs properly addressed. Businesses must be involved from the design stage through implementation. Moreover, they should have opportunities to provide feedback. Colombia used satisfaction surveys to identify issues, and Singapore provided facilities for online inquiries to maintain open, positive relations between the government and users of its single window system.

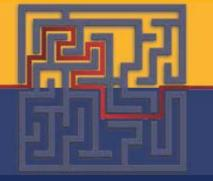
Legal basis must be established

Single window systems require changes to procedures in customs agencies and affect many other authorities. To ensure a smooth transition, a clear and comprehensive legal basis must be established for implementation of the new system.

NOTES

This case study was written by Mikiko Imai Ollison, Iryna Bilotserkivska and Robert Murillo.

- 1. UN/CEFACT 2005.
- Doing Business database, based on information from local experts. Eighteen have a single window system that links relevant government agencies electronically, 55 a system that does so partially.
- 3. UN/CEFACT 2005.
- This section is based on Koh Tat Tsen 2010; UNECE 2010; Crown Agents 2012, and input from Singapore Customs.
- 5. Neo and Long 1994.
- All fees, taxes and duties are computed automatically and deducted from the traders' bank accounts.
- This section is based on WTO 2011; Crown Agents 2012; Fuentes 2010; Rodriguez 2011; Ulloa Urritia and Constain 2012; UNECE 2009.
- 8. Ministerio de Comunicaciones, Republica de Colombia 2008.
- 9. World Bank Group 2013a.
- 10. UNDESA 2012.
- Customs Committee of the Republic of Azerbaijan. 2007. "Decree of the President of Azerbaijan #1925 from February 1, 2007 establishing a State program on development of customs system in the Republic of Azerbaijan during 2007-2011." Available at http://www.customs.gov.az/ru/abr11.html
- 12. Customs Committee of the Republic of Azerbaijan. 2008. "Decree of the President of Azerbaijan # 12 from November 11, 2008 on the implementation of the principle of single window when checking goods and methods of transportation crossing the borders of the Republic of Azerbaijan
- 13. Mirzoev 2009.
- 14. State Customs Committee of the Republic of Azerbaijan, 2013.
- 15. UNECE 2011.
- Ahundov, A. "Azerbaijan Customs Extends the Application of the Single Window Principal."Trend, September 12, 2011, http://www. trend.az/capital/business/1930232.html.
- 17. Customs Code of the Republic of Azerbaijan.
- State Customs Committee of the Republic of Azerbaijan. 2013. These efforts were recognized in the *Doing Business 2010* report.
- 19. Customs Committee of the Republic of Azerbaijan. 2011. "Decree of the President of the Republic of Azerbaijan # 429 from May 23, 2011 on some measures in the area of electronic services provided by the government."
- 20.UNESCWA 2011.



- Korea was a pioneer in using electronic features to streamline court processes, launching electronic case management in the mid-1980s.
- The electronic case filing system—which allows for electronic filing of civil, commercial, administrative and family-affairs cases and will soon integrate insolvency cases—began operating in 2010, and by June 2013 almost half of civil cases were e-filed.
- E-court solutions in Korea mainly encompass features to help judges, facilitate the filing of cases for litigants and inform the public about case outcomes.
- Savings from the implementation of e-court systems can be substantial and result from a reduction in the use of paper, the time spent in court, the need for storage space, as well as easier archiving of documents and a general streamlining of processes and services.

Improving court efficiency: the Republic of Korea's e-court experience

Fair, speedy trials are essential for small enterprises embroiled in disputes. If business disputes take months or even years for courts to resolve, small firms might not have the financial strength to stay in business that long, regardless of trial outcomes.¹ In such cases justice delayed is justice denied. Though small and medium-size enterprises usually try to avoid going to trial, effective contract enforcement systems matter for them.² Efficient courts and enforcement reduce informality, improve access to credit and increase trade.³

E-government has been adopted by policy makers around the world to increase efficiency. Korea ranks first in the world on the E-Government Readiness Index, a composite measure of the capacity and willingness of economies to use e-government for development.⁴

An e-court is a suite of services that entails minimum use of paper from the moment a case is filed until its disposal. With e-courts, information is captured and passed on digitally, data exchange is not fragmented and case histories are complete and ready on demand, case management is automated, correspondence is exchanged electronically, fee payments are dealt with through dedicated websites and forms that simplify and streamline court proceedings are available to court users online. In Seoul attorneys and litigants can file lawsuits electronically. Lawsuits are automatically registered through the electronic case filing system, and then assigned to a judge who can access the corresponding files, organize and schedule cases and start processing claims.

THE COMPUTERIZATION OF KOREAN COURTS

For Korea efforts to achieve well-functioning e-courts started in the late 1970s, when visionary judges sought to create an orderly database of cases flowing through courts. After a group of judges started recording some cases on floppy disks, in 1979 the judiciary contacted the Korea Institute of Science and Technology to study the feasibility of electronic judicial proceedings. Convinced of the benefits of using information technology in courts, judges started creating more advanced databases and developing case management software.

Before word processing software was introduced in the early 1980s, Korean judges faced challenges such as writing judgments by hand and otherwise dealing with a paper-based system. Though some judges lacked basic information technology skills, Korea decided to start streamlining court processes through computerization. Efficient processes, increased transparency and better accessibility sought to increase public trust in the judiciary.

In 1986 the case management system was launched. This platform enabled internal court users such as clerks and judges to search all civil cases in the database. It was not easy to convince court users to change how they worked. But the new system had the potential to help judges deal with their caseloads more efficiently. Korea invested considerable resources in making the system as efficient and user friendly as possible. A master plan for creating e-courts was then conceived and the case management system expanded and shifted from a client and server system (a centralized server accessible only in specific locations) to a web-based system (accessible through a web browser), allowing external users to search the database of cases. In addition, electronic signatures and digital certificates (for safety) were added to the system and—thanks to a nationwide information network—immediate national data on court activities became available, allowing for better resource allocation in courts.

E-filing of cases ensures better recording and faster processing. In 2010 Korea launched the electronic case filing system, which enables electronic submission, registration, service notification and access to court documents. To implement this system, Korea had to modernize its information technology infrastructure and amend laws and regulations to shift to paperless approaches. The system allows for e-filing of civil, commercial, administrative and family-affairs cases, and will soon integrate insolvency cases. It enables some judges to adjudicate up to 3,000 cases a year, manage up to 400 a month and hear up to 100 pleas a month.⁵

CHALLENGES WHEN TRANSITIONING TO E-COURTS

The popularity of a new system depends on its user friendliness, and it is sometimes difficult to anticipate the needs of users at the design stage—in this case, if technicians are not familiar with legal proceedings or if judges are not well-versed in information technology. According to a Korean judge, "The users are the heart of any judicial [information technology] system; to develop any such system efficiently you must know what the people want, what they need."6 In other words, a stepby-step approach should gradually implement the desired system. Korea did not go paperless immediately; it started with paper-on-demand to allow users to adapt and then moved to a paperless system.

Despite the system's sophistication, Korea has a long way to go in changing the mindset of lawyers and court users. Among Korea's 50 million inhabitants are about 12,500 lawyers, 40% of whom are registered with the system—but only 20%, or approximately 2,500 attorneys use it regularly. In 2012 lawyers filed just over a third of the nearly 1 million cases electronically. Every month more attorneys are using the new system, attracted by its convenience, including:

- 24/7 access to registries and court documents.
- Easier, faster access to information that no longer requires a trip to court.
- Increased transparency because litigants can also access the system.
- Document security, guaranteed by a high-tech information technology system.

Convincing users to transition to e-filing requires training and adjustment on both sides of the electronic platform. It might also require financial incentives. For example, Korea recently cut court fees by 10% for lawyers who use e-filing. An electronic docket viewer that allows lawyers to manage multiple lawsuits in different jurisdictions was also implemented.

Another challenge was to secure funding to maintain and enhance the system. Korea invested about \$20 million in developing the e-court system, and about as much will be needed to integrate new features by 2015. Maintenance fees and data preservation cost about \$30 million a year. In 2012, of the \$1.8 billion budget for the Korean judiciary, \$180 million went to information and communication technology.

The return on investment from computerizing the judiciary cannot be quantified in a single way. Research on courts in the U.S. state of New York found that reducing the need to travel to a courthouse and eliminating the requirement to serve the opposing party could save \$75-95 for each document.⁷ Given the number of cases e-filed per year, the savings are significant. E-courts can also help level the playing field between small and large law firms, especially because small firms have fewer staff and benefit more from not having to visit courthouses.⁸

FUNCTIONS OF THE E-COURT SYSTEM

Approaches to e-courts vary by economy depending on the priorities of the judiciary. The tools available to court users in Korea have regularly expanded (table 9.1). The system now mainly encompasses features dedicated to help judges (case management system and judge support system), facilitate the filing of cases for litigants (e-filing) and inform the public (publication of cases).

In the two months after the launch of the e-filing system for civil cases approximately 5% were filed electronically. This

TABLE 9.1 Korea's courts have a range of features and support systems

Case Management System	E-courts System	
 Docket System Case Allocation System Case Filing System Calendaring System Service System Payment System Deposit System Case Files Archiving Common Service System 	ECF	E-Courtroom
	Electronic Money Claim	 Standard E-Courtroom
	Electronic Entrusting	Audio Video
	Electronic Property Inquiry	Recording, Video- Conferencing
Judge Support System	Public Informa	ation Service
 Case Workflow System Groupware Decision Support System Law Search 	 Court Homepage Case Information Certificate Issuance Law Search Self Help Center 	
Information Exchange		

Note: ECF means Electronic Case Filing.

Source: Presentation from the Supreme Court of the Republic of Korea.

number almost decupled in 18 months (figure 9.1). In fact, two years later, in June 2013, that share had soared to more than 45%.

To further streamline procedures, a system facilitates payment of all submission fees electronically using credit card or wire transfers at the time of filing. In addition, users are notified by e-mail or text message of any submission of additional documents by the opposing party. And after the case allocation system assigns cases, the designated judge and the attorneys can view all their cases online, including PDFs of all documents filed in a given lawsuit.

Online help centers featuring frequently asked questions and tools for pro se litigants were also created to allow the public to get fast answers on questions about the Supreme Court and its processes.⁹ One of the most important components of these help centers is the self-represented litigation homepage, which provides information and templates needed to file a case and respond to claims of counterparties without the help of a certified lawyer.

For judges, the support system includes four main features:

- The case management system, which allows judges to organize their work based on the status of procedures and to separately manage cases for which special measures are needed.
- "My case history," which allows judges to track cases they have disposed and the final determination of the cases.
- A scheduling system to organize cases by day, week or month that is integrated with the court registry.
- A writing support system with features such as automatic document formatting, multiple judgment editing in small cases and collaborative decision writing in panel cases. This system automatically creates a draft of the final judgment after the relevant case and desired template have been selected. Once completed, judges enter a digital signature and register the decision in a searchable database of judgments.





Note: Refers to first instance cases.

Source: Supreme Court of the Republic of Korea database.

BENEFITS OF E-COURTS

Research in the United States has found that more than 80% of judges consider e-filing superior to paper-based filing.¹⁰ E-courts make claim processing faster, more reliable and convenient, minimize courthouse visits and reduce record storage and reproduction costs.

Cost and space savings

The implementation of Korea's e-court system resulted in savings of \$221 per e-filing.¹¹ These savings result from a reduction in the use of paper, the time spent in court, cheaper service of process, lower transportation costs, easier archiving of documents, and easier payment of fees.

In terms of space savings, in 2008 in Chicago, Illinois a paper document filing took up to 5 days for a circuit court clerk to process, whereas e-filing took just 4 seconds.¹² And given that courthouses are expensive storage spaces, eliminating several miles of archives can save a lot of money. A courthouse can cost \$300 or more per square foot to construct, and maintenance can be expensive too.¹³ In the United States it costs \$360,000 to build and \$18,000 a year to heat, cool and maintain a 20 by 60 foot file room assuming a low maintenance cost of 5%. By comparison, a 150 gigabyte hard drive costs less than \$100 and has storage capacity equivalent to 70 filing cabinets. That many filing cabinets, with the floor space required, cost \$22,000.¹⁴ The U.S. National Center for State Courts offers tools to estimate savings from e-courts.¹⁵

Security

Computerized court systems also make archives more secure. Risks such as document loss, files being stolen and archive destruction can be significantly reduced or eliminated. E-filing minimizes the costs of these risks, especially because paper documents can be misfiled or stolen. Though it is possible to recreate court files from litigant copies, this approach is inefficient.

Electronic storage reduces these risks. For instance, an e-filing system can improve file security and confidentiality by making it easier to restrict access to case files or documents sealed by court order. In addition, electronic files can be encrypted, providing additional security.¹⁶

Transparency

E-courts can also enhance transparency. By making judicial decisions more transparent, more trade and investment is likely, fostering economic growth.¹⁷ Publishing the cases rendered in a jurisdiction allows attorneys and court users to better understand case law and increases legal predictability. Making decisions available to the public online also helps make judges more accountable because anyone can comment on and assess the quality of decisions. In the United States case information, including docket sheets and filed documents, are provided online for viewing and downloading by attorneys and the public at any time from locations other than the courthouse.

In some countries e-filing systems can also fight corruption. If formal procedures are streamlined and attorneys are no longer required to file claims in person, there is less traffic in courthouses—reducing opportunities for bribery.¹⁸

Access to justice

E-court services significantly extend the availability of justice, as with a 24/7 system for filing, registration and auctions.¹⁹ Moreover, providing remote access to judges makes the system convenient and efficient. Most systems employ extensive security to mitigate tampering with the integrity of files. Singapore's system, in addition to providing full remote access to judges, has a "pack and go" feature that allows court files to be transferred to CD-ROMs or USB memory devices for offline use.

E-courts can also aid cases where geographic distance makes it difficult for parties to attend, making videoconferencing a pragmatic solution. While some trials last only about 30 minutes, advocates often must spend a lot of time traveling. Thus videoconferencing saves time and money. In the United States, it was estimated that about \$900 could be saved per trial by not having to pay for transport fares, accommodations and related allowances. In other economies poor infrastructure makes it difficult to travel between cities, justifying an investment in such information technology.

SHARING GOOD PRACTICES THROUGH PEER LEARNING

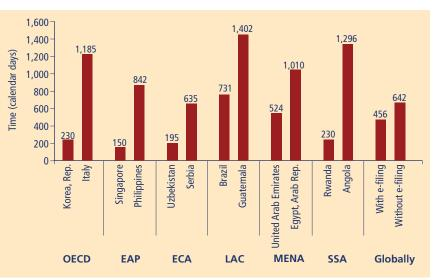
According to *Doing Business*, in Seoul resolving a standard contract enforcement dispute takes 230 days, 33 procedures and costs 10% of the claim—making Korea the runner-up in *Doing Business's* ease of enforcing contracts ranking. By contrast, it takes 400 days, 36 procedures and 29% of the value of the claim in Vietnam; 842 days, 37 procedures and 26% of the value of the claim in the Philippines and 622 days, 38 procedures and 35% of the value of the claim globally. Contract enforcement is faster in economies with e-filing (figure 9.2).

Concerns about budget and technology limitations are among the most common reasons for not implementing e-court features.²⁰ That should not prevent less developed economies from looking into e-courts. E-courts can be implemented with donor assistance, and reforms can be inspired by peer learning from leading economies.

Malaysia, with an income per capita half that of Korea's, has been implementing an ambitious upgrade of the computerization of its courts. In late 2008, with the appointment of a new chief justice, Malaysia initiated reforms targeting judicial delays and court backlogs that included two information technology contracts totaling \$43 million. The program introduced court recording and transcription equipment and launched an e-filing system and electronic case management system that automated manual processes, provided courts with registries of case filings and events and introduced modules to handle e-filing, schedule hearings and the like. The new equipment is expected to expedite hearings and reduce back office processing.²¹

Rwanda and Tanzania, two countries with income per capita below \$1,000, have also started computerizing their courts. Tanzania's project received funds from several donors and provided the judiciary with modern information technology-including computers and digital court recording equipment—and training for judges and staff. Computerization has had many benefits, such as improving the quality of research by judges.²² Rwanda's Strategic Plan of the Supreme Court has recruited new court officers well trained in the use of information technology. Thanks to donor funds, the country now has an e-filing system, electronic records management system and legal information portal.23 According to data collected for Doing Business 2014, Rwanda and Tanzania are top performers in Sub-Saharan Africa in the ease of enforcing contracts ranking.







Source: Doing Business database.

Through its involvement in the Asia-Pacific Economic Cooperation forum, Korea has helped improve the region's business regulations.²⁴ Korea, named a "champion" in judicial reform by APEC, has invested significant resources to help countries such as Indonesia, Peru, the Philippines and Thailand improve contract enforcement. A Korean delegation visited partner economies in 2011 to review systems and procedures for enforcing contracts and proposed reforms based on its experience in expediting court proceedings. In addition, peer-learning events were held to focus on improving such systems. Together these events attracted more than 200 participants, including judges, attorneys, professors and government officials. In addition, in 2011 the Korean government brought together legal experts and high-level policy makers to discuss the future of those economies' systems for enforcing contracts.

LESSONS

Experiences with e-courts in Korea and elsewhere show that:

- The system must be user friendly and adapt in response to comments from users; a thorough needs analysis is required.
- The information technology budget

should take into account costs of data preservation and system maintenance.

- Users should receive adequate training.
- Cases covering various subject matter should be integrated.
- Systems in other economies can offer useful guidance.

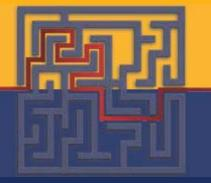
NOTES

This case study was written by Julien Vilquin and Erica Bosio.

- 1. Kingston 2000; *Doing Business 2012*, enforcing contracts chapter.
- Kingston (2000) found that only about 20% of the responding small and medium-size enterprises using courts to defend their patents actually went to trial.
- Dabla-Norris and Inchauste Comboni 2008; Safavian and Sharma (2007), in a study on Eastern Europe, found that in economies with slower courts, firms tend to have less bank financing for new investments. Duval and Utoktham (2009) found that simplifying contract enforcement procedures increases bilateral trade.
- 4. UNDESA 2012.
- Interview with Korean Judge Hoshin Won, who has been active in promoting e-courts.
 Ibid
- 6. IDIO
- 7. Pfau 2011. A conservative estimate for New York, with \$40 in savings for each

document and 4 million cases filed electronically each year, would save the private sector and government hundreds of millions of dollars a year.

- 8. Pfau 2011.
- Pro se legal representation means advocating on one's behalf rather than being represented by a lawyer.
- The National Judicial College, Judicial Survey: Electronic Filing in U.S. State Trial Courts.
- This amount is the result of calculations provided to the *Doing Business* team by the Supreme Court of Korea.
- Chicago Bar Association Task Force on Green Courts Initiative for the Circuit Court of Green County 2008.
- 13. Ibid.
- 14. McMillan, Pettijohn and Berg 2012.
- National Center for State Courts 2013. http://www.ncsc.org/informationand-resources/budget-resource-center/ calculators.aspx.
- 16. McMillan 2010.
- 17. Hayo and Voigt 2008.
- 18. Djankov, La Porta and others 2003.
- 19. Horowitz and Zorza 2006; Mapp 2008.
- The National Judicial College, Judicial Survey: Electronic Filing in U.S. State Trial Courts.
- 21. World Bank 2011a.
- 22. Ramadhani 2010.
- 23. International Records Management Trust 2011.
- 24. See the case study on APEC economies in World Bank Group (2012).



- Starting a business is easiest in New Zealand, where it takes 1 procedure, half a day, less than 1% of income per capita and no paid-in minimum capital.
- Doing Business recorded 51 reforms making it easier to start a business worldwide between June 2012 and June 2013 and 244 over the past 5 years.
- Greece made the biggest improvement in the ease of starting a business in the past year.
- Guinea-Bissau and Côte d'Ivoire are among the economies making the greatest progress toward the frontier in regulatory practice in starting a business since 2009.
- Most economies improving business start-up processes over the past 5 years focused on simplifying company registration.
- Among regions, Sub-Saharan Africa has improved business start-up processes the most since 2009.

For more information on good practices and research related to starting a business, visit http://www .doingbusiness.org/data/exploretopics/ starting-a-business. For more on the methodology, see the section on starting a business in the data notes.

Starting a business/

Starting a business is an act of faith. Many entrepreneurs invest and risk their personal savings in business plans they believe in. Starting a new business involves multiple unavoidable obstacles, but excessive bureaucracy should not be one of them—because entrepreneurship matters for economies' economic performance. In fact, there is a positive relationship between entrepreneurship, growth and job creation.¹ In 2007 young start-ups accounted for nearly 8 million of the 12 million new jobs created in the U.S. economy.²

Doing Business data measure the number of procedures, time, cost and paid-in minimum capital required for small and medium-size limited liability companies to formally operate. To make the data comparable across 189 economies, *Doing Business* uses a standardized business that is 100% domestically owned, has start-up capital equivalent to 10 times income per capita, engages in general industrial or commercial activities and employs between 10 and 50 people within the first month of operations.

Doing Business measures the main stages of starting a business: preregistration, registration and postregistration. Preregistration may involve checking the availability of the proposed company name, having a notary draft and notarize statutes and depositing minimum capital in a bank account. Registration includes procedures under the mandate of the commercial registry. Postregistration includes registering with tax authorities, obtaining a business license, buying and legalizing company books and obtaining a company seal. Although registration includes on average a low number of procedures, it is often the most costly part of starting a business. On the other hand,

preregistration—nonexistent in economies following good practices—is generally the least time-consuming process measured by *Doing Business* (figure 10.1).

Starting a business is the *Doing Business* indicator set that has consistently had the most reforms each year, and economies have enjoyed the benefits of these reforms. Reforms making it easier to start a formal business are associated with increases in the number of newly registered firms and sustained gains in economic performance-including improvements in employment and productivity.³ In the Philippines start-up simplification in the municipality of San Jose de Buenavista reduced the number of procedures, time and cost to obtain business. permits. These changes increased the number of registered businesses, generating revenue for the local government.⁴ Portugal's introduction of one-stop shops raised the number of registered enterprises by about 17% and created 7 new jobs a month for every 100,000 inhabitants.⁵ Peru's simplification of obtaining a start-up business license nearly quintupled business registrations between the year before and the year after, when 8,517 new firms were registered.⁶ Simplified business registration in Mexico increased the number of registered firms by 5% and employment by 2.2%.7 Informal business owners, particularly those with an entrepreneurial drive, were 14.3% more inclined to formally register their businesses.8

WHO REFORMED IN STARTING A BUSINESS IN 2012/13?

In 2012/13, 51 economies made it easier to start a business (table 10.1). Another 13 made it more difficult, mostly by

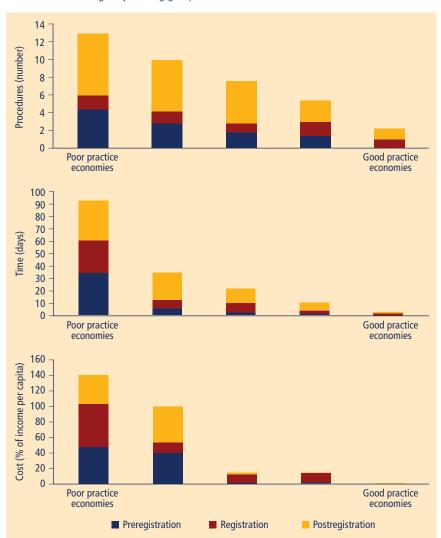


FIGURE 10.1 Postregistration procedures can be costly and time-consuming Averages by ranking group

Note: Poor practice economies are the 5 lowest-ranked economies on the ease of starting a business. The second column represents the 5 economies ranked from 140 to 144 on the ease of starting a business. The third column represents the 5 economies ranked from 93 to 97. The fourth column represents the 5 economies ranked from 45 to 49. Good practice economies are the 5 top-ranked economies. *Source: Doing Business* database.

increasing start-up costs and minimum capital requirements. Among those making it easier, several created online onestop shops allowing entrepreneurs to register with different agencies through a single website.

For example, Côte d'Ivoire created a one-stop shop for firm creation and replaced the requirement to obtain a copy of founders' criminal records with a sworn declaration at the time of company registration. Other economies, including Costa Rica and Portugal, simplified postregistration procedures. In Poland entrepreneurs no longer have to register new companies at the National Labor Inspectorate and National Sanitary Inspectorate. Globally, Greek entrepreneurs experienced the biggest improvement in the ease of starting a business in the past year. In 2012 the Greek government introduced a simpler type of limited liability company, called a private company, that is cheaper to incorporate (figure 10.2). A year later Greece abolished the minimum capital requirement.

WHAT HAVE WE LEARNED FROM 5 YEARS OF DATA?

Over the past 5 years Doing Business recorded 244 business registration reforms in 135 economies. All regions have actively reformed in the area of starting a business. Globally since 2009 the average time to start a business has fallen by about 13 days. By region, Sub-Saharan Africa has shown the most improvement, with the average time to start a business falling from 55 days to 30 (figure 10.3). Still, relative to other regions, the time to start a business in Sub-Saharan Africa remains high, leaving ample room for further improvement. OECD high-income and European and Central Asian economies remain the front runners on the ease of starting a business.

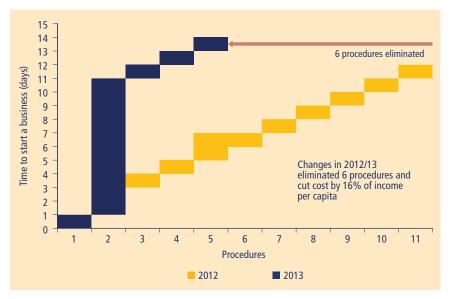
Economies sustaining reform efforts over time have considerably revamped their start-up processes, substantially improving their rankings on the ease of starting a business. Chile, for instance, has been an active reformer over the past 5 years. In 2010 it introduced an online system for company registration. In 2011 a new law required local governments to provide temporary or permanent working licenses to companies immediately upon request.9 That same year the Internal Revenue Service began authorizing electronic invoicing for companies that had obtained revenue identification numbers and initiated business activities-enabling entrepreneurs to legally operate immediately after formalizing their companies. Finally, in 2013 Chile introduced a law allowing entrepreneurs to register certain types of legal entities online and free of charge.¹⁰ As a result of these improvements, the time to register a business in Santiago fell from 27 days in 2009 to 5.5 in 2013.

Armenia also has been continuously reforming its business incorporation regulations in recent years. Armenia established a one-stop shop in 2010, allowing electronic registration and merging procedures for reserving a business name, registering a business and issuing a tax identification number. In 2013 Armenia eliminated company registration fees. Azerbaijan, Bulgaria, Colombia, Côte d'Ivoire, Jordan, Lithuania, the former Yu-

TABLE 10.1 Who made starting a business easier in 2012/13—and what did they do?			
Feature	Economies	Some highlights	
Simplified preregistration and registration formalities (publication, notarization, inspection and other requirements)	Afghanistan; Armenia; Azerbaijan; Belarus; Bhutan; Republic of Congo; Gabon; Greece; Hong Kong SAR, China; Israel; Italy; Jamaica; Kazakhstan; Liberia; Lithuania; Malaysia; Moldova; Mongolia; Morocco; Nepal; Nicaragua; Niger; Romania; Russian Federation; Rwanda; Suriname; Swaziland; Trinidad and Tobago; Ukraine; Zambia	Hong Kong SAR, China abolished the capital duty levied on local companies. Morocco cut registration fees from 3,129 Moroccan dirhams to 1,700—about 6% of income per capita. Suriname adopted a new civil code, shortening the time to obtain a declaration of no objection and approval of the president from 500 days to 14.	
Abolished or reduced minimum capital requirement	Cape Verde; Croatia; Djibouti; Greece; Kyrgyz Republic; Lithuania; Netherlands; Poland; West Bank and Gaza	Croatia, Greece and Lithuania introduced a new corporate form with no minimum capital requirement. The Netherlands eliminated the minimum capital requirement for limited liability companies.	
Created or improved one-stop shop	Benin; Burundi; Costa Rica; Côte d'Ivoire; Guatemala; Guinea; Kosovo; Togo	Guatemala launched an electronic platform that allows new companies to register with the commercial registrar, tax authority, social security institute and Ministry of Labor through a single online form.	
Cut or simplified postregistration procedures (tax registration, social security registration, licensing)	Afghanistan; Costa Rica; Kosovo; Panama; Poland; Portugal	Costa Rica eliminated the requirement to legalize accounting books and simplified legalization of corporate books. Panama eliminated the requirement to visit municipalities to obtain municipal taxpayer numbers.	
Introduced or improved online procedures	Azerbaijan; Chile; Nepal; Panama	Chile introduced an online facility for business registration, allowing entrepreneurs to register certain types of legal entities online for free. Nepal introduced electronic filing of documents, reducing registration time from 15 days to 7.	
Source: Doing Rusiness database			

Source: Doing Business database.

FIGURE 10.2 Greece made starting a business easier in 2012/13 by introducing a simpler type of limited liability company and abolishing the minimum capital requirement



Source: Doing Business database.

goslav Republic of Macedonia, Moldova, Mozambigue, Peru, Portugal, the Slovak Republic and Ukraine are among other economies that have steadily improved business incorporation regulations. Common features of the most recent reforms

included making notarization of incorporation documents optional, introducing online features for company registration and creating and improving one-stop shops.

Since 2009 Guinea-Bissau and Côte d'Ivoire have been among the economies making the fastest advances toward the frontier in regulatory practice for starting a business (figure 10.4). In addition to previous reforms, in 2012 Côte d'Ivoire launched a one-stop shop for business incorporation, allowing entrepreneurs to register with the commercial registrar, tax authority and social security institute at the same time instead of visiting them separately.

Similarly, Guinea-Bissau created a onestop shop for business creation in 2011. Launched on May 15, the Centro de Formalização de Empresas led to a significant reduction in the procedures, time and cost to register a business. Guinea-Bissau also eliminated the requirement to obtain a business license for low-risk activities. Instead, a simple declaration of commercial activities is required to be submitted at the one-stop shop. In addition, the requirement for a copy of the founders' criminal records was replaced by one for a sworn declaration, and the cost for the publication of the notice of incorporation was reduced.

Since 2009 the time and cost of starting a business has dropped worldwide. Simplifying registration has been the most

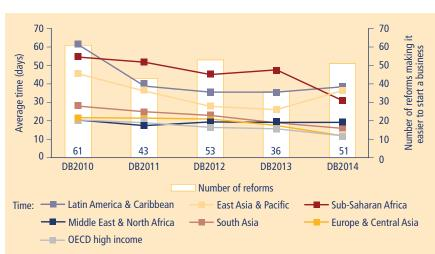


FIGURE 10.3 Sub-Saharan Africa has shown the greatest improvement in the time to start a business

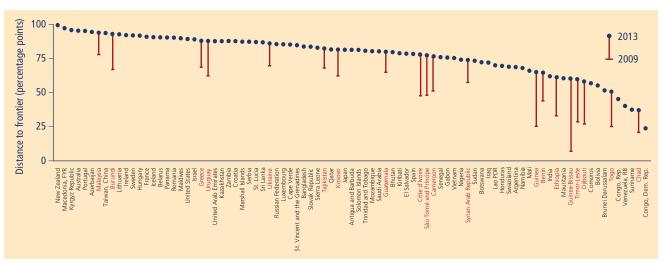
Note: To ensure accurate comparisons, the figure shows data for the same 183 economies for all years, from DB2010 (2009) to DB2014 (2013). The economies added to the *Doing Business* sample after 2009 and so excluded here are Barbados, Libya, Malta, Myanmar, San Marino and South Sudan. This figure uses regional classifications for 2013. *Source: Doing Business* database.

common feature of start-up reforms. Online services ranging from company name searches to business registration have lowered the time and cost of starting a business worldwide. Economies with the fastest business registration systems all offer at least some electronic services. More than 20 low- and lower-middleincome economies offer electronic services. In Liberia company name reservation and business registration can be completed online in 1.5 days. In addition, Liberian entrepreneurs can track their application status online. In Rwanda the number of companies using the online business registration system has been steadily increasing since its creation in 2009. In India the director of a company can obtain an identification number online.

Over the past 5 years economies from all regions either lowered or eliminated registration costs. Benin and South Africa considerably reduced notary fees, while Spain exempted small and medium-size enterprises from the burdensome Asset Transfer and Legal Documented Acts Tax. Other economies simplified or eliminated preregistration requirements such as having company documents notarized and obtaining approvals from different agencies.

The past 5 years saw other changes as well. Lesotho, Mongolia and Uruguay simplified start-up processes by eliminating notarization requirements and introducing standardized articles of association. Bhutan and Romania simplified the process for obtaining a security clearance certificate. The Dominican Republic, Peru and the Philippines eliminated





Note: The distance to frontier scores shown in the figure indicate how far each economy is from the best performance achieved by any economy on the starting a business indicators since DB2004 (2003). The scores are normalized to range between 0 and 100, with 100 representing the frontier. The data refer to the 183 economies included in DB2010 (though for practical reasons the figure does not show all 183). Barbados, Libya, Malta, Myanmar, San Marino and South Sudan were added in subsequent years. The vertical bars show the improvement in the 20 economies advancing the most toward the frontier in starting a business between 2009 and 2013. *Source: Doing Business* database.

the requirement to obtain a document confirming payment of share capital in a bank. Ukraine eliminated the requirement to obtain approval for a corporate seal, and Suriname significantly reduced the time to obtain the president's approval for company incorporation. Ninety-six economies have at least some type of one-stop shop for business registration, including 35 that established or improved theirs in the past 5 years. Ninety-nine economies require no paid-in minimum capital, and many others have lowered the requirement.¹¹

NOTES

This topic note was written by Valentina Saltane, Paula García Serna, Baria Nabil Daye and Fernanda Maretto de Barros.

- 1. Fritsch and Noseleit 2013.
- 2. Stangler and Litan 2009.
- 3. Motta, Oviedo and Santini 2010; Klapper and Love 2011.
- 4. Gumasing 2013.
- Branstetter and others 2013. The study notes that the increase in the number of business registrations as a result of start-up reforms was largely due to the entry of marginal firms.
- 6. Mullainathan and Schnabl 2010.
- 7. Bruhn 2011.
- 8. Bruhn 2013.
- 9. Law No. 20.494.
- 10. Law No. 20.659.
- For more information on minimum capital reforms, see the case study on minimum capital requirements.

Dealing with construction permits

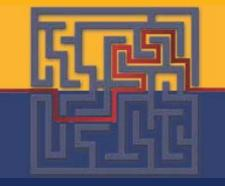
Sound regulation of construction helps protect the public from faulty building practices. Besides enhancing public safety, well-functioning building permitting and inspection systems can also strengthen property rights and contribute to the process of capital formation.¹ But if procedures are too complicated or costly, builders tend to proceed without a permit.² By some estimates 60-80% of building projects in developing economies are undertaken without the proper permits and approvals.³ And because the construction permitting process generally involves licensing requirements from several different agencies, those using the process are exposed to different bureaucracies, which creates opportunities for rent seeking.

One way to adopt sound regulation is by implementing risk-based inspection systems. Such systems can help ensure a safe, well-functioning approach that does not impose overly burdensome requirements on less complex buildings. Economies at all income levels are implementing these systems to account for the varying risk levels of different buildings.⁴ In fact, there has been growing awareness in the construction industry about the advantages of a system in which less risky structures are subject to fewer inspections than more complicated ones, which might need more inspections at various stages of construction.

The United Kingdom started modifying its building control system in 2007 to add a risk-based component. The goal was to develop a risk assessment tool for building inspectors and move from strict public enforcement toward a combination of public and private practices. In 2009 the Department for Communities and Local Government partnered with the private sector to develop a risk assessment tool.⁵ High-risk projects such as hotels and movie theaters would have at least as many inspections as low-risk projects at key stages of construction—and in most cases would require additional inspections to comply with safety regulations. The use of risk assessment has improved the inspection system. Since 2008 it has eliminated 8 procedures and 49 days from the process of obtaining a construction permit and connecting to utilities, as measured by *Doing Business*.⁶

Introducing a risk-based inspection system is not the only route to sound regulation. Economies continually working to improve their building regulatory systems have also reformed in many other areas. Some are taking advantage of increasingly sophisticated technological systems that enhance not only the efficiency of the construction permitting process but also its transparency. And some are adopting performance-based building codes that focus more on outcomes and on demonstrating compliance with performance requirements.⁷ Beyond these elements, qualification requirements for inspectors, liability regimes for faulty construction, conflict resolution systems, information technology and other factors can all help strengthen building regulatory systems.

To measure the ease of dealing with construction permits, *Doing Business* records the procedures, time and cost required for a small or medium-size business to obtain the approvals needed to build a simple commercial warehouse and connect it to water, sewerage and a fixed telephone line. That includes all the inspections and certificates needed before, during and after construction of the warehouse. To make the data comparable across 189 economies, it is assumed that the warehouse is in the periurban area of



- Dealing with construction permits is easiest in Hong Kong SAR, China, where it takes 6 procedures and 71 days and costs 15.4% of income per capita to comply with requirements for building a storage warehouse and connecting it to water, sewerage and a fixed telephone line.
- Doing Business recorded 24 reforms
- making it easier to deal with construction permits worldwide between June 2012 and June 2013 and 109 over the past 5 years.
- Ukraine made the biggest improvement in the ease of dealing with construction permits in the past year.
- Ukraine has also made the fastest progress toward the frontier in regulatory practice in construction permitting since 2009.
- Among regions, Europe and Central Asia has made the biggest improvements in the ease of dealing with construction permits since 2009.
- Streamlining processes and implementing risk-based approval systems were among the most common features of construction permitting reforms in the past 5 years.

For more information on good practices and research related to dealing with construction permits, visit http://www .doingbusiness.org/data/exploretopics/ dealing-with-construction-permits. For more on the methodology, see the section on dealing with construction permits in the data notes. the largest business city, is not in a special economic or industrial zone and will be used for general storage.

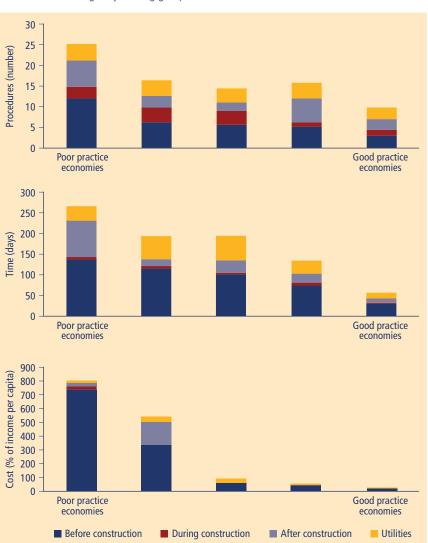
While *Doing Business* identifies burdensome practices in many economies, other hurdles are not captured by the data. For example, *Doing Business* does not address the extent to which the necessary permits may include provisional or conditional permits—which in some economies can be used as a mechanism for the authorities to impose further conditions or extract further payments once construction is under way or completed.

In economies where it is easy to obtain construction permits, many preconstruction procedures-such as clearances and approvals-are streamlined, often through a one-stop shop. Alternatively, preliminary clearances are not required and construction companies can apply for building permits when submitting the required blueprints. The average time to complete preconstruction procedures in the 5 top-ranked economies is just 30 days, compared with 137 in the 5 lowest-ranked economies (figure 11.1). Economies that make it difficult to obtain construction permits require several layers of clearances that must be obtained separately from different agencies. They often also require many more inspections. Economies ranking in the middle of the distribution require an average of 3 inspections during construction, while those ranking in the top 5 require only 1.

WHO REFORMED IN DEALING WITH CONSTRUCTION PERMITS IN 2012/13?

Between June 2012 and June 2013 *Doing Business* recorded 24 reforms making it easier to deal with construction permits and 2 making it more difficult (table 11.1). Europe and Central Asia had the most reforms making it easier, with 8. Sub-Saharan Africa had 7 making it easier but 1 making it more difficult. East Asia and the Pacific had 3 making it easier, Latin America and the Caribbean and OECD high-income economies each had 2, and South Asia and the Middle East and North Africa each had 1. OECD highincome economies also had 1 making the process more difficult.





Note: Poor practice economies are the 5 lowest-ranked economies on the ease of dealing with construction permits, excluding "no practice" economies. The second column represents the 5 economies ranked from 140 to 144 on the ease of dealing with construction permits. The third column represents the 5 economies ranked from 93 to 97. The fourth column represents the economies ranked from 45 to 49. Good practice economies are the 5 topranked economies. The "before construction" stage involves all procedures that must be completed before the start of construction, such as obtaining approvals of construction drawings and obtaining building permits. The "during construction" stage involves all procedures that occur during construction, such as on-site inspections by relevant agencies. The "after construction" stage involves all procedures that must be completed after construction for the warehouse to become operational, such as obtaining an occupancy permit and registering the warehouse. The "utilities" stage involves all procedures required to connect the warehouse to water, sewerage and a fixed telephone line, such as an on-site inspection from the relevant water authority. *Source: Doing Business* database.

In the past year Ukraine made the biggest improvement in the ease of dealing with construction permits (figure 11.2). In mid-2012 the government adopted a riskbased approval system, classifying construction projects into 5 categories based on their complexity, with categories 1–3 being simpler buildings. This has simplified the process and streamlined the procedures needed to obtain construction permits for less complex buildings like warehouses, which fall into category 3. For warehouses the requirement to obtain a construction permit was replaced with

IABLE 11.1 Who made dealing with construction permits easier in 2012/13—and what did they do?			
Feature	Economies	Some highlights	
Streamlined procedures	Botswana; Costa Rica; Côte d'Ivoire; Gabon; Guatemala; Kosovo; Latvia; FYR Macedonia; Malaysia; Montenegro; Mozambique; Philippines; Poland; Russian Federation; Rwanda; Sri Lanka; Togo; Ukraine	The Russian Federation eliminated duplicate clearances from several government agencies.	
Reduced time for processing permit applications	Botswana; Costa Rica; Côte d'Ivoire; Gabon; Guatemala; Latvia; Malaysia; Montenegro; Mozambique; Russian Federation; Slovenia; Sri Lanka; Turkey	Turkey implemented strict time limits to obtain a lot plan and simplified documentation requirements to obtain an occupancy permit.	
Introduced or improved one-stop shop	Burundi; Gabon; Guatemala; Malaysia; Mongolia; Montenegro	Guatemala and Malaysia introduced one-stop shops for construction permits and postconstruction approvals.	
Reduced fees	Kosovo; Malaysia; Malta; Mongolia; Rwanda; Sri Lanka	Sri Lanka reduced the fee to obtain a construction permit by eliminating the development tax.	
Introduced or improved online services	Costa Rica; Gabon; Guatemala; Mozambique; Rwanda	Costa Rica launched an e-government platform that allows online submission of construction permit applications and streamlines internal reviews.	
Introduced risk-based approvals	Botswana; Malaysia; Ukraine	Botswana clarified environmental impact assessment requirements for projects. Ukraine introduced a risk-based approval system, eliminating preconstruction utility approvals and postconstruction certification procedures.	
Adopted a new building code	Azerbaijan	Azerbaijan adopted a new construction code that streamlined procedures and established official time limits for completing various procedures in the construction permitting process.	
Improved building control process	Тодо	Togo improved its workflow communication and implemented a standard procedure for processing applications.	
Source: Doing Business database.			

2012/12

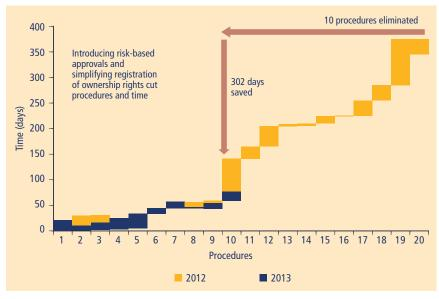
and the second

a requirement to provide notification that construction works had commenced.

In addition, the process for obtaining technical requirements was simplified

by streamlining procedures and eliminating the requirement to obtain technical requirements from the Fire Safety Department and Department of State Auto Inspection. Project supervision was





Source: Doing Business database.

simplified by eliminating the requirement to develop a preproject city planning justification for the State Enterprises (Ukrderzhbudexpertyza) and the State Inspectorate of Architecture and Construction Control in Kiev. Ukraine also amended the Law on State Registration of Property Rights to Real Estate and Their Encumbrances, which went into effect on January 1, 2013. The law reduced the number of agencies that can register ownership rights over real estate and issue ownership certificates and introduced strict time limits for registering real estate. Together these changes eliminated 10 procedures and reduced the time for dealing with construction permits by 302 days.

WHAT HAVE WE LEARNED FROM 5 YEARS OF DATA?

Since 2009, 73 economies have implemented 109 reforms making it easier to deal with construction permits. Europe and Central Asia made the most reforms, with 29, followed by Sub-Saharan Africa with 26, Latin America and the Caribbean with 17, OECD high-income economies

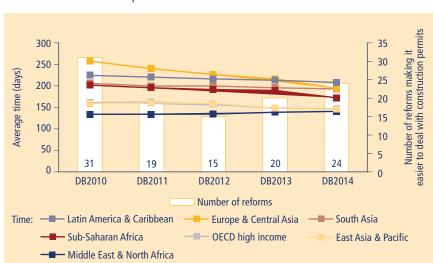


FIGURE 11.3 Europe and Central Asia has achieved the most time savings in dealing with construction permits

Note: To ensure accurate comparisons, the figure shows data for the same 183 economies for all years, from DB2010 (2009) to DB2014 (2013). The economies added to the *Doing Business* sample after 2009 and so excluded here are Barbados, Libya, Malta, Myanmar, San Marino and South Sudan. This figure uses regional classifications for 2013.

Source: Doing Business database.

with 14, East Asia and the Pacific with 11, the Middle East and North Africa with 10 and South Asia with 2. Since 2009 Europe and Central Asia has achieved the most time savings, reducing the time to deal with construction permits by 64 days on average (figure 11.3). Over the past 5 years the most common feature of these reforms was streamlining project clearances. Building approvals tend to require technical oversight by multiple agencies, and one way to simplify this process is by establishing one-stop shops. But the success of one-stop shops depends on good coordination among all agencies involved and often requires overarching legislation that ensures information sharing and establishes oversight mechanisms to minimize cases of noncompliance.

In 2011 Taiwan, China established its first one-stop shop for construction permits and continues to improve its operations. By 2012 the number of procedures required to process permit applications had fallen from 25 to 11 and the time from 125 days to 94. Since 2009, 17 economies have successfully implemented one-stop shops for permit applications.

Ukraine saw the fastest progress toward the frontier in regulatory practice in construction permitting over the past 5 years (figure 11.4), largely due to the improvements in more recent years discussed above. But Ukraine began reforming construction permitting before that. In 2005 it adopted the Provincial Act on Construction of Buildings, which clearly defined procedures for obtaining permits to design and develop buildings and for drafting, approving and ensuring the accuracy of project documentation. The act also identified the main requirements for construction work.

In 2006 the Law on the System of Permits for Business Activity introduced a

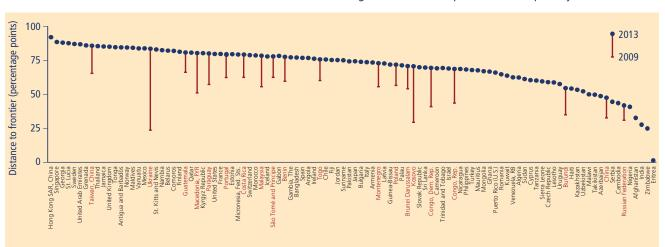


FIGURE 11.4 Ukraine has advanced the most toward the frontier in dealing with construction permits over the past 5 years

Note: The distance to frontier scores shown in the figure indicate how far each economy is from the best performance achieved by any economy on the dealing with construction permits indicators since DB2006 (2005). The scores are normalized to range between 0 and 100, with 100 representing the frontier. The data refer to the 183 economies included in DB2010 (though for practical reasons the figure does not show all 183). Barbados, Libya, Malta, Myanmar, San Marino and South Sudan were added in subsequent years. The vertical bars show the improvement in the 20 economies advancing the most toward the frontier in dealing with construction permits between 2009 and 2013.

Source: Doing Business database.

principle under which any authorization or permit required to conduct business activity as well as procedures for its issuance must be provided for exclusively in the laws of Ukraine (as opposed to local legislation and similar regulation). The law also provided for administrative liability of officials in violation of issuance procedures. Together the 2005 and 2006 legislation cut the time to obtain a permit by 23 days.

In 2009 more dramatic changes were introduced. Legislation eliminated the need for preproject city planning approvals if projects comply with town planning documentation and rules for building in Kiev and set a limit of 10 business days for issuing certificates of compliance. These changes reduced the number of procedures by 9 and the time to obtain a permit by 161 days. And in a region in which many economies still have cumbersome construction permitting procedures, Ukraine's reforms can serve as an example for others.

NOTES

This topic note was written by Marie Lily Delion, Anushavan Hambardzumyan, Joyce Ibrahim, Momodou Salifu Sey and Matthew Williger.

- 1. World Bank Group 2013b.
- 2. Moullier 2009.

- 3. De Soto 2000.
- 4. For more information, see the case study on risk-based inspections.
- 5. Berman 2012.
- 6. Under the *Doing Business* methodology, if a private inspection firm is hired, only 1 procedure is recorded for the firm. Subsequent inspections are not recorded. Private inspection firms tend to operate more efficiently than government agencies that conduct inspections because government agencies usually conduct other tasks as well. Furthermore, there is generally less opportunity for rent seeking with private firms.
- 7. World Bank Group 2013b.



- Getting an electricity connection is easiest in Iceland, where it takes 4 procedures and 22 days and costs 14.4% of income per capita (\$5,554).
- Doing Business recorded 14 reforms making it easier to get electricity worldwide between June 2012 and June 2013—and has recorded 45 since 2010.
- The Russian Federation made the biggest improvement in the ease of getting electricity in 2012/13.
- The Russian Federation and Tanzania are among the economies making the greatest progress toward the frontier in regulatory practice in getting electricity since 2009.
- Europe and Central Asia has the most complex processes for getting electricity but also implemented the most reforms to make electricity regulations more business-friendly in 2012/13.
- Making utilities' internal processes more efficient has been the most common feature of reforms to make it easier to get electricity since 2010.

For more information on good practices and research related to getting electricity, visit http://www.doingbusiness.org/data/ exploretopics/getting-electricity. For more on the methodology, see the section on getting electricity in the data notes.

Getting electricity

Electricity matters for businesses. Unreliable electricity supply, lack of distribution network in rural areas and high connection costs all hinder business activity. Where the quality and accessibility of infrastructure services are good, they encourage investment, productivity and growth.¹ World Bank Enterprise Surveys in 137 economies show that firms consider getting electricity the second biggest obstacle to their business.² Self-supply is often prohibitively expensive, especially for small firms.³ The first step in getting electricity is for a customer to obtain a connection-and this is the key step that the getting electricity indicators aim to measure.

Doing Business measures the procedures, time and cost for a small to medium-size business to get a new electricity connection for a warehouse (figure 12.1). To make the data comparable across 189 economies, *Doing Business* uses a standardized case study of a new warehouse requiring a connection 150 meters long and with a power need of 140 kilovolt-amperes. The warehouse is assumed to be located in the largest business city, in an area where warehouses usually locate and electricity is most easily available.⁴

WHO REFORMED IN GETTING ELECTRICITY IN 2012/13?

Economies where getting an electricity connection is easy share several good practices. Other economies are adopting some of these practices (table 12.1). Between June 2012 and June 2013 *Doing Business* recorded 14 reforms that made getting electricity easier. Across regions, increasing the efficiency of utilities' internal processes has been the most common reform. It is also among the most effective ways to reduce connection delays. In Colombia the utility Codensa opened a one-stop shop for builders that provides counseling on and review and approval of electricity connection projects. Codensa reduced the time to prepare feasibility studies by eliminating the preparation of quotes and enabling clients to request the studies online. Utilities in Malaysia and Sri Lanka made getting electricity easier by improving communications with contractors, introducing electronic document management systems and increasing staff and resources for inspections.

Other economies have adopted broader approaches. The Russian Federation's MOESK, Moscow's electricity utility, overhauled the steps required to obtain a connection (figure 12.2). For example, the utility now obtains excavation permits for customers and eliminated the need for them to get electricity applications from MKS, a subsidiary of MOESK. In addition, the Federal Service for Ecological, Technological and Nuclear Supervision now conducts risk-based inspections only for larger installations. And the Moscow Regional Energy Commission revised fee structures and lowered connection charges to standardized rates.⁵ These changes have halved the number of procedures required to obtain an electricity connection, reduced the time by more than 40% and cut the cost by nearly 80%, making the Russian Federation the economy that improved the most in the ease of getting electricity in 2012/13.

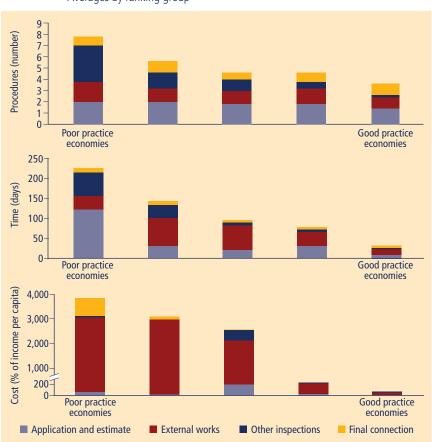


FIGURE 12.1 Duplicated inspections and long delays make it harder to get electricity Averages by ranking group

Note: Poor practice economies are the 5 lowest-ranked economies on the ease of getting electricity. The second column represents the 5 economies ranked from 137 to 141 on the ease of getting electricity. The third column represents the 5 economies ranked from 90 to 94. The fourth column represents the 5 economies ranked from 45 to 49. Good practice economies are the 5 top-ranked economies. The application and estimate stage involves all procedures related to submitting an application and obtaining an estimate of the cost of works or technical conditions to obtain a connection. This stage also includes the time needed for any inspections by the electricity utility. The external works stage involves all procedures related to approval of internal wiring or the connection. The other inspections stage involves all procedures related to approval of procedures required to finalize the connection, such as signing the supply contract and installing the meter. *Source: Doing Business* database.

In Burundi the electricity utility Regideso ended its monopoly on the sale of transformers and other equipment needed for electricity connections. Since June 2012 this change has decreased the time to obtain a connection by 30 days because customers can now import materials instead of buying them from Regideso if the materials are not in the company's stock. The utility also opened a center that combines all the internal services of the utility involving new connections.

WHAT HAVE WE LEARNED FROM 5 YEARS OF DATA?

Since 2010, 41 economies have implemented 45 changes to regulations and their implementation that made it easier to get electricity. Sub-Saharan Africa made the most such reforms, with 12, followed by Europe and Central Asia with 10. The average time to connect to the electrical grid fell in Latin America and the Caribbean from 77 days to 65 and in Europe and Central Asia from 170 days to 150. In Sub-Saharan Africa it dropped from 159 days to 134 (figure 12.3).

The types of reforms recorded in getting electricity have varied by income group. Upper-middle-income economies have made the most changes in the past 4 years, with 16. More than half of these improved connection process efficiency.

TABLE 12.1 Who made getting electricity easier in 2012/13—and what did they do?

Feature	Economies	Some highlights
Improved process efficiency ^a	Belarus; Colombia; Ecuador; Malaysia; Mexico; Mongolia; Nicaragua; Sri Lanka; United Arab Emirates; Turkey	In Colombia the utility Codensa opened a one-stop shop for electricity connections and made its internal processes more efficient, reducing the time to get a connection by 60 days. Sri Lanka's Ceylon Electricity Board introduced an electronic document management system that streamlined its internal workflow and cut by 22 days the time to process new applications.
Improved regulation of connection processes and costs	Burundi; FYR Macedonia; Mongolia; Russian Federation	In the former Yugoslav Republic of Macedonia the government adopted a new distribution grid code that set time limits for approving new connections and standardized connections with capacity below 400 kilowatts. The law also fixed connection fees per kilowatt. The time to obtain an electricity connection was reduced by 44 days and the cost by 13%.
Streamlined approval process ^b	Russian Federation; Ukraine	In the Russian Federation the utility MOESK reduced the steps in getting a connection. The utility obtains permits for customers, who also no longer need electricity applications from MKS, a MOESK subsidiary. The Federal Service for Ecological, Technological and Nuclear Supervision now conducts risk-based inspections only for larger installations.

a. Refers to utilities or public agencies reengineering their internal processes to reduce the time and number of internal approvals.

b. Refers to utilities or public agencies working with each other to centralize procedures on behalf of the customer or to reduce the duplication of formalities. *Source: Doing Business* database.

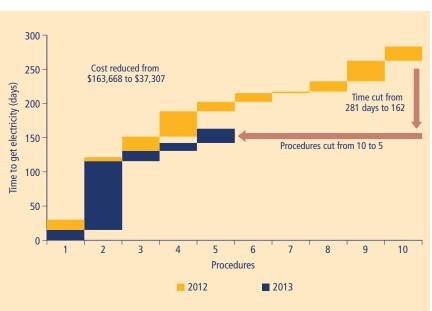
Electricity utilities in these economies tended to focus on streamlining procedures and reducing delays by making internal processes more efficient and training staff. For example, Mexico's electricity utility, Comisión Federal de Electricidad, streamlined the process for obtaining electricity, offered training to contractors and implemented a geographic information system (GIS) that maps the electricity network. This commitment has paid off: the time to obtain a new electricity connection in Mexico City dropped from 291 days in 2009 to 85 in 2013.

Most reforms in lower-middle-income economies have involved streamlining coordination among agencies to eliminate unnecessary or duplicate approval requirements. These procedures become a burden when they are carried out by several agencies, or when it is the customer and not the utility who obtains the required administrative permits for the construction works. Ukraine's Ministry of Energy and Coal Industry eliminated the need for the State Energy Inspectorate to inspect electrical installations because other agencies conduct similar inspections.

Shortening connection times and streamlining processes were not the only reforms. Since 2010, 27 economies have reduced electricity connection costs using different strategies. Trinidad and Tobago thoroughly revised its capital contribution policy, drastically lowering costs for customers to connect to the grid.⁶ Between 2009 and 2013 the Russian Federation cut the cost of an electricity connection by more than 90%. In 2012 the Republic of Korea introduced a policy under which customers pay only 30% of connection costs up front and the remaining 70% over the next 2 years, enabling entrepreneurs to invest the outstanding amount in developing their businesses.

Since 2009 the Russian Federation and Tanzania have been among the economies making the most progress in narrowing the gap with the regulatory systems of economies with the most efficient practices in connecting new customers (figure 12.4).





Source: Doing Business database.

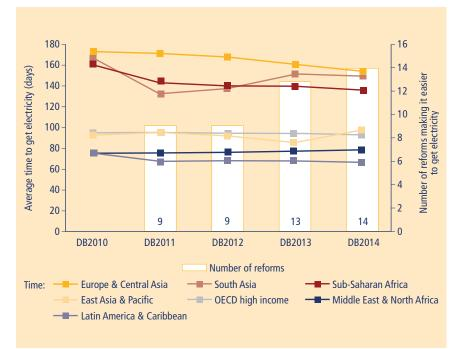
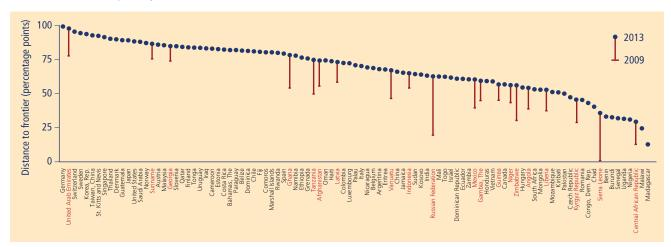


FIGURE 12.3 Sub-Saharan Africa has achieved the most time savings in getting electricity

Note: To ensure accurate comparisons, the figure shows data for the same 183 economies for all years, from DB2010 (2009) to DB2014 (2013). The economies added to the *Doing Business* sample after 2009 and so excluded here are Barbados, Libya, Malta, Myanmar, San Marino and South Sudan. This figure uses regional classifications for 2013. *Doing Business* began recording reforms in getting electricity in DB2011. *Source: Doing Business* database.





Note: The distance to frontier scores shown in the figure indicate how far each economy is from the best performance achieved by any economy on the getting electricity indicators since DB2010 (2009). The scores are normalized to range between 0 and 100, with 100 representing the frontier. The data refer to the 183 economies included in DB2010 (though for practical reasons the figure does not show all 183). Barbados, Libya, Malta, Myanmar, San Marino and South Sudan were added in subsequent years. The vertical bars show the improvement in the 20 economies advancing the most toward the frontier in getting electricity between 2009 and 2013. *Source: Doing Business* database.

NOTES

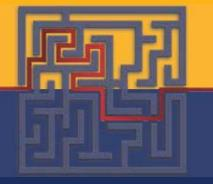
This topic note was written by Iana Ashchian, Maya Choueiri, Caroline Frontigny and Jayashree Srinivasan.

1. World Bank 2010.

- 2. World Bank Group 2010.
- 3. limi 2008.
- 4. For more details on the methodology, see the data notes. *Doing Business* records all the procedures, the time and the cost required for a business to obtain an electricity connection for a newly constructed building, including an extension or expansion of the existing infrastructure. All

3 aspects have the same weight, and the ranking on the ease of getting electricity is the simple average of an economy's percentile rankings on those 3 components.

- 5. Resolution 421 adopted by the Moscow Regional Energy Commission on December 12, 2012.
- 6. For more information, see the case study on Trinidad and Tobago.



- As measured by *Doing Business*, registering property is easiest in Georgia.
- Doing Business recorded 31 reforms making it easier to register property worldwide between June 2012 and June 2013.
- Burundi made the biggest improvement in the ease of registering property in the past year.
- Over the past 5 years 90 economies undertook 124 reforms increasing the efficiency of property transfer procedures.
- Maldives has advanced the furthest in narrowing the gap with the most efficient practice and regulations in registering property since 2009.
- Economies that have improved their property registration systems have looked at the property transaction as a whole and implemented regulatory reforms that centralize procedures in a single agency. In addition, they have used information and communication technology or better caseload management systems to make the process faster and cheaper.

For more information on good practices and research related to registering property, visit http://www.doingbusiness.org/data/ exploretopics/registering-property. For more on the methodology, see the section on registering property in the data notes.

Registering property

Unregistered property cannot be used as collateral by banks, limiting financing opportunities for new businesses and expansion opportunities for existing ones. In developing economies only 30% of land is subject to a form of land registration.¹ Just 10% of land in Sub-Saharan Africa is registered.² Providing an efficient, transparent and affordable system to register new titles and transfer existing ones is an important first step toward guaranteeing secure access to land and improving access to credit.³

Doing Business records the full sequence of procedures needed for a business to purchase an immovable property from another business and formally transfer the property title to the buyer's name. The process starts with obtaining the required documents, such as a copy of the seller's title, and ends when the buyer is registered as the new property owner. Every procedure required by law or necessary in practice is included, whether it is the responsibility of the seller or the buyer and even if it must be completed by a third party on their behalf.

The registering property indicators identify 5 main types of procedures:

- Due diligence procedures to obtain the necessary guarantees on the security of the transaction.
- Legalization procedures to make the sale agreement legally binding.
- Tax requirement procedures to comply with tax regulations related to the transfer of a property, including inspections or surveys of the property to determine its value and thus the taxes to be paid.
- Registration procedures to register the property in the name of the new owner

and pay the associated transfer taxes.

 Publication procedures to give public notice of the intention to transfer a property so as to allow any interested third parties to object.

Economies that rank well on the ease of registering property tend to have simple procedures, effective administrative time limits, fixed registration fees, low transfer taxes and online registries (figure 13.1).

WHO REFORMED IN REGISTERING PROPERTY IN 2012/13?

In 2012/13, 31 economies made it easier for businesses to register property by reducing the time, procedures or cost required (table 13.1). The most common improvements were combining procedures, increasing administrative efficiency, computerizing registries and lowering property transfer taxes. On the other hand, 6 economies raised the cost of transferring property. No economy increased the time or number of procedures to transfer property.

Burundi made the biggest improvement in the ease of registering property in the past year by creating a one-stop shop for property registration (figure 13.2). Opened in March 2013, the one-stop shop combined the services of the municipality of Bujumbura, Burundi Revenue Authority and land registry, enabling companies to complete property transfers faster without making multiple visits to different agencies. This was the first step toward a more efficient property registration system.

Among regions, Sub-Saharan Africa made the most reforms making it easier

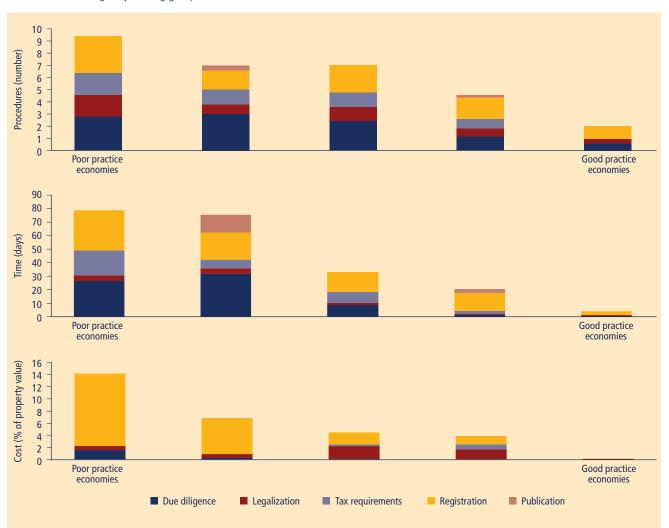


FIGURE 13.1 Registration and due diligence are the most cumbersome aspects of transferring property Averages by ranking group

Note: Poor practice economies are the 5 lowest-ranked economies on the ease of registering property, excluding "no practice" economies. The second column represents the 5 economies ranked from 140 to 144 on the ease of registering property. The third column represents the 5 economies ranked from 93 to 97. The fourth column represents the 5 economies ranked from 45 to 49. Good practice economies are the 5 top-ranked economies. *Source: Doing Business* database.

to register property in 2012/13. For example, Guinea-Bissau opened a notary office in charge of property-related transactions. Lesotho eliminated the ministerial approval for property transfers and recruited new staff at the registry. Uganda reduced time by introducing a new system, eStamp, for certifying documents subject to a stamp duty.

In Europe and Central Asia new fasttrack procedures and time limits were successfully enforced. In addition, land and building databases were being digitized. In the Russian Federation the creation of a unified electronic land and property database eliminated the need for applicants to visit Bureau of Technical Inventory offices and obtain cadastral passports. In addition, Ukraine introduced a new system of registration of property rights and encumbrances over real property. The system requires sellers to re-register titles before transferring them to buyers.

Online procedures were introduced by some OECD high-income economies.

The Netherlands made it possible to submit deed registrations and obtain documentation related to property transfers online. In the United Kingdom, the Land Registry for England and Wales introduced electronic lodgment of property transfer applications.

Between 2012 and 2013 average property transfer costs went down. But diverging trends appeared within income groups. Though low-income economies made transferring property more affordable (reducing the cost from 7.9% of

TABLE 13.1 Who made registering property easier in 2012/13—and what did they do?		
Economies	Some highlights	
Burundi; Italy; Kosovo; Montenegro; Panama; Rwanda; Ukraine	Kosovo and Montenegro introduced new notary systems and combined procedures for drafting and legalizing sale and purchase agreements. Rwanda cut 2 procedures by eliminating the property valuation requirement for tax purposes.	
France; Guinea-Bissau; Lesotho; Morocco; Suriname; United Arab Emirates	France reorganized its land registry and reduced the time for registering a deed of sale by 10 days. The United Arab Emirates extended the working hours of the Dubai Land Registry, making property transfers 4 days faster.	
Cape Verde; Liberia; FYR Macedonia; Uganda	Cape Verde and the former Yugoslav Republic of Macedonia digitized their land registries. Liberia stopped writing deeds by hand and computerized its land registry—reducing the time to transfer property by 6 days.	
e Netherlands; Singapore; United Kingdom	Singapore introduced an online fast-track registration process for single transfers, enabling property transfers to be completed in 1 day.	
Belarus; Kazakhstan	Belarus cut the time to register property by 5 days by implementing an expedited procedure. Kazakhstan introduced a fast-track procedure, saving 16 days.	
Russian Federation	The Russian Federation introduced a 20-day limit for the Federal Service of State Registration, Cadastre and Cartography to transfer a property.	
The Bahamas; Chad; Côte d'Ivoire; Guinea; Malawi; Niger; Senegal; United Arab Emirates; Uzbekistan	Guinea decreased the transfer tax from 10% to 5%. Senegal lowered the transfer tax from 15% to 10%.	
	Economies Burundi; Italy; Kosovo; Montenegro; Panama; Rwanda; Ukraine France; Guinea-Bissau; Lesotho; Morocco; Suriname; United Arab Emirates Cape Verde; Liberia; FYR Macedonia; Uganda Netherlands; Singapore; United Kingdom Belarus; Kazakhstan Russian Federation The Bahamas; Chad; Côte d'Ivoire; Guinea; Malawi; Niger; Senegal; United Arab	

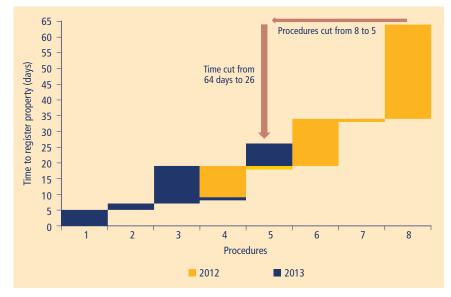
Source: Doing Business database.

the property value to 7.5% on average), 6 middle- and high-income economies raised property transfer taxes. In February 2013, to slow down the real estate market and prevent the risk of a bubble, Hong Kong SAR, China doubled its stamp duty (from 3.75% to 7.5% for commercial properties worth 6.72–20 million Hong Kong dollars).

WHAT HAVE WE LEARNED FROM 5 YEARS OF DATA?

Over the past 5 years the average time to transfer property worldwide fell by 15 days, from 65 to 50, and the average cost by 0.2 percentage point, from 6% of the property value to 5.8% (figure 13.3).

Computerizing property transfer processes helps reduce processing times and enhance efficiency. In the 45 economies that computerized procedures as diverse as Malaysia, the Netherlands and Sierra Leone—the average time to transfer a property was cut in half, from 64 days to 32, over the past 5 years. Going electronic also makes it easier to identify errors and overlapping titles, improving title security.

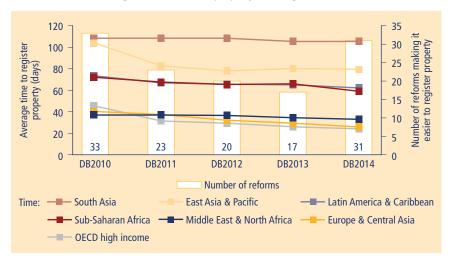




Source: Doing Business database.

Implementing a fully computerized system takes several years and requires a step-by-step approach. In the past the Danish property registration system was time consuming, and government employees had to maintain an archive of 80 million paper documents. Information was kept by local district courts that were not connected. As a preliminary step, all the information stored in local courts had to be centralized in a single place. This is why a unified land registry was set up in the city of Hobro.

FIGURE 13.3 The average time to transfer property is falling worldwide



Note: To ensure accurate comparisons, the figure shows data for the same 183 economies for all years, from DB2010 (2009) to DB2014 (2013). The economies added to the *Doing Business* sample after 2009 and so excluded here are Barbados, Libya, Malta, Myanmar, San Marino and South Sudan. This figure uses regional classifications for 2013.

Source: Doing Business database.

In 2009 the Danish government began modernizing its land registry by digitizing and automating property registration. Processes had to be streamlined and reorganized. The centralized land registry initiated its computerization and records were progressively digitized. Once digitization was complete, the land registry introduced electronic lodgment of property transfers. By 2011 property transfer applications were only accepted online and the information technology system started screening applications in a fast and efficient way. As a result, over 5 years the time to transfer a property was slashed from 42 days to 4 (figure 13.4).

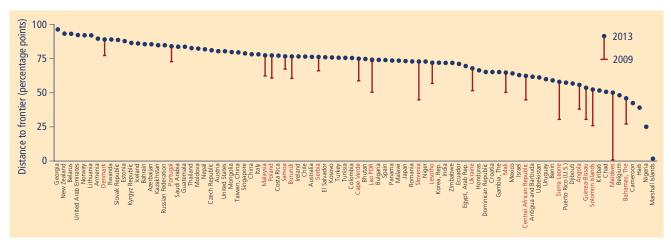
The Danish system was designed to respond to the needs of a variety of stakeholders, from citizens to financial institutions. With online access to a single source of land registry information, citizens and businesses could transfer property on their own with no third party and get information on any property. In addition, the Danish financial sector created a central hub for sharing land registration data between banks and the land registry—facilitating access to information and credit.

NOTES

This topic note was written by Edgar Chavez Sanchez, Laura Diniz, Frédéric Meunier and Parvina Rakhimova.

- 1. UN-Habitat 2012.
- 2. UNDP 2008.
- For instance, Dower and Potamites (2012), in a recent paper on land titling, find that possessing a formal land title is an important factor in accessing formal credit in Indonesia.

FIGURE 13.4 Maldives, Denmark and Portugal are among the economies advancing the most toward the frontier in registering property over the past 5 years



Note: The distance to frontier scores shown in the figure indicate how far each economy is from the best performance achieved by any economy on the registering property indicators since DB2005 (2004). The scores are normalized to range between 0 and 100, with 100 representing the frontier. The data refer to the 183 economies included in DB2010 (though for practical reasons the figure does not show all 183). Barbados, Libya, Malta, Myanmar, San Marino and South Sudan were added in subsequent years. The vertical bars show the improvement in the 20 economies advancing the most toward the frontier in registering property between 2009 and 2013. *Source: Doing Business* database.



- Malaysia and the United Kingdom remain tied at the top of the ranking on the ease of getting credit.
- Between June 2012 and June 2013 Doing Business recorded 9 reforms strengthening legal rights of borrowers and lenders and 20 improving credit information systems. Since 2009, 49 economies have implemented 53 reforms to strengthen legal rights, and 77 have implemented 100 reforms to deepen credit information.
- Palau made the biggest improvement in the ease of getting credit in the past year.
- Ghana is among the 10 economies making the fastest progress toward the frontier in regulatory practice in the area of getting credit since 2009.
- In the past 5 years Pacific island economies have made concerted efforts to improve their secured transactions and credit information systems.
- Implementing collateral registries was among the most common features of reforms strengthening legal rights of borrowers and lenders. Among economies improving credit information systems, the most common change was establishing a new credit registry or bureau.

For more information on good practices and research related to getting credit, visit http://www.doingbusiness.org/data/ exploretopics/getting-credit. For more on the methodology, see the section on getting credit in the data notes.

Getting credit

Promoting access to finance for small and medium-size firms has been on the agenda of national governments and the international community for many years, with an increased focus since the recent financial crisis. These firms are more likely than large ones to face constraints on credit in all regions of the developing world.¹ There are many reasons why firms, especially small and medium-size ones, do not get the finance they need. *Doing Business* focuses on 2 regulatory areas in which governments can take measures making it easier for firms to get credit.

Doing Business measures 2 types of systems and institutions that can facilitate access to finance and improve its allocation: the legal rights of borrowers and lenders in secured transactions and bankruptcy laws and the strength of credit registries and bureaus. These systems and institutions work best together.² Legal rights can facilitate the use of collateral and the ability to enforce claims in the event of default, while information is one tool to help creditors assess the creditworthiness of borrowers.

For legal rights, the World Bank and other international institutions have recognized that secured credit is more widely available to businesses in economies with efficient, effective laws that provide for consistent, predictable outcomes for secured lenders in the event of nonpayment by borrowers.³ Sharing credit information through credit registries and bureaus facilitates access to credit because it can empower both lenders and borrowers. By reducing information asymmetries, it enables lenders to make more informed decisions. And it allows borrowers to develop good reputations for repayment, which they can use as collateral, supplementary to traditional collateral that they might not have.

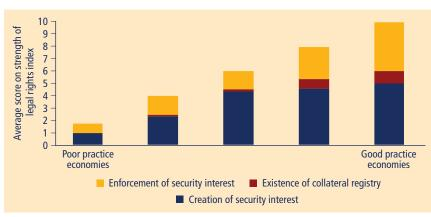
The legal rights of borrowers and lenders and the strength of credit reporting systems are assessed by 2 sets of measures. The first analyzes the legal framework for secured transactions by looking at how well collateral and bankruptcy laws facilitate lending. The second examines the coverage, scope and quality of credit information available through public credit registries and private credit bureaus. But these institutions are not enough to guarantee access to finance for small and medium-size firms or firms in general, because the availability of credit depends on many other factors as well.

Rankings on the ease of getting credit are based on the sum of the strength of legal rights index and the depth of credit information index. The getting credit indicators make it possible to compare economies in different parts of the world. Such comparisons show, for example, that the existence of an institution that efficiently records security interests in companies' movable property is strongly correlated with a higher score on the strength of legal rights index (figure 14.1).

Credit registries and bureaus aim to achieve 3 main goals in credit reporting: to cover as many targeted borrowers as possible, to provide as much information in credit reports as possible and to guarantee the privacy of the information and the accuracy of products and services.

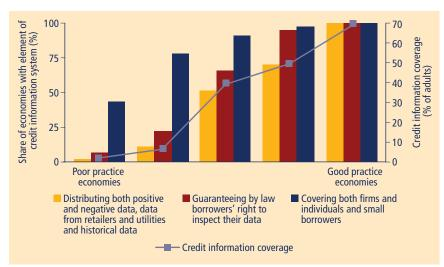
Most credit registries and bureaus start by building inclusive databases covering both firms and individuals and both big and small loans (figure 14.2). As they develop, registries and bureaus tend to broaden the type of information provided in credit reports. While some registries and bureaus receive only negative credit information from banks and





Note: Poor practice economies are the 15 economies that score 1–2 of 10 points on the strength of legal rights index. The second column represents the 19 economies that score 4 points, the third column the 31 economies that score 6 points and the fourth column the 15 economies that score 8 points. Good practice economies are the 10 economies that score the maximum 10 points. *Source: Doing Business* database.





Note: Poor practice economies are the 15 economies that score 1 of 6 points on the depth of credit information index. The second group represents the 18 economies that score 2–3 points, the third group the 32 economies that score 4 points and the fourth group the 57 economies that score 5 points. Good practice economies are the 31 economies that score the maximum 6 points. The figure excludes the 35 economies that do not have a credit registry or bureau and the 1 economy that has a registry but scores 0 points. Credit information coverage is not included in the calculation of rankings on the ease of getting credit. For economies with both a credit registry and a credit bureau, the credit information coverage is the higher of the 2. *Source: Doing Business* database.

other financial institutions, the more advanced ones collect positive credit information as well. Three credit registries and 55 credit bureaus also include retailers and utilities as data providers. Many registries and bureaus distribute more than 2 years of historical data, including on repaid defaults.

WHO REFORMED IN GETTING CREDIT IN 2012/13?

In 2012/13, 9 economies improved secured transactions legislation or strengthened secured creditors' rights in bankruptcy procedures (table 14.1). Globally Palau improved the most in the ease of getting credit in 2012/13 with the implementation of a new legal framework for secured transactions.

Three economies in Europe and Central Asia made major reforms by amending existing laws or implementing new ones. Lithuania amended the Civil Code (chapters on pledges and mortgages) and Code of Civil Procedure, making it possible to create a pledge over a property complex. This means that debtors can now use as collateral any group of movable assets, whose configuration or composition is constantly changing. The amendments also made it possible to create an enterprise mortgage using part of or the whole business enterprise as collateral, including its immovable property. In addition, the execution procedure for pledges was simplified to allow for speedier out-of-court enforcement.

Secured transactions legislation was also changed in other regions. In Sub-Saharan Africa the Democratic Republic of Congo joined the Organization for the Harmonization of Business Law in Africa by adopting the Uniform Act on Secured Transactions. Djibouti adopted a new Commercial Code that regulates security interests over movable property and secured creditors' rights in bankruptcy. Rwanda continued improving its legal framework by adopting a new Law on Security Interests over Movable Property.

Latin America and the Caribbean is the only region where no reforms were recorded in the areas covered by the strength of legal rights index. But reforms are expected in the near future in at least 3 economies. Colombia's Congress recently approved a new secured transactions law, and Costa Rica and El Salvador plan to follow suit in the next few months.

In 2012/13, 20 economies improved their credit reporting systems (table 14.2). Eleven of these—Australia, Bhutan, China, Georgia, Indonesia, Jamaica, Latvia, the Philippines, Singapore, Tanzania and Vietnam—enhanced access to credit information by adopting laws or regulations improving frameworks for sharing credit

			and the second	
TARIE 1/1	Who strengthened lega	rights of borrowers and	landars in 2012/12and	what did they do?
IADLL 14.1	who strengthened lega	I HUHLS OF DUHUWEIS and	ienders in zurzh jo-and	

Feature	Economies	Some highlights
Expanded range of movable assets that can be used as collateral	Democratic Republic of Congo; Djibouti; Lithuania; Palau	Palau's Secured Transactions Act established that all types of movable assets, present or future, can be used as collateral to secure loans. Moreover, the act allows a general or specific description of the collateral and states that any types of obligations can be secured with movable property.
Created a unified registry for movable property	Afghanistan; Republic of Korea	Afghanistan introduced an online national registry that allows for registration of notices and searches of liens on movable property. Searches can be performed using the identification number of the debtor.
Expanded the types of obligations that can be secured with movable property	FYR Macedonia; Rwanda	Rwanda's Law on Security Interests over Movable Property repealed the previous legal framework for secured transactions, clearly defining the types of obligations that can be secured with movable property.
Strengthened rights of secured creditors during reorganization procedures	Moldova	Moldova's new insolvency law changed reorganization procedures, specifying conditions under which secured creditors can apply for relief of the moratorium during insolvency and restructuring proceedings.

Source: Doing Business database.

information or protecting borrowers' right to inspect their data.

Most credit information reforms provided for the licensing and establishment of future registries or bureaus. Credit bureaus are often established after the financial industry sees the need for a credit reporting system to support informed decisions and facilitate fact-based risk management. Historically, credit registries started as internal databases in central banks with the goal of supervising financial activities in economies to allow for better enforcement of regulations. Over time many of these registries started issuing credit reports to share information externally because functioning credit information systems did not exist.⁴ The Bank of Tanzania enacted new credit bureau regulations and issued the first licenses to 2 credit bureaus at the end of 2012.

Tajikistan, Tonga and Vanuatu established credit bureaus in 2012/13, and Brunei Darussalam created a credit registry. The new credit bureaus and registry in these 4 economies collect and distribute data on both individuals and firms and on loan amounts below 1% of income per capita. The credit registry in Brunei Darussalam and credit bureau in Tajikistan also distribute both positive and negative credit information as well as guarantee borrowers' right to inspect their data.

WHAT HAVE WE LEARNED FROM 5 YEARS OF DATA?

Worldwide, 74 of 183 economies have advanced toward the frontier in regulatory practice in getting credit since 2009. Among the 10 economies narrowing the

gap the most, Ghana improved the legal rights of borrowers and lenders in secured transactions and the sharing of credit information (figure 14.3). In 2008 Ghana began reforming its legal framework and registration mechanism for movable collateral. When the Borrowers and Lenders Act was enacted that year, the Bank of Ghana established a collateral registry. By June 2013 more than 53,000 security interests had been registered by financial institutions. These account for more than \$10 billion in loans secured with movable property-loans that have benefited more than 7,000 small and medium-size enterprises and 30,000 microenterprises.5

In 2010 XDS Data Ghana, the country's first credit bureau, started operations. By January 1, 2013, it listed 1,357,230 individuals and 170,141 firms with information

Feature	Economies	Some highlights
Improved regulatory framework for sharing credit information	Australia; Bhutan; Georgia; Indonesia; Jamaica; Latvia; Tanzania; Vietnam	Tanzania adopted regulations that provide for the licensing of credit bureaus and specify the functions and purposes of their databases.
Expanded set of information collected and distributed by credit registry or bureau	Bahrain; Mauritius; Ukraine; Uzbekistan; Venezuela, RB	Bahrain's credit bureau started distributing payment histories from retailers.
Created a credit registry or bureau	Brunei Darussalam; Tajikistan; Tonga; Vanuatu	Brunei Darussalam established a credit registry that retrieves and provides information from private commercial banks and finance corporations.
Guaranteed by law borrowers' right to access data	Bhutan; China; Philippines; Singapore	In China the new Credit Information Industry Regulations guarantee borrowers' right to access their data in the credit registry free of charge twice a year.

TABLE 14.2 Who improved the sharing of credit information in 2012/13—and what did they do?

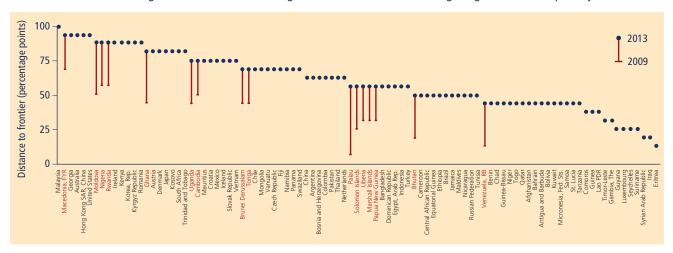


FIGURE 14.3 Ghana is among the 10 economies advancing the most toward the frontier in getting credit over the past 5 years

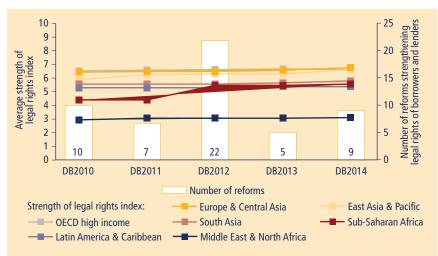
Note: The distance to frontier scores shown in the figure indicate how far each economy is from the best performance achieved by any economy on the getting credit indicators since DB2005 (2004). The scores are normalized to range between 0 and 100, with 100 representing the frontier. The data refer to the 183 economies included in DB2010 (though for practical reasons the figure does not show all 183). Barbados, Libya, Malta, Myanmar, San Marino and South Sudan were added in subsequent years. The vertical bars show the improvement in the 16 economies advancing the most toward the frontier in getting credit between 2009 and 2013. *Source: Doing Business* database.

on their borrowing history from the previous 5 years. All financial institutions and insurance companies are required to provide data on loans of all sizes to the credit bureau. Lenders can access valuable information on firms and individuals—such as payment history, default information, property information and loan guarantor details.

Strengthening legal rights

High rankings on the strength of legal rights index capture economies where laws allow registered entities to easily use movable property as collateral—while secured creditors' rights are protected. In the past 5 years *Doing Business* has recorded 53 reforms affecting the strength of legal rights index.

FIGURE 14.4 Europe and Central Asia and OECD high-income economies remain at the top on the strength of legal rights index



Note: To ensure accurate comparisons, the figure shows data for the same 183 economies for all years, from DB2010 (2009) to DB2014 (2013). The economies added to the *Doing Business* sample after 2009 and so excluded here are Barbados, Libya, Malta, Myanmar, San Marino and South Sudan. This figure uses regional classifications for 2013.

Source: Doing Business database.

Economies in East Asia and the Pacific have consistently improved secured transactions regimes for small and medium-size firms (figure 14.4). Various Pacific island economies have implemented new secured transactions legislation and registries. Over the past year Palau replaced an outdated framework with a new Secured Transactions Act. Since 2006 the Marshall Islands, the Federated States of Micronesia, Samoa, the Solomon Islands, Tonga and Vanuatu have passed new collateral laws that strengthened their secured transactions regimes.

All these laws except Samoa's took a unitary approach to secured transactions, treating all types of security interests in movable property-such as pledges, charges and financial leases-equally in terms of creation, publicity, priority and enforcement. Among their many modern features, the new laws broadened the range of assets that can be used as collateral. The types of obligations-such as future or conditional obligations-that can be secured with movable property were also broadened. The new frameworks provide for clear priority rules outside bankruptcy and out-of-court enforcement procedures for secured creditors, so they can provide credit on more favorable terms.

A key feature of these reforms was the establishment of notice-based collateral

registries, where security rights are publicized and subsequently effective against third-party claims. The Marshall Islands, the Federated States of Micronesia, Palau, the Solomon Islands, Tonga and Vanuatu have established such registries. In economies that introduce modern movable collateral registries, firms tend to receive increased access to bank finance, lower interest rates and longer loan maturities. Recent studies show that the impact of a new collateral registry can be economically significant. In economies with such reforms, the number of firms with access to bank finance increases by about 8% on average, with a 3 percentage point reduction in interest rates and a 6-month extension of the maturity of loans. And a bigger positive impact is felt by smaller firms.6

Reform momentum in the region seems to be continuing. Papua New Guinea is awaiting the implementation of a new collateral registry. A new secured transactions regime is also expected in Samoa, which adopted collateral provisions for corporations with its 2001 Companies Act and passed the Personal Property Securities Act in 2013, which is pending implementation of its collateral registry. After East Asia and the Pacific, Latin America and the Caribbean is the other region where economies have established the most collateral registries, with Chile, Guatemala, Honduras and Mexico doing so in the past 5 years.

Other regions have also made great strides in improving their collateral regimes. Europe and Central Asia has slightly surpassed OECD high-income economies as the region with the highest average score on the strength of legal rights index. In the past 5 years 9 economies in Europe and Central Asia—including Estonia, Georgia, Kazakhstan, Lithuania and the former Yugoslav Republic of Macedonia—have modernized their secured transactions systems, compared with 4 OECD high-income economies (Australia, the Republic of Korea, Poland and Sweden).

Sub-Saharan Africa has the most economies reforming secured transactions, with 22—17 of which became members of the Organization for the Harmonization of Business Law in Africa and adopted the Uniform Act on Secured Transactions. Overall, 16 economies, representing all regions except the Middle East and North Africa, introduced collateral registries over the past 5 years. Nevertheless, enactment of secured transactions laws is planned for Jordan, the United Arab Emirates, and West Bank and Gaza. The reform process has also started in Morocco.

Deepening credit information

In the past 5 years 77 economies—half of those with a credit reporting system as recorded by *Doing Business* (154 in total)—implemented 100 regulatory reforms to improve their credit information systems (figure 14.5). All 7 regions implemented at least 1 reform a year in the past 5 years except in 2011, when only 5 regions made such reforms. East Asia and the Pacific is the region implementing the most reforms in the past year, with 8.

Since 2009, 23 economies have passed legislation that provides borrowers with the right to access data held on them.⁷

These include 5 in East Asia and the Pacific (China, Mongolia, the Philippines, Singapore, Vietnam), 5 in Europe and Central Asia (Cyprus, Montenegro, Serbia, Tajikistan, Uzbekistan), 4 in the Middle East and North Africa (Algeria, Oman, West Bank and Gaza, the Republic of Yemen), 4 in Sub-Saharan Africa (Angola, Ethiopia, Rwanda, Sierra Leone), 3 in Latin America and the Caribbean (Colombia, Costa Rica, Guatemala), 1 in South Asia (Bhutan) and 1 OECD high-income economy (the Slovak Republic).

Today 111 of the 189 economies covered by *Doing Business* guarantee by law consumers' right to access their credit information. In the other 78 economies borrowers do not have that right by law, though many credit registries and bureaus allow borrowers to inspect their own data in practice. While some credit registries and bureaus charge a fee for the access, more than half of the responding registries and bureaus grant free access at least once a year or under certain circumstances (such as following an adverse action by a lender).⁸

FIGURE 14.5 Latin America and the Caribbean leads the world in the depth of credit information index



Note: To ensure accurate comparisons, the figure shows data for the same 183 economies for all years, from DB2010 (2009) to DB2014 (2013). The economies added to the *Doing Business* sample after 2009 and so excluded here are Barbados, Libya, Malta, Myanmar, San Marino and South Sudan. This figure uses regional classifications for 2013. The data on the depth of credit information index exclude the 35 economies that do not have a credit registry or bureau: 12 in Latin America and the Caribbean, 11 in Sub-Saharan Africa, 7 in East Asia and the Pacific, 2 in the Middle East and North Africa, 1 in Europe and Central Asia, 1 in South Asia and 1 OECD high-income economy.

Source: Doing Business database.

Many economies expanded the coverage of borrowers by lowering the minimum threshold for loans included in registry or bureau databases.⁹ From 2009 to 2013 the number of economies with a minimum loan threshold below 1% of income per capita (including those where loans of all sizes are reported) increased from 104 to 129. The minimum threshold is often lowered by enacting new laws and regulations. In 2012 Algeria issued a Regulation on the Organization and Functioning of the Risk Center requiring banks and other financial institutions to declare all loans every month. In Brazil a circular that went into force in 2011 reduced the minimum threshold for loans reported by the central bank's credit information system by 80%. In 2010 Mongolia's credit registry eliminated the minimum threshold for loans included in its database. As a result the registry's coverage doubled after just 1 year.

Globally 8 economies expanded the set of information collected and distributed by adding data from retailers and utilities to credit reports. In 2010 Armenia adopted a decree granting the Armenian Credit Reporting Agency access to data of 3 national utility companies (Armenian Water and Sewerage, Electric Networks of Armenia and ArmRosGazprom). In 2011 the Bank of Mauritius Act went into force, extending coverage by the Mauritius Credit Information Bureau to all institutions offering credit facilities—including leasing facilities, hire-purchase companies and utilities.

Including credit information from retailers and utilities is an effective way of expanding the range of information distributed by credit registries and bureaus. Information on payment of, say, electricity and phone bills can help establish good credit histories for people without previous bank loans or credit cards. In Rwanda, when 2 mobile phone companies and an electricity and gas company started providing credit information in 2011, the country's credit bureau saw an immediate 2% increase in the number of firms and individuals registered in its database. Today credit registries and bureaus in 57 economies collect and distribute credit information from retailers and utilities.

Two other prominent features of credit information reforms were the development of online platforms to retrieve data and the provision of additional value added services. In the past 5 years 8 economies have established online platforms that allow for the retrieval and exchange of credit information. Credit bureaus also offer fraud detection, debt collection, marketing services and credit scoring, while credit registries offer ratings to financial institutions and other services to financial supervisors.

In the past 5 years 19 economies established credit registries or bureaus. Seven are in East Asia and the Pacific (Brunei Darussalam, Cambodia, the Lao People's Democratic Republic, Papua New Guinea, Timor-Leste, Tonga, Vanuatu), 5 in Sub-Saharan Africa (Ethiopia, Ghana, Rwanda, Sierra Leone, Uganda), 4 in Europe and Central Asia (Cyprus, the former Yugoslav Republic of Macedonia, Moldova, Tajikistan), 2 in the Middle East and North Africa (the Islamic Republic of Iran, Morocco) and 1 in South Asia (Bhutan).

In China the introduction of a public credit registry increased access to credit when banks learned additional information about borrowers through the registry.¹⁰ Among 47 economies in Sub-Saharan Africa, more than half have a credit registry but only 11 have credit bureaus. But a project is under way to establish credit bureaus in the 8 member states of the West African Economic and Monetary Union. Bureaus have also been licensed in Jamaica, Tanzania and Vietnam, and a new registry is being established in the United Arab Emirates.

NOTES

This topic note was written by Santiago Croci Downes, Catrice Christ, Nan Jiang, Magdalini Konidari and Yasmin Zand.

- 1. Kuntchev and others 2012.
- 2. Djankov, McLiesh and Shleifer 2007.
- 3. World Bank 2011b; UNCITRAL 2007.
- 4. World Bank 2012, p. 21.
- Earlier findings were discussed at the International Finance Corporation's Secured Transactions and Collateral Registries Peer to Peer Learning Event, Accra, Ghana, July 3-5, 2012.
- 6. Love, Martínez Pería and Singh 2013.
- In addition, Guyana adopted the Credit Reporting Act No. 9 of 2010, which guarantees consumers' right to access their data. The first credit bureau license was granted to Creditinfo with effect from July 15, 2013, and it is expected to be open for business to the public starting December 1, 2013.
- Eighty of 99 credit bureaus and 61 of 93 credit registries responded to the question, "What is the cost for borrowers to inspect their data?"
- While lowering a minimum threshold for loans included in registry or bureau databases is an effective way of expanding coverage, it may have side effects in increasing the number of borrowers blacklisted for small credit incidents.
- 10. Cheng and Degryse 2010.



- New Zealand provides the strongest minority investor protections in related-party transactions as measured by *Doing Business*—for the ninth year in a row.
- Doing Business recorded 9 legal changes strengthening minority investor protections in relatedparty transactions between June 2012 and June 2013 and 54 in the past 5 years.
- The United Arab Emirates made the biggest improvement in the strength of investor protections in 2012/13.
- Burundi has advanced the furthest toward the frontier in regulatory practice in protecting investors in related-party transactions since 2009.
- Increasing disclosure requirements was the most common feature of investor protection reforms in the past 5 years.
- Among regions, economies in Europe and Central Asia have strengthened investor protections the most since 2009—increasing disclosure obligations and amending the approval process for related-party transactions.

For more information on good practices and research related to protecting investors, visit http://www.doingbusiness .org/data/exploretopics/protectinginvestors. For more on the methodology, see the section on protecting investors in the data notes.

Protecting investors

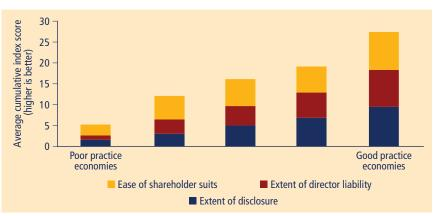
Following suspicions raised by shareholders and former executives, the Japanese group Olympus Corporation admitted to overpaying for goods and services purchased from related parties. In one instance Olympus executives agreed to consultancy fees of more than 30% for the \$2 billion acquisition of medical equipment maker Gyrus Group. They did so to hide losses. In 2012 shareholders filed a lawsuit seeking \$240 million in compensation for the resulting losses on their investments.¹

Obtaining capital is essential for entrepreneurs. But investors may be reluctant to provide funding if corporate insiders might simply pocket the funds. When legislation does not allow minority shareholders to bring suits and hold company directors accountable, investors tend to refrain from funding corporations unless they become controlling shareholders—reducing an economy's ability to finance private sector growth.

A recent OECD study highlighted how policy makers have strengthened regulation to prevent the potential damage that related-party transactions can cause to investor confidence. Measures taken to improve effectiveness include increasing scrutiny by market supervisors, establishing specialized courts and offsetting legal fees for shareholder actions.² Another study shows that minority shareholder expropriation by controlling shareholders is the main channel through which corporate governance affects firm value.³

Doing Business assesses the strength of minority shareholder protections against directors' misuse of corporate assets for personal gain. The indicators measure 3 aspects of investor protections: approval

FIGURE 15.1 Economies with extensive legislation on related-party transactions address the 3 aspects of regulation measured by *Doing Business*



Note: Poor practice economies are the 5 lowest-ranked economies on the strength of investor protections. The second column represents the 5 economies ranked from 140 to 144 on the strength of investor protections. The third column represents the 5 economies ranked from 93 to 97. The fourth column represents the 5 economies ranked from 45 to 49. Good practice economies are the 5 top-ranked economies. *Source: Doing Business* database.

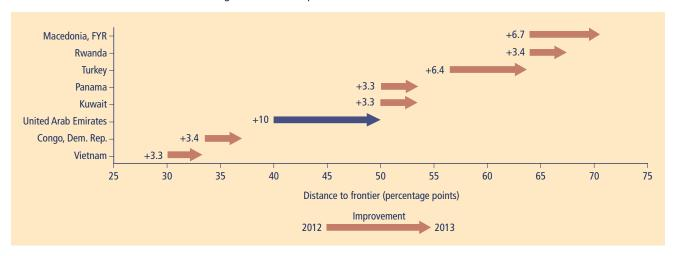


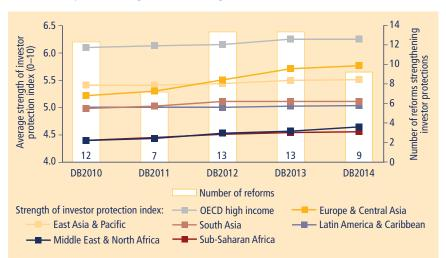
FIGURE 15.2 The United Arab Emirates strengthened investor protections the most in 2012/13

Note: The distance to frontier scores shown in the figure indicate how far each economy is from the best performance achieved by any economy on the protecting investors indicators since DB2006 (2005). The scores are normalized to range between 0 and 100, with 100 representing the frontier. Source: Doing Business database.

and transparency of related-party transactions (extent of disclosure index), liability of company directors for self-dealing (extent of director liability index) and shareholders' ability to obtain corporate documents before and during derivative or direct shareholder litigation (ease of shareholder suits index; figure 15.1). The standard case study assumes a related-party transaction between 2 companies where 1 individual is the controlling shareholder and a member of the boards of directors of both. The transaction is overpriced and causes damages to the buying company.

Though seemingly narrow in scope, regulation of related-party transactions involves many aspects of an economy's legal framework. Securities regulation, company law and procedural rules governing civil or commercial jurisdictions all play a role. In New Zealand the Companies Act, Financial Reporting Act, Securities Market Act, Exchange Listing Rules, Evidence Act, Limitation Act, Judicature Act, High Court Rules and Rules of Professional Conduct for Barristers and Solicitors are all taken into account by *Doing Business*. Together they create the most detailed and stringent regulation applying specifically to related-party transactions as measured by *Doing Business*.





Note: To ensure accurate comparisons, the figure shows data for the same 183 economies for all years, from DB2010 (2009) to DB2014 (2013). The economies added to the *Doing Business* sample after 2009 and so excluded here are Barbados, Libya, Malta, Myanmar, San Marino and South Sudan. This figure uses regional classifications for 2013.

Source: Doing Business database.

WHO REFORMED INVESTOR PROTECTIONS IN 2012/13?

Nine economies implemented legal changes strengthening minority investor protections in related-party transactions between June 2012 and June 2013. The United Arab Emirates was the economy improving minority shareholder protections the most in 2012/13 (figure 15.2). Ministerial Decree 239-1, adopted in August 2012, requires companies to include in their annual financial statements detailed information on transactions concluded in the past year with parties closely related to the company through family ties, cross-investments or common executives. No such disclosure obligation previously existed. It also entitles any shareholder of a company to file a petition in court seeking to suspend transactions allegedly concluded in breach of the law's

TABLE 15.1 Who strengthened investor protections in 2012/13—and what did they do?			
Feature	Economies	Some highlights	
Increased disclosure requirements	Democratic Republic of Congo; Panama; United Arab Emirates; Vietnam	Panama amended its rules on form, content and timing for communication of significant events of issuers registered with the National Securities Commission. The sale or acquisition of assets that represent 10% or more of a company's value must now be publicly disclosed.	
Made it easier to sue directors	Democratic Republic of Congo; Turkey; United Arab Emirates	Turkey adopted a new Commercial Code. Interested directors are now required to reveal profits from related-party transactions.	
Regulated approval of related- party transactions	Democratic Republic of Congo; Greece	The Democratic Republic of Congo adopted the Organization for the Harmonization of Business Law in Africa's Uniform Act on Commercial Companies and Economic Interest Groups. Now both shareholders and boards of directors must approve related-party transactions.	
Increased access to corporate information	Rwanda; Turkey	Rwanda adopted the Law Relating to the Civil, Commercial, Labor and Administrative Procedure 21/2012, which amends provisions of the Civil Procedure Code. The parties are now entitled to confront each other in civil and commercial hearings and, with court authorization, cross-examine witnesses.	
Allowed company inspections by external auditors	Kuwait	Kuwait amended its Companies Law. Shareholders who hold 5% of the shares of a company may now request the Ministry of Commerce and Industry to appoint an external auditor to inspect the company.	

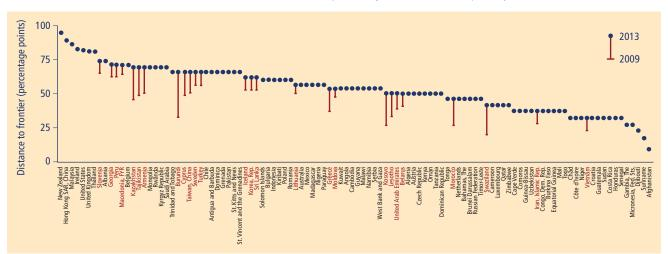
Source: Doing Business database.

requirements. In addition, Kuwait amended its Companies Law, making it possible to appoint external auditors to inspect companies.

Two economies in Sub-Saharan Africa also amended legislation to better protect minority shareholders (table 15.1). The Democratic Republic of Congo joined the Organization for the Harmonization of Business Law in Africa in July 2012. As a result the organization's Uniform Act on Commercial Companies and Economic Interest Groups became applicable. The act provides approval and disclosure requirements for related-party transactions and makes it possible to sue directors for mismanagement of company affairs. Rwanda allowed parties to confront each other in civil and commercial hearings and, with court authorization, cross-examine witnesses.

WHAT HAVE WE LEARNED FROM 5 YEARS OF DATA?





Note: The distance to frontier scores shown in the figure indicate how far each economy is from the best performance achieved by any economy on the protecting investors indicators since DB2006 (2005). The scores are normalized to range between 0 and 100, with 100 representing the frontier. The data refer to the 183 economies included in DB2010 (though for practical reasons the figure does not show all 183). Barbados, Libya, Malta, Myanmar, San Marino and South Sudan were added in subsequent years. The vertical bars show the improvement in the 26 economies advancing the most toward the frontier in protecting investors between 2009 and 2013. *Source: Doing Business* database.

Over the past 5 years Europe and Central Asia has been the most active region in strengthening minority shareholder protections against self-dealing, continuing a trend of closing the gap with OECD high-income economies (figure 15.3). Almost half the economies in the region (48%) implemented at least 1 such reform, followed by 35% in the Middle East and North Africa, 20% in East Asia and the Pacific, 19% among OECD high-income economies, 18% in Latin America and the Caribbean, 15% in Sub-Saharan Africa and 13% in South Asia.

During that period the most common change has been increasing disclosure obligations and amending the approval process for related-party transactions—with 70% of reformers doing so—as opposed to, for example, increasing director liability or access to evidence. Among OECD high-income economies that share was even higher, at 85%. Contrary to global trends, most economies in Latin America and the Caribbean that amended legislation focused on increasing the liability of company directors in cases of prejudicial related-party transactions. Meanwhile, Sub-Saharan Africa had the largest share of economies undertaking a comprehensive overhaul of regulations affecting all 3 aspects of investor protections measured by *Doing Business*.

Over the past 5 years Albania, Burundi, Kosovo, Mexico, Rwanda, Swaziland, Tajikistan and Thailand have been among the economies making comprehensive changes to several areas of regulation that affect the protections of minority shareholders in related-party transactions. Burundi, the economy that has advanced the furthest toward the frontier in regulatory practice in protecting investors since 2009, did so by thoroughly updating the way private companies are governed (figure 15.4). A new Company Law enacted in May 2011 introduced several good practices and principles designed to prevent the misuse of corporate funds, such as shareholder approval for related-party transactions, extensive disclosure requirements, prior external review of related-party transactions and explicit penalties for company executives found liable in case of losses.

NOTES

This topic note was written by Hervé Kaddoura and Nadine Abi Chakra.

- Hiroko Tabuchi, "Arrests in Olympus Scandal Point to Widening Inquiry Into a Cover-Up," New York Times, February 16, 2012, http:// www.nytimes.com/2012/02/17/business/ global/7-arrested-in-olympus-accounting-cover-up.html.
- 2. OECD 2012.
- 3. Bae and others 2012.



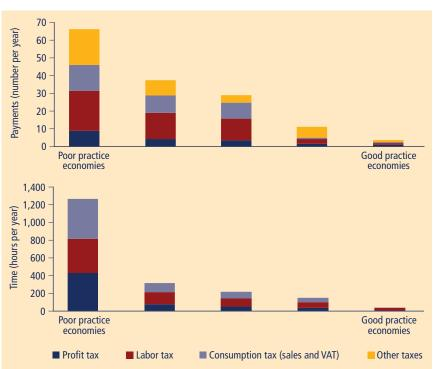
- Between June 2012 and June 2013 Doing Business recorded 32 reforms making it easier or less costly for companies to pay taxes—and since 2009 has recorded 189.
- Guatemala made the biggest improvement in the ease of paying taxes in the past year.
- Belarus has advanced the most toward the frontier in regulatory practice in paying taxes since 2008.
- The most common feature of tax reforms in the past 5 years was to reduce profit tax rates, often in the context of parallel efforts to improve tax compliance. But in the past 3 years more economies focused on introducing or improving electronic systems.
- Among regions, Europe and Central Asia made the biggest improvement in the ease of paying taxes over the past 5 years.

For more information on good practices and research related to paying taxes, visit http://www.doingbusiness.org/data/ exploretopics/paying-taxes. For more on the methodology, see the section on paying taxes in the data notes.

Paying taxes

Russian cosmonaut Pavel Vinogradov, an International Space Station crew member, has become the first person ever to pay taxes from space. Pavel paid his land tax using the Russian Federation's Sberbank online banking system.¹ Revenue authorities around the world are continuously making great efforts to streamline administrative processes and modernize payment systems. Today firms can file tax returns electronically in 76 of the 189 economies covered by *Doing Business*—from the taxpayer's home, library, workplace or, as Russia shows, even from space.

FIGURE 16.1 Labor taxes and mandatory contributions account for a large share of the tax payments in many economies



Note: Poor practice economies are the 5 lowest-ranked economies on the ease of paying taxes. The second column represents the 5 economies ranked from 140 to 144 on the ease of paying taxes. The third column represents the 5 economies ranked from 93 to 97. The fourth column represents the 5 economies ranked from 45 to 49. Good practice economies are the 5 top-ranked economies. *Profit tax* refers to taxes levied on taxable income or capital gains. *Labor tax* refers to all labor taxes and mandatory contributions levied on gross salaries, net salaries or number of employees. *Consumption tax* refers to value added tax (VAT) and sales tax for which the statutory incidence does not fall on the firm. *Other taxes* refers to all other taxes except labor, profit and consumption taxes, such as property taxes, vehicle taxes, interest taxes and municipal fees. *Doing Business* measures only the time to comply with 3 major taxes: profit tax, labor tax and consumption tax. *Source: Doing Business* database.

Doing Business records the taxes and mandatory contributions that a standard medium-size firm must pay in a given year and measures the administrative burden of paying taxes and contributions.² It does so using 3 indicators: number of payments, time and total tax rate. The number of payments indicates the frequency with which the company has to file and pay different types of taxes and contributions, adjusted for the manner in which those filings and payments are made.³ The time indicator captures the number of hours it takes to prepare, file and pay 3 major types of taxes: profit taxes, consumption taxes, and labor taxes and mandatory contributions. The total tax rate measures the amount of taxes and mandatory contributions borne by the standard firm (as a percentage of commercial profit).⁴ These indicators do not take into account the fiscal health of economies, the macroeconomic conditions under which governments collect revenue or the public services supported by taxation. Rankings on the ease of paying taxes are simple averages of the percentile rankings of its component indicators, with a threshold applied to the total tax rate.5

According to World Bank Enterprise Surveys covering 121 economies, in the majority of these economies businesses consider tax rates to be among the top 5 constraints to their business, and tax administration to be among the top 11.6 Research has shown that high corporate tax rates are negatively associated with levels of corporate investment and entrepreneurship. Moreover, economies with high tax rates have larger informal sectors.⁷ And corporate tax rates might be negatively correlated with economic growth.⁸ Another study showed that a 1 percentage point increase in the total tax rate can be associated with a 3 percentage point increase in evasion.9 Yet taxes are essential to raise revenues so that governments can fund social programs and public investments that promote economic growth and development.

Striking the right balance is therefore a great challenge for governments when designing tax policies. Whom to tax, by how much and how? One way to encourage compliance and have an effective tax system is to keep rules as clear and simple as possible. Thus it is important to measure both the level of tax rates and the administrative burden of compliance (figure 16.1). Overly complicated tax systems encourage evasion and are associated with larger informal

sectors, more corruption and less investment. $^{\mbox{\tiny 10}}$

WHO REFORMED IN PAYING TAXES IN 2012/13?

Between June 2012 and June 2013 *Doing Business* recorded 32 reforms making it easier or less costly for firms to pay taxes (table 16.1). Europe and Central Asia recorded the most reforms easing compliance with tax obligations (by 9 economies of 26), followed by Sub-Saharan Africa (8 of 47) and Latin America and the Caribbean (5 of 32). Eleven economies introduced or enhanced electronic filing, eliminating the need for 74 separate tax payments and reducing compliance time by almost 200 hours in total.

Guatemala improved the most on the ease of paying taxes in 2012/13. The Guatemalan tax authority in January 2012 launched its new online system, Declaraguate, for filing and paying all taxes (except labor taxes and mandatory contributions). The new system allows taxpayers to pay their taxes online without a need to sign a contract and open an account with a specific bank. In addition, Declaraguate has expanded the

Feature	Economies	Some highlights
Introduced or enhanced electronic systems	Croatia; Guatemala; FYR Macedonia; Madagascar; Maldives; Moldova; Morocco; Paraguay; Philippines; Rwanda; Sri Lanka	Rwanda introduced e-filing for corporate income tax, value added tax and labor contributions. The system was fully rolled out in 2012.
Reduced profit tax rate by 2 percentage points or more	Burundi; Gabon; Guyana; Jamaica; Lao PDR; Myanmar; Sweden; Tajikistan	The government of Sweden, in its 2013 budget statement, reduced the corporate income tax rate from 26.3% to 22% for 2013.
Merged or eliminated taxes other than profit tax	Armenia; Burkina Faso; Republic of Congo; Iceland; South Africa; Tajikistan; Uzbekistan	Tajikistan merged the minimal income tax with the corporate income tax and abolished the retail sales tax.
Decreased number of tax filings or payments	Albania; Panama; Romania	Panama changed the payment frequency for corporate income taxes from monthly to quarterly.
Reduced labor taxes and mandatory contributions	Republic of Congo; Thailand	Thailand decreased employers' social security contribution rate from 5% in 2011 to 3% for January–June 2012 and 4% for July–December 2012.
Simplified tax compliance process	Qatar; Ukraine	Qatar relaxed the disclosure requirements accompanying the corporate income tax return for entities 100% owned by Qatari or Gulf Cooperation Council nationals.
Introduced change in cascading sales tax	The Gambia	The Gambia replaced the sales tax with the value added tax, now set at 15%.

TABLE 16.1 Who made paying taxes easier and lowered the tax burden in 2012/13—and what did they do?

Source: Doing Business database.

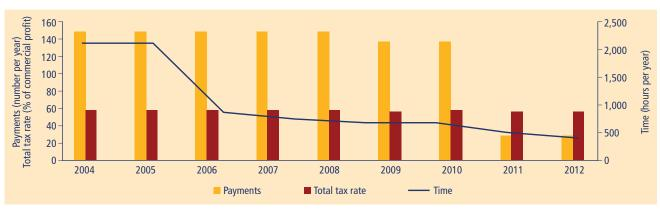


FIGURE 16.2 Ukraine has systematically reduced the time to comply with tax obligations

Source: Doing Business database.

electronic filing and payment option to such taxes as the solidarity tax. An electronic system for generation, transmission, validation and payment of social security contributions has been available since 2009, through the online platform administered by the Guatemalan Social Security Institute, and by 2012 this payment method had been picked up by the majority of medium-size businesses. This reduced the number of payments from 21 to 7 and the time to comply with tax obligations by 6 hours as measured by *Doing Business*.

Twelve economies implemented other measures to ease compliance with tax obligations. Three economies (Albania, Panama and Romania) lowered the number of tax filings or payments. In Albania and Panama corporate income taxes are now paid quarterly rather than monthly. Seven economies merged or eliminated some types of taxes (Armenia, Burkina Faso, the Republic of Congo, Iceland, South Africa, Tajikistan and Uzbekistan). Two other economies, Qatar and Ukraine, simplified tax returns. Ukraine simplified the corporate income tax, VAT and social security contribution reports filed by companies. In 2012 these efforts reduced the time to comply with Ukrainian tax regulations by 101 hours, from 491 to 390 hours (figure 16.2).

Eight economies reduced profit tax rates in 2012/13: 1 high-income economy (Sweden), 2 upper-middle-income ones (Gabon and Jamaica), 2 lowermiddle-income ones (Guyana and the Lao People's Democratic Republic) and 3 low-income ones (Burundi, Myanmar and Tajikistan). Reductions in profit tax rates are often combined with efforts to widen the tax base by eliminating exemptions and with increases in the rates of other taxes, such as the VAT.

In 2012/13 some economies increased the tax burden for small and medium-size firms. Eight increased profit or income taxes (the Arab Republic of Egypt, El Salvador, Greece, Senegal, Serbia, the Slovak Republic, South Sudan and Togo). Four increased labor taxes and mandatory contributions (the Democratic Republic of Congo, Côte d'Ivoire, Tonga and Vietnam). And Bosnia and Herzegovina, Fiji, Mauritania, the Seychelles and Tonga introduced new taxes in the past year.

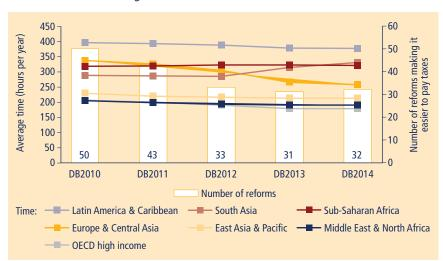
WHAT HAVE WE LEARNED FROM 5 YEARS OF DATA?

Since 2009 *Doing Business* has recorded 189 tax reforms in 114 economies. Of these reforms, 57 introduced or enhanced online filing systems. These and other improvements to simplify tax compliance reduced the time to comply with the 3 main taxes measured (profit, labor and consumption) by 20 hours on average, and the number of payments by 4. Europe and Central Asia had the biggest improvement, reducing the number of payments by 20 on average and the time by 80 hours (figure 16.3). Belarus has advanced the furthest toward the frontier in regulatory practice in paying taxes in Europe and Central Asia and globally since 2008 (figure 16.4).

Besides easing the administrative burden of taxes, many economies also reduced tax rates, often from relatively high levels and with complementary efforts to improve tax compliance. Among regions, Sub-Saharan Africa had the largest reduction in the total tax rate: 17.5 percentage points on average since 2008. Some of this reduction came from the introduction of the VAT, which replaced the cascading sales tax.11 Burundi, the Democratic Republic of Congo, Djibouti, The Gambia, Mozambique, Sierra Leone and Swaziland all introduced VAT systems. Some Sub-Saharan economies also lowered profit tax rates over the past 5 years, including Benin, Cape Verde, the Republic of Congo, The Gambia, Madagascar, Mali, Niger and Sudan. Over the same period, the biggest reduction in the share of profit taxes in the total tax rate occurred in East Asia and the Pacific, where it fell by 5.3 percentage points on average.

Electronic systems for filing and paying taxes, if implemented well and used by most taxpayers, benefit both tax authorities and firms. For tax authorities, e-filing lightens workloads and reduces operational costs such as for processing, handling and storing tax returns. At the same time, e-filing increases compliance with tax obligations and saves time.¹² By 2012, 76 economies had fully implemented electronic filing and payment of taxes.





Note: To ensure accurate comparisons, the figure shows data for the same 183 economies for all years, from DB2010 (2008) to DB2014 (2012). The economies added to the *Doing Business* sample after DB2010 and so excluded here are Barbados, Libya, Malta, Myanmar, San Marino and South Sudan. This figure uses regional classifications for DB2014. *Source: Doing Business* database.

Sub-Saharan economies face particularly difficult challenges with implementing electronic systems for filing and paying taxes. Rolling out new information and communication technologies, and then educating taxpayers and tax officials in their use, are not easy tasks for any government. But where citizens face limited broadband access, power shortages, slow network speeds and system failures, implementation is slow and the challenges are even greater.¹³

In 2012/13, however, electronic systems became more popular among taxpayers in Kenya, Madagascar, Rwanda and Uganda.

The Kenya Revenue Authority began introducing an online filing system for VAT in 2009, and over the past 3 years use of the system picked up among taxpayers. Companies have reported improvements in the processing speed on the filing website, a major source of delay in previous years. The time required to comply with VAT has fallen from 340 hours to 308.

In Latin America and the Caribbean, economies including Colombia, Guatemala, Mexico, Paraguay and Uruguay have implemented electronic systems for filing and paying taxes over the past 5 years. In 2010 Colombia began requiring all companies with turnover equal to or above Col\$500 million (about \$262,885) to file and pay the corporate income tax and VAT through the Electronic Informatic Services provided by the National Tax Authority. In the same year, Colombia upgraded its electronic system, the MUISCA (Single Automated Model of Income, Services and Control) system, to ease e-filing and payment for the corporate income tax and VAT. As a result the time to comply with these tax obligations dropped by 15 hours, and the number of payments by 11.

In East Asia and the Pacific 7 of 25 economies have established electronic systems for filing and paying taxes: China;



Note: The distance to frontier scores shown in the figure indicate how far each economy is from the best performance achieved by any economy on the paying taxes indicators since DB2006 (2004). The scores are normalized to range between 0 and 100, with 100 representing the frontier. The data refer to the 183 economies included in DB2010 (though for practical reasons the figure does not show all 183). Barbados, Libya, Malta, Myanmar, San Marino and South Sudan were added in subsequent years. The vertical bars show the improvement in the 20 economies advancing the most toward the frontier in paying taxes between 2008 and 2012. *Source: Doing Business* database.

Hong Kong SAR, China; Malaysia; the Philippines; Singapore; Taiwan, China; and Thailand. In the past 5 years only Malaysia and the Philippines have further rolled out their electronic systems.

Similarly, economies in the Middle East and North Africa have been slow in picking up the pace on new technology for filing and paying taxes. Only 5 of 20 economies have implemented electronic systems for submitting tax declarations and paying taxes. These include Morocco, Saudi Arabia and the United Arab Emirates, which reformed in this area in the past 5 years.

In South Asia, India is the only economy (of 8) with a complete online system for filing and paying taxes. But in the past year Maldives and Sri Lanka have introduced online platforms for filing and paying labor contributions, easing the administrative burden for businesses of complying with labor regulations. Still, as of 2012 most companies were not taking advantage of the electronic payment options. Pakistan also has an established electronic system for filing and paying the corporate income tax and VAT, but uptake has been limited.

NOTES

This topic note was written by Valter Deperon, Michelle Hanf, Joanna Nasr, Nadia Novik and Nina Paustian.

- Svetlana Kalmykova, "Taxmen Reach Agreement on Cooperation," *The Voice of Russia*, May 16, 2013. http://voiceofrussia .com/2013_05_16/Taxmen-reach -agreement-on-cooperation.
- The case study company started operations on January 1, 2011. *Doing Business* measures all taxes and mandatory contributions that apply to the standardized business in its second year of operation, January 1– December 31, 2012.
- 3. Companies sometimes prefer more frequent payments to smooth cash flows.
- 4. Commercial profit is essentially net profit before all taxes borne. It differs from the conventional profit before tax, reported in financial statements. In computing profit before tax, many of the taxes borne by a firm are deductible. In computing commercial profit, these taxes are not deductible. Commercial profit is computed as sales minus cost of goods sold, minus gross salaries, minus administrative expenses, minus other expenses, minus provisions, plus capital gains (from the property sale) minus interest expense, plus interest income and minus commercial depreciation. To compute the commercial depreciation, a straight-line depreciation method is applied, with the following rates: 0% for the land, 5% for the building, 10% for the machinery, 33% for the computers, 20% for the office equipment, 20% for the truck and 10% for business development expenses. Commercial profit amounts to 59.4 times income per capita.
- 5. The threshold is set at the 15th percentile of the total tax rate distribution, which in

this year's report (for 2012) is 25.5%. All economies with a total tax rate below this level receive the same percentile ranking on this component. The threshold is not based on any economic theory of an "optimal tax rate" that minimizes distortions or maximizes efficiency in the tax system of an economy overall. Instead it is mainly empirical, set at the lower end of the distribution of tax rates levied on medium-size enterprises in the manufacturing sector as observed through the paying taxes indicators. This approach reduces the bias in the indicators toward economies that do not need to levy significant taxes on companies like the Doing Business standardized company because they raise revenue in other ways—for example, through taxes on foreign companies, taxes on sectors other than manufacturing or from natural resources (all of which are outside the scope of the methodology).

- 6. http://www.enterprisesurveys.org/.
- 7. Djankov and others 2010.
- 8. Lee and Gordon 2005.
- 9. Fisman and Wei 2004.
- 10. Djankov and others 2010.
- 11. The VAT is collected by firms and its cost is fully passed on to consumers. Because firms have to make the payments and spend time filling out returns, the VAT is included in the indicators on payments and time. But the amount of VAT paid is not included in the total tax rate. A cascading sales tax, which is paid at every point of the supply chain, is included in the total tax rate because firms cannot deduct the sales tax they pay on supplies from the amount they owe on sales. Economies introducing the VAT to replace the sales tax have therefore seen a reduction in their total tax rate.
- 12. Edwards-Dowe 2008.
- 13. For more information, see the case study on Malaysia.

Trading across borders

In the past year the time to import in Madagascar fell by 13%. "Before the MIDAC (Ministries, Departments and Control Agencies) system was rolled out, I would spend more than a week completing the necessary paperwork for the import process. Paper documents had to be obtained and submitted through different government offices spanning over 350 kilometers," says a trader in Antananarivo, speaking about an electronic platform introduced in 2012 that connects ministries, operators and control agencies involved in trade. "Those days are over. I now submit most documents on the electronic platform, which gives me additional resources for my core operations as I handle more imports every month. My bottom line has increased, and so has trade."

Red tape and costs to ship goods overseas are significant impediments to trade. Complicated border processes and bureaucratic bottlenecks hinder economic growth considerably by reducing access to global markets. This is a particular problem in developing economies: in some African economies revenue losses from inefficient border procedures are estimated to exceed 5% of GDP.¹

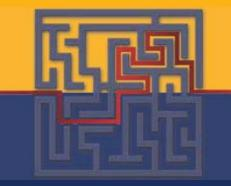
Excessive delays in exporting and importing can lower the volume of trade. A 10% reduction in the time it takes to move cargo from the production line to the ship increases exports by 4%, all else being equal.² In Sub-Saharan Africa reducing inland travel time by 1 day increases exports by 7%.³ In Uruguay a 10% increase in the median time spent in customs lowers the growth rate of exports by 1.8%.⁴

In short, trade competitiveness is greatly affected by economies' trade procedures and infrastructure. The more costly and time-consuming it is to export or import, the more difficult it is for local companies to reach international markets, especially in landlocked economies. Outdated and inefficient border procedures, inadequate infrastructure and unreliable logistics services are all likely to increase the time it takes to trade—driving up costs like storage fees and inspection charges.

To shed light on the bureaucratic and logistical hindrances facing traders, Doing Business measures the time and cost (excluding tariffs) of exporting and importing a standard containerized cargo by sea transport and the number of documents needed to complete the transaction.5 The indicators cover documentation requirements and procedures at customs and other regulatory agencies as well as at ports. They also cover logistical aspects, including the time and cost of inland transport between the largest business city and the main port used by traders. As measured by Doing Business, trading across borders has been easiest in Singapore since 2007. Of the 4 components of trade covered by Doing Business-document preparation, port and terminal handling, customs clearance and inland transport—the 2 biggest obstacles for traders in low-ranking economies are document preparation and inland transport because of administrative hurdles and poor infrastructure (figure 17.1).

WHO REFORMED IN TRADING ACROSS BORDERS IN 2012/13?

Benin recorded the biggest improvement in the ease of trading across borders in 2012/13. The government implemented a series of changes affecting exports and imports that helped cut delays by 10% in 2012/13 alone. But many improvements started earlier. In 2007 Benin began



- Trading across borders is easiest in Singapore for the seventh year in a row.
- Doing Business recorded 22 reforms making it easier to trade across borders between June 2012 and June 2013 and 133 in the past 5 years.
- Benin made the biggest improvement in the ease of trading across borders in the past year.
- Belarus has made the greatest progress toward the frontier in regulatory practice in trading across borders since 2009. The other 9 of the 10 economies that have made the most progress are in Sub-Saharan Africa.
- The most common feature of trade facilitation reforms recorded by *Doing Business* in the past
 5 years was the introduction or improvement of electronic submission and processing. But in 2012/13 the most common feature was the improvement of customs administration.
- Among regions, Sub-Saharan Africa made the biggest reductions in the time to trade across borders in the past 5 years. Europe and Central Asia made the biggest reductions in the number of documents required to export and import. OECD high-income economies made the biggest reductions in export and import costs.

For more information on good practices and research related to trading across borders, visit http://www.doingbusiness .org/data/exploretopics/trading-acrossborders. For more on the methodology, see the section on trading across borders in the data notes.

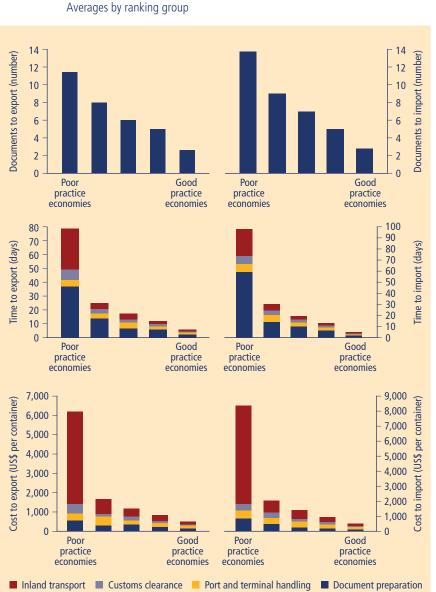


FIGURE 17.1 It is easier, less time-consuming and cheaper to trade in economies following good practices Averages by ranking group

Note: Poor practice economies are the 5 lowest-ranked economies on the ease of trading across borders. The second column represents the 5 economies ranked from 140 to 144 on the ease of trading across borders. The third column represents the 5 economies ranked from 93 to 97. The fourth column represents the 5 economies ranked from 93 to 97. The fourth column represents the 5 economies ranked from 45 to 49. Good practice economies are the 5 top-ranked economies. Document preparation includes the obtainment, preparation and submission of all documents involved in trade. Port and terminal handling includes all processes at ports. Customs clearance includes clearance by customs authorities and all other border agencies involved. Inland transport refers to transport between the trader's warehouse in the largest business city to the port most used by the trader.

Source: Doing Business database.

renovating its ports to increase access and efficiency and improve conditions through 24-hour operations, secure payment systems and an expanded container terminal in Cotonou. In 2010 an Automated System for Customs Data (Asycuda++) was installed, allowing for electronic submission of the documents required to export and import. And in 2012 an electronic single window and electronic payment system was introduced, further reducing document preparation times. Building on these reforms, in 2012/13 the port of Cotonou reduced vessel waiting times by implementing a window berthing system to use terminal resources optimally according to cargo ship arrivals. In the meantime, infrastructure upgrades increased the number of exit points and terminals, while designated parking areas and loading and unloading time limits for trucks reduced congestion around the port, which had added considerably to transport time in previous years.

Though administrative burdens remain in Benin, the situation for traders has greatly improved: it takes 29% less time to import and 24% less time to export than in 2006 (figure 17.2). As a result export and import times in Benin are now aligned with those in many neighboring economies. Improvements in Benin have also had effects beyond its borders. Because overseas goods that go to and from Niger transit through the port of Cotonou, Nigerien traders have also seen lower export and import times.

Benin was not alone. Another 21 economies also recorded reforms making it easier to trade across borders in 2012/13 (table 17.1). Of the total of 22 reforms, Sub-Saharan Africa had 10, followed by Europe and Central Asia with 6. Reforms were also recorded in Latin America and the Caribbean (4), OECD high-income economies (1) and South Asia (1). Four economies made trading across borders more difficult: 3 in Sub-Saharan Africa and 1 in Latin America and the Caribbean.

Improving customs administration was the most common feature of trade facilitation reforms in 2012/13, with 8 economies reducing the number of documents required by customs or streamlining the process to obtain and submit forms. Four of these economies are in Sub-Saharan Africa, where document preparation time is a considerable hurdle for trade—with an average delay of 16.8 days for exports and 20.6 days for imports.

Automation continued to play an important role in reforms as well. As in previous years, several economies—for example, Greece, Madagascar and the

TABLE 17.1 Who made trading across borders easier in 2012/13—and what did they do?			
Feature	Economies	Some highlights	
Improved customs administration	Argentina; Azerbaijan; Benin; Burundi; Republic of Congo; Swaziland; Ukraine; Uzbekistan	Uzbekistan abolished the need to register import contracts with customs.	
Introduced or improved electronic submission and processing	El Salvador; Greece; Madagascar; Russian Federation; Sri Lanka; Uruguay	The Russian Federation introduced an electronic system for submitting export and import documents.	
Introduced electronic single window	El Salvador; Mexico; Mozambique; Rwanda	Mexico implemented an electronic single window for trade.	
Strengthened transport and port infrastructure	Benin; Central African Republic; Croatia	The Central African Republic rehabilitated the key transit road at its border with Cameroon.	
Improved port procedures	Benin; Guinea; Latvia	Latvia launched a new electronic container terminal booking system at the port of Riga.	
Introduced or improved risk- based inspections	Mauritania	Mauritania introduced a risk-based inspection system with scanners.	

TABLE 17.1 Who made trading across borders easier in 2012/13—and what did

Source: Doing Business database.

FIGURE 17.2 A series of reforms made importing faster in Benin



Source: Doing Business database.

Russian Federation—automated customs submission and processing by allowing electronic lodgment and payments.

Economies are also virtually linking traders and agencies involved in trade and transport through electronic single windows. This report features a case study on single window systems that tracks the challenges and successes associated with the systems implemented in Azerbaijan, Colombia and Singapore.

WHAT HAVE WE LEARNED FROM 5 YEARS OF DATA?

Over the past 5 years *Doing Business* recorded 133 trade facilitation reforms around the world. Sub-Saharan Africa implemented the most reforms by far, with 46. During the same period, 70% of economies in that region implemented at least 1 reform. Europe and Central Asia as well as the Middle East and North Africa also had a large share of economies reforming—67% in both regions.

The effects recorded from the reforms varied by region. Europe and Central Asia made the biggest reductions in the number of documents required to export and import. OECD high-income economies made the biggest reductions in export and import costs. And Sub-Saharan Africa made the biggest reductions in the time to trade.

The 133 reforms recorded in the past 5 years in 100 economies have made trading across borders faster and easier around the world. In 2009 the world average to export a standard containerized cargo by sea transport was 23.5 days, and 25.9 days to import.⁶ Today it takes 21.8 days on average to export and 24.2 days to import (figure 17.3). The approximately 2-day cut in the average world trading time could seem like a small feat, but even small gains can provide significant benefits. Research has found that for each additional day that a product is delayed before being shipped, trade volume falls by more than 1%.7

Though many economies have made great strides in improving international trade practices in the past 5 years, Belarus' case is particularly noteworthy. Belarus has undertaken a series of reforms in customs administration and electronic submission, including the implementation of a risk-based management system and the improvement of border crossing operations. All this has resulted in considerable gains in narrowing the gap with the frontier in regulatory practice in trading across borders—especially since 2009 (figure 17.4).

Equally remarkably, 9 of the 10 economies that made the greatest progress toward the frontier in regulatory practice in trading across borders over the past 5 years are in Sub-Saharan Africa. In a region where trading across borders remains the most difficult, Angola, Burundi, Ethiopia, Lesotho, Rwanda, South Africa, Sudan, Uganda and Zambia took steps to make it easier for traders to trade with their overseas partners.

Globally the most common feature of trade facilitation reforms in all regions

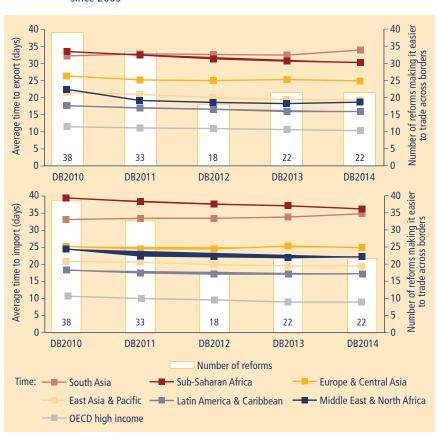


FIGURE 17.3 Export and import times have fallen by an average of 2 days across regions since 2009

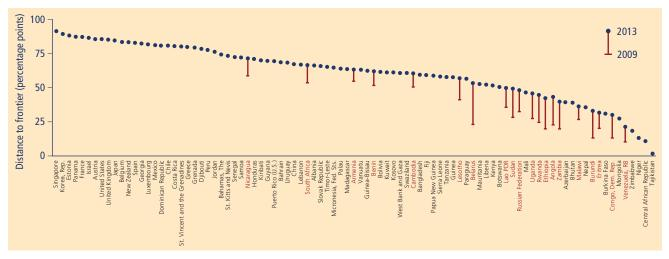
over the past 5 years was the introduction or improvement of electronic submission and processing of customs declarations. Improving customs administration and enhancing port procedures were the second and third most common features, especially in Sub-Saharan Africa and the Middle East and North Africa. The introduction or improvement of risk-based inspection systems has also facilitated trade, especially in Europe and Central Asia and Latin America and the Caribbean.

NOTES

This topic note was written by Jean Arlet, Iryna Bilotserkivska, Robert Murillo and Mikiko Imai Ollison.

 The OECD Trade Facilitation Indicators (TFIs) measure the relative economic impact of addressing specific hurdles in the trade and border procedures in 133 countries. Moise and Sorescu (2013) provide further details on the methodology and findings from the TFIs. They find that the policy areas that seem to have the greatest impact on trade volumes and trade costs are the availability of trade-related information, the simplification and harmonization of documents, the streamlining of procedures and the use of automated processes.





Note: The distance to frontier scores shown in the figure indicate how far each economy is from the best performance achieved by any economy on the trading across borders indicators since DB2006 (2005). The scores are normalized to range between 0 and 100, with 100 representing the frontier. The data refer to the 183 economies included in DB2010 (though for practical reasons the figure does not show all 183). Barbados, Libya, Malta, Myanmar, San Marino and South Sudan were added in subsequent years. The vertical bars show the improvement in the 20 economies advancing the most toward the frontier in trading across borders between 2009 and 2013. *Source: Doing Business* database.

Note: To ensure accurate comparisons, the figure shows data for the same 183 economies for all years, from DB2010 (2009) to DB2014 (2013). The economies added to the *Doing Business* sample after 2009 and so excluded here are Barbados, Libya, Malta, Myanmar, San Marino and South Sudan. This figure uses regional classifications for 2013. *Source: Doing Business* database.

- Djankov, Freund and Pham 2010. The authors determine how time delays affect international trade, especially the days it takes to move a standard cargo from the factory gate to the vessel. They use a gravity equation that controls for remoteness and find significant effects of time and costs on trade.
- Freund and Rocha 2011. The authors use a modified gravity equation that controls for importer fixed effects and exporter remoteness to determine whether different types of export costs affect trade differently. A key conclusion is that inland transit delays have a robust negative effect on the value of exports.
- 4. Carballo, Graziano and Martincus 2013. The authors estimate the trade effects of customs delays on firm exports in Uruguay during 2002-11. Using a dataset that consists of nearly all export transactions in Uruguay during that period—with the associated time it took for each of these transactions to go through customs—the authors find a significant correlation between time delays and export flows. Effects are particularly severe for exports of time-sensitive products to secondary buyers in OECD economies.
- Doing Business measures the time and cost (excluding tariffs) of exporting and importing a standardized 20-foot, 10-ton

cargo container of goods by sea transport, except for the time and cost at sea. Because the *Doing Business* methodology only considers trade by sea transport, regional trade—which is becoming increasingly important for small and medium-size enterprises—might not be captured in regions such as Sub-Saharan Africa and Europe and Central Asia. To ensure comparability across economies, *Doing Business* assumes trade by sea transport because it accounted for 80% of the volume of global trade in 2012 (UNCTAD 2013).

- 6. Includes every official procedure but excludes the actual time at sea.
- 7. Djankov, Freund and Pham 2010.



- Enforcing contracts is easiest in Luxembourg, where resolving the standardized commercial dispute measured by *Doing Business* takes 321 days and 26 procedures and costs 9.7% of the value of the claim.
- Doing Business recorded 14 reforms making it easier to enforce contracts between June 2012 and June 2013—and 66 over the past 5 years.
- Côte d'Ivoire improved the most in the ease of enforcing contracts in 2012/13 after creating a specialized commercial court.
- Among regions, Sub-Saharan Africa made the most reforms in enforcing contracts over the past 5 years.
- Since 2009 Poland has made the greatest progress toward the frontier in regulatory practice in enforcing contracts.
- Introducing e-filing was a common feature of reforms making it easier to enforce contracts in the past 5 years, considerably streamlining court procedures.

For more information on good practices and research related to enforcing contracts, visit http://www.doingbusiness.org/data/ exploretopics/enforcing-contracts. For more on the methodology, see the section on enforcing contracts in the data notes.

Enforcing contracts

Efficient contract enforcement is essential for a business-friendly environment. It reduces informality, improves access to credit and increases trade. A study of 27 economies found that the informal sector's share in overall economic activity decreases with better contract enforcement quality, measured by a country-wide measure of rule of law, as well as by the firm's perception of the fairness of courts.¹ A study in Eastern Europe found that in economies with slower courts, firms tend to have less bank financing for new investments.² And recent research on East Asia and the Pacific found that simplifying contract enforcement was associated with higher international trade.³

Doing Business measures the time, cost and procedures involved in resolving a standardized commercial lawsuit between 2 domestic businesses through the local first-instance court. The dispute involves the breach of a sales contract worth twice the income per capita of the economy. The case study assumes that a seller delivers custom-made goods to a buyer who refuses delivery of the goods, alleging that they are of inadequate quality. To enforce the sales agreement, the seller files a claim with a local court, which hears arguments on the merits of the case. Before reaching a decision in favor of the seller, the judge appoints an expert who provides an opinion on the quality of the goods in dispute. This distinguishes the case from simple debt enforcement. The time, cost and procedures are measured throughout the 3 main phases of court proceedings: filing and service of process, trial and judgment, and enforcement.

The efficiency of courts continues to vary greatly around the world. Contract enforcement can take less than 10 months in New Zealand and Norway but almost 4 years in Bangladesh. The trial and judgment phase, which mainly involves exchanging briefs, appearing in court and obtaining a judgment—as well as corresponding waiting periods—is the most time-consuming one. On average it accounts for 64% of the time to resolve the standardized case measured by the enforcing contracts indicators.

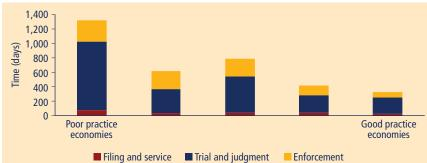
There are also wide variations in the cost of contract enforcement, ranging from 21% of the value of the claim in OECD high-income economies to 51.6% in Sub-Saharan Africa. The largest expense is attorney fees to try cases and enforce judgments. On average such fees account for two-thirds of total costs.

Among the 189 economies covered by *Doing Business*, Luxembourg has the top ranking on the ease of enforcing contracts. But contract enforcement is fastest in Singapore, where it takes just 150 days to resolve the standardized case measured by *Doing Business*. On average the enforcement phase—the period from when the time to file an appeal has elapsed until the plaintiff has recovered the value of the claim—accounts for 29.6% of the time for contract enforcement globally, but only 21.9% in the 5 top-ranked economies (figure 18.1).

WHO REFORMED IN ENFORCING CONTRACTS IN 2012/13?

Between June 2012 and June 2013 *Doing Business* recorded 14 reforms making it easier to enforce contracts (table 18.1). During that time Côte d'Ivoire improved the most in the ease of enforcing contracts. After the postelectoral crisis of 2011, resolving a commercial dispute in Abidjan took 770 days. Civil courts





Note: Poor practice economies are the 5 lowest-ranked economies on the ease of enforcing contracts. The second column represents the 5 economies ranked from 140 to 144 on the ease of enforcing contracts. The third column represents the 5 economies ranked from 93 to 97. The fourth column represents the 5 economies ranked from 93 to 97. The fourth column represents the 5 economies ranked from 93 to 97. The fourth column represents the 5 economies ranked from 93 to 97. The fourth column represents the 5 economies ranked from 93 to 97. The fourth column represents the 5 economies ranked from 45 to 49. Good practice economies are the 5 top-ranked economies. The filing and service phase is the period from when the plaintiff brings a lawsuit until process is served on the defendant. This includes seeking compliance with the contract outside of court, mandatory mediation if applicable, meeting with a lawyer, drafting the statement of claim, filing it with the court and serving it on the defendant. The trial and judgment phase is the period from when process is served on the defendant until the time to file an appeal has elapsed. This includes exchanging written briefs between the parties, 1 or more hearings, appointing an expert, writing the judgment and the appeal time. The enforcement phase is the period from when the time to file an appeal has elapsed until the plaintiff has recovered the value of the claim. This includes locating and seizing the defendant's movable assets, organizing and advertising the public sale, holding the sale and recovering the value of the claim.

Source: Doing Business database.

in Abidjan were backlogged, and commercial cases were stuck among civil cases. In 2012, to provide more suitable responses to business disputes, a standalone commercial court was created in Abidjan. In addition, professional judges were appointed to work with newly recruited lay judges. Today it takes 585 days to resolve a commercial dispute in Abidjan (figure 18.2). Other economies also reformed in enforcing contracts in 2012/13. New Zealand implemented an electronic case management system that monitors and manages cases on court dockets from the filing of claims until judgments are issued, which should lead to lower costs and shorter resolution times. Palau made its courts more efficient by introducing e-filing. The system allows litigants to file complaints

TABLE 18.1 Who made enforcing contracts easier in 2012/13—and what did they do?

Feature	Economies	Some highlights
Increased procedural efficiency at main trial court	China; Colombia; Estonia; Italy; Mexico; New Zealand; Romania	China made enforcing contracts easier by amending its Code of Civil Procedure to streamline and expedite court proceedings.
Made enforcement of judgment more efficient	Croatia; Czech Republic; Mauritius	The Czech Republic established that for most cases, courts are no longer responsible for ordering execution proceedings and nominating executors, instead delegating execution proceedings to entrusted executors.
Introduced or expanded specialized commercial court	Côte d'Ivoire; Togo	Côte d'Ivoire created a specialized commercial court.
Introduced electronic filing	Palau; Uzbekistan	Palau made enforcing contracts easier by introducing an e-filing system.

Source: Doing Business database.

electronically—increasing transparency, expediting the filing and service of process and preventing the loss, destruction or concealment of court records.

Making execution proceedings more efficient has also been a common feature of reforms in enforcing contracts. Three economies implemented such changes in 2012/13. In 2012 the Czech Republic established that for most cases, courts are no longer responsible for ordering execution proceedings and nominating executors, instead delegating execution proceedings to entrusted executors and making the process cheaper and faster. That same year Mauritius liberalized the enforcement officer profession, allowing winning parties to choose between private and court bailiffs to conduct enforcement proceedings.

China, Colombia, Mexico and Romania amended procedural rules for commercial cases, mainly to reduce backlogs, simplify and expedite court proceedings and limit obstructive tactics by the parties. New legislation adopted by China in August 2012 imposes more stringent rules on service of process and requires judgments to be made publicly available online.

Since June 2012 Italy has reduced attorney fees the most among all the economies measured. Judges were given an official fee schedule to determine attorney fees when agreements are not reached between attorneys and clients, which contributed to the adjustment of the market price for legal services and cut attorney fees by 6.8 percentage points, to 15% of the value of the claim.

WHAT HAVE WE LEARNED FROM 5 YEARS OF DATA?

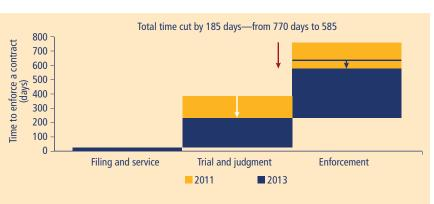
In the past 5 years *Doing Business* recorded 66 reforms that made it easier to enforce contracts (figure 18.3). Sub-Saharan Africa had the most reforms, with 22. Some economies in the region overhauled the organization of their courts or systems of judicial case management for commercial dispute resolution, but the main trend has been to introduce specialized commercial courts. Three other regions—East Asia and the Pacific, South Asia and the Middle East and North Africa—shortened litigation times. Over the years the most significant improvements in enforcing contracts have been made by economies that have introduced commercial courts, implemented case management systems or made e-filing readily available.

Since 2009 Poland has made the most progress toward the frontier in regulatory practice in enforcing contracts (figure 18.4). Poland has benefited from implementing a case management system, introducing an electronic court in Lublin, deregulating the bailiff profession, increasing the number of judges and amending the Civil Procedure Code.

The introduction of specialized courts tends to lead to greater specialization of judges-resulting in faster resolution times, cheaper contract enforcement, shorter court backlogs and increased efficiency.4 Of the 189 economies covered by Doing Business, 90 have dedicated standalone courts for enforcing contracts, specialized commercial sections in existing courts or specialized judges in general civil courts. In the 10 Sub-Saharan economies that have introduced commercial courts or sections since 2003-Burkina Faso, Cameroon, the Democratic Republic of Congo, Côte d'Ivoire, Ghana, Mauritania, Mozambique, Nigeria, Rwanda and Togo-the average time to resolve the standardized case measured by Doing Business has reduced by 2.5 months.

Other economies have made courts more efficient by introducing comprehensive case management systems that control the movement of cases through courts or the total workload of courts. Case management is often performed by judges but can also be done by court administrators, especially if fully automated. Benefits associated with efficient case management systems include better record-keeping and better assessments of judges' performance and workloads. Sophisticated systems, such as that of the Republic of Korea (described in this report's case study on the country's e-court system), can also include detailed statistics that allow for more efficient distribution of tasks among court officials. Such information facilitates reallocation of resources in courts and raises judiciary productivity.

FIGURE 18.2 Côte d'Ivoire introduced a commercial court and cut the time to enforce contracts



Note: The white arrow indicates the decrease in the time for trial and judgment. The blue arrow indicates the decrease in the enforcement time. The red arrow indicates the decrease in the total time. *Source: Doing Business* database.

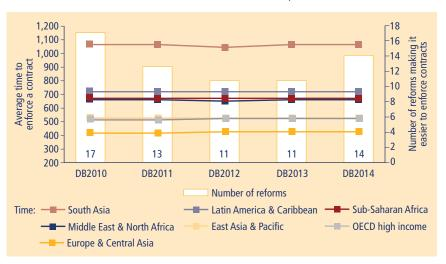


FIGURE 18.3 Contract enforcement remains fastest in Europe and Central Asia

Note: To ensure accurate comparisons, the figure shows data for the same 183 economies for all years, from DB2010 (2009) to DB2014 (2013). The economies added to the *Doing Business* sample after 2009 and so excluded here are Barbados, Libya, Malta, Myanmar, San Marino and South Sudan. This figure uses regional classifications for 2013.

Source: Doing Business database.

Some economies have paired the introduction of electronic case management with the implementation of e-filing, allowing for the electronic transmission of initial complaints and supporting documents to courts. Advanced e-filing systems usually also allow court users to pay fees online and deliver service of process electronically, resulting in speedier trials, lower storage costs, better access to courts and more reliable and efficient service of process. In Malaysia, which introduced an electronic case management system and e-filing between 2009 and 2011, court backlogs were reduced by more than 50% and the time to enforce contracts by almost 30% by 2012.

Of the 10 top performers in enforcing contracts, 7 have introduced e-filing or specialized commercial courts—and 3 have both.

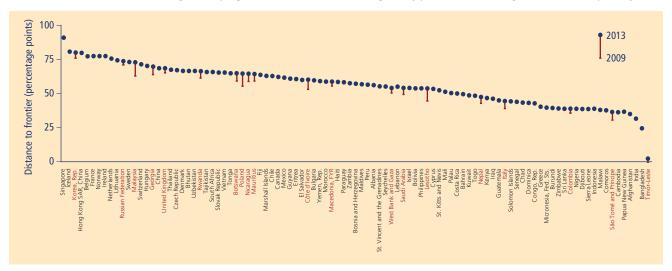



FIGURE 18.4 Poland has made the greatest progress toward the frontier in regulatory practice in enforcing contracts in the past 5 years

Note: The distance to frontier scores shown in the figure indicate how far each economy is from the best performance achieved by any economy on the enforcing contracts indicators since DB2004 (2003). The scores are normalized to range between 0 and 100, with 100 representing the frontier. The data refer to the 183 economies included in DB2010 (though for practical reasons the figure does not show all 183). Barbados, Libya, Malta, Myanmar, San Marino and South Sudan were added in subsequent years. The vertical bars show the improvement in the 20 economies advancing the most toward the frontier in enforcing contracts between 2009 and 2013. *Source: Doing Business* database.

NOTES

This topic note was written by Erica Bosio and Julien Vilquin.

- 1. Dabla-Norris and Inchauste Comboni 2008.
- 2. Safavian and Sharma 2007.
- 3. Duval and Utoktham 2009.
- 4. Djankov and others 2003.



- Creditors of firms facing insolvency in Japan have higher recovery rates than in other economies.
- Doing Business recorded 12 reforms aimed at improving insolvency proceedings between June 2012 and June 2013 and 92 in the past 5 years.
- The Philippines made the biggest improvement in the efficiency of insolvency proceedings in the past year.
- The Czech Republic has made the most progress toward the frontier in regulatory practice in resolving insolvency since 2009.
- Common features of insolvency reforms in the past 5 years include passing new bankruptcy laws, eliminating formalities and tightening time limits of insolvency proceedings, and regulating the profession of insolvency administrators.
- OECD high-income economies had the biggest increase in the recovery rate in the past 5 years, while Europe and Central Asia had the most insolvency reforms.

For more information on good practices and research related to resolving insolvency, visit http://doingbusiness.org/ data/exploretopics/resolving-insolvency. For more on the methodology, see the section on resolving insolvency in the data notes.

Resolving insolvency

The financial crisis tested insolvency frameworks around the world. In the United States the number of business insolvency filings rose from 39,307 in 2008 to 55,645 in 2009. Though the number of new cases fell after 2009—to 51,259 in 2010 and 43,470 in 2011—not until 2012 did the system return to precrisis filing levels.¹ In Western Europe corporate insolvency filings rose 22% between 2008 and 2009, with the biggest increases in Ireland (81%) and Spain (77%).²

Western Europe is still far from returning to its precrisis numbers. At the end of 2011 corporate insolvency filings were still 17% higher than in 2008. Between 2008 and 2012 Spain recorded one of the biggest increases—182%. In 2012 alone the number of corporate insolvency filings in Spain jumped from 5,666 to 7,780.³ The increase in corporate insolvency filings in Ireland between 2008 and 2012 was nearly as staggering—118%. But Ireland has shown some improvement, with only negligible increases between 2011 and 2012.⁴

Weaknesses of insolvency regimes become apparent during crises. When a weak insolvency framework does not provide for effective formal and out-of-court mechanisms to address financial distress, more debts remain unresolved and more companies languish, unprofitable but with their assets unavailable to their creditors and little chance of turnaround. An insolvency framework that allows debtors and creditors to find solutions through fast, inexpensive, transparent procedures can facilitate debt repayment, encourage lending and lead to a higher survival rate for viable enterprises. A recent study shows that Brazil's 2005 reform, which established greater protection for secured creditors, led to a significant reduction in the cost of debt and an increase in both short-term and long-term debt.⁵

To analyze the efficiency of insolvency frameworks across economies, Doing Business measures the time, cost and outcome of insolvency proceedings involving domestic entities. The time for creditors to recover loans is recorded in calendar years. The cost of proceedings is recorded as a percentage of the value of the debtor's estate. The recovery rate for creditors depends on whether the distressed company emerges from the proceedings as a going concern or its assets are sold piecemeal. The rate is recorded as cents on the dollar recouped by secured creditors through reorganization, liquidation or debt collection (foreclosure or receivership) proceedings. If an economy had no reorganization, liquidation, receivership or foreclosure cases over the past 5 years, it receives a "no practice" classificationmeaning that creditors are unlikely to recover their money through a formal legal process, in or out of court. Rankings on the ease of resolving insolvency are based on the recovery rate, which is affected by the time, cost and outcome associated with the most likely insolvency procedure applicable to the indicator's case study in each economy.

Doing Business analyzes 1 of the 4 types of procedures that may apply to an insolvent firm: reorganization, liquidation, receivership and foreclosure. These procedures differ in 3 main ways: the extent to which they allow secured creditors to recover their debt, the likelihood that a viable business will continue operating as a going concern after insolvency proceedings and the extent to which the concerns of unsecured creditors are addressed.

Reorganization has the advantage of addressing debts of all creditors, secured and unsecured, and allows viable businesses to continue operating as a going concern. This is the most economically efficient outcome for the Doing Business case study, since it assumes a company that is viable. Liquidation also addresses the concerns of all creditors collectively, though the business is usually shut down upon the completion of proceedings. In receiverships, where a secured creditor takes over the operation of the debtor's company to protect its collateral, the business may continue operating as a going concern. But the secured creditor is in full control of the process, not allowing unsecured creditors to participate at all. At the same time, the receiver is obligated to pay unsecured creditors if there are sufficient funds after the secured creditor has been paid in full. Finally, foreclosures may maximize the interests of secured creditors but do not allow the continuation of the business and ignore the concerns of unsecured creditors.

The highest recovery rates are recorded in economies where reorganization is the most common insolvency proceeding (figure 19.1). Recovery rates vary significantly among economies where liquidation is the most common procedure because of major differences in the legal institutions (such as courts and insolvency representatives) applying the insolvency framework. Individual debt enforcement proceedings (receiverships and foreclosures) result in comparatively high recovery rates for secured creditors, though unsecured creditors receive nil returns. Finally, *Doing Business* has observed 19 "no practice" economies, where the recovery rate is recorded as zero.

WHO REFORMED IN RESOLVING INSOLVENCY IN 2012/13?

Between June 2012 and June 2013 *Doing Business* recorded 12 reforms aimed at making resolving insolvency easier (table 19.1). Most reforms were recorded in Europe and Central Asia and Sub-Saharan Africa.

Promoting reorganization was a common feature of several recent reforms. Croatia established an expedited out-ofcourt restructuring procedure with strict timeframes, while Moldova introduced the option of prepackaged reorganizations. Rwanda instituted a moratorium on enforcement actions during reorganizations, and Ukraine adopted a new insolvency framework that strengthened protections of secured creditors, introduced debt-equity swaps and streamlined the insolvency process.

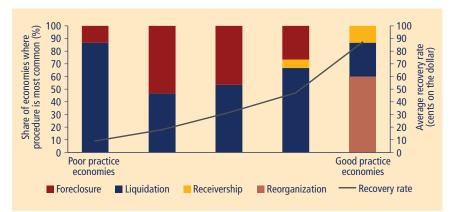
Italy made its restructuring proceedings more accessible and flexible. Debtors can now take advantage of a moratorium on creditor collection actions to allow sufficient time to negotiate and develop a restructuring plan. Before this change, debtors applying for restructuring proceedings had to propose a plan at the time of commencement, which discouraged many from seeking restructuring and caused them to pursue liquidation instead. As a result of the reform viable businesses have a better chance of coming through restructuring and continuing to operate as a going concern.

WHAT HAVE WE LEARNED FROM 5 YEARS OF DATA?

In the past 5 years *Doing Business* recorded 92 insolvency reforms in 62 economies (figure 19.2). These reforms have different purposes and objectives and can be classified into 2 categories: foundational and evolutionary. Foundational reforms create an insolvency framework or establish new insolvency procedures and usually require legislative action. Evolutionary reforms improve existing procedures by strengthening the legal framework or the institutions applying it, to achieve the most economically efficient outcomes.

Economies undertaking foundational reforms usually have no formal insolvency regime, and creditors mostly rely on individual proceedings as a means of debt enforcement in cases of debtor default. Individual court proceedings such as foreclosures can be effective for returning secured creditors' investment but do not allow the reorganization and rescue of a viable business, which maximizes the economic value of debtors' assets. To address these problems, most economies have adopted insolvency frameworks with one or more collective debt proceedings.

FIGURE 19.1 Higher recovery rates are more likely in economies where reorganization is the most common insolvency proceeding



Note: Poor practice economies are the 15 lowest-ranked economies on the ease of resolving insolvency, excluding "no practice" economies. The second column represents the 15 economies ranked from 135 to 149 on the ease of resolving insolvency. The third column represents the 15 economies ranked from 88 to 102. The fourth column represents the economies ranked from 40 to 54. Good practice economies are the 15 top-ranked economies. The line refers to the average recovery rate for the 15 economies represented by each column. Reorganization is the process aimed at restoring the financial health and viability of a debtor's business so that it can continue to operate as a going concern. Liquidation is the process of assembling and selling the assets of an insolvent debtor in order to dissolve it and distribute the proceeds to its creditors. Liquidation may include a piecemeal sale of the debtor's assets or a sale of all or most of its assets as a going concern. Receivership is the process of appointing a receiver to take custody of the business of a defaulting debtor for the benefit of secured creditors. Foreclosure is the process of taking possession of a mortgaged property as a result of the debtor's failure to keep up mortgage payments in order to sell the property and distribute the proceeds to its creditors. *Source: Doing Business* database.

TABLE 19.1 Who made resolving insolvency easier in 2012/13—and what did they do?			
Feature	Economies	Some highlights	
Increased the likelihood of successful reorganization	Israel; Italy; Moldova; Rwanda; Ukraine	Italy extended moratorium protections to the period when restructuring plans are being prepared, granted priority to postcommencement financing and allowed debtors under restructuring to participate in public tenders.	
Regulated profession of insolvency administrators	The Bahamas; Belarus; Moldova; Ukraine	The Bahamas clearly defined professional requirements, duties, powers and remuneration of insolvency practitioners and liquidators.	
Eliminated formalities or introduced or tightened time limits	Moldova; Rwanda; Tanzania; Ukraine	Moldova shortened statutory periods for several stages of insolvency proceedings, including the maximum duration of liquidation and restructuring procedures, and reduced opportunities for appeal.	
Established or promoted reorganization, liquidation or foreclosure procedures	Democratic Republic of Congo; Djibouti	The Democratic Republic of Congo and Djibouti established clear frameworks for 3 proceedings—preventive settlement, composition with creditors and liquidation.	
Strengthened the rights of secured creditors	Italy; Ukraine	Ukraine allowed creditors to file claims after statutory deadlines and granted secured creditors the right to veto proposed rehabilitation plans.	
Introduced framework for out-of-court restructurings	Croatia; Mauritius	Croatia established a prebankruptcy settlement procedure.	

Source: Doing Business database.

Nearly a third of the reforms in the past 5 years were foundational. Two economies with recent foundational reforms are the Democratic Republic of Congo and Djibouti. The Democratic Republic of Congo established new legal frameworks for liquidation and reorganization proceedings in 2012, implementing provisions of the Organization for the Harmonization of Business Law in Africa's Uniform Act Organizing Collective Proceedings for Wiping Off Debts. Djibouti adopted a new Commercial Code that largely follows the provisions in that act.

Economies undertaking evolutionary reforms already have insolvency frameworks with one or more collective proceedings, but aspects of these frameworks need improvement. A successful insolvency framework consists of more than comprehensive laws and regulations—it encompasses established practices related to insolvency proceedings as well as effective institutions in charge of implementing regulations and maintaining established practices, such as applicable courts and insolvency representatives. Evolutionary reforms improve regulations and institutions and remedy problems identified through practice.

Just over two-thirds of the reforms in the past 5 years were evolutionary. Such reforms include creating specialized bankruptcy courts, expediting insolvency proceedings, making business operations during reorganization easier and regulating the profession of insolvency representatives.

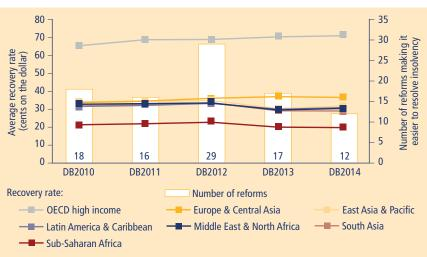


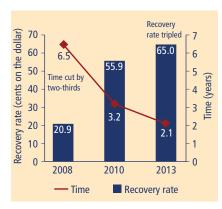
FIGURE 19.2 OECD high-income economies have consistently had the highest recovery rate

TABLE 19.1 Who made resolving insolvency easier in 2012/13—and what did they do?

Note: To ensure accurate comparisons, the figure shows data for the same 183 economies for all years, from DB2010 (2009) to DB2014 (2013). The economies added to the *Doing Business* sample after 2009 and so excluded here are Barbados, Libya, Malta, Myanmar, San Marino and South Sudan. This figure uses regional classifications for 2013.

Source: Doing Business database.

FIGURE 19.3 The Czech Republic made insolvency proceedings more efficient



Source: Doing Business database.

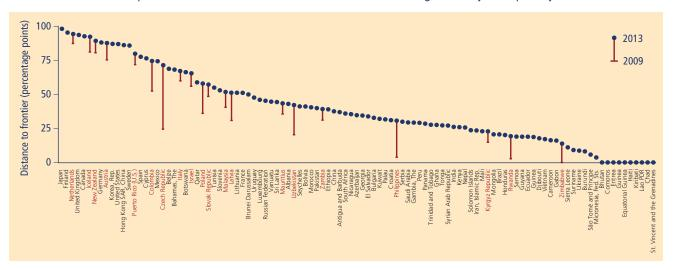


FIGURE 19.4 The Czech Republic has advanced the most toward the frontier in resolving insolvency in the past 5 years

Note: The distance to frontier scores shown in the figure indicate how far each economy is from the best performance achieved by any economy on the resolving insolvency indicators since DB2004 (2003). The scores are normalized to range between 0 and 100, with 100 representing the frontier. The data refer to the 183 economies included in DB2010 (though for practical reasons the figure does not show all 183). Barbados, Libya, Malta, Myanmar, San Marino and South Sudan were added in subsequent years. The vertical bars show the improvement in the 20 economies advancing the most toward the frontier in resolving insolvency between 2009 and 2013. *Source: Doing Business* database.

The Czech Republic provides a good example of successful evolutionary reforms, achieving some of the biggest improvements in the past 5 years as measured by *Doing Business* by continuously strengthening its insolvency framework. A new insolvency law went into effect in 2008 and declared reorganization the preferred method of resolving insolvency. Liquidation and reorganization proceedings were streamlined, and insolvency representatives became subject to educational and professional requirements as well as stricter government oversight.

Application of the new regulations identified some inefficiencies that led to further reforms in 2009 and 2012. By 2011 reorganization was the most common insolvency procedure in the Czech Republic, and survival of distressed but viable companies was the prevailing outcome. By 2013 the time to complete insolvency proceedings had fallen by 4.4 years compared with 2008 (figure 19.3). The recovery rate of creditors in the Czech Republic more than tripled over the past 6 years (from 20.9 cents on the dollar in 2008 to 65.0 cents on the dollar in 2013).

Examples like the Czech Republic, as well as many other economies, show that meaningful improvements to insolvency systems require sustained, continuous efforts. Foundational reforms can produce results, but they are often insufficient to facilitate the most economically efficient outcomes of insolvency proceedingsthe reorganization of businesses that are economically viable and the liquidation of businesses that are not. By implementing both foundational and evolutionary reforms over the past 5 years, economies have significantly narrowed the gap with the frontier in regulatory practice in resolving insolvency (figure 19.4).

In many cases effects of reforms are not immediately evident, and it may take several years before they can be quantified. An absence of instant results should not discourage economies from adopting further reforms and continuing to improve the insolvency framework. A good example is the Philippines, the economy that made the biggest improvement in the efficiency of insolvency proceedings in 2012/13. The new insolvency law that led to this improvement—the Financial Rehabilitation and Insolvency Act of 2010—was adopted in July 2010, but its impact was felt in the resolving insolvency indicators only in 2012/13.

NOTES

This topic note was written by Fernando Dancausa, Rong Chen and Olena Koltko.

- United States Courts: Bankruptcy Statistics, http://www.uscourts.gov/Statistics/ BankruptcyStatistics.aspx. Statistics represent business filings under Chapter 11 and Chapter 7 of the U.S. Bankruptcy Code.
- Creditreform 2010. http://www.insolvencyjournal.ie/stats.
 Statistics represent corporate insolvency filings that include both liquidations and reorganizations.
- Instituto Nacional de Estadística, http:// www.ine.es/. Statistics represent corporate insolvency filings that include both liquidations and reorganizations.
- Creditreform 2012. http://www.insolvencyjournal.ie/stats. Statistics represent corporate insolvency filings that include both liquidations and reorganizations.
- 5. Funchal 2008.



- Thirteen economies implemented reforms in labor regulation affecting the *Doing Business* indicators on employing workers between June 2012 and June 2013; 51 did so in the past 5 years.
- This annex highlights 3 of the 29 areas of labor regulation measured: probationary period, paid annual leave and length of the workweek.
- Most economies set3-6 months as the maximum duration for probationary periods.
- Seventy-nine economies provide 15-21 days paid annual leave, consistent with International Labour Organization (ILO) Convention 132 on holidays with pay.
- One hundred and seventy-eight economies limit employees' workweek in manufacturing to 6 or fewer days, complying with ILO Convention 14 on the length of the workweek.

For more information on the methodology for the employing workers indicators, see the section on employing workers in the data notes or visit http://www .doingbusiness.org/data/exploretopics/ employing-workers.

Annex: employing workers

Rules governing relations between employers and employees are a key component of an economy's regulatory environment. All economies covered by *Doing Business* have some type of labor regulations. These regulations most commonly address areas where labor markets do not work efficiently and equitably. Examples include information asymmetries between employers and employees, uneven bargaining power between the 2 parties and insufficient insurance against risks related to employment (such as loss of employment).

These types of market imperfections can result in inefficient and unjust outcomes and should be addressed by labor laws. But it is possible to have excessively burdensome regulation that is counterproductive, adversely affecting the interests of the people (employees) the regulation is intended to protect. Overly rigid labor regulations can slow job creation and hinder economic performance. Well-functioning employment laws address the imperfections of labor markets without imposing excessive rigidities on the economy.¹

Doing Business, through its employing workers indicators, measures flexibility in regulation of employment relating to hiring, work scheduling, redundancy rules and redundancy costs. These measures are fully consistent with the conventions of the International Labour Organization (ILO) but focus on formal labor regulations rather than whether such regulations are enforced in practice.² To make data comparable across 189 economies, *Doing Business* uses a standardized case study that assumes, among other things, a limited liability manufacturing company with 60 employees.

HIGHLIGHTS FROM THE EMPLOYING WORKERS DATA

Doing Business covers 29 areas related to employing workers, all listed in the employing workers data section on the Doing Business website and summarized at the end of this report. This year's report highlights 3 of them: probationary period, paid annual leave and length of the workweek.

Probationary period

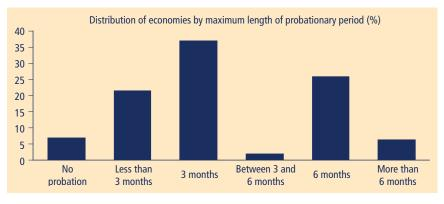
The probationary period is a fixed-length monitoring period imposed on new employees to determine whether they have the skills and abilities needed to perform the work agreed to in their employment contracts. By asking new employees to serve probationary periods, businesses can gain important information on the workers' skills, work quality and habits, and level of cooperation. If employers are not satisfied, they can terminate the employment contracts of workers under probation with more flexible conditions than for regular workers.³ The probationary period can make the transition of young workers into the labor market easier because it provides them with training opportunities and removes some of the risks to employers of hiring employees with little or no work experience.

Probation also provides an opportunity for new employees to acquire organizational and professional knowledge while displaying their skills. Because learning processes are gradual, employees acquire the abilities needed to perform their jobs adequately only after a certain period, at the end of which their performance can be evaluated.⁴ But if some critical elements are overlooked, probation provisions might fail to generate the expected benefits. First, in economies with rigid employment contracts, employers might seek flexibility by abusing probation and hiring workers only for the trial period, then replacing them at the end of their probation. As a solution some labor laws set a maximum number of trial workers for a single position.

Second, efficient regulations should set the probationary period for an appropriate duration. If the probationary period is too short, employers will not be able to correctly assess new employees. Moreover, new employees will not be able to receive sufficient training for their jobs. Conversely, workers might lack adequate protection if an excessively long probationary period is allowed. Jobs entailing complex tasks typically require longer learning horizons, so in many economies trial periods tend to be longer for positions requiring greater skills and specialization.⁵

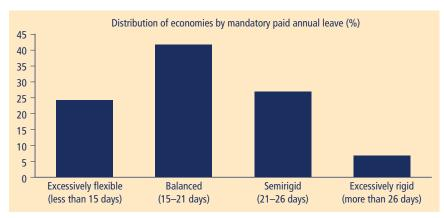
Among the 189 economies covered by *Doing Business*, 7% do not allow any probation, 59% allow a probationary period of 3 months or less, 2% allow between 3 and 6 months and 32% allow 6 months or more (figure 20.1).





Source: Doing Business database.





Note: The designation *excessively flexible* accords with ILO Convention 132, which states that paid annual leave should not be less than 3 working weeks (15 working days if a 5-day workweek is assumed). The designations *semirigid* and *excessively rigid* are based on the final report of the Employing Workers Consultative Group. Paid annual leave refers to economy averages for workers with 1, 5 and 10 years of tenure. *Source: Doing Business* database.

Paid annual leave

Paid annual leave is the time that employees are granted leave with social protection and income. Paid annual leave is in addition to public holidays, sick leave, weekly rest, and maternity and paternal leave. According to ILO Convention 132 on holidays with pay, employees have the right to 3 weeks of paid leave a year. The Doing Business paid annual leave indicator shows that 24% of economies provide less than 3 weeks of paid annual leave-provisions that can be characterized as excessively flexible. For example, average paid annual leave in Hong Kong SAR, China for workers with 1, 5 and 10 years of tenure is 10.33 days.

More than 40% (79) of the economies covered by *Doing Business* balance flexibility and worker protection by offering 15-21 days of paid annual leave (figure 20.2).⁶ Examples include Cambodia, where the average is 19.33 days, and the Netherlands, where it is 20.

Economies with different income levels tend to have different provisions for paid annual leave. On average, uppermiddle-income and lower-middle-income economies mandate less paid annual leave than do high- and lowincome economies (figure 20.3). The formal sectors of low-income economies provide the most days of mandatory paid annual leave. But in these economies the formal sector does not include most workers, so this benefit is available to only a small group of workers.

Length of the workweek

Regulation on the maximum number of workdays per week is among the main subjects of labor legislation. A proper amount of weekly rest is needed to ensure high productivity and work efficiency while maintaining employees' physical and mental health. While ensuring that workers are entitled to sufficient time off, labor legislation should also provide firms with the flexibility they need to shape their operations around market dynamics.

In 166 of the 189 economies covered by *Doing Business*, labor regulations balance flexibility and worker protection by limiting the length of the workweek to between 5.5 and 6 days (figure 20.4). Conversely, in 11 economies labor legislation is excessively flexible, allowing employees to work 7 days a week in case of need. Finally, in 12 of the economies covered, weekly rest provisions prohibit firms from employing workers for more than 5 days a week. In Ghana the maximum number of working days per week is 5. In Austria, Latvia, the Netherlands and Sweden it is 5.5. In Barbados, New Zealand and Puerto Rico (territory of the United States) it is 7.

Most of the economies covered by *Doing Business* have balanced provisions. This is true across all income groups. But when focusing on economies with excessively rigid or flexible workweek regulations, some interesting trends emerge. More than 10% of low-income economies limit the workweek to 5 days. Conversely, when workweek regulations are off balance in high-income and lower-middle-income economies, it is often because of excessive flexibility (figure 20.5).

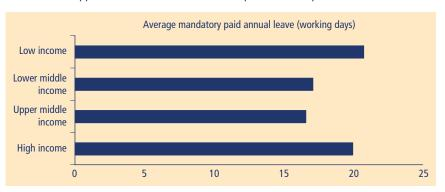
WHO REFORMED IN EMPLOYING WORKERS IN 2012/13?

In 2012/13, 13 economies changed their labor regulations in ways that affect the *Doing Business* indicators on employing workers (table 20.1). Of these, 7 economies changed their laws to increase labor market flexibility, while 6 did the opposite. Of those 7 economies, 2 are in the OECD high-income group and 2 are in East Asia and the Pacific. While most of the changes increasing labor market flexibility focused on redundancy costs or procedures, 2 economies introduced a minimum wage for the first time.

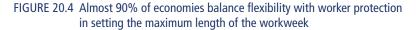
WHAT HAVE WE LEARNED FROM 5 YEARS OF DATA?

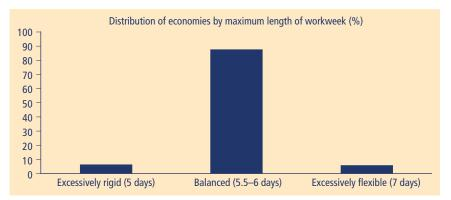
In the past 5 years 51 economies implemented 69 reforms affecting the employing workers indicators (figure 20.6). OECD high-income economies made the most changes, with 24, followed by Europe and Central Asia with 17, Sub-Saharan Africa with 8 and East Asia and the Pacific with 7.

FIGURE 20.3 Upper-middle-income economies require the least paid annual leave



Note: Paid annual leave refers to economy averages for workers with 1, 5 and 10 years of tenure. Source: Doing Business database.





Note: The designation *excessively flexible* accords with ILO Convention 14, which states that all staff in any industrial undertaking should enjoy in every period of 7 days a period of rest comprising at least 24 consecutive hours. The designation *excessively rigid* is based on the final report of the Employing Workers Consultative Group. *Source: Doing Business* database.

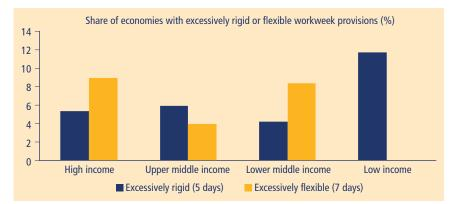


FIGURE 20.5 More than 10% of low-income economies limit the workweek to 5 days

Note: The designation *excessively flexible* accords with ILO Convention 14, which states that all staff in any industrial undertaking should enjoy in every period of 7 days a period of rest comprising at least 24 consecutive hours. The designation *excessively rigid* is based on the final report of the Employing Workers Consultative Group. *Source: Doing Business* database.

TABLE 20.1 Who changed labor legislation in 2012/13?			
Feature	Economies	Some highlights	
Hiring rules	Bahrain; Czech Republic; Malaysia; Niger; Slovak Republic; Spain; West Bank and Gaza	Bahrain restricted previously unlimited fixed-term contracts to 5 years. The Czech Republic abolished the lower minimum wage for an apprentice. Malaysia and West Bank and Gaza implemented a minimum wage in the private sector for the first time. Niger extended the maximum cumulative duration of fixed-term contracts from 24 months to 48. The Slovak Republic decreased the maximum duration of fixed-term contracts from 36 months to 24. Spain restricted previously unlimited fixed-term contracts to 12 months.	
Redundancy costs and procedures	Ireland; Portugal; Slovak Republic; Slovenia; United Kingdom; Vietnam	Ireland removed the third-party notification requirement for terminating a redundant worker. Portugal eliminated the priority rules that applied to redundancy dismissals or layoffs. The Slovak Republic reintroduced the obligation to notify an employee's representatives upon termination of the employment relationship and mandatory severance pay for employees who worked at a company for more than 2 years. Slovenia shortened notice periods, decreased severance payments in cases of redundancy dismissal and eliminated priority rules for reemployment. The United Kingdom increased the cap on weekly wage provided to employees on the severance payment. Vietnam abolished priority rules for redundancies.	
Work scheduling	Hungary; Portugal	Hungary lowered the premium for work performed at night or on a weekly rest day. Portugal reduced the wage premium for weekly holiday work, the time worked beyond the standard workweek, from 100% to 50%.	
Source: Doing Business database.			

Governments in Sub-Saharan Africa focused on reforming redundancy cost and work scheduling provisions. For example, Togo increased the wage premium for weekly holiday work in 2012. In 2010 Zimbabwe reduced severance payments to redundant workers; these were perceived by the authorities as being high, providing perverse incentives to employers not to hire. In 2009 Mauritius implemented a number of changes, including an increase in mandatory annual leave, removal of the obligation for third-party approval in cases of redundancy dismissal and a reduction of the notice period in cases of redundancy, which was longer than in other economies in the region.

Governments in OECD high-income economies followed a different pattern. On the one hand they focused on reforming regimes for fixed-term contracts, generally allowing them to run longer. For example, in 2012 the Czech Republic increased the maximum duration of fixed-term contracts to 36 months, and to 108 months including all renewals. On the other hand, 5 labor regulation changes introduced by OECD high-income economies in the past 5 years either shortened the required notice period or reduced severance payments in cases of redundancy dismissal. Today the average notice period globally is 5.1 weeks and the average severance payment is 11.9 weeks of salary. Five years ago these averages were 5.25 weeks and 12.3 weeks. The changes were usually linked to efforts to increase labor market flexibility as part of strategies aimed at boosting employment.

Economies in Latin America and the Caribbean focused on reforms related

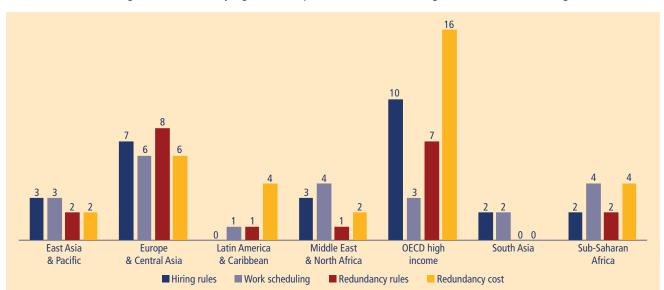


FIGURE 20.6 Since 2009 governments in every region have implemented reforms affecting different areas of labor regulation

Note: A single regulatory reform can affect more than 1 of the 4 areas covered by the employing workers indicators. *Source: Doing Business* database.

to redundancy costs, generally changing the required notice period for employees or the severance pay applicable in cases of redundancy dismissal. One such change occurred in Belize in 2013. The number of labor regulation reforms in Europe and Central Asia has been significant, and the reforms are evenly distributed among the different areas measured by the employing workers indicators.

NOTES

This annex was written by Raian Divanbeigi, Dorina Georgieva, Jiawen Pan and Morgann Ross.

- 1. World Bank 2013b.
- The employing workers indicators do not cover any of the ILO core labor standards, such as the right to collective bargaining, the elimination of forced labor, the abolition of child labor and equitable treatment in employment practices.
- 3. Zhang 2012.

- 4. Riphahn and Thalmaier 1999.
- 5. Pierre and Scarpetta 2004.
- 6. As noted in figures in this annex, some designations relating to paid annual leave as well as length of the workweek are based on the final report of the Employing Workers Consultative Group, whose members included the ILO, International Trade Union Confederation (ITUC), International Organisation of Employers (IOE) and Organisation for Economic Co-operation and Development (OECD). More information about the consultative group can be found on the *Doing Business* website.

References

- Abdul Aziz, Saliza, and Kamil Md. Idris. 2012. "The Determinants of Tax E-filing among Tax Preparers in Malaysia." World Journal of Social Sciences 2 (3): 182–88.
- Acemoglu, Daron, Simon Johnson and James A. Robinson. 2002. "Reversal of Fortunes: Geography and Institutions in the Making of the Modern World Income Distribution." *Quarterly Journal of Economics* 117 (4): 1231–94.
- Alesina, Alberto, Silvia Ardagna, Giuseppe Nicoletti and Fabio Schiantarelli. 2005. "Regulation and Investment." Journal of the European Economic Association 3 (4): 791-825.
- Alonso Ledesma, Carmen. 2007. "Algunas reflexiones sobre la función (la utilidad) del capital social como técnica de protección de los acreedores." *Estudios de derecho de sociedade s y derecho concursal: Libro homenaje al Profesor Rafael García Villaverde.* Madrid: Marcial Pons.
- Alvarez Voullième, Carlos, Constanza Capdevila de la Cerda, Fernando Flores Labra, Alejandro Foxley Rioseco and Andrés Navarro Haeussler. 2006. "Information and Communication Technologies in Chile: Past Efforts, Future Challenges." In *Global Information Technology Report 2005–2006*. Hampshire: Palgrave Macmillan.
- Amin, Mohammad. 2009. "Labour Regulation and Employment in India's Retail Stores." *Journal of Comparative Economics* 37: 47–61.
- Amiti, Mary, and Amit K. Khandelwal . 2011. "Import Competition and Quality Upgrading." *Review of Statistics and Economics* 95 (2): 476–90.
- Antunes, Antonio, and Tiago Cavalcanti. 2007. "Start Up Costs, Limited Enforcement, and the Hidden Economy." European Economic Review 51 (1): 203–24.

- Ardagna, Silvia, and Annamaria Lusardi. 2010. "Explaining International Differences in Entrepreneurship: The Role of Individual Characteristics and Regulatory Constraints." In International Differences in Entrepreneurship, edited by Josh Lerner and Antoinette Schoar. Chicago: University of Chicago Press.
- Azmi, Anna A. Che, and Yusniza Kamarulzaman. 2010. "Adoption of Tax E-Filing: A Conceptual Paper." *African Journal of Business Management* 4 (5): 599–603.
- Baccarini, David. 2000. "Risk Management Australian Style—Theory vs. Practice." In Proceedings of the Project Management Institute Annual Seminars & Symposium, Sydney, Australia, September 7–16. Newton Square, PA: Project Management Institute.
- Bae, Kee-Hong, Jae-Seung Baekb, Jun-Koo Kangc and Wei-Lin Liud. 2012. "Do Controlling Shareholders' Expropriation Incentives Imply a Link between Corporate Governance and Firm Value? Theory and Evidence." Journal of Financial Economics 105 (2): 412–35.
- Barseghyan, Levon. 2008. "Entry Costs and Cross-Country Differences in Productivity and Output." *Journal of Economic Growth* 13 (2): 145–67.
- Becht, Marco, Colin Mayer and Hannes F. Wagner. 2008. "Where Do Firms Incorporate? Deregulation and the Cost of Entry." Journal of Corporate Finance 14 (3).
- Beck, Thorsten, Chen Lin and Yue Ma. Forthcoming. "Why Do Firms Evade Taxes? The Role of Information Sharing and Financial Sector Outreach" *Journal of Finance*.
- Berman, Greenstreet. 2012. "Risk Assessment Decision Making Tool for Building Control Bodies, Summary Report." Department



for Communities and Local Government, United Kingdom. https://www.gov.uk/ government/uploads/system/uploads/ attachment_data/file/8383/2076733. pdf.

- Bird, Richard M., and Oliver Oldman. 2000. "Improving Taxpayer Service and Facilitating Compliance in Singapore." PREMnote 48, World Bank, Washington, DC. http://www1.worldbank.org/prem/ PREMNotes/premnote48.pdf.
- Bird, Richard M., and Eric M. Zolt. 2008. "Technology and Taxation in Developing Countries: From Hand to Mouse." *National Tax Journal* 2 (61): 791.
- Blanchflower, David G., Andrew Oswald and Aloi Stutzer. 2001. "Latent Entrepreneurship across Nations." *European Economic Review* 45 (4): 680–91.
- Booth, Richard A. 2005. "Capital Requirements in United States Corporation Law." http://digitalcommons.law.umaryland. edu/cgi/viewcontent.cgi?article=1013&context=fac_pubs.
- Botero, Juan Carlos, Rafael La Porta, Florencio López-de-Silanes, Andrei Shleifer and Alexander Volokh. 2003. "Judicial Reform." *The World Bank Research Observer* 18 (1): 67–88.
- Botero, Juan Carlos, Simeon Djankov, Rafael La Porta, Florencio López-de-Silanes and Andrei Shleifer. 2004. "The Regulation of Labor." *Quarterly Journal of Economics* 119 (4): 1339–82.
- Branstetter, Lee G., Francisco Lima, Lowell J. Taylor and Ana Venâncio. 2013. "Do Entry Regulations Deter Entrepreneurship and Job Creation? Evidence from Recent Reforms in Portugal." *The Economic Journal* (July 16). http://onlinelibrary.wiley. com/doi/10.1111/ecoj.12044/abstract.
- Bruhn, Miriam. 2011. "License to Sell: The Effect of Business Registration Reform on Entrepreneurial Activity in Mexico." *Review of Economics and Statistics* 93 (1): 382–86.
- —. 2013. "A Tale of Two Species: Revisiting the Effect of Registration Reform on Informal Business Owners in Mexico." *Journal of Development Economics* 103: 275-83.
- Bruhn, Miriam, and David McKenzie. 2013. "Entry Regulation and Formalization of Microenterprises in Developing

Countries." Policy Research Working Paper 6507, World Bank, Washington, DC.

- Busse, Matthias, Ruth Hoekstra and Jens Königer. 2012. "The Impact of Aid for Trade Facilitation on the Costs of Trading." *Kyklos* 65: 143–63.
- Büyükkarabacak, Berrak, and Neven Valev. 2012. "Credit Information Sharing and Banking Crises: An Empirical Investigation." Journal of Macroeconomics 34 (3): 788-800.
- Carballo, Jeronimo, Alejandro Graziano and Christrian Martincus. 2013. "Customs as Doorkeepers: What Are Their Effects on International Trade?" Inter-American Development Bank, Washington, DC.
- Cardenas, Mauricio and Sandra Rozo. 2009. "Firm Informality in Colombia: Problems and Solutions." *Desarrollo y Sociedad* 63: 211–43.
- Cavalcanti, Marco Antonio F. H. 2010. "Credit Market Imperfections and the Power of the Financial Accelerator: A Theoretical and Empirical Investigation." *Journal of Macroeconomics* 32: 118–44.
- Chan, Gordon Y. M. 2009. "Why Does China Not Abolish the Minimum Capital Requirement for Limited Liability Companies?" *Company Lawyer* 30 (10): 306-11.
- Chang, Roberto, Linda Kaltani and Norman Loayza. 2009. "Openness Can Be Good for Growth: The Role of Policy Complementarities." *Journal of Development Economics* 90: 33-49.
- Chen, Zhihong, Bin Ke and Zhifeng Yang. Forthcoming. "Minority Shareholders' Control Rights and the Quality of Corporate Decisions in Weak Investor Protection Countries: A Natural Experiment from China." *The Accounting Review.* http://ssrn.com/abstract=1602868.
- Cheng, Xiaoqiang and Hans Degryse. 2010. "Information Sharing and Credit Rationing: Evidence from the Introduction of a Public Credit Registry." CentER Discussion Paper 2010-34S, Center for Economic Research, Tilburg University, Tilburg.
- Chicago Bar Association Task Force on Green Courts Initiative for the Circuit Court of Cook County. 2008. "Final Report and Recommendations." Chicago, IL. http://www.chicagobar.org/AM/

NavigationMenu/Home/Files/Green-CourtsInitiativeJan2009.pdf.

- Ciccone, Antonio and Elias Papaioannou. 2007. "Red Tape and Delayed Entry." Journal of the European Economic Association 5 (2-3): 444–58.
- Creditreform. 2010. "Insolvencies in Europe 2009/10: A Survey by the Creditreform Economic Research Unit." Federation of Creditreform Associations. http://www. creditreform.com/.
- —. 2012. "Insolvencies in Europe 2011/12: A Survey by the Creditreform Economic Research Unit." Federation of Creditreform Associations. http://www. creditreform.com/fileadmin/user_upload/CR-International/local_documents/Analysen/Insolvencies_in_Europe_2011-12.pdf.
- Crown Agents. 2012a. "Dominican Republic Single Window for External Trade Project, Product 1 Report Annex: Single Window Case Studies, Colombia." https://www. aduanas.gob.do/vuce/files/documentacion/productos-entregables/Product%201-Annex-Feb-2012_EN.pdf.
- —. 2012b. "Dominican Republic Single Window for External Trade Project, Product 1 Report Annex: Single Window Case Studies, Singapore." https://www.aduanas.gob.do/vuce/files/documentacion/ productos-entregables/Product%20 1-Annex-Feb-2012_EN.pdf.
- Cullen, Scott. 2012. "Risk Management." Whole Building Design Guide, National Institute of Building Sciences, Washington, DC. http://www.wbdg.org/project/ riskmanage.php.
- Cuñat, Alejandro, and Marc J. Melitz. 2007. "Volatility, Labor Market Flexibility, and the Pattern of Comparative Advantage." NBER Working Paper 13062, National Bureau of Economic Research, Cambridge, MA.
- Dabla-Norris, Era, and Maria Gabriela Inchauste Comboni. 2008. "Informality and Regulations: What Drives the Growth of Firms?" *IMF Staff Papers* 55 (1): 50-82. http://www.palgrave-journals.com/imfsp/journal/v55/n1/full/9450030a.html.
- Dall'Olio, Andrea, Mariana Lootty, Naoto Kaneira and Federica Saliola. 2013. "Productivity Growth in Europe." Policy Research Working Paper 6425, World Bank, Washington, DC.

- de Mel, Suresh, David McKenzie and Christopher Woodruff. 2013. "The Demand for, and Consequences of, Formalization among Informal Firms in Sri Lanka." *American Economic Journal: Applied Economics* 5 (2): 122–50.
- de Soto, Hernando. 2000. The Mystery of Capital: Why Capitalism Triumphs in the West and Fails Everywhere Else. New York: Basic Books.
- di Giovanni, Julian, and Andrei A. Levchenko. 2013. "Firm Entry, Trade, and Welfare in Zipf's World." *Journal of International Economics* 89 (2): 283–96.
- Djankov, Simeon. 2009. "The Regulation of Entry: A Survey." *The University Press* 24 (2): 183–203.
- Djankov, Simeon, Caroline Freund and Cong S. Pham. 2010. "Trading on Time." *Review* of Economics and Statistics 92 (1): 166–73.
- Djankov, Simeon, Caralee McLiesh and Rita Ramalho. 2006. "Regulation and Growth." *Economics Letters* 92: 395-401.
- Djankov, Simeon, Caralee McLiesh and Andrei Shleifer. 2007. "Private Credit in 129 Countries." *Journal of Financial Economics* 84 (2): 299–329.
- Djankov, Simeon, Oliver Hart, Caralee Mc-Liesh and Andrei Shleifer. 2008. "Debt Enforcement around the World." *Journal* of Political Economy 116 (6): 1105-49.
- Djankov, Simeon, Rafael La Porta, Florencio López-de-Silanes and Andrei Shleifer. 2001. "Legal Structure and Judicial Efficiency: The Lex Mundi Project." Harvard University, Cambridge, MA.
- Djankov, Simeon, Rafael La Porta, Florencio López-de-Silanes and Andrei Shleifer. 2002. "The Regulation of Entry." *Quarterly Journal of Economics* 117 (1): 1–37.
- Djankov, Simeon, Rafael La Porta, Florencio López-de-Silanes and Andrei Shleifer. 2003. "Courts." *Quarterly Journal of Economics* 118 (2): 453–517.
- Djankov, Simeon, Rafael La Porta, Florencio López-de-Silanes and Andrei Shleifer. 2008. "The Law and Economics of Self-Dealing." *Journal of Financial Economics* 88 (3): 430–65.
- Djankov, Simeon, Darshini Manraj, Caralee McLiesh and Rita Ramalho. 2005. "Doing Business Indicators: Why Aggregate, and How to Do It." World Bank, Washington, DC.

- Djankov, Simeon, Tim Ganser, Caralee Mc-Liesh, Rita Ramalho and Andrei Shleifer. 2010. "The Effect of Corporate Taxes on Investment and Entrepreneurship." *American Economic Journal: Macroeconomics* 2 (3): 31–64.
- Dollar, David, Tatjana Kleineberg, and Aart Kraay. 2013. "Growth Still Is Good for the Poor" Policy Research Working Paper 6568, World Bank, Washington, DC.
- Dorhman, Thomas, and Gary Pinshaw. 2009. "The Road to Improved Compliance: A McKinsey Benchmarking Study of Tax Administrations 2008-2009." McKinsey & Company, Washington, DC.
- Dower, Paul Castăneda, and Elizabeth Potamites. 2012. "Signaling Credit-Worthiness: Land Titles, Banking Practices and Formal Credit in Indonesia." Working Paper 186, Center for Economic and Financial Research, New Economic School, Moscow.
- Dreher, Axel, and Martin Gassebner. 2013. "Greasing the Wheels? The Impact of Regulations and Corruption on Firm Entry." *Public Choice* 155 (3–4): 413–32.
- Dulleck, Uwe, Paul Frijters and R. Winter-Ebmer. 2006. "Reducing Start-up Costs for New Firms: The Double Dividend on the Labor Market." Scandinavian Journal of Economics 108: 317-37.
- Dutz, Mark A., Ioannis Kessides, Stephen O'Connell and Robert D. Willig. 2011. "Competition and Innovation-Driven Inclusive Growth." Policy Research Working Paper 5852, World Bank, Washington, DC.
- Duval, Yann, and Chorthip Utoktham. 2009. "Behind-the-Border Trade Facilitation in Asia-Pacific: Cost of Trade, Credit Information, Contract Enforcement and Regulatory Coherence." Working Paper 67, Asia-Pacific Research and Training Network on Trade, Bangkok.
- Edwards-Dowe, Denise. 2008. "E-Filing and E-Payments—The Way Forward." Presented at the Caribbean Organization of Tax Administration (COTA) General Assembly, Belize City, Belize.
- Electronic Tax Administration Advisory Committee. 2012. *Annual Report*. Washington, DC: U.S. Internal Revenue Service.

- Ewang, Fritz N. 2007. "An Analysis and Critique of the European Union's Minimum Capitalization Requirement." Faculty of Law, Charles Sturt University, Australia. http://ssrn.com/abstract=1015708.
- Fisman, Raymond, and Virginia Sarria-Allende. 2010. "Regulation of Entry and the Distortion of Industrial Organization." *Journal of Applied Economics* 13 (1): 91–120.
- Fisman, Raymond, and Shang-Jin Wei. 2004. "Tax Rates and Tax Evasion: Evidence from 'Missing Imports' in China." *Journal* of Political Economy 112 (2): 471–96.
- Foster, Vivien, and Jevgenijs Steinbucks. 2009. "Paying the Price for Unreliable Power Supplies: In-house Generation of Electricity by Firms in Africa." Policy Research Working Paper 4913, World Bank, Washington, DC.
- Freund, Caroline, and Bineswaree Bolaky. 2008. "Trade, Regulations, and Income." Journal of Development Economics 87: 309–21.
- Freund, Caroline, and Nadia Rocha. 2011. "What Constrains Africa's Exports?" *The World Bank Economic Review* 25 (3): 361–86.
- Fritsch, Michael, and Florian Noseleit. 2013. "Investigating the Anatomy of the Employment Effect of New Business Formation." *Cambridge Journal of Economics* 37 (2): 349-77.
- Fuentes, Luis Fernando. 2010. "Ventanilla nica de Comercio Exterior—VUCE—Avances y Proyectos." Colombia Ministry of Commerce, Industry and Tourism. Presented at II Encuentro Regional Latinoamericano y del Caribe sobre Ventanillas nicas de Comercio Exterior: Avances y Retos Pendientes, December 1–2, Valparaiso, Chile.
- Funchal, Bruno. 2008. "The effects of the 2005 Bankruptcy Reform in Brazil" Economics Letters 101 (2008) 84–86.
- GAO (U.S. General Accounting Office). 2002. "Tax Administration: Electronic Filing's Past and Future Impact on Processing Costs Dependent on Several Factors." Report to the Chairman, Subcommittee on Oversight, Committee on Ways and Means, House of Representatives, Washington, DC. http://www.gao.gov/ assets/240/233334.pdf.

- Geginat, Carolin, Adrian Gonzalez and Valentina Saltane. 2012. "Cutting Out the Middle Man: Transparent Government and Business Regulation." Draft. Doing Business Unit, World Bank Group, Washington, DC.
- Giannetti, Caterina, and Nicola Jentzsch. 2013. "Credit Reporting, Financial Intermediation and Identification Systems: International Evidence." Journal of International Money and Finance 33: 60–80.
- Giné, Xavier, and Inessa Love. 2010. "Do Reorganization Costs Matter for Efficiency? Evidence from a Bankruptcy Reform in Colombia." *Journal of Law and Economics* 53 (4): 833–64.
- Gumasing, Rhea L. 2013. "Promoting MSME Development through Streamlining of BPLS of the Municipality of San Jose de Buenavista, Philippines." World Journal of Social Sciences 3 (2): 25–35.
- Hallward-Driemeier, Mary, Gita Khun-Jush and Lant Pritchett. 2010. "Deals versus Rules: Policy Implementation Uncertainty and Why Firms Hate It." NBER Working Paper 16001, National Bureau of Economic Research, Cambridge, MA.
- Hayo, Bernd, and Stefan Voigt. 2008. "The Relevance of Judicial Procedure for Economic Growth." CESifo Working Paper 2514, CESifo Group Munich, Munich. http://ssrn.com/abstract=1318292.
- Helpman, Elhanan, Marc Melitz and Yona Rubinstein. 2008. "Estimating Trade Flows: Trading Partners and Trading Volumes." *Quarterly Journal of Economics* 123 (2): 441-87.
- Hoekman, Bernard, and Alessandro Nicita. 2011. "Trade Policy, Trade Costs and Developing Country Trade." World Development 39 (12): 2069–79.
- Hornuf, Lars, Horst G. M. Eidenmueller, Andreas Engert and Reiner Braun. 2011. "Does Charter Competition Foster Entrepreneurship? A Difference-in-Difference Approach to European Company Law Reforms." ECGI Finance Working Paper 308/2011, European Corporate Governance Institute (ECGI) - Finance Research Paper Series, Brussels.
- Horowitz, Donald J., and Richard Zorza. 2006. "The Washington State Access to Justice Technology Principles: A Perspective for

Justice System Professionals." *The Justice System Journal* 27 (3): 248–67.

- Houston, Joel, Chen Lin, Ping Lin and Yue Ma. 2010. "Creditor Rights, Information Sharing, and Bank Risk Taking." *Journal of Financial Economics* 96 (3): 485–512.
- International Records Management Trust. 2011. "Managing Records as Reliable Evidence for ICT/ e-Government and Freedom of Information: Rwanda Country Report." London. http://irmt.org/development-research/research-reports-2/ attachment/rwanda-country-report.
- limi, Atsushi. 2008. "Effects of Improving Infrastructure Quality on Business Costs: Evidence from Firm-Level Data." Policy Research Working Paper 4581, World Bank, Washington, DC.
- Janiak, Alexandre. 2013. "Structural Unemployment and the Costs of Firm Entry and Exit." *Labour Economics* 23 (August): 1–19.
- John, Kose, Lubomir Litov and Bernard Yeung. 2008. "Corporate Governance and Risk-Taking" *Journal of Finance* 53 (4): 1679–1728.
- Kaplan, David, Eduardo Piedra and Enrique Seira. 2011. "Entry Regulation and Business Start-ups: Evidence from Mexico." *Journal of Development Economics* 95: 1501-15.
- Kingston, William. 2000. "Enforcing Small Firms' Patent Rights." School of Business Studies, Trinity College, University of Dublin. ftp://ftp.cordis.europa.eu/pub/ innovation-policy/studies/studies_enforcing_firms_patent_rights.pdf.
- Klapper, Leora and Inessa Love. 2011. "The Impact of Business Environment Reforms on New Firm Registration." Policy Research Working Paper 5493, World Bank, Washington, DC.
- Klapper, Leora, Luc Laeven and Raghuram Rajan. 2006. "Entry Regulation as a Barrier to Entrepreneurship." *Journal of Financial Economics* 82 (3): 591–629.
- Klapper, Leora, Anat Lewin and Juan Manuel Quesada Delgado. 2009. "The Impact of the Business Environment on the Business Creation Process." Policy Research Working Paper 4937, World Bank, Washington, DC.
- Koh Tat Tsen, Jonathan. 2010. "Best Practice in Single Window Implementation: Case of Singapore's TradeNet." In *Towards a*

Single Window Trading Environment Brief 2. UNNExt (United Nations Network of Experts for Paperless Trade in Asia and the Pacific), Bangkok.

- Kopczuk, Wojciech, and Cristian Pop-Eleches. 2005. "Electronic Filing, Tax Preparers, and Participation in the Earned Income Tax Credit." NBER Working Paper 11768, National Bureau of Economic Research, Cambridge, MA.
- Kraay, Aart and Norikazu Tawara. 2011. "Can Disaggregated Indicators Identify Governance Reform Priorities?" Policy Research Working Paper 5254, World Bank, Washington, DC.
- Kuntchev, Veselin, Rita Ramalho, Jorge Rodríguez-Meza and Judy Yang. 2012. "What Have We Learned from the Enterprise Surveys Regarding Access to Finance by SMEs?" World Bank, Washington, DC.
- La Porta, Rafael, and Andrei Shleifer. 2008. "The Unofficial Economy and Economic Development." Tuck School of Business Working Paper 2009-57, Hanover, NH. http://ssrn.com/abstract=1304760.
- Lawless, Martina. 2013. "Do Complicated Tax Systems Prevent Foreign Direct Investment?" *Economica* 80: 1–22.
- Lee, Young, and Roger H. Gordon. 2005. "Tax Structure and Economic Growth." *Journal* of *Public Economics* 89 (5–6): 1027–43.
- Lilienfeld-Toal, Ulf von, Dilip Mookherjee, and SujataVisaria. 2012. "The Distributive Impact of Reforms in Credit enforcement: Evidence from Indian Debt Recovery Tribunals." *Econometrica* 80: 497-558.
- Love, Inessa, María Soledad Martínez Pería and Sandeep Singh. 2013. "Collateral Registries for Movable Assets: Does Their Introduction Spur Firms' Access to Bank Finance?" Policy Research Working Paper 6477, World Bank, Washington, DC.
- Mapp, Charles Allen Sr. 2008. "Providing Electronic Access to Justice in the First Judicial District of Pennsylvania Philadelphia Court of Common Pleas Trial Division—Civil." Institute for Court Management, National Center for State Courts, Philadelphia, PA. http://www. ncsc.org/~/media/Files/PDF/Education%20and%20Careers/CEDP%20Papers/2008/Mapp_ElecAccessToJustice. ashx.

- Martins, Claudia Garrido, Morano Cássia Andréa Ruotolo, Ferreira Miguel Luiz Ribeiro and Haddad Assed Naked. 2011. "Risk Identification Techniques Knowledge and Application in the Brazilian Construction." Journal of Civil Engineering and Construction Technology 2 (11): 242-52.
- McMillan, James E. 2010. "Electronic Documents: Benefits and Potential Pitfalls." In *Future Trends in State Courts 2010*. National Center for State Courts, Williamsburg VA. http://cdm16501.contentdm.oclc. org/cdm/ref/collection/tech/id/767.
- McMillan, James E., Carole D. Pettijohn and Jennifer K. Berg. 2012. "Calculating an E-Court Return on Investment." *Court Technology Bulletin* (February 16). http://courttechbulletin.blogspot. com/2012/02/calculating-e-court-return-on.html.
- Micco, Alejandro, and Carmen Pagés. 2006. "The Economic Effects of Employment Protection: Evidence from International Industry-Level Data." IZA Discussion Paper 2433, Institute for the Study of Labor, Bonn.
- Ministerio de Comunicaciones, Republica de Colombia. 2008. "Estudio de Caso: Ministerio de Comercio, Industria y Turismo, Ventanilla Única de Comercio Exterior —VUCE—www.vuce.gov.co." Presented at Programa Agenda de Contectividad por Unión Temporal Sigma DOS - DBB, Bogotá, December. http://viejoprograma. gobiernoenlinea.gov.co/apc-aa-files/ 5854534aee4eee4102f0bd5ca294791f/ GEL_ME_EstudioCaso_MinComercio_ VUCE2008.pdf.
- Miola, Massiomo. 2005. "Legal Capital and Limited Liability Companies: The European Perspective." *European Company and Financial Law Review* 2 (4).
- Mirzoev, Farhad. 2009. менение системы «единое окно» на таможне – это пропуск для более тесной интеграции Азербайджана в международную торговлю (Implementation of a "Single Window" for Customs Clearance—Is a Road of Better Integration of Azerbaijan into International Trade)." *Business Time* 8. http:// btime.az/page.html?id_node=416&id_ file=1117.
- Moïsé, E., and Silvia Sorescu. 2013. "Trade Facilitation Indicators: The Potential Impact of Trade Facilitation on Developing Countries' Trade." OECD Trade Policy Paper

144, Organisation for Economic Co-operation and Development, Paris.

- Monteiro, C. M. Joana, and Juliano J. Assunção. 2012. "Coming Out of the Shadows? Estimating the Impact of Bureaucracy Simplification and Tax Cut on Formality in Brazilian Microenterprises." Journal of Development Economics 99: 105-15.
- Motta, Marialisa, Ana Maria Oviedo and Massimiliano Santini. 2010. "An Open Door for Firms: The Impact of Business Entry Reforms." *Viewpoint* 323, World Bank Group, Washington, DC. https:// www.wbginvestmentclimate.org/uploads/323-Business-entry-reforms.pdf.
- Moullier, Thomas. 2009. "Reforming Building Permits: Why Is It Important and What Can IFC Really Do?" International Finance Corporation. Washington, DC.
- Mülbert, Peter O. 2006. "A Synthetic View of Different Concepts of Creditor Protection, Or: A High-Level Framework for Corporate Creditor Protection." ECGI Law Working Paper 60, European Corporate Governance Institute (ECGI) - Law Research Paper Series, Brussels.
- Mullainathan, Sendhil, and Philipp Schnabl. 2010. "Does Less Market Entry Regulation Generate More Entrepreneurs? Evidence from a Regulatory Reform in Peru." *National Bureau of Economic Research* 5: 159–77.
- Neo, Boon Siong, and Kwong Sin Leong. 1994. "Managing Risks in Information Technology Projects: A Case Study of TradeNet." Journal of Information Technology Management 5 (3).
- Ocampo, Jose Antonio. 2010. "Impact of Trade Facilitation Mechanisms on Exports Competitiveness: A Regional Perspective." Studies in Trade and Investment 66, United Nations Economic and Social Commission for Asia and the Pacific, New York.
- OECD (Organisation for Economic Co-operation and Development). 2012. "Related Party Transactions and Minority Shareholder Rights." Paris. http://www.oecd. org/daf/ca/corporategovernanceprinciples/50089215.pdf.
- Payne, Jennifer. 2006. "Legal Capital in the UK Following the Companies Act 2006." Oxford Legal Studies Research Paper 13, Oxford University.

- Perotti, Enrico and Paolo Volpin. 2005. "The Political Economy of Entry: Lobbying and Financial Development." Paper presented at the American Finance Association 2005 Philadelphia Meetings, Haas School of Business, University of California, Berkeley.
- Pfau, Ann. 2011. "eFiling in the New York State Courts: Report of the Chief Administrative Judge to the Governor, the Chief Judge, and the Legislature." New York State Unified Court System. http://www. courts.state.ny.us/whatsnew/pdf/eFiling-Report_6-2011.pdf.
- Pierre, Gaëlle and Stefano Scarpetta. 2004. "Employment Regulations through the Eyes of Employers : Do They Matter and How Do Firms Respond to Them?" World Bank, Washington, DC.
- Portugal-Perez, Alberto and John S. Wilson. 2011. "Export Performance and Trade Facilitation Reform: Hard and Soft Infrastructure." World Development 40 (7):1295–1307.
- Ramadhani, Hon. Augustino S. L. 2010. "Computerization of Judiciary: Advantages and Disadvantages." Judiciary of Tanzania. Presented at the South African Chief Justices Forum Conference on Sustaining the Independence of the Judiciary. http:// www.venice.coe.int/SACJF/2010_08_ RSA_Johannesburg/Tanzania.pdf.
- REDGEALC (Red de Gobierno Electronico de America Latina y el Caribe). 2012. "Ventanilla nica de Comercio Exterior." http://www.redgealc.net/sitio/contenido/2379/.
- Regulated Industries Commission. 2008. "Capital Contribution Policy for the Trinidad and Tobago Electricity Commission, Final Decision." Port of Spain. http:// www.ric.org.tt/home/news/documents/ Capital%20Contribution%20for%20 TTEC.pdf.
- Riphahn, Regina T., and Anja Thalmaier. 1999. "Behavioral Effects of Probation Periods: An Analysis of Worker Absenteeism." IZA Discussion Paper 67, Institute for the Study of Labor, Bonn.
- Rodriguez, Martha. 2011. "Single Window for Foreign Trade in Colombia: A Case Study on Trade Transactions." International Trade Forum Magazine (April 1). http://www.intracen.

org/Single-window-for-foreign-trade-in-Colombia-A-case-study-on-trade-trans-actions.

- Safavian, Mehnaz, and Siddharth Sharma. 2007. "When Do Creditor Rights Work?" Journal of Comparative Economics 35 (3): 484–508.
- Schneider, Friedrich. 2005. "The Informal Sector in 145 Countries." Department of Economics, University Linz, Linz.
- Schneider, Friedrich, Andreas Buehn and Claudio E. Montenegro. 2010. "New Estimates for the Shadow Economies All Over the World." *International Economic Journal* 24 (4): 443–61.
- Şeker, Murat. 2011. "Trade Policies, Investment Climate, and Exports." Policy Research Working Paper 5654, World Bank, Washington, DC.
- Sharma, Siddharth. 2009. "Entry Regulation, Labor Laws and Informality: Evidence from India." Enterprise Survey Working Paper, Enterprise Analysis Unit, World Bank Group, Washington, DC.
- Smith, Nigel. 1995. "Low Cost Electricity Installation." Overseas Development Administration, London. http://r4d.dfid.gov. uk/PDF/Outputs/R5685.pdf.
- Stampini, Marco, Ron Leung, Setou M. Diarra and Lauréline Pla. 2011. "How Large Is the Private Sector in Africa? Evidence from National Accounts and Labor Markets." IZA Discussion Paper 6267, Institute for the Study of Labor, Bonn.
- Stangler, Dane, and Robert E. Litan. 2009. "Where Will the Jobs Come From?" In *Kauffman Foundation Research Series: Firm Formation and Economic Growth*. Kansas City, MO: Ewing Marion Kaufmann Foundation. http://www.kauffman.org/uploadedFiles/where_will_the_jobs_come_ from.pdf.
- State Customs Committee of the Republic of Azerbaijan. 2013. "The Essence of the 'Single Window." Baku. http://www.customs.gov.az/ru/sw_sut.html.
- Transparency International. 2012. *Corruption Perceptions Index*. Berlin. http://www. transparency.org/.
- Ulloa Urritia, Alfie A. and Silvia Constain. 2012. "Managing Aid for Trade and Development Results: Colombia Case Study." Policy Dialogue on Aid for Trade, Organisation for Economic Co-operation

and Development, Paris. http://www. oecd.org/dac/aft/Colombiacasestudy2. pdf.

- UN/CEFACT (United Nations Centre for Trade Facilitation and Electronic Business). 2005. "Recommendation and Guidelines on Establishing a Single Window to Enhance the Efficient Exchange of Information between Trade and Government." Recommendation 33, Geneva. http://www.unece.org/fileadmin/DAM/ cefact/recommendations/rec33/rec33_ trd352e.pdf.
- UNCITRAL (United Nations Commission on International Trade Law). 2007. *Legislative Guide on Secured Transactions*. New York.
- UNCTAD (United Nations Conference on Trade and Development). 2013. Recent Developments and Trends in International Maritime Transport Affecting Trade of Developing Countries. Geneva.
- UNDESA (United Nations Department of Economic and Social Affairs). 2012. United Nations E-Government Survey 2012: E-Government for the People. New York. http://unpan1.un.org/intradoc/groups/ public/documents/un/unpan048065. pdf.
- UNDP (United Nations Development Programme). 2008. "Making the Law Work for Everyone." Report of the Commission on Legal Empowerment of the Poor 1. New York.
- ——. 2012. "Human Development Index." Human Development Report. New York. http://hdr.undp.org.
- UNECE (United Nations Economic Commission for Europe). 2010. "Case Studies on Implementing a Single Window: Singapore." Geneva. http://www.unece.org/ fileadmin/DAM/cefact/single_window/ sw_cases/Download/Singapore.pdf.
- 2011. "Single Window Repository: Azerbaijan." Geneva. http://www.unece. org/cefact/single_window/welcome. html.
- UNESCWA (United Nations Economic and Social Commission for Western Africa). 2011. "Key Factors in Establishing Single Windows for Handling Import/Export Procedures and Formalities: Trade Facilitation and the Single Window." New York. http://www.wto.org/english/

tratop_e/tradfa_e/case_studies_e/escwa_e.pdf.

- UN-Habitat (United Nations Human Settlements Programme). 2012. "Designing a Land Records System for the Poor." Nairobi. http://www.unhabitat.org/pmss/ listltemDetails.aspx?publicationID=3319.
- Urritia, Alfie Ulloa, and Silvia Constain. 2012. "Managing Aid for Trade and Development Results—Colombia Case Study." Policy Dialogue on Aid for Trade, Organisation for Economic Co-operation and Development, Paris.
- vanStel, André, David J. Storey and A. Roy Thurik. 2007. "The Effect of Business Regulations on Nascent and Young Business Entrepreneurship." *Small Business Economics* 28: 171–86.
- Visaria, Sujata. 2009. "Legal Reform and Loan Repayment: The Microeconomic Impact of Debt Recovery Tribunals in India." *American Economic Journal: Applied Economics* 1 (3): 59–81.
- WEF (World Economic Forum). 2013. The Global Competitiveness Report 2013-2014. Geneva.
- World Bank. 2005. World Development Report 2005: A Better Investment Climate for Everyone. New York: Oxford University Press.
- —. 2007. "Pakistan Infrastructure Implementation Capacity Assessment (PII-CA)." Report 41630-PK, South Asia Sustainable Development Unit, South Asia Region, Washington, DC. https://openknowledge.worldbank.org/bitstream/ handle/10986/7671/416300PK.txt?sequence=2.
- —. 2009. "Understanding Sector Performance: The Case of Utilities in Latin America and the Caribbean." Washington, DC.
- —. 2010. Getting Electricity: A Pilot Indicator Set from the Doing Business Project. Washington, DC.
- —. 2011a. "Malaysia Court Backlog and Delay Reduction Program: A Progress Report." Poverty Reduction and Economic Management Sector Unit, East Asia and Pacific Region, Washington, DC.
- 2011b. "Principles for Effective Insolvency and Creditor/Debtor Regimes." Revised draft. Washington, DC. http://

siteresources.worldbank.org/EXTGILD/ Resources/5807554-1357753926066/ ICRPrinciples-Jan2011[FINAL].pdf.

——. 2012. Credit Reporting Knowledge Guide. Washington, DC.

 2013a. Entrepreneurship Snapshots 2013. Washington, DC. http://www.enterprisesurveys.org/.


——. 2013b. World Development Report 2013: Jobs. New York: Oxford University Press.

World Bank Group. 2010. World Bank Enterprise Surveys (2002–10). Washington, DC.

—. 2012. Doing Business 2013: Smarter Regulations for Small and Medium-Size Enterprises. Washington, DC. —. 2013a. "Examples of Our Work—Colombia". Investment Climate, Washington, DC. https://www.wbginvestmentclimate.org/advisory-services/ regulatory-simplification/trade-logistics/ examples-of-our-work-colombia.cfm.

— 2013b. Good Practices for Construction Regulation and Enforcement Reform: Guidelines for Reformers. Investment Climate, Washington, DC.

- World Bank Independent Evaluation Group. 2008. Doing Business: An Independent Evaluation—Taking the Measure of the World Bank-IFC Doing Business Indicators. Washington, DC.
- WTO (World Trade Organization). 2011. "Single Window for Foreign Trade (VUCE): Case Study—Colombia." Trade Facilitation: Members' Implementation-Related Reports and Case Studies. Geneva. https://www.wto.org/english/tratop_e/ tradfa_e/case_studies_e/single_window_ col_e.doc; see also https://www.wto.org/ english/tratop_e/tradfa_e/casestudies_ reports_e.htm.
- Zhang, Lifeng. 2012. "Information Specificity, Employee Turnover and Information Loss." Zhejiang University of Finance and Economics, Hangzhou, China. http://ssrn. com/abstract=2103531.



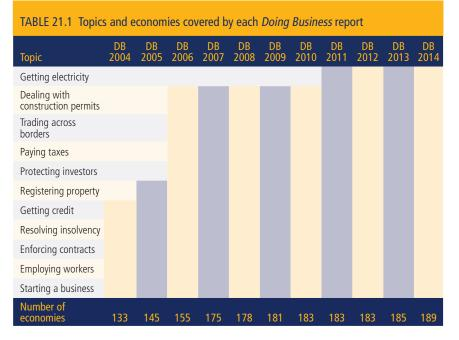
Data notes

The indicators presented and analyzed in Doing Business measure business regulation and the protection of property rights-and their effect on businesses, especially small and medium-size domestic firms. First, the indicators document the complexity of regulation, such as the number of procedures to start a business or to register and transfer commercial property. Second, they gauge the time and cost to achieve a regulatory goal or comply with regulation, such as the time and cost to enforce a contract, go through bankruptcy or trade across borders. Third, they measure the extent of legal protections of property, for example, the protections of investors against looting by company directors or the range of assets that can be used as collateral according to secured transactions laws. Fourth, a set of indicators documents the tax burden on businesses. Finally, a set of data covers different aspects of employment regulation. The 11 sets of indicators measured in *Doing Business* were added over time, and the sample of economies expanded (table 21.1).

The data for all sets of indicators in *Doing Business 2014* are for June 2013.¹

METHODOLOGY

The *Doing Business* data are collected in a standardized way. To start, the *Doing Business* team, with academic advisers, designs a questionnaire. The questionnaire uses a simple business case to ensure comparability across economies



Note: Data for the economies added to the sample each year are back-calculated to the previous year. The exception is Kosovo, which was added to the sample after it became a member of the World Bank Group.

and over time-with assumptions about the legal form of the business, its size, its location and the nature of its operations. Questionnaires are administered to more than 10,200 local experts, including lawyers, business consultants, accountants, freight forwarders, government officials and other professionals routinely administering or advising on legal and regulatory requirements (table 21.2). These experts have several rounds of interaction with the Doing Business team, involving conference calls, written correspondence and visits by the team. For Doing Business 2014 team members visited 33 economies to verify data and recruit respondents. The data from questionnaires are subjected to numerous rounds of verification, leading to revisions or expansions of the information collected.

The *Doing Business* methodology offers several advantages. It is transparent, using factual information about what laws and regulations say and allowing multiple interactions with local respondents to clarify potential misinterpretations of questions. Having representative samples of respondents is not an issue; *Doing Business* is not a statistical survey, and the texts of the relevant laws and regulations are collected and answers checked for accuracy. The methodology is inexpensive and easily replicable, so data can be collected in a large sample of economies. Because standard assumptions are used

ECONOMY CHARACTERISTICS

Gross national income per capita

Doing Business 2014 reports 2012 income per capita as published in the World Bank's World Development Indicators 2013. Income is calculated using the Atlas method (current U.S. dollars). For cost indicators expressed as a percentage of income per capita, 2012 gross national income (GNI) in U.S. dollars is used as the denominator. GNI data were not available from the World Bank for Afghanistan, The Bahamas, Bahrain, Barbados, Brunei Darussalam, Djibouti, the Islamic Republic of Iran, Kuwait, Libya, Myanmar, New Zealand, Oman, San Marino, the Syrian Arab Republic, West Bank and Gaza, and the Republic of Yemen. In these cases GDP or GNP per capita data and growth rates from other sources, such as the International Monetary Fund's World Economic Outlook database and the Economist Intelligence Unit, were used.

Region and income group

Doing Business uses the World Bank regional and income group classifications, available at http://data.worldbank.org/about/country-classifications. The World Bank does not assign regional classifications to high-income economies. For the purpose of the *Doing Business* report, high-income OECD economies are assigned the "regional" classification *OECD high income*. Figures and tables presenting regional averages include economies from all income groups (low, lower middle, upper middle and high income).

Population

Doing Business 2014 reports midyear 2012 population statistics as published in World Development Indicators 2013.

in the data collection, comparisons and benchmarks are valid across economies. Finally, the data not only highlight the extent of specific regulatory obstacles to business but also identify their source and point to what might be reformed.

LIMITS TO WHAT IS MEASURED

The *Doing Business* methodology has 5 limitations that should be considered when interpreting the data. First, the

, , , , , , , , , , , , , , , , , , ,				
	_	Economies with given number of respondents (%)		
Indicator set	Respondents	1–2	3–5	5+
Starting a business	1,831	5	28	67
Dealing with construction permits	956	25	37	38
Getting electricity	811	25	50	24
Registering property	1,189	17	35	47
Getting credit	1,453	7	33	60
Protecting investors	1,110	24	37	40
Paying taxes	1,186	8	39	52
Trading across borders	1,040	20	49	31
Enforcing contracts	1,248	18	39	43
Resolving insolvency	1,047	23	37	40
Employing workers	1,155	19	40	42
Total	13,026	17	39	44

TABLE 21.2 How many experts does *Doing Business* consult?

collected data refer to businesses in the economy's largest business city (which in some economies differs from the capital) and may not be representative of regulation in other parts of the economy. To address this limitation, subnational Doing Business indicators were created (box 21.1). Second, the data often focus on a specific business form-generally a limited liability company (or its legal equivalent) of a specified size—and may not be representative of the regulation on other businesses, for example, sole proprietorships. Third, transactions described in a standardized case scenario refer to a specific set of issues and may not represent the full set of issues a business encounters. Fourth, the measures of time involve an element of judgment by the expert respondents. When sources indicate different estimates, the time indicators reported in Doing Business represent the median values of several responses given under the assumptions of the standardized case.

Finally, the methodology assumes that a business has full information on what is required and does not waste time when completing procedures. In practice, completing a procedure may take longer if the business lacks information or is unable to follow up promptly. Alternatively, the business may choose to disregard some burdensome procedures. For both reasons the time delays reported in *Doing Business 2014* would differ from the

recollection of entrepreneurs reported in the World Bank Enterprise Surveys or other perception surveys.

CHANGES IN WHAT IS MEASURED

The methodology for 2 indicator setstrading across borders and paying taxeswas updated this year. For trading across borders, documents that are required purely for purposes of preferential treatment are no longer included in the list of documents (for example, a certificate of origin if the use is only to qualify for a preferential tariff rate under trade agreements). For paying taxes, the value of fuel taxes is no longer included in the total tax rate because of the difficulty of computing these taxes in a consistent way across all economies covered. The fuel tax amounts are in most cases very small, and measuring these amounts is often complicated because they depend on fuel consumption. Fuel taxes continue to be counted in the number of payments.

In a change involving several indicator sets, the rule establishing that each procedure must take at least 1 day was removed for procedures that can be fully completed online in just a few hours. This change affects the time indicator for starting a business, dealing with construction permits and registering property.² For procedures that can be fully

BOX 21.1 Subnational Doing Business indicators

This year *Doing Business* completed subnational studies in Colombia, Italy and the city of Hargeisa (Somaliland) and is currently updating indicators in Egypt, Mexico and Nigeria. *Doing Business* also published regional studies for the g7+ and the East African Community. The g7+ group is a country-owned and country-led global mechanism established in April 2010 to monitor, report and draw attention to the unique challenges faced by fragile states. The member countries included in the report are Afghanistan, Burundi, the Central African Republic, Chad, the Comoros, the Democratic Republic of Congo, Côte d'Ivoire, Guinea, Guinea-Bissau, Haiti, Liberia, Papua New Guinea, Sierra Leone, the Solomon Islands, South Sudan, Timor-Leste and Togo.

The subnational studies point to differences in business regulation and its implementation—as well as in the pace of regulatory reform—across cities in the same economy. For several economies subnational studies are now periodically updated to measure change over time or to expand geographic coverage to additional cities. This year that is the case for all the subnational studies published. completed online, the duration is now set at half a day rather than a full day.

The threshold for the total tax rate introduced in 2011 for the purpose of calculating the ranking on the ease of paying taxes was updated. All economies with a total tax rate below the threshold (which is calculated and adjusted on a yearly basis) receive the same ranking on the total tax rate indicator. The threshold is not based on any economic theory of an "optimal tax rate" that minimizes distortions or maximizes efficiency in the tax system of an economy overall. Instead, it is mainly empirical in nature, set at the lower end of the distribution of tax rates levied on medium-size enterprises in the manufacturing sector as observed through the paying taxes indicators. This reduces the bias in the indicators toward economies that do not need to levy significant taxes on companies like the Doing Business standardized case study company because they raise public revenue in other ways-for example, through taxes on foreign companies, through taxes on sectors other than manufacturing or from natural resources (all of which are outside the scope of the methodology). This year the threshold is 25,5%.

DATA CHALLENGES AND REVISIONS

Most laws and regulations underlying the *Doing Business* data are available on the *Doing Business* website at http://www .doingbusiness.org. All the sample questionnaires and the details underlying the indicators are also published on the website. Questions on the methodology and challenges to data can be submitted through the website's "Ask a Question" function at http://www.doingbusiness.org.

Doing Business publishes 10,584 indicators (56 indicators per country) each year. To create these indicators, the team measures more than about 58,000 data points, each of which is made available on the Doing Business website. Historical data for each indicator and economy are available on the website, beginning with the first year the indicator or economy was included in the report. To provide a comparable time series for research, the data set is back-calculated to adjust for changes in methodology and any revisions in data due to corrections. The website also makes available all original data sets used for background papers. The correction rate between *Doing Business 2013* and *Doing Business 2014* is 8.5%.³

Governments submit queries on the data and provide new information to *Doing Business*. During the *Doing Business 2014* production cycle the team received 82 such queries from governments.

STARTING A BUSINESS

Doing Business records all procedures officially required, or commonly done in practice, for an entrepreneur to start up and formally operate an industrial or commercial business, as well as the time and cost to complete these procedures and the paid-in minimum capital requirement (figure 21.1). These procedures include obtaining all necessary licenses and permits and completing any required notifications, verifications or inscriptions for the company and employees with relevant authorities. The ranking on the ease of starting a business is the simple average of the percentile rankings on its component indicators (figure 21.2).

After a study of laws, regulations and publicly available information on business entry, a detailed list of procedures is developed, along with the time and cost to comply with each procedure under normal circumstances and the paid-in minimum capital requirement. Subsequently, local incorporation lawyers, notaries and government officials complete and verify the data.

Information is also collected on the sequence in which procedures are to be completed and whether procedures may be carried out simultaneously. It is assumed that any required information is readily available and that the entrepreneur will pay no bribes. If answers by local experts differ, inquiries continue until the data are reconciled.

To make the data comparable across economies, several assumptions about the business and the procedures are used.

Assumptions about the business

The business:

- Is a limited liability company (or its legal equivalent). If there is more than one type of limited liability company in the economy, the limited liability form most popular among domestic firms is chosen. Information on the most popular form is obtained from incorporation lawyers or the statistical office.
- Operates in the economy's largest business city (see table 21A.1 at the end of the data notes).
- Is 100% domestically owned and has 5 owners, none of whom is a legal entity.
- Has start-up capital of 10 times income per capita, paid in cash.
- Performs general industrial or commercial activities, such as the production or sale to the public of products

or services. The business does not perform foreign trade activities and does not handle products subject to a special tax regime, for example, liquor or tobacco. It is not using heavily polluting production processes.

- Leases the commercial plant or offices and is not a proprietor of real estate.
- Does not qualify for investment incentives or any special benefits.
- Has at least 10 and up to 50 employees 1 month after the commencement of operations, all of them domestic nationals.
- Has a turnover of at least 100 times income per capita.
- Has a company deed 10 pages long.

Procedures

A procedure is defined as any interaction of the company founders with external parties (for example, government agencies, lawyers, auditors or notaries). Interactions between company founders or company officers and employees are not counted as procedures. Procedures that must be completed in the same building but in different offices or at different counters are counted separately. If founders have to visit the same office several times for different sequential procedures, each is counted separately. The founders are assumed to complete all procedures themselves, without middlemen, facilitators, accountants or lawyers, unless the use of such a third party is mandated by law or solicited by the majority of entrepreneurs. If the services

FIGURE 21.1 What are the time, cost, paid-in minimum capital and number of procedures to get a local limited liability company up and running?

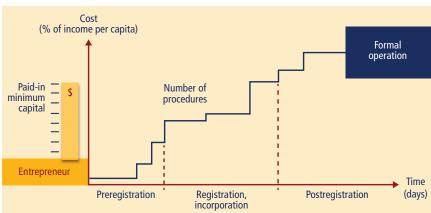
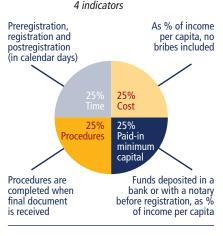


FIGURE 21.2 Starting a business: getting a local limited liability company up and running Rankings are based on



of professionals are required, procedures conducted by such professionals on behalf of the company are counted separately. Each electronic procedure is counted separately. If 2 procedures can be completed through the same website but require separate filings, they are counted as 2 separate procedures.

Both pre- and postincorporation procedures that are officially required for an entrepreneur to formally operate a business are recorded (table 21.3).

Procedures required for official correspondence or transactions with public agencies are also included. For example, if a company seal or stamp is required on official documents, such as tax declarations, obtaining the seal or stamp is counted. Similarly, if a company must open a bank account before registering for sales tax or value

TABLE 21.3 What do the starting a business indicators measure?

Procedures to legally start and operate a company (number)

Preregistration (for example, name verification or reservation, notarization)

Registration in the economy's largest business city

Postregistration (for example, social security registration, company seal)

Time required to complete each procedure (calendar days)

Does not include time spent gathering information

Each procedure starts on a separate day (2 procedures cannot start on the same day). Procedures that can be fully completed online are an exception to this rule.

Procedure considered completed once final incorporation document is received

No prior contact with officials

Cost required to complete each procedure (% of income per capita)

Official costs only, no bribes

No professional fees unless services required by law

Paid-in minimum capital (% of income per capita)

Funds deposited in a bank or with a notary before registration (or within 3 months)

added tax, this transaction is included as a procedure. Shortcuts are counted only if they fulfill 4 criteria: they are legal, they are available to the general public, they are used by the majority of companies, and avoiding them causes substantial delays.

Only procedures required of all businesses are covered. Industry-specific procedures are excluded. For example, procedures to comply with environmental regulations are included only when they apply to all businesses conducting general commercial or industrial activities. Procedures that the company undergoes to connect to electricity, water, gas and waste disposal services are not included.

Time

Time is recorded in calendar days. The measure captures the median duration that incorporation lawyers indicate is necessary in practice to complete a procedure with minimum follow-up with government agencies and no extra payments. It is assumed that the minimum time required for each procedure is 1 day, except for procedures that can be fully completed online, for which the time required is recorded as half a day. Although procedures may take place simultaneously, they cannot start on the same day (that is, simultaneous procedures start on consecutive days), again with the exception of procedures that can be fully completed online. A procedure is considered completed once the company has received the final incorporation document, such as the company registration certificate or tax number. If a procedure can be accelerated for an additional cost, the fastest procedure is chosen if that option is more beneficial to the economy's ranking. It is assumed that the entrepreneur does not waste time and commits to completing each remaining procedure without delay. The time that the entrepreneur spends on gathering information is ignored. It is assumed that the entrepreneur is aware of all entry requirements and their sequence from the beginning but has had no prior contact with any of the officials.

Cost

Cost is recorded as a percentage of the economy's income per capita. It includes all official fees and fees for legal or

professional services if such services are required by law. Fees for purchasing and legalizing company books are included if these transactions are required by law. Although value added tax registration can be counted as a separate procedure, value added tax is not part of the incorporation cost. The company law, the commercial code and specific regulations and fee schedules are used as sources for calculating costs. In the absence of fee schedules, a government officer's estimate is taken as an official source. In the absence of a government officer's estimate, estimates of incorporation lawyers are used. If several incorporation lawyers provide different estimates, the median reported value is applied. In all cases the cost excludes bribes.

Paid-in minimum capital

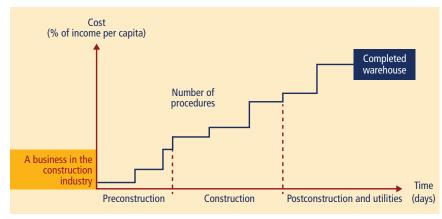
The paid-in minimum capital requirement reflects the amount that the entrepreneur needs to deposit in a bank or with a notary before registration and up to 3 months following incorporation and is recorded as a percentage of the economy's income per capita. The amount is typically specified in the commercial code or the company law. Many economies require minimum capital but allow businesses to pay only a part of it before registration, with the rest to be paid after the first year of operation. In Turkey in June 2013, for example, the minimum capital requirement was 10,000 Turkish liras, of which onefourth needed to be paid before registration. The paid-in minimum capital recorded for Turkey is therefore 2,500 Turkish liras, or 14.35% of income per capita.

The data details on starting a business can be found for each economy at http://www .doingbusiness.org by selecting the economy in the drop-down list. This methodology was developed by Djankov and others (2002) and is adopted here with minor changes.

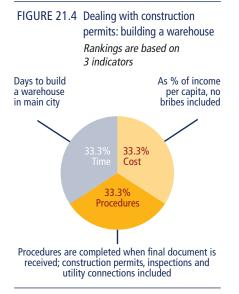
DEALING WITH CONSTRUCTION PERMITS

Doing Business records all procedures required for a business in the construction industry to build a warehouse (figure 21.3). These procedures include obtaining and submitting all relevant project-specific documents (for example, building plans,

FIGURE 21.3 What are the time, cost and number of procedures to comply with formalities to build a warehouse?



site maps and certificates of urbanism) to the authorities; hiring external third-party supervisors, engineers or inspectors (if necessary); obtaining all necessary clearances, licenses, permits and certificates; submitting all required notifications; and requesting and receiving all necessary inspections (unless completed by a private, third-party inspector). Doing Business also records procedures for obtaining connections for water, sewerage and a fixed landline. Procedures necessary to register the property so that it can be used as collateral or transferred to another entity are also counted. The questionnaire divides the process of building a warehouse into distinct procedures and solicits data for calculating the time and cost to complete



each procedure. The ranking on the ease of dealing with construction permits is the simple average of the percentile rankings on its component indicators (figure 21.4).

Information is collected from experts in construction licensing, including architects, civil engineers, construction lawyers, construction firms, utility service providers and public officials who deal with building regulations, including approvals, permit issuance and inspections. To make the data comparable across economies, several assumptions about the business, the warehouse project and the utility connections are used.

Assumptions about the construction company

The business (BuildCo):

- Is a limited liability company.
- Operates in the economy's largest business city (see table 21A.1).
- Is 100% domestically and privately owned.
- Has 5 owners, none of whom is a legal entity.
- Is fully licensed and insured to carry out construction projects, such as building warehouses.
- Has 60 builders and other employees, all of them nationals with the technical expertise and professional experience necessary to obtain construction permits and approvals.
- Has at least 1 employee who is a licensed architect or engineer and registered with the local association of

architects or engineers.

- Has paid all taxes and taken out all necessary insurance applicable to its general business activity (for example, accidental insurance for construction workers and third-person liability).
- Owns the land on which the warehouse is built.

Assumptions about the warehouse The warehouse:

- Will be used for general storage activities, such as storage of books or stationery. The warehouse will not be used for any goods requiring special conditions, such as food, chemicals or pharmaceuticals.
- Has 2 stories, both above ground, with a total surface of 1,300.6 square meters (14,000 square feet). Each floor is 3 meters (9 feet, 10 inches) high.
- Has road access and is located in the periurban area of the economy's largest business city (that is, on the fringes of the city but still within its official limits).
- Is not located in a special economic or industrial zone. The zoning requirements for warehouses are met by building in an area where similar warehouses can be found.
- Is located on a land plot of 929 square meters (10,000 square feet) that is 100% owned by BuildCo and is accurately registered in the cadastre and land registry.
- Is a new construction (there was no previous construction on the land).
- Has complete architectural and technical plans prepared by a licensed architect.
- Will include all technical equipment required to make the warehouse fully operational.
- Will take 30 weeks to construct (excluding all delays due to administrative and regulatory requirements).

Assumptions about the utility connections

The water and sewerage connection:

- Is 10 meters (32 feet, 10 inches) from the existing water source and sewer tap.
- Does not require water for fire protection reasons; a fire extinguishing

system (dry system) will be used instead. If a wet fire protection system is required by law, it is assumed that the water demand specified below also covers the water needed for fire protection.

- Has an average water use of 662 liters (175 gallons) a day and an average wastewater flow of 568 liters (150 gallons) a day.
- Has a peak water use of 1,325 liters (350 gallons) a day and a peak wastewater flow of 1,136 liters (300 gallons) a day.
- Will have a constant level of water demand and wastewater flow throughout the year.

The telephone connection:

- Is 10 meters (32 feet, 10 inches) from the main telephone network.
- Is a fixed landline.

Procedures

A procedure is any interaction of the company's employees or managers, or any party acting on behalf of the company, with external parties, including government agencies, notaries, the land registry, the cadastre, utility companies and public inspectors-or the hiring of private inspectors and technical experts apart from in-house architects and engineers. Interactions between company employees, such as development of the warehouse plans and inspections conducted by employees, are not counted as procedures. But interactions necessary to obtain any plans, drawings or other documents from external parties, or to have such documents approved or stamped by external parties, are counted as procedures. Procedures that the company undergoes to connect to water, sewerage and telephone services are included. All procedures that are legally required, or that are done in practice by the majority of companies, to build a warehouse are counted, even if they may be avoided in exceptional cases (table 21.4).

Time

Time is recorded in calendar days. The measure captures the median duration that local experts indicate is necessary to complete a procedure in practice. It is assumed that the minimum time required for each procedure is 1 day, except for procedures that can be fully completed online, for which the time required is recorded as half a day. Although procedures may take place simultaneously, they cannot start on the same day (that is, simultaneous procedures start on consecutive days), again with the exception of procedures that can be fully completed online. If a procedure can be accelerated legally for an additional cost and the accelerated procedure is used by the majority of companies, the fastest procedure is chosen. It is assumed that BuildCo does not waste time and commits to completing each remaining procedure without delay. The time that BuildCo spends on gathering information is ignored. It is assumed that BuildCo is aware of all building requirements and their sequence from the beginning.

Cost

Cost is recorded as a percentage of the economy's income per capita. Only

TABLE 21.4 What do the dealing with construction permits indicators measure?

Procedures to legally build a warehouse (number)

Submitting all relevant documents and obtaining all necessary clearances, licenses, permits and certificates

Submitting all required notifications and receiving all necessary inspections

Obtaining utility connections for water, sewerage and a land telephone line

Registering the warehouse after its completion (if required for use as collateral or for transfer of the warehouse)

Time required to complete each procedure (calendar days)

Does not include time spent gathering information

Each procedure starts on a separate day. Procedures that can be fully completed online are an exception to this rule.

Procedure considered completed once final document is received

No prior contact with officials

Cost required to complete each procedure (% of income per capita)

Official costs only, no bribes

official costs are recorded. All the fees associated with completing the procedures to legally build a warehouse are recorded, including those associated with obtaining land use approvals and preconstruction design clearances; receiving inspections before, during and after construction; obtaining utility connections; and registering the warehouse property. Nonrecurring taxes required for the completion of the warehouse project are also recorded. Sales taxes (such as value added tax) or capital gains taxes are not recorded. Nor are deposits that must be paid up front and are later refunded. The building code, information from local experts and specific regulations and fee schedules are used as sources for costs. If several local partners provide different estimates, the median reported value is used.

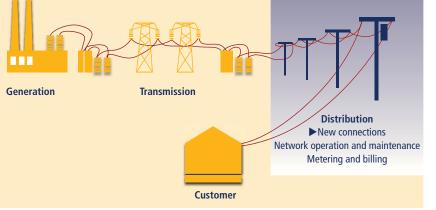
The data details on dealing with construction permits can be found for each economy at http://www.doingbusiness.org by selecting the economy in the drop-down list.

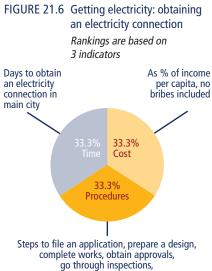
GETTING ELECTRICITY

Doing Business records all procedures required for a business to obtain a permanent electricity connection and supply for a standardized warehouse (figure 21.5). These procedures include applications and contracts with electricity utilities, all necessary inspections and clearances from the utility and other agencies and the external and final connection works. The questionnaire divides the process of getting an electricity connection into distinct procedures and solicits data for calculating the time and cost to complete each procedure. The ranking on the ease of getting electricity is the simple average of the percentile rankings on its component indicators (figure 21.6).

Data are collected from the electricity distribution utility, then completed and verified by electricity regulatory agencies and independent professionals such as electrical engineers, electrical contractors and construction companies. The electricity distribution utility consulted is the one serving the area (or areas) where warehouses are located. If there is a choice of distribution utilities, the one serving the largest number of customers is selected.







install a meter and sign a supply contract

To make the data comparable across economies, several assumptions about the warehouse and the electricity connection are used.

Assumptions about the warehouse

The warehouse:

- Is owned by a local entrepreneur.
- Is located in the economy's largest business city (see table 21A.1).
- Is located within the city's official limits and in an area where other warehouses are located (a nonresidential area).
- Is not located in a special economic or investment zone; that is, the electricity connection is not eligible for subsidization or faster service under a special investment promotion regime. If several options for location are available, the warehouse is located where electricity is most easily available.
- Has road access. The connection works involve the crossing of a road (for excavation, overhead lines and the like), but they are all carried out on public land; that is, there is no crossing onto another owner's private property.
- Is located in an area with no physical constraints. For example, the property is not near a railway.
- Is used for storage of refrigerated goods.
- Is a new construction (that is, there was no previous construction on the land where it is located). It is being connected to electricity for the first time.

 Has 2 stories, both above ground, with a total surface area of approximately 1,300.6 square meters (14,000 square feet). The plot of land on which it is built is 929 square meters (10,000 square feet).

Assumptions about the electricity connection

The electricity connection:

- Is a permanent one.
- Is a 3-phase, 4-wire Y, 140-kilovoltampere (kVA) (subscribed capacity) connection.
- Is 150 meters long. The connection is to either the low-voltage or the mediumvoltage distribution network and either overhead or underground, whichever is more common in the economy and in the area where the warehouse is located. The length of any connection in the customer's private domain is negligible.
- Involves the installation of only one electricity meter. The monthly electricity consumption will be 0.07 gigawatt-hour (GWh). The internal electrical wiring has already been completed.

Procedures

A procedure is defined as any interaction of the company's employees or its main electrician or electrical engineer (that is, the one who may have done the internal wiring) with external parties such as the electricity distribution utility, electricity supply utilities, government agencies, electrical contractors and electrical firms. Interactions between company employees and steps related to the internal electrical wiring, such as the design and execution of the internal electrical installation plans, are not counted as procedures. Procedures that must be completed with the same utility but with different departments are counted as separate procedures (table 21.5).

The company's employees are assumed to complete all procedures themselves unless the use of a third party is mandated (for example, if only an electrician registered with the utility is allowed to submit an application). If the company can, but is not required to, request the services of professionals (such as a private firm rather than the utility for the external works), these procedures are recorded if they are commonly done. For all procedures, only the most likely cases (for example, more than 50% of the time the utility has the material) and those followed in practice for connecting a warehouse to electricity are counted.

Time

Time is recorded in calendar days. The measure captures the median duration that the electricity utility and experts indicate is necessary in practice, rather than required by law, to complete a procedure with minimum follow-up and no extra payments. It is also assumed that the minimum time required for each procedure is 1 day. Although procedures may take place simultaneously, they cannot start on the same day (that is, simultaneous procedures start on consecutive days). It is assumed that the company does not waste time and commits to completing each remaining procedure without delay. The time that the company spends on gathering information is ignored. It is assumed that the company is aware of all electricity connection requirements and their sequence from the beginning.

Cost

Cost is recorded as a percentage of the economy's income per capita. Costs are recorded exclusive of value added tax. All the fees and costs associated with completing the procedures to connect a warehouse to electricity are recorded, including those related to obtaining clearances from government agencies, applying for the connection, receiving inspections of both the site and the internal wiring, purchasing material, getting the

TABLE 21.5 What do the getting electricity indicators measure?

Procedures to obtain an electricity connection (number)

Submitting all relevant documents and obtaining all necessary clearances and permits

Completing all required notifications and receiving all necessary inspections

Obtaining external installation works and possibly purchasing material for these works

Concluding any necessary supply contract and obtaining final supply

Time required to complete each procedure (calendar days)

Is at least 1 calendar day

Each procedure starts on a separate day

Does not include time spent gathering information

Reflects the time spent in practice, with little follow-up and no prior contact with officials

Cost required to complete each procedure (% of income per capita)

Official costs only, no bribes

Value added tax excluded

actual connection works and paying a security deposit. Information from local experts and specific regulations and fee schedules are used as sources for costs. If several local partners provide different estimates, the median reported value is used. In all cases the cost excludes bribes.

Security deposit

Utilities require security deposits as a guarantee against the possible failure of customers to pay their consumption bills. For this reason the security deposit for a new customer is most often calculated as a function of the customer's estimated consumption.

Doing Business does not record the full amount of the security deposit. If the deposit is based on the customer's actual consumption, this basis is the one assumed in the case study. Rather than the full amount of the security deposit, Doing Business records the present value of the losses in interest earnings experienced by the customer because the utility holds the security deposit over a prolonged period, in most cases until the end of the contract (assumed to be after 5 years). In cases where the security deposit is used to cover the first monthly consumption bills, it is not recorded. To calculate the present value of the lost interest earnings, the end-2012 lending rates from the International Monetary Fund's International Financial Statistics are used. In cases where the security deposit is returned with interest, the difference between the lending rate and the interest paid by the utility is used to calculate the present value.

In some economies the security deposit can be put up in the form of a bond: the company can obtain from a bank or an insurance company a guarantee issued on the assets it holds with that financial institution. In contrast to the scenario in which the customer pays the deposit in cash to the utility, in this scenario the company does not lose ownership control over the full amount and can continue using it. In return the company will pay the bank a commission for obtaining the bond. The commission charged may vary depending on the credit standing of the company. The best possible credit standing and thus the lowest possible commission are assumed. Where a bond

can be put up, the value recorded for the deposit is the annual commission times the 5 years assumed to be the length of the contract. If both options exist, the cheaper alternative is recorded.

In Honduras in June 2013 a customer requesting a 140-kVA electricity connection would have had to put up a security deposit of 126,894 Honduran lempiras (L) in cash or check, and the deposit would have been returned only at the end of the contract. The customer could instead have invested this money at the prevailing lending rate of 18.45%. Over the 5 years of the contract this would imply a present value of lost interest earnings of L 72,475. In contrast, if the customer chose to settle the deposit with a bank guarantee at an annual rate of 2.5%, the amount lost over the 5 years would be just L 15,862.

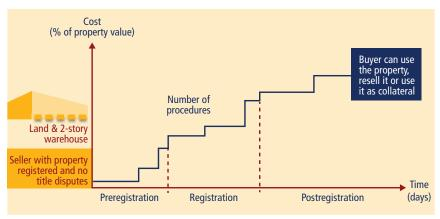
The data details on getting electricity can be found for each economy at http://www .doingbusiness.org.

REGISTERING PROPERTY

Doing Business records the full sequence of procedures necessary for a business (buyer) to purchase a property from another business (seller) and to transfer the property title to the buyer's name so that the buyer can use the property for expanding its business, use the property as collateral in taking new loans or, if necessary, sell the property to another business. The process starts with obtaining the necessary documents, such as a copy of the seller's title if necessary, and conducting due diligence if required. The transaction is considered complete when it is opposable to third parties and when the buyer can use the property, use it as collateral for a bank loan or resell it (figure 21.7). The ranking on the ease of registering property is the simple average of the percentile rankings on its component indicators (figure 21.8).

Every procedure required by law or necessary in practice is included, whether it is the responsibility of the seller or the buyer or must be completed by a third party on their behalf. Local property lawyers, notaries and property registries provide information on procedures as well as the





time and cost to complete each of them. The registering property indicators do not measure the accessibility of property registration systems, the legal security offered by formal registration, the use of informal property registration systems or the equity of land policies.

To make the data comparable across economies, several assumptions about the parties to the transaction, the property and the procedures are used.

Assumptions about the parties

The parties (buyer and seller):

- Are limited liability companies.
- Are located in the periurban area of the economy's largest business city (see table 21A.1).
- Are 100% domestically and privately owned.
- Have 50 employees each, all of whom are nationals.
- Perform general commercial activities.

Assumptions about the property

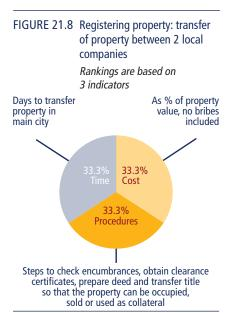
The property:

- Has a value of 50 times income per capita. The sale price equals the value.
- Is fully owned by the seller.
- Has no mortgages attached and has been under the same ownership for the past 10 years.
- Is registered in the land registry or cadastre, or both, and is free of title disputes.

- Is located in a periurban commercial zone, and no rezoning is required.
- Consists of land and a building. The land area is 557.4 square meters (6,000 square feet). A 2-story warehouse of 929 square meters (10,000 square feet) is located on the land. The warehouse is 10 years old, is in good condition and complies with all safety standards, building codes and other legal requirements. It has no heating system. The property of land and building will be transferred in its entirety.
- Will not be subject to renovations or additional building following the purchase.
- Has no trees, natural water sources, natural reserves or historical monuments of any kind.
- Will not be used for special purposes, and no special permits, such as for residential use, industrial plants, waste storage or certain types of agricultural activities, are required.
- Has no occupants, and no other party holds a legal interest in it.

Procedures

A procedure is defined as any interaction of the buyer or the seller, their agents (if an agent is legally or in practice required) or the property with external parties, including government agencies, inspectors, notaries and lawyers. Interactions between company officers and employees are not considered. All procedures that are legally or in practice required for registering property are recorded, even if



they may be avoided in exceptional cases (table 21.6). It is assumed that the buyer follows the fastest legal option available and used by the majority of property owners. Although the buyer may use lawyers or other professionals where necessary in the registration process, it is assumed that the buyer does not employ an outside facilitator in the registration process unless legally or in practice required to do so.

Time

Time is recorded in calendar days. The measure captures the median duration that property lawyers, notaries or registry officials indicate is necessary to complete a procedure. It is assumed that the minimum time required for each procedure is 1 day, except for procedures that can be fully completed online, for which the time required is recorded as half a day. Although procedures may take place simultaneously, they cannot start on the same day, again with the exception of procedures that can be fully completed online. It is assumed that the buyer does not waste time and commits to completing each remaining procedure without delay. If a procedure can be accelerated for an additional cost, the fastest legal procedure available and used by the majority of property owners is chosen. If procedures can be undertaken simultaneously, it is assumed that they are. It is assumed that the parties involved are aware of all requirements and their sequence from the beginning. Time spent on gathering information is not considered.

Cost

Cost is recorded as a percentage of the property value, assumed to be equivalent to 50 times income per capita. Only official costs required by law are recorded, including fees, transfer taxes, stamp duties and any other payment to the property registry, notaries, public agencies or lawyers. Other taxes, such as capital gains tax or value added tax, are excluded from the cost measure. Both costs borne by the buyer and those borne by the seller are included. If cost estimates differ among sources, the median reported value is used.

The data details on registering property can be found for each economy at http://www .doingbusiness.org by selecting the economy in the drop-down list.

TABLE 21.6 What do the registering property indicators measure?

Procedures to legally transfer title on immovable property (number)

Preregistration procedures (for example, checking for liens, notarizing sales agreement, paying property transfer taxes)

Registration procedures in the economy's largest business city

Postregistration procedures (for example, filing title with municipality)

Time required to complete each procedure (calendar days)

Does not include time spent gathering information

Each procedure starts on a separate day. Procedures that can be fully completed online are an exception to this rule.

Procedure considered completed once final document is received

No prior contact with officials

Cost required to complete each procedure (% of property value)

Official costs only, no bribes

No value added or capital gains taxes included

GETTING CREDIT

Doing Business measures the legal rights of borrowers and lenders with respect to secured transactions through one set of indicators and the sharing of credit information through another. The first set of indicators measures whether certain features that facilitate lending exist within the applicable collateral and bankruptcy laws. The second set measures the coverage, scope and accessibility of credit information available through public credit registries and private credit bureaus (figure 21.9). The ranking on the ease of getting credit is based on the percentile rankings on the sum of its component indicators: the depth of credit information index and the strength of legal rights index (figure 21.10).

Legal rights

The data on the legal rights of borrowers and lenders are gathered through a questionnaire administered to financial lawyers and verified through analysis of laws and regulations as well as public sources of information on collateral and bankruptcy laws. Questionnaire responses are verified through several rounds of follow-up communication with respondents as well as by contacting third parties and consulting public sources. The questionnaire data are confirmed through teleconference calls or on-site visits in all economies.

Strength of legal rights index

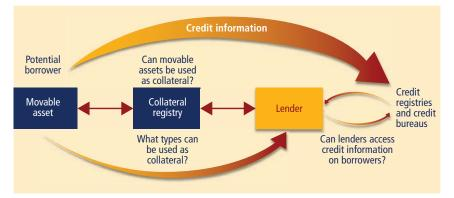
The strength of legal rights index measures the degree to which collateral and bankruptcy laws protect the rights of borrowers and lenders and thus facilitate lending (table 21.7). Two case scenarios, case A and case B, are used to determine the scope of the secured transactions system. The case scenarios involve a secured borrower, the incorporated company ABC, and a secured lender, BizBank. For example, in some economies the legal framework for secured transactions will allow only case A or case B to apply (not both). Both cases examine the same set of legal provisions relating to the use of movable collateral.

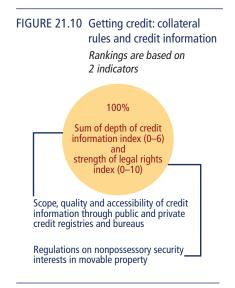
Several assumptions about the secured borrower and lender are used:

- ABC is a domestically incorporated, limited liability company.
- The company has up to 50 employees.
- ABC has its headquarters and only base of operations in the economy's largest business city (see table 21A.1).
- Both ABC and BizBank are 100% domestically owned.

The case scenarios also involve assumptions. In case A, as collateral for the loan, ABC grants BizBank a nonpossessory security interest in one category of movable assets, for example, its machinery or its inventory. ABC wants to keep both possession and ownership of the collateral. In economies where the law does not allow nonpossessory security interests in movable property, ABC and BizBank use a fiduciary transfer-of-title arrangement (or a similar substitute for nonpossessory security interests). The strength of legal rights index does not cover functional equivalents

FIGURE 21.9 Do lenders have credit information on entrepreneurs seeking credit? Is the law favorable to borrowers and lenders using movable assets as collateral?





Note: Private bureau coverage and public registry coverage are measured but do not count for the rankings.

to security over movable assets (for example, leasing or reservation of title).

In case B, ABC grants BizBank a business charge, enterprise charge, floating charge or any charge that gives BizBank a security interest over ABC's combined movable assets (or as much of ABC's movable assets as possible). ABC keeps ownership and possession of the assets.

TABLE 21.7 What do the getting credit indicators measure?

Strength of legal rights index (0–10)

Protection of rights of borrowers and lenders through collateral laws

Protection of secured creditors' rights through bankruptcy laws

Depth of credit information index (0-6)

Scope and accessibility of credit information distributed by public credit registries and private credit bureaus

Public credit registry coverage (% of adults)

Number of individuals and firms listed in a public credit registry as percentage of adult population

Private credit bureau coverage (% of adults)

Number of individuals and firms listed in largest private credit bureau as percentage of adult population

The strength of legal rights index includes 8 aspects related to legal rights in collateral law and 2 aspects in bankruptcy law. A score of 1 is assigned for each of the following features of the laws:

- Any business may use movable assets as collateral while keeping possession of the assets, and any financial institution may accept such assets as collateral.
- The law allows a business to grant a nonpossessory security right in a single category of movable assets (such as accounts receivable or inventory), without requiring a specific description of the collateral.
- The law allows a business to grant a nonpossessory security right in substantially all its movable assets, without requiring a specific description of the collateral.
- A security right may be given over future or after-acquired assets and may extend automatically to the products, proceeds or replacements of the original assets.
- A general description of debts and obligations is permitted in the collateral agreement and in registration documents; all types of debts and obligations can be secured between the parties, and the collateral agreement can include a maximum amount for which the assets are encumbered.
- A collateral registry or registration institution for security interests over movable property is in operation, unified geographically and by asset type, with an electronic database indexed by debtors' names.
- Secured creditors are paid first (for example, before tax claims and employee claims) when a debtor defaults outside an insolvency procedure.
- Secured creditors are paid first (for example, before tax claims and employee claims) when a business is liquidated.
- Secured creditors either are not subject to an automatic stay or moratorium on enforcement procedures when a debtor enters a court-supervised reorganization procedure, or the law provides secured creditors with grounds for relief from an automatic stay or moratorium (for example, if the movable property is in danger) or sets a time limit for the automatic stay.

 The law allows parties to agree in a collateral agreement that the lender may enforce its security right out of court.

The index ranges from 0 to 10, with higher scores indicating that collateral and bank-ruptcy laws are better designed to expand access to credit.

Credit information

The data on credit information sharing are built in 2 stages. First, banking supervision authorities and public information sources are surveyed to confirm the presence of a public credit registry or private credit bureau. Second, when applicable, a detailed guestionnaire on the public credit registry's or private credit bureau's structure, laws and associated rules is administered to the entity itself. Questionnaire responses are verified through several rounds of follow-up communication with respondents as well as by contacting third parties and consulting public sources. The questionnaire data are confirmed through teleconference calls or on-site visits in all economies.

Depth of credit information index

The depth of credit information index measures rules and practices affecting the coverage, scope and accessibility of credit information available through either a public credit registry or a private credit bureau. A score of 1 is assigned for each of the following 6 features of the public credit registry or private credit bureau (or both):

- Data on both firms and individuals are distributed.
- Both positive credit information (for example, outstanding loan amounts and pattern of on-time repayments) and negative information (for example, late payments and the number and amount of defaults and bankruptcies) are distributed.
- Data from retailers and utility companies as well as financial institutions are distributed.
- More than 2 years of historical data are distributed. Credit registries and bureaus that erase data on defaults as soon as they are repaid obtain a score of 0 for this indicator.

- Data on loan amounts below 1% of income per capita are distributed. Note that a credit registry or bureau must have a minimum coverage of 1% of the adult population to score a 1 on this indicator.
- By law, borrowers have the right to access their data in the largest credit registry or bureau in the economy.

The index ranges from 0 to 6, with higher values indicating the availability of more credit information, from either a public credit registry or a private credit bureau, to facilitate lending decisions. If the credit registry or bureau is not operational or has a coverage of less than 0.1% of the adult population, the score on the depth of credit information index is 0.

In Lithuania, for example, both a public credit registry and a private credit bureau operate. Both distribute positive and negative information (a score of 1). Both distribute data on firms and individuals (a score of 1). Both distribute more than 2 years of historical data (a score of 1). Although the public credit registry does not distribute data from retailers or utilities, the private credit bureau does do so (a score of 1). Although the public credit registry has a threshold of 1,000 litai, the private credit bureau distributes data on loans of any value (a score of 1). Borrowers have the right to access their data in both the public credit registry and the private credit bureau (a score of 1). Summing across the indicators gives Lithuania a total score of 6.

Public credit registry coverage

The public credit registry coverage indicator reports the number of individuals and firms listed in a public credit registry's database as of January 1, 2013, with information on their borrowing history from the past 5 years. The number is expressed as a percentage of the adult population (the population age 15 and above in 2012 according to the World Bank's World Development Indicators). A public credit registry is defined as a database managed by the public sector, usually by the central bank or the superintendent of banks, that collects information on the creditworthiness of borrowers (individuals or firms) in the financial system and facilitates the exchange of credit information among banks and other regulated

financial institutions. If no public registry operates, the coverage value is 0.0%.

Private credit bureau coverage

The private credit bureau coverage indicator reports the number of individuals and firms listed in a private credit bureau's database as of January 1, 2013, with information on their borrowing history from the past 5 years. The number is expressed as a percentage of the adult population (the population age 15 and above in 2012 according to the World Bank's World Development Indicators). A private credit bureau is defined as a private firm or nonprofit organization that maintains a database on the creditworthiness of borrowers (individuals or firms) in the financial system and facilitates the exchange of credit information among creditors. Credit investigative bureaus and credit reporting firms that do not directly facilitate information exchange among banks and other financial institutions are not considered. If no private bureau operates, the coverage value is 0.0%.

The data details on getting credit can be found for each economy at http://www. doingbusiness.org by selecting the economy in the drop-down list. This methodology was developed by Djankov, McLiesh and Shleifer (2007) and is adopted here with minor changes.

PROTECTING INVESTORS

Doing Business measures the strength of minority shareholder protections against directors' misuse of corporate assets for personal gain. The indicators

distinguish 3 dimensions of investor protections: transparency of related-party transactions (extent of disclosure index), liability for self-dealing (extent of director liability index) and shareholders' ability to sue officers and directors for misconduct (ease of shareholder suits index) (figure 21.11). The data come from a questionnaire administered to corporate and securities lawyers and are based on securities regulations, company laws, civil procedure codes and court rules of evidence. The ranking on the strength of investor protection index is the simple average of the percentile rankings on its component indicators (figure 21.12).

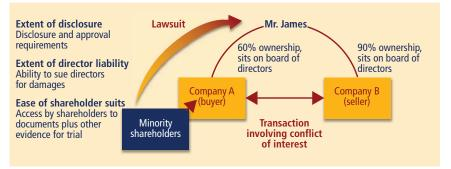
To make the data comparable across economies, several assumptions about the business and the transaction are used.

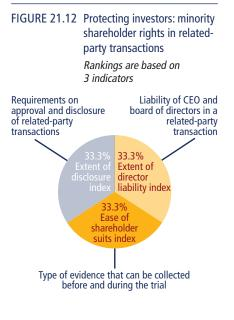
Assumptions about the business

The business (Buyer):

- Is a publicly traded corporation listed on the economy's most important stock exchange. If the number of publicly traded companies listed on that exchange is less than 10, or if there is no stock exchange in the economy, it is assumed that Buyer is a large private company with multiple shareholders.
- Has a board of directors and a chief executive officer (CEO) who may legally act on behalf of Buyer where permitted, even if this is not specifically required by law.
- Has a supervisory board (applicable to economies with a 2-tier board system) on which 60% of the shareholder-

FIGURE 21.11 How well are minority shareholders protected against self-dealing in relatedparty transactions?





elected members have been appointed by Mr. James.

- Is a manufacturing company.
- Has its own distribution network.

Assumptions about the transaction

- Mr. James is Buyer's controlling shareholder and a member of Buyer's board of directors. He owns 60% of Buyer and elected 2 directors to Buyer's 5-member board.
- Mr. James also owns 90% of Seller, a company that operates a chain of retail hardware stores. Seller recently closed a large number of its stores.
- Mr. James proposes that Buyer purchase Seller's unused fleet of trucks to expand Buyer's distribution of its food products, a proposal to which Buyer agrees. The price is equal to 10% of Buyer's assets and is higher than the market value.
- The proposed transaction is part of the company's ordinary course of business and is not outside the authority of the company.
- Buyer enters into the transaction. All required approvals are obtained, and all required disclosures made (that is, the transaction is not fraudulent).
- The transaction causes damages to Buyer. Shareholders sue Mr. James and the other parties that approved the transaction.

Extent of disclosure index

The extent of disclosure index has 5 components (table 21.8):

- Which corporate body can provide legally sufficient approval for the transaction. A score of 0 is assigned if it is the CEO or the managing director alone; 1 if the board of directors, the supervisory board or shareholders must vote and Mr. James is permitted to vote; 2 if the board of directors or the supervisory board must vote and Mr. James is not permitted to vote; 3 if shareholders must vote and Mr. James is not permitted to vote.
- Whether immediate disclosure of the transaction to the public, the regulator or the shareholders is required.⁴ A score of 0 is assigned if no disclosure is required; 1 if disclosure on the terms of the transaction is required but not on Mr. James's conflict of interest; 2 if disclosure on both the terms and Mr. James's conflict of interest is required.
- Whether disclosure in the annual report is required. A score of 0 is assigned if no disclosure on the transaction is required; 1 if disclosure on the terms of the transaction is required but not on Mr. James's conflict of interest; 2 if disclosure on both the terms and Mr. James's conflict of interest is required.
- Whether disclosure by Mr. James to the board of directors or the supervisory board is required. A score of 0 is assigned if no disclosure is required; 1 if a general disclosure of the existence of a conflict of interest is required without any specifics; 2 if full disclosure of all material facts relating to Mr. James's interest in the Buyer-Seller transaction is required.
- Whether it is required that an external body, for example, an external auditor, review the transaction before it takes place. A score of 0 is assigned if no; 1 if yes.

The index ranges from 0 to 10, with higher values indicating greater disclosure. In Poland, for example, the board of directors must approve the transaction and Mr. James is not allowed to vote (a score of 2). Buyer is required to disclose immediately all information affecting the stock price, including the conflict of interest (a score of 2). In its annual report Buyer must also disclose the terms of the transaction and Mr. James's ownership in Buyer and Seller (a score of 2). Before the transaction Mr. James must disclose his conflict of interest to the other directors, but he is not required to provide specific information about it (a score of 1). Poland does not require an external body to review the transaction (a score of 0). Adding these numbers gives Poland a score of 7 on the extent of disclosure index.

Extent of director liability index

The extent of director liability index has 7 components:⁵

 Whether a shareholder plaintiff is able to hold Mr. James liable for the damage the Buyer-Seller transaction causes to the company. A score of O is assigned if Mr. James cannot be held liable or can be held liable only for fraud, bad faith or gross negligence; 1 if Mr. James can be held liable only if he influenced the approval of the transaction or was negligent; 2 if Mr. James can be held liable when

TABLE 21.8 What do the protecting investors indicators measure?

Extent of disclosure index (0–10)

Approval process for related-party transactions

Disclosure requirements in case of related-party transactions

Extent of director liability index (0-10)

Ability of minority shareholders to file a direct or derivative lawsuit

Ability of minority shareholders to hold interested parties and members of the approving body liable for prejudicial related-party transactions

Available legal remedies (damages, disgorgement of profits, fines, imprisonment and rescission of the transaction)

Ease of shareholder suits index (0–10)

Access to internal corporate documents (directly or through a government inspector)

Documents and information available during trial

Strength of investor protection index (0–10)

Simple average of the extent of disclosure, extent of director liability and ease of shareholder suits indices

the transaction is unfair or prejudicial to the other shareholders.

- Whether a shareholder plaintiff is able to hold the approving body (the CEO, members of the board of directors or members of the supervisory board) liable for the damage the transaction causes to the company. A score of 0 is assigned if the approving body cannot be held liable or can be held liable only for fraud, bad faith or gross negligence; 1 if the approving body can be held liable for negligence; 2 if the approving body can be held liable when the transaction is unfair or prejudicial to the other shareholders.
- Whether a court can void the transaction upon a successful claim by a shareholder plaintiff. A score of 0 is assigned if rescission is unavailable or is available only in case of fraud, bad faith or gross negligence; 1 if rescission is available when the transaction is oppressive or prejudicial to the other shareholders; 2 if rescission is available when the transaction is unfair or entails a conflict of interest.
- Whether Mr. James pays damages for the harm caused to the company upon a successful claim by the shareholder plaintiff. A score of 0 is assigned if no; 1 if yes.
- Whether Mr. James repays profits made from the transaction upon a successful claim by the shareholder plaintiff. A score of 0 is assigned if no; 1 if yes.
- Whether both fines and imprisonment can be applied against Mr. James. A score of 0 is assigned if no; 1 if yes.
- Whether shareholder plaintiffs are able to sue directly or derivatively for the damage the transaction causes to the company. A score of 0 is assigned if suits are unavailable or are available only for shareholders holding more than 10% of the company's share capital; 1 if direct or derivative suits are available for shareholders holding 10% or less of share capital.

The index ranges from 0 to 10, with higher values indicating greater liability of directors. Assuming that the prejudicial transaction was duly approved and disclosed, in order to hold Mr. James liable in Panama, for example, a plaintiff must prove that Mr. James influenced the approving

body or acted negligently (a score of 1). To hold the other directors liable, a plaintiff must prove that they acted negligently (a score of 1). The prejudicial transaction cannot be voided (a score of 0). If Mr. James is found liable, he must pay damages (a score of 1) but he is not required to disgorge his profits (a score of 0). Mr. James cannot be fined and imprisoned (a score of 0). Direct or derivative suits are available for shareholders holding 10% or less of share capital (a score of 1). Adding these numbers gives Panama a score of 4 on the extent of director liability index.

Ease of shareholder suits index

The ease of shareholder suits index has 6 components:

- What range of documents is available to the shareholder plaintiff from the defendant and witnesses during trial. A score of 1 is assigned for each of the following types of documents available: information that the defendant has indicated he intends to rely on for his defense; information that directly proves specific facts in the plaintiff's claim; any information relevant to the subject matter of the claim; and any information that may lead to the discovery of relevant information.
- Whether the plaintiff can directly examine the defendant and witnesses during trial. A score of 0 is assigned if no; 1 if yes, with prior approval of the questions by the judge; 2 if yes, without prior approval.
- Whether the plaintiff can obtain categories of relevant documents from the defendant without identifying each document specifically. A score of 0 is assigned if no; 1 if yes.
- Whether shareholders owning 10% or less of the company's share capital can request that a government inspector investigate the Buyer-Seller transaction without filing suit in court. A score of 0 is assigned if no; 1 if yes.
- Whether shareholders owning 10% or less of the company's share capital have the right to inspect the transaction documents before filing suit. A score of 0 is assigned if no; 1 if yes.
- Whether the standard of proof for civil suits is lower than that for a criminal case. A score of 0 is assigned if no; 1 if yes.

The index ranges from 0 to 10, with higher values indicating greater powers of shareholders to challenge the transaction. In Croatia, for example, the plaintiff can access documents that the defendant intends to rely on for his defense (a score of 1). The plaintiff can examine the defendant and witnesses during trial, without prior approval of the questions by the court (a score of 2). The plaintiff must specifically identify the documents being sought (for example, the Buyer-Seller purchase agreement of July 15, 2006) and cannot simply request categories (for example, all documents related to the transaction) (a score of 0). A shareholder holding 5% of Buyer's shares can request that a government inspector review suspected mismanagement by Mr. James and the CEO without filing suit in court (a score of 1). Shareholders cannot inspect the transaction documents before deciding whether to sue (a score of 0). The standard of proof for civil suits is the same as that for a criminal case (a score of 0). Adding these numbers gives Croatia a score of 4 on the ease of shareholder suits index.

Strength of investor protection index

The strength of investor protection index is the average of the extent of disclosure index, the extent of director liability index and the ease of shareholder suits index. The index ranges from 0 to 10, with higher values indicating more investor protection.

The data details on protecting investors can be found for each economy at http://www .doingbusiness.org by selecting the economy in the drop-down list. This methodology was developed by Djankov and others (2008).

PAYING TAXES

Doing Business records the taxes and mandatory contributions that a medium-size company must pay in a given year as well as measures of the administrative burden of paying taxes and contributions (figure 21.13). The project was developed and implemented in cooperation with PwC.⁶ Taxes and contributions measured include the profit or corporate income tax, social contributions and labor taxes paid by the employer, property taxes, property transfer taxes, dividend tax, capital gains tax, financial transactions tax, waste collection taxes, vehicle and road taxes, and any other small taxes or fees.

The ranking on the ease of paying taxes is the simple average of the percentile rankings on its component indicators, with a threshold being applied to one of the component indicators, the total tax rate (figure 21.14). The threshold is defined as the highest total tax rate among the top 15% of economies in the ranking on the total tax rate. It is calculated and adjusted on a yearly basis. This year's threshold is 25.5%. All economies with a total tax rate below this threshold receive the same score as the economy at the threshold. The threshold is not based on any economic theory of an "optimal tax rate" that minimizes distortions or maximizes efficiency in the tax system of an economy overall. Instead, it is mainly empirical in nature, set at the lower end of the distribution of tax rates levied on medium-size enterprises in the manufacturing sector as observed through the paying taxes indicators. This reduces the bias in the indicators toward economies that do not need to levy significant taxes on companies like the Doing Business standardized case study company because they raise public revenue in other ways-for example, through taxes on foreign companies, through taxes on sectors other than manufacturing or from natural resources (all of which are outside the scope of the methodology).

Doing Business measures all taxes and contributions that are government mandated (at any level—federal, state or local) and that apply to the standardized business and have an impact in its financial statements. In doing so, Doing Business goes beyond the traditional definition of a tax. As defined for the purposes of government national accounts, taxes include only compulsory, unrequited payments to general government. Doing Business departs from this definition because it measures imposed charges that affect business accounts, not government accounts. One main difference relates to labor contributions. The Doing Business measure includes government-mandated contributions paid by the employer to a requited private pension fund or workers' insurance fund. The indicator includes, for example, Australia's compulsory superannuation guarantee and workers' compensation insurance. For the purpose of calculating the total tax rate (defined below), only taxes borne are included. For example, value added taxes are generally excluded (provided they are not irrecoverable) because they do not affect the accounting profits of the business-that is, they are not reflected in the income statement. They are, however, included for the purpose of the compliance measures (time and payments), as they add to the burden of complying with the tax system.

Doing Business uses a case scenario to measure the taxes and contributions paid by a standardized business and the complexity of an economy's tax compliance system. This case scenario uses a set of financial statements and assumptions about transactions made over the course of the year. In each economy tax experts from a number of different firms (in many economies these include PwC) compute the taxes and mandatory contributions due in their jurisdiction based on the standardized case study facts. Information is also compiled on the frequency of filing and payments as well as time taken to comply with tax laws in an economy. To make the data comparable across economies, several assumptions about the business and the taxes and contributions are used.

The methodology for the paying taxes indicators has benefited from discussion with members of the International Tax Dialogue and other stakeholders, which led to a refinement of the questions on the time to pay taxes, the collection of additional data on the labor tax wedge for further research and the introduction of a threshold applied to the total tax rate for the purpose of calculating the ranking on the ease of paying taxes.

Assumptions about the business

The business:

- Is a limited liability, taxable company. If there is more than one type of limited liability company in the economy, the limited liability form most common among domestic firms is chosen. The most common form is reported by incorporation lawyers or the statistical office.
- Started operations on January 1, 2011.

FIGURE 21.14 Paying taxes: tax compliance for a local manufacturing company

Rankings are based on 3 indicators

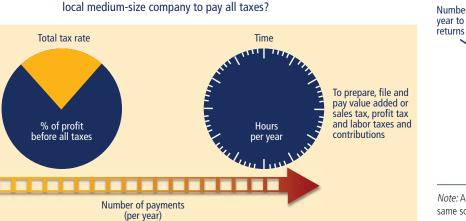


FIGURE 21.13 What are the time, total tax rate and number of payments necessary for a



Note: All economies below the threshold receive the same score in the total tax rate component as the economies at the threshold.

At that time the company purchased all the assets shown in its balance sheet and hired all its workers.

- Operates in the economy's largest business city (see table 21A.1).
- Is 100% domestically owned and has 5 owners, all of whom are natural persons.
- At the end of 2011, has a start-up capital of 102 times income per capita.
- Performs general industrial or commercial activities. Specifically, it produces ceramic flowerpots and sells them at retail. It does not participate in foreign trade (no import or export) and does not handle products subject to a special tax regime, for example, liquor or tobacco.
- At the beginning of 2012, owns 2 plots of land, 1 building, machinery, office equipment, computers and 1 truck and leases 1 truck.
- Does not qualify for investment incentives or any benefits apart from those related to the age or size of the company.
- Has 60 employees—4 managers, 8 assistants and 48 workers. All are nationals, and 1 manager is also an owner. The company pays for additional medical insurance for employees (not mandated by any law) as an additional benefit. In addition, in some economies reimbursable business travel and client entertainment expenses are considered fringe benefits. When applicable, it is assumed that the company pays the fringe benefit tax on this expense or that the benefit becomes taxable income for the employee. The case study assumes no additional salary additions for meals, transportation, education or others. Therefore, even when such benefits are frequent, they are not added to or removed from the taxable gross salaries to arrive at the labor tax or contribution calculation.
- Has a turnover of 1,050 times income per capita.
- Makes a loss in the first year of operation.
- Has a gross margin (pretax) of 20% (that is, sales are 120% of the cost of goods sold).
- Distributes 50% of its net profits as dividends to the owners at the end of the second year.
- Sells one of its plots of land at a profit

at the beginning of the second year.

- Has annual fuel costs for its trucks equal to twice income per capita.
- Is subject to a series of detailed assumptions on expenses and transactions to further standardize the case. All financial statement variables are proportional to 2005 income per capita. For example, the owner who is also a manager spends 10% of income per capita on traveling for the company (20% of this owner's expenses are purely private, 20% are for entertaining customers and 60% for business travel).

Assumptions about the taxes and contributions

- All the taxes and contributions recorded are those paid in the second year of operation (calendar year 2012). A tax or contribution is considered distinct if it has a different name or is collected by a different agency. Taxes and contributions with the same name and agency, but charged at different rates depending on the business, are counted as the same tax or contribution.
- The number of times the company pays taxes and contributions in a year is the number of different taxes or contributions multiplied by the frequency of payment (or withholding) for each tax. The frequency of payment includes advance payments (or withholding) as well as regular payments (or withholding).

Tax payments

The tax payments indicator reflects the total number of taxes and contributions paid, the method of payment, the frequency of payment, the frequency of filing and the number of agencies involved for this standardized case study company during the second year of operation (table 21.9). It includes taxes withheld by the company, such as sales tax, value added tax and employee-borne labor taxes. These taxes are traditionally collected by the company from the consumer or employee on behalf of the tax agencies. Although they do not affect the income statements of the company, they add to the administrative burden of complying with the tax system and so are included in the tax payments measure.

The number of payments takes into account electronic filing. Where full electronic filing and payment is allowed and it is used by the majority of medium-size businesses, the tax is counted as paid once a year even if filings and payments are more frequent. For payments made through third parties, such as tax on interest paid by a financial institution or fuel tax paid by a fuel distributor, only one payment is included even if payments are more frequent.

Where 2 or more taxes or contributions are filed for and paid jointly using the same form, each of these joint payments is counted once. For example, if mandatory health insurance contributions and mandatory pension contributions are filed for and paid together, only one of these contributions would be included in the number of payments.

TABLE 21.9 What do the paying taxes indicators measure?

Tax payments for a manufacturing company in 2012 (number per year adjusted for electronic and joint filing and payment)

Total number of taxes and contributions paid, including consumption taxes (value added tax, sales tax or goods and service tax)

Method and frequency of filing and payment

Time required to comply with 3 major taxes (hours per year)

Collecting information and computing the tax payable

Completing tax return forms, filing with proper agencies

Arranging payment or withholding

Preparing separate mandatory tax accounting books, if required

Total tax rate (% of profit before all taxes)

Profit or corporate income tax

Social contributions and labor taxes paid by the employer

Property and property transfer taxes

Dividend, capital gains and financial transactions taxes

Waste collection, vehicle, road and other taxes

Time

Time is recorded in hours per year. The indicator measures the time taken to prepare, file and pay 3 major types of taxes and contributions: the corporate income tax, value added or sales tax, and labor taxes, including payroll taxes and social contributions. Preparation time includes the time to collect all information necessary to compute the tax payable and to calculate the amount payable. If separate accounting books must be kept for tax purposes—or separate calculations made-the time associated with these processes is included. This extra time is included only if the regular accounting work is not enough to fulfill the tax accounting requirements. Filing time includes the time to complete all necessary tax return forms and file the relevant returns at the tax authority. Payment time considers the hours needed to make the payment online or at the tax authorities. Where taxes and contributions are paid in person, the time includes delays while waiting.

Total tax rate

The total tax rate measures the amount of taxes and mandatory contributions borne by the business in the second year of operation, expressed as a share of commercial profit. *Doing Business 2014* reports the total tax rate for calendar year 2012. The total amount of taxes borne is the sum of all the different taxes and contributions payable after accounting for allowable deductions and exemptions. The taxes withheld (such as personal income tax) or collected by the company and remitted to the tax authorities (such as value added tax, sales tax or goods and

service tax) but not borne by the company are excluded. The taxes included can be divided into 5 categories: profit or corporate income tax, social contributions and labor taxes paid by the employer (in respect of which all mandatory contributions are included, even if paid to a private entity such as a requited pension fund), property taxes, turnover taxes and other taxes (such as municipal fees and vehicle taxes). Fuel taxes are no longer included in the total tax rate because of the difficulty of computing these taxes in a consistent way for all economies covered. The fuel tax amounts are in most cases very small, and measuring these amounts is often complicated because they depend on fuel consumption. Fuel taxes continue to be counted in the number of payments.

The total tax rate is designed to provide a comprehensive measure of the cost of all the taxes a business bears. It differs from the statutory tax rate, which merely provides the factor to be applied to the tax base. In computing the total tax rate, the actual tax payable is divided by commercial profit. Data for Kiribati are provided as an example (table 21.10).

Commercial profit is essentially net profit before all taxes borne. It differs from the conventional profit before tax, reported in financial statements. In computing profit before tax, many of the taxes borne by a firm are deductible. In computing commercial profit, these taxes are not deductible. Commercial profit therefore presents a clear picture of the actual profit of a business before any of the taxes it bears in the course of the fiscal year.

TABLE 21.10 Computing the total tax rate for Kiribati						
Type of tax (tax base)	Statutory rate r (%)	Statutory tax base b (\$A)	Actual tax payable $a=r \times b$ (\$A)	Commercial profit* c (\$A)	Total tax rate <i>t = a/c</i> <i>(%)</i>	
Corporate income tax (taxable income)	20.0–35.0	87,565	25,647	109,801	23.4	
Employer-paid social security contributions (taxable wages)	7.5	123,854	9,289	109,801	8.5	
Total			34,936		31.8	

* Profit before all taxes borne.

Note: Commercial profit is assumed to be 59.4 times income per capita. \$A is Australian dollar. *Source: Doing Business* database.

Commercial profit is computed as sales minus cost of goods sold, minus gross salaries, minus administrative expenses, minus other expenses, minus provisions, plus capital gains (from the property sale) minus interest expense, plus interest income and minus commercial depreciation. To compute the commercial depreciation, a straight-line depreciation method is applied, with the following rates: 0% for the land, 5% for the building, 10% for the machinery, 33% for the computers, 20% for the office equipment, 20% for the truck and 10% for business development expenses. Commercial profit amounts to 59.4 times income per capita.

The methodology for calculating the total tax rate is broadly consistent with the Total Tax Contribution framework developed by PwC and the calculation within this framework for taxes borne. But while the work undertaken by PwC is usually based on data received from the largest companies in the economy, *Doing Business* focuses on a case study for a standardized medium-size company.

The data details on paying taxes can be found for each economy at http://www. doingbusiness.org by selecting the economy in the drop-down list. This methodology was developed by Djankov and others (2010).

TRADING ACROSS BORDERS

Doing Business measures the time and cost (excluding tariffs) associated with exporting and importing a standardized cargo of goods by sea transport. The time and cost necessary to complete every official procedure for exporting and importing the goods are recorded; however, the time and cost for sea transport are not included. All documents needed by the trader to export or import the goods across the border are also recorded. For exporting goods, procedures range from packing the goods into the container at the warehouse to their departure from the port of exit. For importing goods, procedures range from the vessel's arrival at the port of entry to the cargo's delivery at the warehouse. For landlocked economies, these include procedures at the inland border post, since the port is located in the transit economy. Payment is made by letter of credit, and the time, cost and documents required for the issuance or advising of a letter of credit are taken into account (figure 21.15). The ranking on the ease of trading across borders is the simple average of the percentile rankings on its component indicators (figure 21.16).

Local freight forwarders, shipping lines, customs brokers, port officials and banks provide information on required documents and cost as well as the time to complete each procedure. To make the data comparable across economies, several assumptions about the business and the traded goods are used.

Assumptions about the traded goods


The traded product travels in a drycargo, 20-foot,⁷ full container load. It weighs 10 tons and is valued at 20,000. The product:

- Is not hazardous nor does it include military items.
- Does not require refrigeration or any other special environment.
- Does not require any special phytosanitary or environmental safety standards other than accepted international standards.
- Is one of the economy's leading export or import products.

FIGURE 21.16 Trading across borders:

sea transport

exporting and importing by



Assumptions about the business The business:

- Has at least 60 employees.
- Is located in the economy's largest business city (see table 21A.1).
- Is a private, limited liability company.
- Does not operate in an export processing zone or an industrial estate with special export or import privileges.
- Is 100% domestically owned.
- Exports more than 10% of its sales.

Documents

All documents required per shipment to export and import the goods are recorded (table 21.11). It is assumed that a new contract is drafted per shipment and that the contract has already been agreed upon and executed by both parties. Documents required for clearance by relevant agencies-including government ministries, customs, port authorities and other control agencies-are taken into account. For landlocked economies, documents reguired by authorities in the transit economy are also included. Since payment is by letter of credit, all documents required by banks for the issuance or securing of a letter of credit are also taken into account. Documents that are requested at the time of clearance but that are valid for a year or longer and do not require renewal per shipment (for example, an annual tax clearance certificate) are not included. Documents that are required purely for purposes of preferential treatment are no longer included—for example, a certificate

of origin if the use is only to qualify for a preferential tariff rate under trade agreements. It is assumed that the exporter will

TABLE 21.11 What do the trading across borders indicators measure?

Documents required to export and import (number)

Bank documents

Customs clearance documents

Port and terminal handling documents

Transport documents

Time required to export and import (days)

Obtaining, filling out and submitting all the documents

Inland transport and handling

Customs clearance and inspections

Port and terminal handling

Does not include sea transport time

Cost required to export and import (US\$ per container)

All documentation

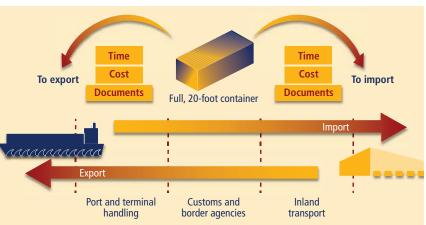
Inland transport and handling

Customs clearance and inspections

Port and terminal handling

Official costs only, no bribes





always obtain a certificate of origin for its trade partner, however, and the time and cost associated with obtaining it are included in the time and cost to export.

Time

The time for exporting and importing is recorded in calendar days. The time calculation for a procedure starts from the moment it is initiated and runs until it is completed. If a procedure can be accelerated for an additional cost and is available to all trading companies, the fastest legal procedure is chosen. Fasttrack procedures applying only to firms located in an export processing zone, or only to certain accredited firms under authorized economic operator programs, are not taken into account because they are not available to all trading companies. Sea transport time is not included. It is assumed that neither the exporter nor the importer wastes time and that each commits to completing each remaining procedure without delay. Procedures that can be completed in parallel are measured as simultaneous. But it is assumed that document preparation, inland transport, customs and other clearance, and port and terminal handling require a minimum time of 1 day each and cannot take place simultaneously. The waiting time between procedures-for example, during unloading of the cargo-is included in the measure.

Cost

Cost measures the fees levied on a 20foot container in U.S. dollars. All the fees associated with completing the procedures to export or import the goods are taken into account. These include costs for documents, administrative fees for customs clearance and inspections, customs broker fees, port-related charges and inland transport costs. The cost does not include customs tariffs and duties or costs related to sea transport. Only official costs are recorded.

The data details on trading across borders can be found for each economy at http:// www.doingbusiness.org by selecting the economy in the drop-down list. This methodology was developed by Djankov, Freund and Pham (2010) and is adopted here with minor changes.

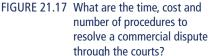
ENFORCING CONTRACTS

Indicators on enforcing contracts measure the efficiency of the judicial system in resolving a commercial dispute. The data are built by following the step-bystep evolution of a commercial sale dispute before local courts. The data are collected through study of the codes of civil procedure and other court regulations as well as questionnaires completed by local litigation lawyers and by judges (figure 21.17). The ranking on the ease of enforcing contracts is the simple average of the percentile rankings on its component indicators (figure 21.18).

The name of the relevant court in each economy—the court in the largest business city with jurisdiction over commercial cases worth 200% of income per capita—is published at http://www.doingbusiness.org/data/exploretopics/enforcing-contracts.

Assumptions about the case

- The value of the claim equals 200% of the economy's income per capita.
- The dispute concerns a lawful transaction between 2 businesses (Seller and Buyer), located in the economy's largest business city (see table 21A.1). Seller sells goods worth 200% of the economy's income per capita to Buyer. After Seller delivers the goods to Buyer, Buyer refuses to pay for the goods on the grounds that the delivered goods were not of adequate quality.
- Seller (the plaintiff) sues Buyer (the defendant) to recover the amount under the sales agreement (that is, 200% of the economy's income per capita). Buyer opposes Seller's claim, saying that the quality of the goods is not adequate. The claim is disputed on the merits. The court cannot decide the case on the basis of documentary evidence or legal title alone.
- A court in the economy's largest business city with jurisdiction over commercial cases worth 200% of income per capita decides the dispute.
- Seller attaches Buyer's movable assets (for example, office equipment and vehicles) before obtaining a judgment because Seller fears that Buyer may become insolvent.





- An expert opinion is given on the quality of the delivered goods. If it is standard practice in the economy for each party to call its own expert witness, the parties each call one expert witness. If it is standard practice for the judge to appoint an independent expert, the judge does so. In this case the judge does not allow opposing expert testimony.
- The judgment is 100% in favor of Seller: the judge decides that the goods are of adequate quality and that Buyer must pay the agreed price.
- Buyer does not appeal the judgment. Seller decides to start enforcing the

FIGURE 21.18 Enforcing contracts: resolving a commercial dispute through the courts *Rankings are based on 3 indicators*

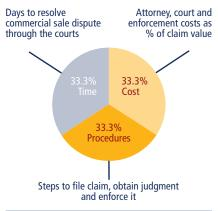


TABLE 21.12 What do the enforcing contracts indicators measure?

Procedures to enforce a contract through the courts (number)

Steps to file and serve the case

Steps for trial and judgment

Steps to enforce the judgment

Time required to complete procedures (calendar days)

Time to file and serve the case

Time for trial and obtaining judgment

Time to enforce the judgment

Cost required to complete procedures (% of claim)

Average attorney fees

Court costs

Enforcement costs

judgment as soon as the time allocated by law for appeal expires.

 Seller takes all required steps for prompt enforcement of the judgment. The money is successfully collected through a public sale of Buyer's movable assets (for example, office equipment and vehicles).

Procedures

The list of procedural steps compiled for each economy traces the chronology of a commercial dispute before the relevant court. A procedure is defined as any interaction, required by law or commonly used in practice, between the parties or between them and the judge or court officer. Other procedural steps, internal to the court or between the parties and their counsel, may be counted as well. Procedural steps include steps to file and serve the case, steps to assign the case to a judge, steps for trial and judgment and steps necessary to enforce the judgment (table 21.12).

To indicate overall efficiency, 1 procedure is subtracted from the total number for economies that have specialized commercial courts, and 1 procedure for economies that allow electronic filing of the initial complaint in court cases. Some procedural steps that are part of others

are not counted in the total number of procedures.

Time

Time is recorded in calendar days, counted from the moment the plaintiff decides to file the lawsuit in court until payment. This includes both the days when actions take place and the waiting periods between. The average duration of different stages of dispute resolution is recorded: the completion of service of process (time to file and serve the case), the issuance of judgment (time for the trial and obtaining the judgment) and the moment of payment (time for enforcement of the judgment).

Cost

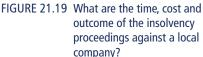
Cost is recorded as a percentage of the claim, assumed to be equivalent to 200% of income per capita. No bribes are recorded. Three types of costs are recorded: court costs, enforcement costs and average attorney fees.

Court costs include all court costs that Seller (plaintiff) must advance to the court, regardless of the final cost to Seller. Enforcement costs are all costs that Seller (plaintiff) must advance to enforce the judgment through a public sale of Buyer's movable assets, regardless of the final cost to Seller. Average attorney fees are the fees that Seller (plaintiff) must advance to a local attorney to represent Seller in the standardized case.

The data details on enforcing contracts can be found for each economy at http://www .doingbusiness.org by selecting the economy in the drop-down list. This methodology was developed by Djankov and others (2003) and is adopted here with minor changes.

RESOLVING INSOLVENCY

Doing Business studies the time, cost and outcome of insolvency proceedings involving domestic entities. The data are derived from questionnaire responses by local insolvency practitioners and verified through a study of laws and regulations as well as public information on bankruptcy systems (figure 21.19). The ranking on the





ease of resolving insolvency is based on the recovery rate (figure 21.20).

To make the data comparable across economies, several assumptions about the business and the case are used.

Assumptions about the business The business:

- Is a limited liability company.
- Operates in the economy's largest business city (see table 21A.1).

FIGURE 21.20 Resolving insolvency: time, cost and outcome of the insolvency proceedings against a local company Rankings are based on

1 indicator

Recovery rate is a function of time, cost and other factors such as lending rate and the likelihood of the company continuing to operate



Note: Time and cost do not count separately for the rankings.

- Is 100% domestically owned, with the founder, who is also the chairman of the supervisory board, owning 51% (no other shareholder holds more than 5% of shares).
- Has downtown real estate, where it runs a hotel, as its major asset.
- Has a professional general manager.
- Has 201 employees and 50 suppliers, each of which is owed money for the last delivery.
- Has a 10-year loan agreement with a domestic bank secured by a mortgage over the hotel's real estate property. A universal business charge (for example, a floating charge) is also assumed in economies where such collateral is recognized. If the laws of the economy do not specifically provide for a universal business charge but contracts commonly use some other provision to that effect, this provision is specified in the loan agreement.
- Has observed the payment schedule and all other conditions of the loan up to now.
- The business's market value, operating as a going concern, is 100 times income per capita or \$200,000, whichever is greater. The market value of the company's assets, if sold piecemeal, is 70% of the business's market value.

Assumptions about the case

The business is experiencing liquidity problems. The company's loss in 2012 reduced its net worth to a negative figure. It is January 1, 2013. There is no cash to pay the bank interest or principal in full, due the next day, January 2. The business will therefore default on its loan. Management believes that losses will be incurred in 2013 and 2014 as well.

The amount outstanding under the loan agreement is exactly equal to the market value of the hotel business and represents 74% of the company's total debt. The other 26% of its debt is held by unsecured creditors (suppliers, employees, tax authorities).

The company has too many creditors to negotiate an informal out-of-court workout. The following options are available: a judicial procedure aimed at the rehabilitation or reorganization of the company to permit its continued operation; a judicial procedure aimed at the liquidation or winding-up of the company; or a debt enforcement or foreclosure procedure against the company, enforced either in court (or through another government authority) or out of court (for example, by appointing a receiver).

Assumptions about the parties

The bank wants to recover as much as possible of its loan, as quickly and cheaply as possible. The unsecured creditors will do everything permitted under the applicable laws to avoid a piecemeal sale of the assets. The majority shareholder wants to keep the company operating and under its control. Management wants to keep the company operating and preserve its employees' jobs. All the parties are local entities or citizens; no foreign parties are involved.

Time

Time for creditors to recover their credit is recorded in calendar years (table 21.13). The period of time measured by *Doing Business* is from the company's default until the payment of some or all of the money owed to the bank. Potential delay tactics by the parties, such as the filing of dilatory appeals or requests for extension, are taken into consideration.

Cost

The cost of the proceedings is recorded as a percentage of the value of the debtor's estate. The cost is calculated on the basis of questionnaire responses and includes court fees and government levies; fees of insolvency administrators, auctioneers, assessors and lawyers; and all other fees and costs.

Outcome

Recovery by creditors depends on whether the hotel business emerges from the proceedings as a going concern or the company's assets are sold piecemeal. If the business keeps operating, no value is lost and the bank can satisfy its claim in full, or recover 100 cents on the dollar. If the assets are sold piecemeal, the maximum amount that can be recovered will not exceed 70% of the bank's claim, which translates into 70 cents on the dollar.

Recovery rate

The recovery rate is recorded as cents on the dollar recouped by creditors through reorganization, liquidation or debt enforcement (foreclosure) proceedings. The calculation takes into account the outcome: whether the business emerges from the proceedings as a going concern or the assets are sold piecemeal. Then the costs of the proceedings are deducted (1 cent for each percentage point of the value of the debtor's estate). Finally, the value lost as a result of the time the money remains tied up in insolvency proceedings is taken into account, including the loss of value due to depreciation of the hotel furniture. Consistent with international accounting practice, the annual depreciation rate for furniture is taken to be 20%. The furniture is assumed to account for a quarter of the total value of assets. The recovery rate is the present value of the

TABLE 21.13 What do the resolving insolvency indicators measure?

Time required to recover debt (years)

Measured in calendar years

Appeals and requests for extension are included

Cost required to recover debt (% of debtor's estate)

Measured as percentage of estate value

Court fees

Fees of insolvency administrators

Lawyers' fees

- Assessors' and auctioneers' fees
- Other related fees

Outcome

Whether business continues operating as a going concern or business assets are sold piecemeal

Recovery rate for creditors (cents on the dollar)

Measures the cents on the dollar recovered by creditors

Present value of debt recovered

Official costs of the insolvency proceedings are deducted

Depreciation of furniture is taken into account

Outcome for the business (survival or not) affects the maximum value that can be recovered

remaining proceeds, based on end-2012 lending rates from the International Monetary Fund's International Financial Statistics, supplemented with data from central banks and the Economist Intelligence Unit.

No practice

If an economy had zero cases a year over the past 5 years involving a judicial reorganization, judicial liquidation or debt enforcement procedure (foreclosure), the economy receives a "no practice" ranking. This means that creditors are unlikely to recover their money through a formal legal process (in or out of court). The recovery rate for "no practice" economies is zero.

This methodology was developed by Djankov and others (2008) and is adopted here with minor changes.

employing-workers. This year Doing Business continued research collecting addi-

EMPLOYING WORKERS

Doing Business measures flexibility in the regulation of employment, specifically as it affects the hiring and redundancy of workers and the rigidity of working hours (figure 21.21). Over the period from 2007 to 2011 improvements were made to align the methodology for the employing workers indicators with the letter and spirit of the ILO conventions. Only 4 of the 188 ILO conventions cover areas measured by Doing Business: employee termination, weekend work, holiday with pay and night work. The Doing Business methodology is fully consistent with these 4 conventions. The ILO conventions covering areas related to the employing workers indicators do not include the ILO core labor standards-8 conventions covering the right to collective bargaining, the elimination of forced labor, the abolition of child labor and equitable treatment in employment practices.

Between 2009 and 2011 the World Bank Group worked with a consultative groupincluding labor lawyers, employer and employee representatives, and experts from the ILO, the OECD, civil society and the private sector-to review the employing workers methodology and explore future areas of research.⁸ A full report with the conclusions of the consultative group, along with the employing workers methodology it proposed, is available at http:// www.doingbusiness.org/methodology/

Doing Business 2014 presents the data on the employing workers indicators in an annex. The report does not present rankings of economies on the employing workers indicators or include the topic in the aggregate ranking on the ease of doing business. Detailed data collected on labor regulations are available on the Doing Business website (http://www .doingbusiness.org). The data on employing workers are based on a detailed questionnaire on employment regulations that is completed by local lawyers and public officials. Employment laws and regulations as well as secondary sources are reviewed to ensure accuracy. To make the data comparable across economies, several assumptions about the worker and the business are used.

tional data on regulations covering work-

ers' probationary period.

Assumptions about the worker The worker:

- Earns a salary plus benefits equal to the economy's average wage during the entire period of his employment.
- Has a pay period that is the most common for workers in the economy.
- Is a lawful citizen who belongs to the same race and religion as the majority of the economy's population.
- Resides in the economy's largest business city (see table 21A.1).
- Is not a member of a labor union, unless membership is mandatory.

Assumptions about the business The business:

- Is a limited liability company.
- · Operates in the economy's largest business city.
- Is 100% domestically owned.
- · Operates in the manufacturing sector.
- Has 60 employees.
- Is subject to collective bargaining agreements in economies where such agreements cover more than half the manufacturing sector and apply even to firms not party to them.
- Abides by every law and regulation but does not grant workers more benefits than mandated by law, regulation or (if applicable) collective bargaining agreement.

Rigidity of employment

Rigidity of employment covers 3 areas: difficulty of hiring, rigidity of hours and difficulty of redundancy (table 21.14).

Difficulty of hiring covers (i) whether fixed-term contracts are prohibited for permanent tasks; (ii) the maximum cumulative duration of fixed-term contracts; and (iii) the ratio of the minimum wage for a trainee or first-time employee to the average value added per worker.9

Rigidity of hours covers 5 areas: (i) whether there are restrictions on night work; (ii) whether there are restrictions on weekly holiday work; (iii) whether the

FIGURE 21.21 How flexible are hiring, work scheduling and redundancy rules?

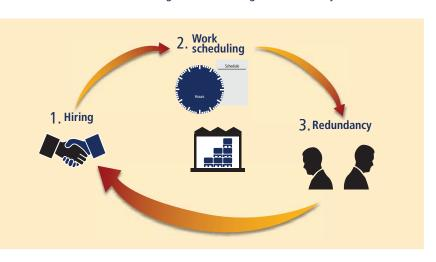


TABLE 21.14 What do the employing workers indicators measure?

Rigidity of employment

Difficulty of hiring

Fixed-term contracts prohibited for permanent tasks?

Maximum duration of fixed-term contracts

Ratio of minimum wage for trainee or first-time employee to value added per worker

Rigidity of hours

Restrictions on night work and weekend work?

Allowed maximum length of the workweek in days and hours, including overtime Fifty-hour workweeks permitted for 2 months due to an increase in production?

Paid annual vacation days

Difficulty of redundancy

Redundancy allowed as grounds for termination?

Notification required for termination of a redundant worker or group of workers? Approval required for termination of a redundant worker or group of workers?

Employer obligated to reassign or retrain and to follow priority rules for redundancy and reemployment?

Redundancy cost (weeks of salary)

Notice requirements, severance payments and penalties due when terminating a redundant worker, expressed in weeks of salary

workweek can consist of 5.5 days or is more than 6 days; (iv) whether the workweek can extend to 50 hours or more (including overtime) for 2 months a year to respond to a seasonal increase in production; and (v) whether the average paid annual leave for a worker with 1 year of tenure, a worker with 5 years and a worker with 10 years is more than 26 working days or fewer than 15 working days.

Difficulty of redundancy looks at 8 questions: (i) whether redundancy is disallowed as a basis for terminating workers; (ii) whether the employer needs to notify a third party (such as a government agency) to terminate 1 redundant worker; (iii) whether the employer needs to notify a third party to terminate a group of 9 redundant workers; (iv) whether the employer needs approval from a third party to terminate 1 redundant worker; (v) whether the employer needs approval from a third party to terminate a group of 9 redundant workers; (vi) whether the law requires the employer to reassign or retrain a worker before making the worker redundant; (vii) whether priority rules apply for redundancies; and (viii) whether priority rules apply for reemployment.

Redundancy cost

Redundancy cost measures the cost of advance notice requirements, severance payments and penalties due when terminating a redundant worker, expressed in weeks of salary. The average value of notice requirements and severance payments applicable to a worker with 1 year of tenure, a worker with 5 years and a worker with 10 years is considered. One month is recorded as 4 and 1/3 weeks.

The data details on employing workers can be found for each economy at http://www. doingbusiness.org. The Doing Business website provides historical data sets to allow comparison of data across years. The employing workers methodology was developed by Botero and others (2004). Doing Business 2014 does not present rankings of economies on the employing workers indicators.

NOTES

1. The data for paying taxes refer to January– December 2012.

- 2. For getting electricity the rule that each procedure must take a minimum of 1 day still applies because in practice there are no cases in which procedures can be fully completed online in less than a day. For example, even though in some cases it is possible to apply for an electricity connection online, additional requirements mean that the process cannot be completed in less than 1 day.
- 3. This correction rate reflects changes that exceed 5% up or down.
- 4. This question is usually regulated by stock exchange or securities laws. Points are awarded

only to economies with more than 10 listed firms in their most important stock exchange.

- 5. When evaluating the regime of liability for company directors for a prejudicial related-party transaction, *Doing Business* assumes that the transaction was duly disclosed and approved. *Doing Business* does not measure director liability in the event of fraud.
- 6. PwC refers to the network of member firms of PricewaterhouseCoopers International Limited (PwCIL), or, as the context requires, individual member firms of the PwC network. Each member firm is a separate legal entity and does not act as agent of PwCIL or any other member firm. PwCIL does not provide any services to clients. PwCIL is not responsible or liable for the acts or omissions of any of its member firms nor can it control the exercise of their professional judgment or bind them in any way. No member firm is responsible or liable for the acts or omissions of any other member firm nor can it control the exercise of another member firm's professional judgment or bind another member firm or PwCIL in anv wav.
- While different types of containers are used 7. around the world, the 2 most important are 20-foot and 40-foot containers. Use of 40foot containers is growing, but this year's research confirms that 20-foot containers are still common in the majority of economies. According to respondents questioned in each of the 189 economies covered by Doing Business, 20-foot and 40-foot containers are equally common in 49% of the economies, 20-foot containers are more common in 29%, and 40-foot containers are mostly relied on in only 10%. For the remaining 12% of economies no data on the use of the 2 types of containers were available. The trading across borders indicators will continue to be based on 20-foot containers because this size remains the most relevant for international trade across the globe.
- For the terms of reference and composition of the consultative group, see World Bank, "Doing Business Employing Workers Indicator Consultative Group," http://www.doingbusiness.org.
- The average value added per worker is the ratio of an economy's GNI per capita to the working-age population as a percentage of the total population.

TABLE 21A.1 Largest business city in each economy covered by the *Doing Business* report

Economy	City	Economy	City	Economy	City
Afghanistan	Kabul	Greece	Athens	Pakistan	Karachi
Albania	Tirana	Grenada	St. George's	Palau	Koror
Igeria	Algiers	Guatemala	Guatemala City	Panama	Panama City
5					,
Angola	Luanda	Guinea	Conakry	Papua New Guinea	Port Moresby
Antigua and Barbuda	St. John's	Guinea-Bissau	Bissau	Paraguay	Asunción
Argentina	Buenos Aires	Guyana	Georgetown	Peru	Lima
Armenia	Yerevan	Haiti	Port-au-Prince	Philippines	Quezon City
Australia	Sydney	Honduras	Tegucigalpa	Poland	Warsaw
Austria	Vienna	Hong Kong SAR, China	Hong Kong SAR, China	Portugal	Lisbon
	Baku			5	
Azerbaijan		Hungary	Budapest	Puerto Rico (U.S.)	San Juan
Bahamas, The	Nassau	Iceland	Reykjavik	Qatar	Doha
lahrain	Manama	India	Mumbai	Romania	Bucharest
angladesh	Dhaka	Indonesia	Jakarta	Russian Federation	Moscow
arbados	Bridgetown	Iran, Islamic Rep.	Tehran	Rwanda	Kigali
elarus	Minsk		Baghdad	Samoa	-
		Iraq			Apia
elgium	Brussels	Ireland	Dublin	San Marino	San Marino
elize	Belize City	Israel	Tel Aviv	São Tomé and Príncipe	São Tomé
enin	Cotonou	Italy	Rome	Saudi Arabia	Riyadh
hutan	Thimphu	Jamaica	Kingston	Senegal	Dakar
Bolivia	La Paz	Japan	Tokyo	Serbia	Belgrade
		Jordan	-		-
	Sarajevo		Amman	Seychelles	Victoria
otswana	Gaborone	Kazakhstan	Almaty	Sierra Leone	Freetown
Irazil	São Paulo	Kenya	Nairobi	Singapore	Singapore
Brunei Darussalam	Bandar Seri Begawan	Kiribati	Tarawa	Slovak Republic	Bratislava
Bulgaria	Sofia	Korea, Rep.	Seoul	Slovenia	Ljubljana
Burkina Faso	Ouagadougou	Kosovo	Pristina	Solomon Islands	Honiara
Burundi	Bujumbura	Kuwait	Kuwait City	South Africa	Johannesburg
Cambodia	Phnom Penh	Kyrgyz Republic	Bishkek	South Sudan	Juba
Cameroon	Douala	Lao PDR	Vientiane	Spain	Madrid
Canada	Toronto	Latvia	Riga	Sri Lanka	Colombo
Cape Verde	Praia	Lebanon	Beirut	St. Kitts and Nevis	Basseterre
Central African Republic	Bangui	Lesotho	Maseru	St. Lucia	Castries
Thad	N'Djamena	Liberia	Monrovia	St. Vincent and the	Kingstown
Chile	Santiago	Libya	Tripoli	Grenadines Sudan	Khartoum
	5				
China	Shanghai	Lithuania	Vilnius	Suriname	Paramaribo
Colombia	Bogotá	Luxembourg	Luxembourg	Swaziland	Mbabane
Comoros	Moroni	Macedonia, FYR	Skopje	Sweden	Stockholm
Congo, Dem. Rep.	Kinshasa	Madagascar	Antananarivo	Switzerland	Zurich
	Brazzaville	Malawi			
Congo, Rep.			Blantyre	Syrian Arab Republic	Damascus
Costa Rica	San José	Malaysia	Kuala Lumpur	Taiwan, China	Taipei
ôte d'Ivoire	Abidjan	Maldives	Malé	Tajikistan	Dushanbe
Iroatia	Zagreb	Mali	Bamako	Tanzania	Dar es Salaam
yprus	Nicosia	Malta	Valletta	Thailand	Bangkok
zech Republic	Prague	Marshall Islands	Majuro	Timor-Leste	Dili
			Nouakchott		
enmark	Copenhagen	Mauritania		Togo	Lomé
)jibouti	Djibouti Ville	Mauritius	Port Louis	Tonga	Nuku'alofa
ominica	Roseau	Mexico	Mexico City	Trinidad and Tobago	Port of Spain
ominican Republic	Santo Domingo	Micronesia, Fed. Sts.	Island of Pohnpei	Tunisia	Tunis
cuador	Quito	Moldova	Chişinău	Turkey	Istanbul
gypt, Arab Rep.	Cairo	Mongolia	Ulaanbaatar	Uganda	Kampala
		0			
l Salvador	San Salvador	Montenegro	Podgorica	Ukraine	Kiev
quatorial Guinea	Malabo	Morocco	Casablanca	United Arab Emirates	Dubai
ritrea	Asmara	Mozambique	Maputo	United Kingdom	London
stonia	Tallinn	Myanmar	Yangon	United States	New York City
thiopia	Addis Ababa	Namibia	Windhoek	Uruguay	Montevideo
iji	Suva	Nepal	Kathmandu	Uzbekistan	Tashkent
inland	Helsinki	Netherlands	Amsterdam	Vanuatu	Port-Vila
rance	Paris	New Zealand	Auckland	Venezuela, RB	Caracas
Gabon	Libreville	Nicaragua	Managua	Vietnam	Ho Chi Minh City
		5	5	West Bank and Gaza	Ramallah
Gambia, The	Banjul	Niger	Niamey		
Georgia	Tbilisi	Nigeria	Lagos	Yemen, Rep.	Sana'a
	Berlin	Norway	Oslo	Zambia	Lusaka
Germany	Denin	NOIWay	0510	Zumbiu	Lujuku

Ease of doing business and distance to frontier

This year's report presents results for 2 aggregate measures: the aggregate ranking on the ease of doing business and the distance to frontier measure. The ease of doing business ranking compares economies with one another, while the distance to frontier measure benchmarks economies to the frontier in regulatory practice, measuring the absolute distance to the best performance on each indicator. Both measures can be used for comparisons over time. When compared across years, the distance to frontier measure shows how much the regulatory environment for local entrepreneurs in each economy has changed over time in absolute terms, while the ease of doing business ranking can show only relative change.

EASE OF DOING BUSINESS

The ease of doing business index ranks economies from 1 to 189. For each economy the ranking is calculated as the simple average of the percentile rankings on each of the 10 topics included in the index in *Doing Business 2014:* starting a business, dealing with construction permits, getting electricity, registering property, getting credit, protecting investors, paying taxes, trading across borders, enforcing contracts and resolving insolvency. The employing workers indicators are not included in this year's aggregate ease of doing business ranking.

Construction of the ease of doing business index

Here is one example of how the ease of doing business index is constructed. In Denmark it takes 4 procedures, 5.5 days and 0.2% of annual income per capita in fees to open a business. The minimum capital requirement is 24% of annual income per capita. On these 4 indicators Denmark ranks in the 12th, 11th, 1st and 79th percentiles. So on average Denmark ranks in the 25th percentile on the ease of starting a business. It ranks in the 21st percentile on getting credit, 19th percentile on paying taxes, 27th percentile on enforcing contracts, 5th percentile on resolving insolvency and so on. Higher rankings indicate simpler regulation and stronger protection of property rights. The simple average of Denmark's percentile rankings on all topics is 17th. When all economies are ordered by their average percentile rankings, Denmark stands at 5 in the aggregate ranking on the ease of doing business.

More complex aggregation methods —such as principal components and unobserved components—yield a ranking nearly identical to the simple average used by *Doing Business.*¹ Thus *Doing Business* uses the simplest method: weighting all topics equally and, within each topic, giving equal weight to each of the topic components.

If an economy has no laws or regulations covering a specific area—for example, insolvency—it receives a "no practice" mark. Similarly, an economy receives a "no practice" or "not possible" mark if regulation exists but is never used in practice or if a competing regulation prohibits such practice. Either way, a "no practice" mark puts the economy at the bottom of the ranking on the relevant indicator.

The ease of doing business index is limited in scope. It does not account for an economy's proximity to large markets, the quality of its infrastructure services (other than services related to trading across borders



and getting electricity), the strength of its financial system, the security of property from theft and looting, macroeconomic conditions or the strength of underlying institutions.

Variability of economies' rankings across topics

Each indicator set measures a different aspect of the business regulatory environment. The rankings of an economy can vary, sometimes significantly, across indicator sets. The average correlation coefficient between the 10 indicator sets included in the aggregate ranking is 0.38, and the coefficients between 2 sets of indicators range from 0.18 (between getting credit and getting electricity) to 0.58 (between trading across borders and resolving insolvency and between trading across borders and getting electricity). These correlations suggest that economies rarely score universally well or universally badly on the indicators (table 22.1).

Consider the example of Canada. It stands at 19 in the aggregate ranking on the ease of doing business. Its ranking is 2 on starting a business, 4 on protecting investors, and 8 on paying taxes. But its ranking is only 58 on enforcing contracts, 116 on dealing with construction permits and 145 on getting electricity.

Figure 1.3 in the overview illustrates the degree of variability in each economy's performance across the different areas of business regulation covered by Doing Business. The figure draws attention to economies with a particularly uneven performance by showing the distance between the average of the highest 3 topic rankings and the average of the lowest 3 for each of 189 economies across the 10 topics included in this year's aggregate ranking. While a relatively small distance between these 2 averages suggests a broadly consistent approach across the areas of business regulation measured by Doing Business, a relatively large distance suggests a more uneven approach, with greater room for improvement in some areas than in others.

Variation in performance across the indicator sets is not at all unusual. It reflects differences in the degree of priority that government authorities give to particular areas of business regulation reform and the ability of different government agencies to deliver tangible results in their area of responsibility.

DISTANCE TO FRONTIER MEASURE

A drawback of the ease of doing business ranking is that it can measure the regulatory performance of economies only relative to the performance of others. It does not provide information on how the absolute quality of the regulatory environment is improving over time. Nor does it provide information on how large the gaps are between economies at a single point in time.

The distance to frontier measure is designed to address both shortcomings, complementing the ease of doing business ranking. This measure illustrates the distance of an economy to the "frontier," and the change in the measure over time shows the extent to which the economy has closed this gap. The frontier is a score derived from the most efficient practice or highest score achieved on each of the component indicators in 10 Doing Business indicator sets (excluding the employing workers indicators) by any economy. In starting a business, for example, Canada and New Zealand have achieved the highest performance on the number of procedures required (1) and on the time (0.5 days), Denmark and Slovenia on the cost (0% of income per capita) and Chile, Zambia and 99 other economies on the paid-in minimum capital requirement (0% of income per capita) (table 22.2).

Calculating the distance to frontier for each economy involves 2 main steps.

TABLE 22.1 Contractions between economy rankings on <i>Doing Business</i> topics									
	Dealing with construction permits	Registering property	Getting credit	Protecting investors	Paying taxes	Trading across borders	Enforcing contracts	Resolving insolvency	Getting electricity
Starting a business	0.33	0.35	0.47	0.57	0.41	0.40	0.42	0.46	0.25
Dealing with construction permits		0.24	0.26	0.24	0.39	0.45	0.22	0.33	0.45
Registering property			0.41	0.34	0.38	0.28	0.50	0.39	0.25
Getting credit				0.49	0.27	0.39	0.39	0.52	0.18
Protecting investors					0.39	0.38	0.30	0.45	0.23
Paying taxes						0.51	0.35	0.44	0.47
Trading across borders							0.39	0.58	0.58
Enforcing contracts								0.49	0.28
Resolving insolvency									0.37

TABLE 22.1 Correlations between economy rankings on *Doing Business* topics

Source: Doing Business database.

First, individual indicator scores are normalized to a common unit: except for the total tax rate, each of the 31 component indicators y is rescaled to (max - y)/(max - min), with the minimum value (min) representing the frontier-the highest performance on that indicator across all economies since 2003 or the first year the indicator was collected.² For the total tax rate, consistent with the calculation of the rankings, the frontier is defined as the total tax rate at the 15th percentile of the overall distribution of total tax rates for all years. Second, for each economy the scores obtained for individual indicators are aggregated through simple averaging into one distance to frontier score, first for each topic and then across all topics. An economy's distance to frontier is indicated on a scale from 0 to 100, where O represents the lowest performance and 100 the frontier.

The maximum (max) and minimum (min) observed values are computed for all economies included in the Doing Business sample since 2003 and for all years (from 2003 to 2013). To mitigate the effects of extreme outliers in the distributions of the rescaled data (very few economies need 694 days to complete the procedures to start a business, but many need 9 days), the maximum (max) is defined as the 95th percentile of the pooled data for all economies and all years for each indicator. The exceptions are the getting credit, protecting investors and resolving insolvency indicators, whose construction precludes outliers. In addition, the cost to export and cost to import for each year are divided by the GDP deflator, so as to take the general price level into account when benchmarking these absolute-cost indicators across economies with different inflation trends. The base year for the deflator is 2013 for all economies.

The difference between an economy's distance to frontier score in any previous year and its score in 2013 illustrates the extent to which the economy has closed the gap to the frontier over time. And in any given year the score measures how far an economy is from the highest performance at that time.

Take Colombia, which has a score of 70.5 on the distance to frontier measure

TABLE 22.2 Who sets the frontier in regulatory practice?						
Topic and indicator	Who sets the frontier	Best performance (frontier)	Worst performance (95th percentile) ^a			
Starting a business						
Procedures (number)	Canada; New Zealand	1	15			
Time (days)	New Zealand	0.5	115			
Cost (% of income per capita)	Slovenia; Denmark	0	208			
Minimum capital (% of income per capita)	Chile; Zambia ^{b}	0	507			
Dealing with construction perm	its					
Procedures (number)	Hong Kong SAR, China	6	28			
Time (days)	Singapore	26	395			
Cost (% of income per capita)	Azerbaijan	0.2	2,560			
Getting electricity						
Procedures (number)	Sweden; Switzerland ^{c}	3	8			
Time (days)	Germany	17	257			
Cost (% of income per capita)	Japan	0	9,057			
Registering property						
Procedures (number)	Georgia; Norway; Portugal; Sweden	1	10			
Time (days)	New Zealand; Portugal	1	245			
Cost (% of property value)	Saudi Arabia	0	17			
Getting credit						
Strength of legal rights index (0–10)	Australia; New Zealand ^d	10	0			
Depth of credit information index (0–6)	Peru; Poland ^e	6	0			
Protecting investors						
Extent of disclosure index (0–10)	China; Indonesia ^f	10	0			
Extent of director liability index (0–10)	Cambodia	10	0			
Ease of shareholder suits index (0–10)	Hong Kong SAR, China; Kenya; New Zealand	10	0			
Paying taxes						
Payments (number per year)	Hong Kong SAR, China; Saudi Arabia	3	64			
Time (hours per year)	Maldives	0	696			
Total tax rate (% of commercial profit)	Canada	26.2 ^g	85			
Trading across borders						
Documents to export (number)	France; Ireland	2	10			
Time to export (days)	Estonia; United States ^h	6	57			

(continued on next page)

for 2014. This score indicates that the economy is 29.5 percentage points away from the frontier constructed from the best performances across all economies and all years. Colombia was further from the frontier in 2009, with a score of 66.2. The difference between the scores shows an improvement over time.

The distance to frontier measure can also be used for comparisons across economies in the same year, complementing the ease of doing business ranking. For example, Colombia stands at 43 this year in the ease of doing business ranking, while Peru, which is 29.3 percentage points from the frontier, stands at 42.

Economies that improved the most across 3 or more *Doing Business* topics in 2012/13

Doing Business 2014 uses a simple method to calculate which economies improved the most in the ease of doing business. First, it selects the economies that in 2012/13 implemented regulatory reforms making it easier to do business in 3 or more of the 10 topics included in this year's ease of doing business ranking.³ Twenty-nine economies meet this criterion: Azerbaijan, Belarus, Burundi, Côte d'Ivoire, Croatia, Djibouti, Gabon, Guatemala, Guinea, Italy, Kosovo, Latvia, the former Yugoslav Republic of Macedonia, Malaysia, Mauritius, Mexico, Moldova, Mongolia, Morocco, Panama, the Philippines, the Republic of Congo, Romania, the Russian Federation, Rwanda, Sri Lanka, Ukraine, Uzbekistan and the United Arab Emirates. Second, Doing Business sorts these economies on the increase in their distance to frontier measure from the previous year using comparable data.

Selecting the economies that implemented regulatory reforms in at least 3 topics and improved the most in the distance to frontier measure is intended to highlight economies with ongoing, broadbased reform programs. The criterion for

TABLE 22.2 Who sets the fr	ice? (CO	(CONTINUED)		
Topic and indicator	Who sets the frontier	Best performance (frontier)	Worst performance (95th percentile) ^a	
Cost to export (US\$ per container)	China	390	3,210	
Documents to import (number)	France; Ireland	2	12	
Time to import (days)	Singapore	4	67	
Cost to import (US\$ per container)	Singapore	367	3,830	
Enforcing contracts				
Procedures (number)	Ireland; Singapore	21	49	
Time (days)	Singapore	120	1,340	
Cost (% of claim)	Bhutan	0.1	92	
Resolving insolvency				
Recovery rate (cents on the dollar)	Norway	94.4	0	

- a. Worst performance is defined as the 95th percentile for each indicator. For getting credit, protecting investors and resolving insolvency, worst performance refers to the worst value recorded.
- b. Ninety-nine other economies also have a minimum capital requirement of 0.
- c. In 8 other economies it also takes only 3 procedures to get an electricity connection.
- d. Eight other economies also score 10 points on the strength of legal rights index.
- e. Twenty-nine other economies also score 6 points on the depth of credit information index.
- f. Eight other economies also score 10 points on the extent of disclosure index.
- g. The total tax rate shown is the threshold set for the indicator from the overall distribution of total tax rates for all years.
- h. In 3 other economies it also takes only 6 days to export.

Source: Doing Business database.

identifying the top improvers was changed from last year. The improvement in ease of doing business ranking is no longer used. The improvement in the distance to frontier measure is used instead because under this measure economies are sorted according to their absolute improvement instead of relative improvement.

NOTES

 See Djankov, Manraj and others (2005). Principal components and unobserved components methods yield a ranking nearly identical to that from the simple average method because both these methods assign roughly equal weights to the topics, since the pairwise correlations among indicators do not differ much. An alternative to the simple average method is to give different weights to the topics, depending on which are considered of more or less importance in the context of a specific economy.

- Even though scores for the distance to frontier are calculated from 2005, data from as early as 2003 are used to define the frontier
- Doing Business reforms making it more difficult to do business are subtracted from the total number of those making it easier to do business.

Summaries of *Doing Business* reforms in 2012/13

Doing Business reforms affecting all sets of indicators included in this year's report, implemented from June 2012 to June 2013.

- ✓ Doing Business reform making it easier to do business
- Doing Business reform making it more difficult to do business

Afghanistan

✓ Starting a business

Afghanistan made starting a business easier by reducing the time and cost to obtain a business license and by eliminating the inspection of the premises of newly registered companies.

✓ Getting credit

Afghanistan strengthened its secured transactions system by implementing a unified collateral registry.

Albania

✓ Paying taxes

Albania made paying taxes easier by allowing corporate income tax to be paid quarterly.

Angola

× Trading across borders

Angola increased documentation requirements for cross-border trade by introducing a mandatory registration for all traders and a new license for export and import transactions.

Argentina

× Starting a business

Argentina made starting a business more difficult by increasing the incorporation costs.

✓ Trading across borders

Argentina reduced the number of documents necessary for importing by eliminating nonautomatic license requirements.

Armenia

\checkmark Starting a business

Armenia made starting a business easier by eliminating the company registration fees.

✓ Paying taxes

Armenia made paying taxes easier by merging the employee and employer social contributions and individual income tax into one unified income tax.

Australia

✓ Getting credit

Australia improved its credit information system through the Privacy Amendment (Enhancing Privacy Protection) Act 2012, which permits credit bureaus to collect account payment history with improved privacy protection.

Azerbaijan

✓ Starting a business

Azerbaijan made starting a business easier by introducing free online

Reforms affecting the employing workers indicators are included here but do not affect the ranking on the ease of doing business.

registration services and eliminating preregistration formalities.

✓ Dealing with construction permits

Azerbaijan adopted a new construction code that streamlined procedures relating to the issuance of building permits and established official time limits for some procedures.

✓ Trading across borders

Azerbaijan made trading across borders easier by streamlining internal customs procedures.

Bahamas, The

✓ Registering property

The Bahamas made transferring property easier by reducing the stamp duty.

✓ Resolving insolvency

The Bahamas enhanced its insolvency process by implementing rules for the remuneration of liquidators, allowing voluntary liquidations and outlining clawback provisions for suspect transactions.

Bahrain

× Starting a business

Bahrain made starting a business more expensive by increasing the cost of the business registration certificate.

✓ Getting credit

Bahrain improved access to credit information by starting to collect payment information from retailers.

Employing workers

Bahrain reduced the maximum cumulative duration of fixed-term contracts, made third-party notification mandatory for redundancy dismissals and increased paid annual leave.

Bangladesh

✓ Starting a business

Bangladesh made starting a business easier by automating the registration process and reducing the time required to obtain a trading license and to complete the tax and value added tax registration.

Belarus

✓ Starting a business

Belarus made starting a business easier by reducing the registration fees and eliminating the requirement for an initial capital deposit at a bank before registration.

✓ Getting electricity

Belarus made getting electricity easier by speeding up the process of issuing technical specifications and excavation permits and by reducing the time needed to connect to the electricity network.

✓ Registering property

Belarus made transferring property easier by introducing a fast-track procedure for property registration.

✓ Resolving insolvency

Belarus improved its insolvency process through a new insolvency law that, among other things, changes the appointment process for insolvency administrators and encourages the sale of assets in insolvency. The law also regulates the liability of shareholders and directors of the insolvent company.

Benin

✓ Starting a business

Benin made starting a business easier by creating a one-stop shop.

✓ Trading across borders

Benin made trading across borders easier by improving port management systems, enhancing the infrastructure around the port and putting in place new rules for the transit of trucks.

Bhutan

✓ Starting a business

Bhutan made starting a business easier by reducing the time required to obtain the security clearance certificate.

✓ Getting credit

Bhutan improved access to credit information through new regulations governing the licensing and functioning of the credit bureau and guaranteeing borrowers' right to access their data.

Bosnia and Herzegovina

× Paying taxes

Bosnia and Herzegovina introduced a penalty for failure to employ the required minimum number of people in special categories—though it also temporarily abolished the forestry tax.

Botswana

✓ Dealing with construction permits Botswana made dealing with construction permits easier by eliminating the requirement for an environmental impact assessment for low-risk projects.

Brunei Darussalam

\checkmark Getting credit

Brunei Darussalam improved access to credit information by establishing a public credit registry.

Burkina Faso

✓ Paying taxes

Burkina Faso made paying taxes easier for companies by abolishing the separate capital gains tax on real estate properties.

Burundi

✓ Starting a business

Burundi made starting a business easier by allowing registration with the Ministry of Labor at the one-stop shop and by speeding up the process of obtaining the registration certificate.

\checkmark Dealing with construction permits

Burundi made dealing with construction permits easier by establishing a one-stop shop for obtaining building permits and utility connections.

✓ Getting electricity

Burundi made getting electricity easier by eliminating the electricity utility's monopoly on the sale of materials needed for new connections and by dropping the processing fee for new connections.

✓ Registering property

Burundi made transferring property easier by creating a one-stop shop for property registration.

✓ Paying taxes

Burundi made paying taxes less costly for companies by reducing the corporate income tax rate.

✓ Trading across borders

Burundi made trading across borders easier by eliminating the requirement for a preshipment inspection clean report of findings.

Cambodia

× Starting a business

Cambodia made starting a business more difficult by introducing a requirement for a company name check at the Department of Intellectual Property and by increasing the costs both for getting registration documents approved and stamped by the Phnom Penh Tax Department and for completing incorporation with the commercial registrar.

Cameroon

***** Dealing with construction permits

Cameroon made dealing with construction permits more complex by introducing notification and inspection requirements. At the same time, Cameroon made it easier by decentralizing the process for obtaining a building permit and by introducing strict time limits for processing the application and issuing the certificate of conformity.

Cape Verde

✓ Starting a business

Cape Verde made starting a business easier by abolishing the minimum capital requirement.

✓ Registering property

Cape Verde made property transfers faster by digitizing its land registry.

Central African Republic

✓ Trading across borders

The Central African Republic made trading across borders easier by rehabilitating the key transit road at the border with Cameroon.

Chad

Registering property

Chad made transferring property easier by lowering the property transfer tax.

× Trading across borders

Chad made trading across borders more difficult by introducing a new export and import document.

Chile

✓ Starting a business

Chile made starting a business easier by creating a new online system for business registration.

China

✓ Getting credit

China improved its credit information system by introducing credit information industry regulations, which guarantee borrowers' right to inspect their data.

✓ Enforcing contracts

China made enforcing contracts easier by amending its civil procedure code to streamline and speed up all court proceedings.

Colombia

✓ Getting electricity

Colombia made getting electricity easier by opening a one-stop shop for electricity connections and improving the efficiency of the utility's internal processes.

✓ Enforcing contracts

Colombia made enforcing contracts easier by simplifying and speeding up the proceedings for commercial disputes.

Comoros

✓ Starting a business

Comoros made starting a business easier by eliminating the requirement to deposit the minimum capital in a bank before incorporation.

Congo, Dem. Rep.

× Starting a business

The Democratic Republic of Congo made starting a business more complicated by increasing the minimum capital requirement. At the same time, it made the process easier by reducing the time and cost and by eliminating the requirement to obtain a certificate confirming the location of the new company's headquarters.

✓ Getting credit

The Democratic Republic of Congo strengthened its secured transactions system by adopting the OHADA (Organization for the Harmonization of Business Law in Africa) Uniform Act on Secured Transactions. The new law broadens the range of assets that can be used as collateral (including future assets) and the range of obligations that can be secured, extends security interests to the proceeds of the original asset and introduces the possibility of out-of-court enforcement.

✓ Protecting investors

The Democratic Republic of Congo strengthened investor protections by adopting the OHADA Uniform Act on Commercial Companies and Economic Interest Groups, which introduces additional approval and disclosure requirements for related-party transactions and makes it possible to sue directors when such transactions harm the company.

× Paying taxes

The Democratic Republic of Congo made paying taxes more costly for companies by increasing the employers' social security contribution rate though it also reduced the corporate income tax rate.

✓ Resolving insolvency

The Democratic Republic of Congo made resolving insolvency easier by adopting the OHADA Uniform Act Organizing Collective Proceedings for Wiping Off Debts. The law allows an insolvent debtor to file for preventive settlement, legal redress or liquidation and sets out clear rules on the steps and procedures for each of the options available.

Congo, Rep.

✓ Starting a business

The Republic of Congo made starting a business easier by reducing the registration costs and eliminating the merchant card.

✓ Paying taxes

The Republic of Congo made paying taxes easier and less costly for companies by merging several employment taxes into a single tax, reducing the corporate income tax rate and lowering the tax rate on rental value.

✓ Trading across borders

The Republic of Congo made trading across borders easier by implementing prearrival processing of ship manifests and making improvements in customs administration.

Costa Rica

✓ Starting a business

Costa Rica made starting a business easier by creating an online platform for business registration, reducing the time to register with social security and simplifying the legalization of company books.

✓ Dealing with construction permits

Costa Rica made dealing with construction permits easier by eliminating procedures, improving efficiency and launching an online platform that streamlined the building permit process by integrating different agencies' approval processes.

Côte d'Ivoire

✓ Starting a business

Côte d'Ivoire made starting a business easier by creating a one-stop shop, reducing the notary fees and replacing the requirement for a copy of the founders' criminal records with one for a sworn declaration at the time of company registration.

✓ Dealing with construction permits

Côte d'Ivoire reduced the time required for obtaining a building permit by streamlining procedures at the onestop shop (Service du Guichet Unique du Foncier et de l'Habitat).

Registering property

Côte d'Ivoire made transferring property easier by streamlining procedures and reducing the property transfer tax.

× Paying taxes

Côte d'Ivoire made paying taxes more costly for companies by increasing the employers' contribution rate for social security related to retirement and by increasing the rate for the special tax on equipment.

✓ Enforcing contracts

Côte d'Ivoire made enforcing contracts easier by creating a specialized commercial court.

Croatia

✓ Starting a business

Croatia made starting a business easier by introducing a new form of limited liability company with a lower minimum capital requirement and simplified incorporation procedures.

✓ Paying taxes

Croatia made paying taxes easier for companies by introducing an electronic system for social security contributions and by reducing the rates for the forest and Chamber of Commerce contributions.

✓ Trading across borders

Croatia made trading across borders easier by improving the physical and information system infrastructure at the port of Rijeka and by streamlining export customs procedures in preparation for accession to the Common Transit Convention of the European Union.

✓ Enforcing contracts

Croatia made enforcing contracts easier by streamlining litigation proceedings and transferring certain enforcement procedures from the courts to state agencies.

✓ Resolving insolvency

Croatia made resolving insolvency easier by introducing an expedited outof-court restructuring procedure.

Czech Republic

× Registering property

The Czech Republic made transferring property more costly by increasing the property transfer tax rate.

✓ Enforcing contracts

The Czech Republic made enforcing contracts easier by simplifying and speeding up the proceedings for the execution and enforcement of judgments.

Employing workers

The Czech Republic abolished the minimum wage for young workers.

Denmark

× Dealing with construction permits

Denmark made dealing with construction permits more costly by increasing the fee for building permits.

Djibouti

✓ Starting a business

Djibouti made starting a business easier by simplifying registration formalities and eliminating the minimum capital requirement for limited liability companies.

✓ Getting credit

Djibouti strengthened its secured transactions system by adopting a new commercial code, which broadens the range of movable assets that can be used as collateral.

✓ Resolving insolvency

Djibouti made resolving insolvency easier through its new commercial code, which allows an insolvent debtor to file for preventive settlement, legal redress or liquidation and sets out clear rules on the steps and procedures for each of the alternatives available.

Ecuador

✓ Getting electricity

Ecuador made getting electricity easier by dividing the city of Quito into zones for the purpose of handling applications for new connections—a change that improved the utility's customer service—and by reducing the fees to obtain a connection.

Egypt, Arab Rep.

× Paying taxes

Egypt made paying taxes more costly for companies by increasing the corporate income tax rate.

El Salvador

× Paying taxes

El Salvador made paying taxes more costly for companies by increasing the corporate income tax rate.

✓ Trading across borders

El Salvador made trading across borders easier by developing a one-stop shop for exporting and by implementing electronic data interchange systems.

Estonia

✓ Enforcing contracts

Estonia made enforcing contracts easier by lowering court fees.

Fiji

× Paying taxes

Fiji made paying taxes more complicated for companies by transferring the fringe benefit tax liability from employees to employers and by limiting the deductibility of mandatory contributions.

France

✓ Registering property

France made transferring property easier by speeding up the registration of the deed of sale at the land registry.

Gabon

✓ Starting a business

Gabon made starting a business easier by replacing the requirement for a copy of the founders' criminal records with one for a sworn declaration.

✓ Dealing with construction permits

Gabon made dealing with construction permits easier by reducing the time required to obtain a building permit and by eliminating the requirement for an on-site inspection before construction starts.

✓ Paying taxes

Gabon made paying taxes less costly for companies by reducing the corporate income tax rate.

Gambia, The

Paying taxes

The Gambia made paying taxes easier for companies by replacing the sales tax with a value added tax.

Georgia

✓ Getting credit

Georgia improved its credit information system by implementing a new law on personal data protection.

Ghana

Starting a business

Ghana made starting a business more difficult by requiring entrepreneurs to obtain a tax identification number prior to company incorporation.

Greece

✓ Starting a business

Greece made starting a business easier by introducing a simpler form of limited liability company and abolishing the minimum capital requirement for such companies.

✓ Protecting investors

Greece strengthened investor protections by introducing a requirement for director approval of related-party transactions.

× Paying taxes

Greece made paying taxes more costly for companies by increasing the corporate income tax rate—though it also reduced the employers' contribution rate to the social security fund.

✓ Trading across borders

Greece made trading across borders easier by implementing a system allowing electronic submission of customs declarations for exports.

Guatemala

✓ Starting a business

Guatemala made starting a business easier by creating an online platform that allows simultaneous registration of a new company with different government agencies.

✓ Dealing with construction permits

Guatemala made dealing with construction permits easier by streamlining procedures through the creation of a one-stop shop, backed by agreements between institutions and agencies involved in the permitting process.

✓ Paying taxes

Guatemala made paying taxes easier for companies by introducing a new electronic filing and payment system.

Guinea

Starting a business

Guinea made starting a business easier by enabling the one-stop shop to publish incorporation notices and by reducing the notary fees.

✓ Registering property

Guinea made transferring property easier by reducing the property transfer tax.

✓ Trading across borders

Guinea made trading across borders easier by improving port management systems.

Guinea-Bissau

✓ Registering property

Guinea-Bissau made transferring property easier by increasing the number of notaries dealing with property transactions.

Guyana

Paying taxes

Guyana made paying taxes easier for companies by reducing the corporate income tax rate.

Hong Kong SAR, China

\checkmark Starting a business

Hong Kong SAR, China, made starting a business less costly by abolishing

the capital duty levied on local companies.

× Registering property

Hong Kong SAR, China, made transferring property more costly by increasing the stamp duty.

Hungary

Employing workers

Hungary reduced the premium for night work and weekly holiday work and increased the minimum wage.

Iceland

✓ Paying taxes

Iceland made paying taxes easier for companies by reducing employers' social security contribution rate and abolishing the weight distance tax though it also introduced a new rehabilitation fund contribution.

Indonesia

✓ Getting credit

Indonesia improved its credit information system through a new regulation setting up a legal framework for establishing credit bureaus.

Ireland

Employing workers

Ireland ended a 60% rebate for employers on severance payments and eliminated the requirement for third-party notification when terminating a redundant worker.

Israel

✓ Starting a business

Israel made starting a business easier by reducing the time required for registration at the Income Tax Department and the National Insurance Institute.

✓ Resolving insolvency

Israel made resolving insolvency easier through amendments to its companies law allowing the assumption or rejection of executory contracts, granting maximum priority to postcommencement credit, extending the maximum period of moratorium during restructuring proceedings and allowing the sale of secured assets when necessary to ensure a successful restructuring.

Italy

✓ Registering property

Italy made transferring property easier by eliminating the requirement for an energy performance certificate for commercial buildings with no heating system.

✓ Enforcing contracts

Italy made enforcing contracts easier by regulating attorneys' fees and streamlining some court proceedings.

✓ Resolving insolvency

Italy made resolving insolvency easier through amendments to its bankruptcy code that introduce a stay period for enforcement actions while the debtor is preparing a restructuring plan, make it easier to convert from one type of restructuring proceeding to another, facilitate continued operation by the debtor during restructuring and impose stricter requirements on auditors evaluating a restructuring plan.

Jamaica

✓ Starting a business

Jamaica made starting a business easier by enabling the Companies Office of Jamaica to stamp the new company's articles of incorporation at registration.

× Registering property

Jamaica made transferring property more difficult by increasing the transfer tax and the stamp duty.

✓ Getting credit

Jamaica improved its credit information system by creating a legal and regulatory framework for private credit bureaus.

✓ Paying taxes

Jamaica made paying taxes less costly for companies by reducing the corporate income tax rate—though it also increased vehicle and asset taxes.

Kazakhstan

✓ Starting a business

Kazakhstan made starting a business easier by reducing the time required to register a company at the Public Registration Center.

✓ Registering property

Kazakhstan made transferring property easier by introducing a fast-track procedure for property registration.

Korea, Rep.

✓ Getting credit

Korea strengthened its secured transactions system by creating new types of security rights that can be publicized through registration.

Kosovo

✓ Starting a business

Kosovo made starting a business easier by creating a one-stop shop for incorporation.

✓ Dealing with construction permits

Kosovo made dealing with construction permits easier by eliminating the requirement for validation of the main construction project, eliminating fees for technical approvals from the municipality and reducing the building permit fee.

✓ Registering property

Kosovo made transferring property easier by introducing a new notary system and by combining procedures for drafting and legalizing sale and purchase agreements.

Kuwait

× Starting a business

Kuwait made starting a business more difficult by increasing the minimum capital requirement.

✓ Protecting investors

Kuwait strengthened investor protections by making it possible for minority shareholders to request the appointment of an auditor to review the company's activities.

Lao PDR

✓ Paying taxes

Lao PDR made paying taxes less costly for companies by reducing the corporate income tax rate—though it also introduced a new property transfer tax.

Latvia

✓ Starting a business

Latvia made starting a business easier by making it possible to file the applications for company registration and value added tax registration simultaneously at the commercial registry.

✓ Dealing with construction permits

Latvia made dealing with construction permits easier by introducing new time limits for issuing a building permit and by eliminating the Public Health Agency's role in approving building permits and conducting inspections.

✓ Getting credit

Latvia improved its credit information system by adopting a new law regulating the public credit registry.

✓ Trading across borders

Latvia made trading across borders easier by reducing the number of documents required for importing.

Lesotho

✓ Registering property

Lesotho made transferring property easier by streamlining procedures and increasing administrative efficiency.

Liberia

✓ Starting a business

Liberia made starting a business easier by eliminating the business trade license fees and reducing the time to obtain the business registration certificate.

✓ Registering property

Liberia made transferring property easier by digitizing the records at the land registry.

Lithuania

✓ Starting a business

Lithuania made starting a business easier by creating a new form of limited liability company with no minimum capital requirement.

✓ Getting credit

Lithuania strengthened its secured transactions system by broadening the range of movable assets that can be used as collateral, allowing a general description in the security agreement of the assets pledged as collateral and permitting out-of-court enforcement.

Macedonia, FYR

✓ Dealing with construction permits FYR Macedonia made dealing with construction permits easier by reducing the time required to register a new building and by authorizing the municipality to register the building on behalf of the owner.

✓ Getting electricity

FYR Macedonia made getting electricity easier by reducing the time required to obtain a new connection and by setting fixed connection fees per kilowatt (kW) for connections requiring a capacity below 400 kW.

✓ Registering property

FYR Macedonia made property registration faster and less costly by digitizing the real estate cadastre and eliminating the requirement for an encumbrance certificate.

✓ Getting credit

FYR Macedonia strengthened its secured transactions system by providing more flexibility on the description of assets in a collateral agreement and on the types of debts and obligations that can be secured.

✓ Protecting investors

FYR Macedonia strengthened investor protections by allowing shareholders to request the rescission of unfair related-party transactions and the appointment of an auditor to investigate alleged irregularities in the company's activities.

✓ Paying taxes

FYR Macedonia made paying taxes easier for companies by encouraging the use of electronic filing and payment systems for corporate income and value added taxes.

Madagascar

× Starting a business

Madagascar made starting a business more difficult by increasing the cost to register with the National Center for Statistics.

✓ Paying taxes

Madagascar made paying taxes easier and less costly for companies by training taxpayers in the use of the online system for value added tax declarations and by reducing the corporate income tax rate.

✓ Trading across borders

Madagascar made trading across borders easier by rolling out an online platform linking trade operators with government agencies involved in the trade process and customs clearance.

Malawi

✓ Registering property

Malawi made transferring property easier by reducing the stamp duty.

Malaysia

✓ Starting a business

Malaysia made starting a business less costly by reducing the company registration fees.

✓ Dealing with construction permits

Malaysia made dealing with construction permits easier by establishing a one-stop shop.

✓ Getting electricity

Malaysia made getting electricity easier by increasing the efficiency of internal processes at the utility and improving its communication and dialogue with contractors.

Employing workers

Malaysia introduced a minimum wage.

Maldives

✓ Paying taxes Maldives made paying taxes easier for companies by introducing electronic filing systems for corporate income tax, sales tax and pension contributions.

Mali

× Starting a business

Mali made starting a business more difficult by ceasing to regularly publish the incorporation notices of new companies on the official website of the one-stop shop.

Malta

 Dealing with construction permits
 Malta made dealing with construction permits less costly by significantly reducing the building permit fees.

Mauritania

× Paying taxes

Mauritania made paying taxes more costly for companies by introducing a new health insurance contribution for employers that is levied on gross salaries.

✓ Trading across borders

Mauritania made trading across borders easier by introducing a new riskbased inspection system with scanners.

Mauritius

✓ Getting credit

Mauritius improved access to credit information by expanding the scope of credit information and increasing the coverage of the historical data distributed from 2 years to 3.

✓ Enforcing contracts

Mauritius made enforcing contracts easier by liberalizing the profession of ushers, providing competitive options for litigants to enforce binding decisions.

✓ **Resolving insolvency**

Mauritius made resolving insolvency easier by introducing guidelines for out-of-court restructuring and standardizing the process of registration, suspension and removal of insolvency practitioners.

Mexico

✓ Getting electricity

Mexico made getting electricity easier by increasing the efficiency of the utility's internal processes and by enforcing a "silence is consent" rule for the approval of the feasibility study for a new connection.

✓ Trading across borders

Mexico made trading across borders easier by implementing an electronic single-window system.

✓ Enforcing contracts

Mexico made enforcing contracts easier by creating small claims courts, with oral proceedings, that can hear both civil and commercial cases.

Moldova

✓ Getting credit

Moldova strengthened its secured transactions system by introducing new grounds for relief from an automatic stay during insolvency and restructuring proceedings.

✓ Paying taxes

Moldova made paying taxes easier for companies by introducing an electronic filing and payment system for the value added tax, corporate income tax, land improvement tax and tax on immovable property.

✓ Resolving insolvency

Moldova made resolving insolvency easier by introducing new restructuring mechanisms, reducing opportunities for appeals, adding moratorium provisions and establishing strict statutory periods for several stages of the insolvency proceeding.

Mongolia

✓ Starting a business

Mongolia made starting a business easier by eliminating the requirement to get company statutes and charters notarized as well as the requirement to register a new company with the local tax office.

✓ Dealing with construction permits

Mongolia made dealing with construction permits easier by eliminating the requirement for a technical review of the building plans by the state for low- and medium-risk construction projects.

✓ Getting electricity

Mongolia made getting electricity easier by increasing the efficiency of the utility's internal processes, enforcing time limits at different stages of the connection process and eliminating the fees for testing the installation.

Montenegro

✓ Dealing with construction permits

Montenegro made dealing with construction permits easier by introducing a one-stop shop and imposing strict time limits for the issuance of approvals.

✓ Registering property

Montenegro made registering property easier by introducing a notary system.

Morocco

✓ Starting a business

Morocco made starting a business easier by reducing the company registration fees.

✓ Registering property

Morocco made transferring property easier by reducing the time required to register a deed of transfer at the tax authority.

✓ Paying taxes

Morocco made paying taxes easier for companies by increasing the use of the electronic filing and payment system for social security contributions.

Mozambique

✓ Dealing with construction permits

Mozambique made dealing with construction permits easier by improving internal processes at the Department of Construction and Urbanization—though it also increased the fees for building permits and occupancy permits.

✓ Trading across borders

Mozambique made trading across borders easier by implementing an electronic single-window system.

Myanmar

✓ Paying taxes

Myanmar made paying taxes less costly for companies by reducing the corporate income tax rate.

Namibia

× Registering property

Namibia made transferring property more expensive by increasing the transfer and stamp duties.

Nepal

✓ Starting a business

Nepal made starting a business easier by reducing the administrative processing time at the company registrar and by establishing a data link between agencies involved in the incorporation process.

Netherlands

✓ Starting a business

The Netherlands made starting a business easier by abolishing the minimum capital requirement.

✓ Registering property

The Netherlands made transferring property easier by increasing the efficiency of the title search process.

× Getting credit

The Netherlands weakened its secured transactions system through an amendment to the Collection of State Taxes Act that grants priority outside bankruptcy to tax claims over secured creditors' claims.

New Zealand

✓ Enforcing contracts

New Zealand made enforcing contracts easier by improving its case management system to ensure a speedier and less costly adjudication of cases.

Nicaragua

✓ Starting a business

Nicaragua made starting a business easier by merging the procedures for registering with the revenue authority and with the municipality and by reducing the time required for incorporation.

✓ Getting electricity

Nicaragua reduced the time required for getting electricity by increasing efficiency in granting approval of the connection design and by informing the customer in advance what the amount of the security deposit will be.

Niger

Starting a business

Niger made starting a business easier by replacing the requirement for a copy of the founders' criminal records with one for a sworn declaration at the time of company registration.

✓ Registering property

Niger made transferring property easier by reducing the registration fees.

Employing workers

Niger increased the maximum cumulative duration of fixed-term contracts.

Palau

✓ Getting credit

Palau strengthened its secured transactions system through a new law that establishes a centralized collateral registry, broadens the range of assets that can be used as collateral to include future assets, allows a general description in the security agreement of debts and obligations as well as assets pledged as collateral, establishes clear priority rules outside bankruptcy for secured creditors and allows out-of-court enforcement of the collateral.

✓ Enforcing contracts

Palau made enforcing contracts easier by introducing an electronic filing system for court users.

Panama

✓ Starting a business

Panama made starting a business easier by eliminating the need to visit the municipality to obtain the municipal taxpayer number.

✓ Registering property

Panama made transferring property easier by connecting the land registry with the cadastre.

✓ Protecting investors

Panama strengthened investor protections by increasing the disclosure requirements for publicly held companies.

✓ Paying taxes

Panama made paying taxes easier for companies by changing the payment frequency for corporate income taxes from monthly to quarterly and by implementing a new online platform for filing the social security payroll.

Paraguay

✓ Paying taxes

Paraguay made paying taxes easier for companies by making electronic filing and payment mandatory for corporate income and value added taxes.

Philippines

Dealing with construction permits The Philippines made dealing with construction permits easier by eliminating the requirement to obtain a health certificate.

✓ Getting credit

The Philippines improved access to credit information by beginning to distribute both positive and negative information and by enacting a data privacy act that guarantees borrowers' right to access their data.

✓ Paying taxes

The Philippines made paying taxes easier for companies by introducing an electronic filing and payment system for social security contributions.

Poland

✓ Starting a business

Poland made starting a business easier by eliminating the requirement to register the new company at the National Labor Inspectorate and the National Sanitary Inspectorate.

✓ Dealing with construction permits

Poland made dealing with construction permits easier by eliminating the requirement to obtain a description of the geotechnical documentation of the land.

Portugal

✓ Starting a business

Portugal made starting a business easier by eliminating the requirement to report to the Ministry of Labor.

Employing workers

Portugal reduced the wage premium for weekly holiday work and abolished priority rules for redundancy dismissals.

Qatar

✓ Paying taxes

Qatar made paying taxes easier for companies by eliminating certain requirements associated with the corporate income tax return.

Romania

✓ Starting a business

Romania made starting a business easier by transferring responsibility for issuing the headquarters clearance certificate from the Fiscal Administration Office to the Trade Registry.

✓ Paying taxes

Romania made paying taxes easier and less costly for companies by reducing the payment frequency for the firm tax from quarterly to twice a year and by reducing the vehicle tax rate.

✓ Enforcing contracts

Romania made enforcing contracts easier by adopting a new civil procedure code that streamlines and speeds up all court proceedings.

Russian Federation

✓ Starting a business

Russia made starting a business easier by abolishing the requirement to have the bank signature card notarized before opening a company bank account.

✓ Dealing with construction permits

Russia made dealing with construction permits easier by eliminating several requirements for project approvals from government agencies and by reducing the time required to register a new building.

✓ Getting electricity

Russia made getting electricity simpler and less costly by setting standard connection tariffs and eliminating many procedures previously required.

✓ Registering property

Russia made transferring property easier by streamlining procedures and implementing effective time limits for processing transfer applications.

✓ Trading across borders

Russia made trading across borders easier by implementing an electronic system for submitting export and import documents and by reducing the number of physical inspections.

Rwanda

✓ Starting a business

Rwanda made starting a business easier by reducing the time required to obtain a registration certificate.

$\checkmark\,$ Dealing with construction permits

Rwanda made dealing with construction permits easier and less costly by reducing the building permit fees, implementing an electronic platform for building permit applications and streamlining procedures.

✓ Registering property

Rwanda made transferring property easier by eliminating the requirement to obtain a tax clearance certificate and by implementing the web-based Land Administration Information System for processing land transactions.

✓ Getting credit

Rwanda strengthened its secured transactions system by providing more flexibility on the types of debts and obligations that can be secured through a collateral agreement.

✓ Protecting investors

Rwanda strengthened investor protections through a new law allowing plaintiffs to cross-examine defendants and witnesses with prior approval of the questions by the court.

✓ Paying taxes

Rwanda made paying taxes easier and less costly for companies by fully rolling out its electronic filing system to the majority of businesses and by reducing the property tax rate and business trading license fee.

✓ Trading across borders

Rwanda made trading across borders easier by introducing an electronic single-window system at the border.

✓ Resolving insolvency

Rwanda made resolving insolvency easier through a new law clarifying the standards for beginning insolvency proceedings; preventing the separation of the debtor's assets during reorganization proceedings; setting clear time limits for the submission of a reorganization plan; and implementing an automatic stay of creditors' enforcement actions.

Samoa

× Registering property

Samoa made transferring property more expensive by increasing the stamp duty.

Senegal

Registering property

Senegal made transferring property easier by reducing the property transfer tax.

× Paying taxes

Senegal made paying taxes more costly by increasing the corporate income tax rate. At the same time, Senegal facilitated tax payments by making tax forms available online and creating the Center for Medium Enterprises.

Serbia

× Paying taxes

Serbia made paying taxes more costly for companies by increasing the corporate income tax rate.

Seychelles

× Paying taxes

The Seychelles made paying taxes more complicated for companies by introducing a value added tax.

Singapore

✓ Registering property

Singapore made transferring property easier by introducing an online procedure for property transfers.

✓ Getting credit

Singapore improved its credit information system by guaranteeing by law borrowers' right to inspect their own data.

Slovak Republic

× Starting a business

The Slovak Republic made starting a business more difficult by adding a new procedure for establishing a limited liability company.

× Paying taxes

The Slovak Republic made paying taxes more costly for companies by increasing the corporate income tax rate and by adjusting land appraisal values.

Employing workers

The Slovak Republic reduced the maximum cumulative duration of fixedterm contracts, reintroduced the requirement for third-party notification when terminating an employee, reintroduced mandatory severance pay for workers with more than 2 years of service in the company and increased the minimum wage.

Slovenia

✓ Dealing with construction permits Slovenia made dealing with construction permits easier by eliminating the requirement to obtain project conditions from the water and sewerage provider.

Employing workers

Slovenia abolished priority rules for reemployment, changed the notice period and severance pay provisions for redundancy dismissals and increased the minimum wage.

South Africa

✓ Paying taxes

South Africa made paying taxes easier for companies by replacing the secondary tax on companies with a dividend tax borne by shareholders.

South Sudan

× Paying taxes

South Sudan made paying taxes more costly for companies by increasing the corporate income tax rate.

Spain

✓ Starting a business

Spain made starting a business easier by eliminating the requirement to obtain a municipal license before starting operations and by improving the efficiency of the commercial registry.

Employing workers

Spain reduced the maximum cumulative duration of fixed-term contracts and increased the minimum wage.

Sri Lanka

✓ Dealing with construction permits

Sri Lanka made dealing with construction permits easier by eliminating the requirement to obtain a tax clearance and by reducing building permit fees.

✓ Getting electricity

Sri Lanka made getting electricity easier by improving the utility's internal workflow and by reducing the time required to process new applications for connections.

✓ Paying taxes

Sri Lanka made paying taxes easier for companies by introducing an electronic filing system for social security contributions.

✓ Trading across borders

Sri Lanka made trading across borders easier by introducing an electronic payment system for port services.

St. Lucia

× Trading across borders

St. Lucia made trading across borders more difficult by introducing a new export document.

Suriname

✓ Starting a business

Suriname made starting a business easier by reducing the time required to obtain the president's approval for the registration of a new company.

✓ Registering property

Suriname made transferring property easier by increasing administrative efficiency at the land registry.

Swaziland

✓ Starting a business

Swaziland made starting a business easier by shortening the administrative processing times for registering a new business and obtaining a trading license.

✓ Trading across borders

Swaziland made trading across borders easier by streamlining the process for obtaining a certificate of origin.

Sweden

✓ Paying taxes

Sweden made paying taxes less costly for companies by reducing the corporate income tax rate.

Tajikistan

× Starting a business

Tajikistan made starting a business more difficult by requiring preliminary approval from the tax authority and the submission of additional documents at registration.

✓ Getting credit

Tajikistan improved access to credit information by establishing a private credit bureau.

✓ Paying taxes

Tajikistan made paying taxes easier and less costly for companies by reducing the corporate income tax rate, merging the minimal income tax with the corporate income tax and abolishing the retail sales tax. At the same time, Tajikistan increased the land and vehicle tax rates.

Tanzania

✓ Getting credit

Tanzania improved its credit information system through new regulations that provide for the licensing of credit reference bureaus and outline the functions of the credit reference data bank.

✓ Resolving insolvency

Tanzania made resolving insolvency easier through new rules clearly specifying the professional requirements and remuneration for insolvency practitioners, promoting reorganization proceedings and streamlining insolvency proceedings.

Thailand

✓ Paying taxes

Thailand made paying taxes less costly for companies by reducing employers' social security contribution rate.

Togo

✓ Starting a business

Togo made starting a business easier by reducing the time required to register at the one-stop shop and by reducing registration costs.

✓ Dealing with construction permits

Togo made dealing with construction permits easier by improving internal operations at the City Hall of Lomé.

× Paying taxes

Togo made paying taxes more costly for companies by increasing the corporate income tax rate and employers' social security contribution rate and by introducing a new tax on corporate cars. At the same time, Togo reduced the payroll tax rate.

× Trading across borders

Togo made trading across borders more difficult by granting monopoly control of all port activities at the port of Lomé to a private company.

✓ Enforcing contracts

Togo made enforcing contracts easier by creating specialized commercial divisions within the court of first instance.

Tonga

✓ Getting credit

Tonga improved access to credit information by establishing a private credit bureau.

× Paying taxes

Tonga made paying taxes more complicated for companies by introducing a superannuation levy—though it also abolished the business license for 2013.

Trinidad and Tobago

✓ Starting a business

Trinidad and Tobago made starting a business easier by merging the statutory declaration of compliance into the standard articles of incorporation form.

Tunisia

× Starting a business

Tunisia made starting a business more difficult by increasing the cost of company registration.

Turkey

× Starting a business

Turkey made starting a business more difficult by increasing the minimum capital requirement.

✓ Dealing with construction permits

Turkey reduced the time required for dealing with construction permits by setting strict time limits for granting a lot plan and by reducing the documentation requirements for an occupancy permit.

✓ Getting electricity

Turkey made getting electricity easier by eliminating external inspections and reducing some administrative costs.

× Registering property

Turkey made transferring property more costly by increasing the registration and several other fees.

✓ Protecting investors

Turkey strengthened investor protections through a new commercial code that requires directors found liable in abusive related-party transactions to disgorge their profits and that allows shareholders to request the appointment of an auditor to investigate alleged prejudicial conflicts of interest.

Uganda

✓ Registering property

Uganda made transferring property easier by eliminating the need to have instruments of land transfer physically embossed to certify payment of the stamp duty.

Ukraine

$\checkmark\,$ Starting a business

Ukraine made starting a business easier by eliminating the requirement for registration with the statistics authority and by eliminating the cost for value added tax registration.

\checkmark Dealing with construction permits

Ukraine made dealing with construction permits easier by introducing a risk-based approval system, eliminating requirements for certain approvals and technical conditions and simplifying the process for registering real estate ownership rights.

✓ Getting electricity

Ukraine made getting electricity easier by streamlining the process for obtaining a new connection.

✓ Registering property

Ukraine made transferring property easier by streamlining procedures and revamping the property registration system.

✓ Getting credit

Ukraine improved access to credit information by beginning to collect data on firms from financial institutions.

✓ Paying taxes

Ukraine made paying taxes easier for companies by simplifying tax returns and further improving its electronic filing system.

✓ Trading across borders

Ukraine made trading across borders easier by releasing customs declarations more quickly and reducing the number of physical inspections.

✓ Resolving insolvency

Ukraine made resolving insolvency easier by strengthening the rights of secured creditors, introducing new rehabilitation procedures and mechanisms, making it easier to invalidate suspect transactions and shortening the statutory periods for several steps of the insolvency process.

United Arab Emirates

✓ Getting electricity

The United Arab Emirates made getting electricity easier by eliminating the requirement for site inspections and reducing the time required to provide new connections.

✓ Registering property

The United Arab Emirates made transferring property easier by increasing the operating hours of the land registry and reducing transfer fees.

✓ Protecting investors

The United Arab Emirates strengthened investor protections by introducing greater disclosure requirements for related-party transactions in the annual report and to the stock exchange and by making it possible to sue directors when such transactions harm the company.

United Kingdom

✓ Starting a business

The United Kingdom made starting a business easier by providing model articles for use in preparing memorandums and articles of association.

✓ Registering property

The United Kingdom made transferring property easier by introducing electronic lodgment for property transfer applications.

Employing workers

United Kingdom increased the cap on weekly wage provided to employees on the severance payment and the minimum wage.

Uruguay

✓ Trading across borders

Uruguay made trading across borders easier by implementing an electronic customs declaration system.

Uzbekistan

✓ Starting a business

Uzbekistan made starting a business easier by abolishing the paid-in minimum capital requirement and by eliminating the requirement to have signature samples notarized before opening a bank account.

✓ Registering property

Uzbekistan made transferring property easier by reducing the notary fees.

✓ Getting credit

Uzbekistan improved access to credit information by expanding the scope of credit information and requiring that more than 2 years of historical data be collected and distributed.

✓ Paying taxes

Uzbekistan made paying taxes easier for companies by eliminating some small taxes.

✓ Trading across borders

Uzbekistan made trading across borders easier by eliminating the need to register import contracts with customs, tightening the time limits for banks to register export or import contracts and reducing the number of export documents required.

✓ Enforcing contracts

Uzbekistan made enforcing contracts easier by introducing an electronic filing system for court users.

Vanuatu

✓ Getting credit

Vanuatu improved access to credit information by establishing a private credit bureau.

Venezuela, RB

× Starting a business

República Bolivariana de Venezuela made starting a business more costly by increasing the company registration fees.

✓ Getting credit

República Bolivariana de Venezuela improved access to credit information by starting to collect data on firms from financial institutions.

Vietnam

✓ Getting credit

Vietnam improved its credit information system through a decree setting up a legal framework for the establishment of private credit bureaus.

✓ Protecting investors

Vietnam strengthened investor protections by introducing greater disclosure requirements for publicly held companies in cases of related-party transactions.

× Paying taxes

Vietnam made paying taxes more costly for companies by increasing employers' social security contribution rate.

Employing workers

Vietnam abolished priority rules for redundancy dismissals or layoffs and increased the minimum wage.

West Bank and Gaza

✓ Starting a business

West Bank and Gaza made starting a business less costly by eliminating the paid-in minimum capital requirement.

Employing workers

West Bank and Gaza introduced a minimum wage.

Zambia

✓ Starting a business

Zambia made starting a business easier by raising the threshold at which value added tax registration is required.

Country tables



 \checkmark Reform making it easier to do business

 $m{x}$ Reform making it more difficult to do business

				5	
AFGHANISTAN		South Asia		GNI per capita (US\$)	622
Ease of doing business (rank)	164	Low income		Population (m)	29.8
 Starting a business (rank) 	24	Registering property (rank)	175	Trading across borders (rank)	184
Procedures (number)	3	Procedures (number)	9	Documents to export (number)	10
Time (days)	5	Time (days)	250	Time to export (days)	81
Cost (% of income per capita)	14.4	Cost (% of property value)	5.0	Cost to export (US\$ per container)	4,645
Minimum capital (% of income per capita)	0.0			Documents to import (number)	10
		 Getting credit (rank) 	130	Time to import (days)	85
Dealing with construction permits (rank)	167	Strength of legal rights index (0–10)	7	Cost to import (US\$ per container)	5,180
Procedures (number)	12	Depth of credit information index (0–6)	0		
Time (days)	330	Public registry coverage (% of adults)	0.0	Enforcing contracts (rank)	168
Cost (% of income per capita)	3,247.3	Private bureau coverage (% of adults)	0.0	Procedures (number)	47
				Time (days)	1,642
Getting electricity (rank)	104	Protecting investors (rank)	189	Cost (% of claim)	25.0
Procedures (number)	4	Extent of disclosure index (0–10)	1		
Time (days)	109	Extent of director liability index (0-10)	1	Resolving insolvency (rank)	115
Cost (% of income per capita)	1,731.7	Ease of shareholder suits index (0–10)	1	Time (years)	2.0
		Strength of investor protection index (0–10)	1.0	Cost (% of estate)	25
				Recovery rate (cents on the dollar)	26.5
		Paying taxes (rank)	98		
		Payments (number per year)	20		
		Time (hours per year)	275		
		Total tax rate (% of profit)	36.3		

Europe & Central Asia		GNI per capita (US\$)	4,090
			3.2
Registering property (rank)	119	Trading across borders (rank)	85
Procedures (number)	6	Documents to export (number)	7
Time (days)	33	Time to export (days)	19
Cost (% of property value)	11.1	Cost to export (US\$ per container)	745
		Documents to import (number)	8
Getting credit (rank)	13	Time to import (days)	18
Strength of legal rights index (0–10)	9	Cost to import (US\$ per container)	730
Depth of credit information index (0–6)	5		
Public registry coverage (% of adults)	13.1	Enforcing contracts (rank)	124
Private bureau coverage (% of adults)	0.0	Procedures (number)	39
-		Time (days)	525
Protecting investors (rank)	14	Cost (% of claim)	35.7
Extent of disclosure index (0–10)	7		
Extent of director liability index (0–10)	9	Resolving insolvency (rank)	62
Ease of shareholder suits index (0–10)	6	Time (years)	2.0
Strength of investor protection index (0–10)	7.3	Cost (% of estate)	10
		Recovery rate (cents on the dollar)	40.7
Paying taxes (rank)	146	, . , , , , , , , , , , , , , , , , , ,	
Payments (number per year)	42		
, , , , ,	357		
	31.7		
	Upper middle income Registering property (rank) Procedures (number) Time (days) Cost (% of property value) Getting credit (rank) Strength of legal rights index (0–10) Depth of credit information index (0–6) Public registry coverage (% of adults) Private bureau coverage (% of adults) Protecting investors (rank) Extent of disclosure index (0–10) Extent of director liability index (0–10) Ease of shareholder suits index (0–10) Strength of investor protection index (0–10)	Upper middle income Registering property (rank) 119 Procedures (number) 6 Time (days) 33 Cost (% of property value) 11.1 Getting credit (rank) Strength of legal rights index (0–10) 9 Depth of credit information index (0–6) 5 Public registry coverage (% of adults) 13.1 Private bureau coverage (% of adults) 0.0 Protecting investors (rank) 14 Extent of disclosure index (0–10) 7 Extent of disclosure index (0–10) 9 Ease of shareholder suits index (0–10) 7.3 V Paying taxes (rank) 146 Payments (number per year) 42 Time (hours per year) 357	Upper middle income Population (m) Registering property (rank) 119 Trading across borders (rank) Procedures (number) 6 Documents to export (number) Time (days) 33 Time to export (days) Cost (% of property value) 11.1 Cost to export (US\$ per container) Documents to import (number) Getting credit (rank) 13 Time to import (days) Strength of legal rights index (0–10) 9 Cost to import (US\$ per container) Depth of credit information index (0–6) 5 5 Public registry coverage (% of adults) 13.1 Enforcing contracts (rank) Private bureau coverage (% of adults) 0.0 Procedures (number) Time (days) 0.0 Procedures (number) Extent of disclosure index (0–10) 7 7 Extent of director liability index (0–10) 7 7 Extent of director protection index (0–10) 7.3 Cost (% of estate) Recovery rate (cents on the dollar) 7 8 V Paying taxes (rank) 146 Paying taxes (rank) 146 7

		✓ Reform making	g it easier to d	o business 🛛 🗴 Reform making it more diffi	cult to do business
ALGERIA Ease of doing business (rank)	153	Middle East & North Africa Upper middle income		GNI per capita (US\$) Population (m)	4,110 38.5
Starting a business (rank)	164	Registering property (rank)	176	Trading across borders (rank)	133
Procedures (number)	14	Procedures (number)	10	Documents to export (number)	8
Time (days)	25	Time (days)	63	Time to export (days)	17
Cost (% of income per capita)	12.4	Cost (% of property value)	7.1	Cost to export (US\$ per container)	1,270
Minimum capital (% of income per capita)	28.6			Documents to import (number)	9
		Getting credit (rank)	130	Time to import (days)	27
Dealing with construction permits (rank)	147	Strength of legal rights index (0–10)	3	Cost to import (US\$ per container)	1,330
Procedures (number)	19	Depth of credit information index (0–6)	4		
Time (days)	241	Public registry coverage (% of adults)	2.4	Enforcing contracts (rank)	129
Cost (% of income per capita)	60.1	Private bureau coverage (% of adults)	0.0	Procedures (number)	45
				Time (days)	630
Getting electricity (rank)	148	Protecting investors (rank)	98	Cost (% of claim)	21.9
Procedures (number)	5	Extent of disclosure index (0–10)	5		
Time (days)	180	Extent of director liability index (0–10)	6	Resolving insolvency (rank)	60
Cost (% of income per capita)	1,562.9	Ease of shareholder suits index (0–10)	4	Time (years)	2.5
		Strength of investor protection index (0–10)	5.0	Cost (% of estate)	7
				Recovery rate (cents on the dollar)	41.7
		Paying taxes (rank)	174	-	
		Payments (number per year)	29		

ANGOLA		Sub-Saharan Africa		GNI per capita (US\$)	4,580
Ease of doing business (rank)	179	Upper middle income		Population (m)	20.8
Starting a business (rank)	178	Registering property (rank)	132	* Trading across borders (rank)	169
Procedures (number)	8	Procedures (number)	7	Documents to export (number)	10
Time (days)	66	Time (days)	191	Time to export (days)	40
Cost (% of income per capita)	130.1	Cost (% of property value)	3.0	Cost to export (US\$ per container)	1,860
Minimum capital (% of income per capita)	21.8			Documents to import (number)	9
		Getting credit (rank)	130	Time to import (days)	43
Dealing with construction permits (rank)	65	Strength of legal rights index (0–10)	3	Cost to import (US\$ per container)	2,700
Procedures (number)	12	Depth of credit information index (0–6)	4		
Time (days)	204	Public registry coverage (% of adults)	2.4	Enforcing contracts (rank)	187
Cost (% of income per capita)	28.6	Private bureau coverage (% of adults)	0.0	Procedures (number)	46
				Time (days)	1,296
Getting electricity (rank)	170	Protecting investors (rank)	80	Cost (% of claim)	44.4
Procedures (number)	7	Extent of disclosure index (0–10)	4		
Time (days)	145	Extent of director liability index (0–10)	6	Resolving insolvency (rank)	189
Cost (% of income per capita)	689.7	Ease of shareholder suits index (0–10)	6	Time (years)	NO PRACTICE
		Strength of investor protection index (0–10)	5.3	Cost (% of estate)	NO PRACTICE
				Recovery rate (cents on the dollar)	0.0
		Paying taxes (rank)	155		
		Payments (number per year)	30		
		Time (hours per year)	282		
		Total tax rate (% of profit)	52.1		

Time (hours per year) Total tax rate (% of profit)

	Latin America & Caribbean		GNI per capita (US\$)	12,640
71				0.1
92	Registering property (rank)	128	Trading across borders (rank)	93
8	Procedures (number)	7	Documents to export (number)	5
21	Time (days)	26	Time to export (days)	16
10.5	Cost (% of property value)	10.8	Cost to export (US\$ per container)	1,090
0.0			Documents to import (number)	7
	Getting credit (rank)	130	Time to import (days)	23
21	Strength of legal rights index (0–10)	7	Cost to import (US\$ per container)	1,520
10	Depth of credit information index (0–6)	0		
134	Public registry coverage (% of adults)	0.0	Enforcing contracts (rank)	65
22.5	Private bureau coverage (% of adults)	0.0	Procedures (number)	44
	-		Time (days)	351
20	Protecting investors (rank)	34	Cost (% of claim)	22.7
4	Extent of disclosure index (0-10)	4		
42	Extent of director liability index (0–10)	8	Resolving insolvency (rank)	80
126.2	Ease of shareholder suits index (0–10)	7	Time (years)	3.0
	Strength of investor protection index (0–10)	6.3	Cost (% of estate)	7
	2		Recovery rate (cents on the dollar)	35.9
	Paying taxes (rank)	151		
	Payments (number per year)	57		
	Time (hours per year)	207		
	Total tax rate (% of profit)	41.0		
	92 8 21 10.5 0.0 21 10 134 22.5 20 4 42	92 Registering property (rank) 8 Procedures (number) 21 Time (days) 10.5 Cost (% of property value) 0.0 Getting credit (rank) 21 Strength of legal rights index (0–10) 10 Depth of credit information index (0–6) 134 Public registry coverage (% of adults) 22.5 Private bureau coverage (% of adults) 20 Protecting investors (rank) 4 Extent of disclosure index (0–10) 126.2 Ease of shareholder suits index (0–10) Strength of investor protection index (0–10) Strength of investor protection index (0–10) Final taxes (rank) Paying taxes (rank) Payments (number per year)	71High income92Registering property (rank)1288Procedures (number)721Time (days)2610.5Cost (% of property value)10.80.0Getting credit (rank)13021Strength of legal rights index (0–10)710Depth of credit information index (0–6)0134Public registry coverage (% of adults)0.020Protecting investors (rank)344Extent of disclosure index (0–10)442Extent of director liability index (0–10)7126.2Ease of shareholder suits index (0–10)7135Strength of investor protection index (0–10)6.3146.2Paying taxes (rank)151Payments (number per year)5757Time (hours per year)207	71 High income Population (m) 92 Registering property (rank) 128 Trading across borders (rank) 8 Procedures (number) 7 Documents to export (number) 21 Time (days) 26 Time to export (days) 10.5 Cost (% of property value) 10.8 Cost to export (US\$ per container) Documents to import (number) 0.0 Getting credit (rank) 130 Time to import (days) 21 Strength of legal rights index (0–10) 7 Cost to import (days) 21 Strength of legal rights index (0–6) 0 0 134 Public registry coverage (% of adults) 0.0 Enforcing contracts (rank) 22.5 Private bureau coverage (% of adults) 0.0 Procedures (number) 20 Protecting investors (rank) 34 Cost (% of claim) 4 Extent of disclosure index (0–10) 4 Resolving insolvency (rank) 126.2 Ease of shareholder suits index (0–10) 7 Time (years) 126.2 Ease of shareholder suits index (0–10) 7 Time (years) 126.2 Ease of shareholder suits index (0–10) 7 Tim

Reform making it eas o do bur . . . difficult to do b

451 71.9

107.8

38.8

			5	2	
ARGENTINA		Latin America & Caribbean		GNI per capita (US\$)	9,740
Ease of doing business (rank)	126	Upper middle income		Population (m)	41.1
× Starting a business (rank)	164	Registering property (rank)	138	✓ Trading across borders (rank)	129
Procedures (number)	14	Procedures (number)	7	Documents to export (number)	6
Time (days)	25	Time (days)	53.5	Time to export (days)	12
Cost (% of income per capita)	19.9	Cost (% of property value)	6.6	Cost to export (US\$ per container)	1,650
Minimum capital (% of income per capita)	5.7			Documents to import (number)	8
		Getting credit (rank)	73	Time to import (days)	30
Dealing with construction permits (rank)	181	Strength of legal rights index (0–10)	4	Cost to import (US\$ per container)	2,260
Procedures (number)	24	Depth of credit information index (0–6)	6		
Time (days)	365	Public registry coverage (% of adults)	41.9	Enforcing contracts (rank)	57
Cost (% of income per capita)	234.1	Private bureau coverage (% of adults)	100.0	Procedures (number)	36
				Time (days)	590
Getting electricity (rank)	80	Protecting investors (rank)	98	Cost (% of claim)	20.5
Procedures (number)	6	Extent of disclosure index (0-10)	7		
Time (days)	91	Extent of director liability index (0-10)	2	Resolving insolvency (rank)	97
Cost (% of income per capita)	40.3	Ease of shareholder suits index (0–10)	6	Time (years)	2.8
		Strength of investor protection index (0-10)	5.0	Cost (% of estate)	12
				Recovery rate (cents on the dollar)	30.8
		Paying taxes (rank)	153		
		Payments (number per year)	9		
		Time (hours per year)	405		

Total tax rate (% of profit)

ARMENIA		Europe & Central Asia		GNI per capita (US\$)	3,72
Ease of doing business (rank)	37	Lower middle income		Population (m)	3.
Starting a business (rank)	6	Registering property (rank)	5	Trading across borders (rank)	11
Procedures (number)	2	Procedures (number)	3	Documents to export (number)	
lime (days)	4	Time (days)	7	Time to export (days)	
Cost (% of income per capita)	1.1	Cost (% of property value)	0.1	Cost to export (US\$ per container)	1,8
1inimum capital (% of income per capita)	0.0			Documents to import (number)	
		Getting credit (rank)	42	Time to import (days)	
ealing with construction permits (rank)	79	Strength of legal rights index (0–10)	6	Cost to import (US\$ per container)	2,1
rocedures (number)	21	Depth of credit information index (0–6)	6		
me (days)	84	Public registry coverage (% of adults)	21.9	Enforcing contracts (rank)	1
ost (% of income per capita)	68.4	Private bureau coverage (% of adults)	63.8	Procedures (number)	
		-		Time (days)	5
etting electricity (rank)	109	Protecting investors (rank)	22	Cost (% of claim)	1
rocedures (number)	5	Extent of disclosure index (0–10)	6		
me (days)	242	Extent of director liability index (0–10)	6	Resolving insolvency (rank)	
ost (% of income per capita)	98.9	Ease of shareholder suits index (0–10)	8	Time (years)	
		Strength of investor protection index (0–10)	6.7	Cost (% of estate)	
		J		Recovery rate (cents on the dollar)	3
		✓ Paying taxes (rank)	103	-	
		Payments (number per year)	10		
		Time (hours per year)	380		
		Total tax rate (0/ of profit)	20.0		

AUSTRALIA		OECD high income		GNI per capita (US\$)	59,570
Ease of doing business (rank)	11	High income		Population (m)	22.7
Starting a business (rank)	4	Registering property (rank)	40	Trading across borders (rank)	46
Procedures (number)	3	Procedures (number)	5	Documents to export (number)	5
Time (days)	2.5	Time (days)	4.5	Time to export (days)	9
Cost (% of income per capita)	0.7	Cost (% of property value)	5.0	Cost to export (US\$ per container)	1,150
Minimum capital (% of income per capita)	0.0			Documents to import (number)	7
		✓ Getting credit (rank)	3	Time to import (days)	8
Dealing with construction permits (rank)	10	Strength of legal rights index (0–10)	10	Cost to import (US\$ per container)	1,170
Procedures (number)	11	Depth of credit information index (0–6)	5		
Time (days)	112	Public registry coverage (% of adults)	0.0	Enforcing contracts (rank)	14
Cost (% of income per capita)	13.3	Private bureau coverage (% of adults)	100.0	Procedures (number)	28
				Time (days)	395
Getting electricity (rank)	34	Protecting investors (rank)	68	Cost (% of claim)	21.8
Procedures (number)	5	Extent of disclosure index (0–10)	8		
Time (days)	75	Extent of director liability index (0-10)	2	Resolving insolvency (rank)	18
Cost (% of income per capita)	8.7	Ease of shareholder suits index (0–10)	7	Time (years)	1.0
		Strength of investor protection index (0–10)	5.7	Cost (% of estate)	8
				Recovery rate (cents on the dollar)	81.3
		Paying taxes (rank)	44		
		Payments (number per year)	11		
		Time (hours per year)	105		
		Total tax rate (% of profit)	47.0		

40.0

AUSTRIA		OECD high income		GNI per capita (US\$)	48,160
Ease of doing business (rank)	30	High income		Population (m)	8.5
Starting a business (rank)	138	Registering property (rank)	36	Trading across borders (rank)	19
Procedures (number)	8	Procedures (number)	3	Documents to export (number)	3
Time (days)	25	Time (days)	20.5	Time to export (days)	9
Cost (% of income per capita)	4.8	Cost (% of property value)	4.6	Cost to export (US\$ per container)	1,090
Minimum capital (% of income per capita)	47.8			Documents to import (number)	4
		Getting credit (rank)	28	Time to import (days)	8
Dealing with construction permits (rank)	94	Strength of legal rights index (0–10)	7	Cost to import (US\$ per container)	1,155
Procedures (number)	13	Depth of credit information index (0–6)	6		
Time (days)	194	Public registry coverage (% of adults)	1.7	Enforcing contracts (rank)	6
Cost (% of income per capita)	55.8	Private bureau coverage (% of adults)	51.8	Procedures (number)	25
				Time (days)	397
Getting electricity (rank)	28	Protecting investors (rank)	98	Cost (% of claim)	18.0
Procedures (number)	5	Extent of disclosure index (0–10)	5		
Time (days)	23	Extent of director liability index (0-10)	5	Resolving insolvency (rank)	14
Cost (% of income per capita)	101.7	Ease of shareholder suits index (0–10)	5	Time (years)	1.1
		Strength of investor protection index (0–10)	5.0	Cost (% of estate)	10
				Recovery rate (cents on the dollar)	82.4
		Paying taxes (rank)	79		
		Payments (number per year)	12		
		Time (hours per year)	166		

AZERBAIJAN		Europe & Central Asia		GNI per capita (US\$)	6,050
Ease of doing business (rank)	70	Upper middle income		Population (m)	9.3
Starting a business (rank)	10	Registering property (rank)	13	 Trading across borders (rank) 	168
Procedures (number)	3	Procedures (number)	4	Documents to export (number)	9
Time (days)	7	Time (days)	11	Time to export (days)	28
Cost (% of income per capita)	1.0	Cost (% of property value)	0.5	Cost to export (US\$ per container)	3,540
Minimum capital (% of income per capita)	0.0			Documents to import (number)	11
		Getting credit (rank)	55	Time to import (days)	25
Dealing with construction permits (rank)	180	Strength of legal rights index (0–10)	6	Cost to import (US\$ per container)	3,560
Procedures (number)	28	Depth of credit information index (0–6)	5		
Time (days)	212	Public registry coverage (% of adults)	23.0	Enforcing contracts (rank)	28
Cost (% of income per capita)	282.3	Private bureau coverage (% of adults)	0.0	Procedures (number)	40
				Time (days)	237
Getting electricity (rank)	181	Protecting investors (rank)	22	Cost (% of claim)	18.5
Procedures (number)	9	Extent of disclosure index (0–10)	7		
Time (days)	241	Extent of director liability index (0-10)	5	Resolving insolvency (rank)	86
Cost (% of income per capita)	570.8	Ease of shareholder suits index (0–10)	8	Time (years)	2.3
		Strength of investor protection index (0–10)	6.7	Cost (% of estate)	8
				Recovery rate (cents on the dollar)	34.0
		Paying taxes (rank)	77		
		Payments (number per year)	18		
		Time (hours per year)	214		

Total tax rate (% of profit)

Total tax rate (% of profit)

BAHAMAS, THE		Latin America & Caribbean		GNI per capita (US\$)	22,833
Ease of doing business (rank)	84	High income		Population (m)	0.4
Starting a business (rank)	83	✓ Registering property (rank)	182	Trading across borders (rank)	72
Procedures (number)	7	Procedures (number)	7	Documents to export (number)	5
Time (days)	23.5	Time (days)	122	Time to export (days)	19
Cost (% of income per capita)	10.4	Cost (% of property value)	12.1	Cost to export (US\$ per container)	1,005
Minimum capital (% of income per capita)	0.0			Documents to import (number)	5
		Getting credit (rank)	86	Time to import (days)	13
Dealing with construction permits (rank)	75	Strength of legal rights index (0–10)	9	Cost to import (US\$ per container)	1,770
Procedures (number)	14	Depth of credit information index (0–6)	0		
Time (days)	178	Public registry coverage (% of adults)	0.0	Enforcing contracts (rank)	125
Cost (% of income per capita)	28.2	Private bureau coverage (% of adults)	0.0	Procedures (number)	49
				Time (days)	427
Getting electricity (rank)	45	Protecting investors (rank)	115	Cost (% of claim)	28.9
Procedures (number)	5	Extent of disclosure index (0–10)	2		
Time (days)	67	Extent of director liability index (0–10)	5	 Resolving insolvency (rank) 	32
Cost (% of income per capita)	102.1	Ease of shareholder suits index (0–10)	7	Time (years)	3.0
		Strength of investor protection index (0–10)	4.7	Cost (% of estate)	12
				Recovery rate (cents on the dollar)	63.5
		Paying taxes (rank)	45		
		Payments (number per year)	18		
		Time (hours per year)	58		
		Total tax rate (% of profit)	46.6		

36

13.5

35.0

BAHRAIN		Middle East & North Africa		GNI per capita (US\$)	23,477
Ease of doing business (rank)	46	High income		Population (m)	1.3
Starting a business (rank)	99	Registering property (rank)	32	Trading across borders (rank)	81
Procedures (number)	7	Procedures (number)	2	Documents to export (number)	
Time (days)	9	Time (days)	31	Time to export (days)	1
Cost (% of income per capita)	0.9	Cost (% of property value)	2.7	Cost to export (US\$ per container)	95
Minimum capital (% of income per capita)	226.6			Documents to import (number)	
		✓ Getting credit (rank)	130	Time to import (days)	1
Dealing with construction permits (rank)	4	Strength of legal rights index (0–10)	3	Cost to import (US\$ per container)	99
Procedures (number)	12	Depth of credit information index (0–6)	4		
Time (days)	60	Public registry coverage (% of adults)	0.0	Enforcing contracts (rank)	12
Cost (% of income per capita)	9.3	Private bureau coverage (% of adults)	26.0	Procedures (number)	4
				Time (days)	63
Getting electricity (rank)	52	Protecting investors (rank)	115	Cost (% of claim)	14.
Procedures (number)	5	Extent of disclosure index (0–10)	8		
Time (days)	90	Extent of director liability index (0–10)	4	Resolving insolvency (rank)	2
Cost (% of income per capita)	55.5	Ease of shareholder suits index (0–10)	2	Time (years)	2
		Strength of investor protection index (0–10)	4.7	Cost (% of estate)	1
				Recovery rate (cents on the dollar)	67
		Paying taxes (rank)	7		
		Payments (number per year)	13		

Time (hours per year)

Total tax rate (% of profit)

BANGLADESH		South Asia		GNI per capita (US\$)	840
Ease of doing business (rank)	130	Low income		Population (m)	154.7
Starting a business (rank)	74	Registering property (rank)	177	Trading across borders (rank)	130
Procedures (number)	7	Procedures (number)	8	Documents to export (number)	6
Time (days)	10.5	Time (days)	245	Time to export (days)	25
Cost (% of income per capita)	19.9	Cost (% of property value)	6.7	Cost to export (US\$ per container)	1,075
Minimum capital (% of income per capita)	0.0			Documents to import (number)	8
		Getting credit (rank)	86	Time to import (days)	35
Dealing with construction permits (rank)	93	Strength of legal rights index (0–10)	7	Cost to import (US\$ per container)	1,470
Procedures (number)	11	Depth of credit information index (0–6)	2		
Time (days)	201	Public registry coverage (% of adults)	0.8	Enforcing contracts (rank)	185
Cost (% of income per capita)	110.3	Private bureau coverage (% of adults)	0.0	Procedures (number)	41
				Time (days)	1,442
Getting electricity (rank)	189	Protecting investors (rank)	22	Cost (% of claim)	66.8
Procedures (number)	9	Extent of disclosure index (0–10)	6		
Time (days)	404	Extent of director liability index (0-10)	7	Resolving insolvency (rank)	115
Cost (% of income per capita)	4,483.4	Ease of shareholder suits index (0–10)	7	Time (years)	4.0
		Strength of investor protection index (0–10)	6.7	Cost (% of estate)	:
				Recovery rate (cents on the dollar)	25.
		Paying taxes (rank)	100		
		Payments (number per year)	20		
		Time (hours per year)	302		

BARBADOS		Latin America & Caribbean		GNI per capita (US\$)	16,152
Ease of doing business (rank)	91	High income		Population (m)	0.3
Starting a business (rank)	77	Registering property (rank)	142	Trading across borders (rank)	30
Procedures (number)	8	Procedures (number)	6	Documents to export (number)	5
Time (days)	18	Time (days)	153	Time to export (days)	9
Cost (% of income per capita)	7.2	Cost (% of property value)	5.6	Cost to export (US\$ per container)	810
Minimum capital (% of income per capita)	0.0			Documents to import (number)	5
		Getting credit (rank)	86	Time to import (days)	8
Dealing with construction permits (rank)	56	Strength of legal rights index (0–10)	9	Cost to import (US\$ per container)	1,615
Procedures (number)	10	Depth of credit information index (0–6)	0		
Time (days)	442	Public registry coverage (% of adults)	0.0	Enforcing contracts (rank)	110
Cost (% of income per capita)	8.3	Private bureau coverage (% of adults)	0.0	Procedures (number)	38
				Time (days)	1,340
Getting electricity (rank)	83	Protecting investors (rank)	170	Cost (% of claim)	19.7
Procedures (number)	7	Extent of disclosure index (0–10)	2		
Time (days)	65	Extent of director liability index (0-10)	1	Resolving insolvency (rank)	28
Cost (% of income per capita)	60.9	Ease of shareholder suits index (0–10)	6	Time (years)	1.8
		Strength of investor protection index (0–10)	3.0	Cost (% of estate)	15
				Recovery rate (cents on the dollar)	65.1
		Paying taxes (rank)	112		
		Payments (number per year)	28		
		Time (hours per year)	237		
		Total tax rate (% of profit)	40.8		

BELARUS		Europe & Central Asia		GNI per capita (US\$)	6,530
Ease of doing business (rank)	63	Upper middle income		Population (m)	9.5
Starting a business (rank)	15	✓ Registering property (rank)	3	Trading across borders (rank)	149
Procedures (number)	5	Procedures (number)	2	Documents to export (number)	9
Time (days)	9	Time (days)	4	Time to export (days)	15
Cost (% of income per capita)	0.8	Cost (% of property value)	0.0	Cost to export (US\$ per container)	1,510
Minimum capital (% of income per capita)	0.0			Documents to import (number)	10
		Getting credit (rank)	109	Time to import (days)	30
Dealing with construction permits (rank)	30	Strength of legal rights index (0–10)	3	Cost to import (US\$ per container)	2,315
Procedures (number)	12	Depth of credit information index (0–6)	5		
Time (days)	128	Public registry coverage (% of adults)	60.3	Enforcing contracts (rank)	13
Cost (% of income per capita)	21.3	Private bureau coverage (% of adults)	0.0	Procedures (number)	29
				Time (days)	275
Getting electricity (rank)	168	Protecting investors (rank)	98	Cost (% of claim)	23.4
Procedures (number)	7	Extent of disclosure index (0–10)	7		
Time (days)	161	Extent of director liability index (0–10)	0	Resolving insolvency (rank)	74
Cost (% of income per capita)	431.7	Ease of shareholder suits index (0–10)	8	Time (years)	3.0
		Strength of investor protection index (0–10)	5.0	Cost (% of estate)	22
				Recovery rate (cents on the dollar)	36.9
		Paying taxes (rank)	133	-	
		Payments (number per year)	10		

Time (hours per year) Total tax rate (% of profit)

BELGIUM		OECD high income		GNI per capita (US\$)	44,990
Ease of doing business (rank)	36	High income		Population (m)	11.1
Starting a business (rank)	49	Registering property (rank)	180	Trading across borders (rank)	28
Procedures (number)	3	Procedures (number)	8	Documents to export (number)	4
ïme (days)	4	Time (days)	64	Time to export (days)	9
Cost (% of income per capita)	5.2	Cost (% of property value)	12.7	Cost to export (US\$ per container)	1,240
/inimum capital (% of income per capita)	18.2			Documents to import (number)	4
		Getting credit (rank)	73	Time to import (days)	8
Dealing with construction permits (rank)	100	Strength of legal rights index (0–10)	6	Cost to import (US\$ per container)	1,400
rocedures (number)	13	Depth of credit information index (0–6)	4		
ime (days)	214	Public registry coverage (% of adults)	96.2	Enforcing contracts (rank)	16
Cost (% of income per capita)	54.3	Private bureau coverage (% of adults)	0.0	Procedures (number)	26
				Time (days)	505
Getting electricity (rank)	90	Protecting investors (rank)	16	Cost (% of claim)	17.7
Procedures (number)	6	Extent of disclosure index (0-10)	8		
ime (days)	88	Extent of director liability index (0–10)	6	Resolving insolvency (rank)	6
Cost (% of income per capita)	92.5	Ease of shareholder suits index (0–10)	7	Time (years)	0.9
		Strength of investor protection index (0–10)	7.0	Cost (% of estate)	4
				Recovery rate (cents on the dollar)	89.0
		Paying taxes (rank)	76		
		Payments (number per year)	11		
		Time (hours per year)	160		

Total tax rate (% of profit)

Total tax rate (% of profit)

319

54.0

57.5

33.2

BELIZE		Latin America & Caribbean		GNI per capita (US\$)	4,180
Ease of doing business (rank)	106	Upper middle income		Population (m)	0.3
Starting a business (rank)	167	Registering property (rank)	143	Trading across borders (rank)	101
Procedures (number)	9	Procedures (number)	8	Documents to export (number)	5
Time (days)	44	Time (days)	60	Time to export (days)	17
Cost (% of income per capita)	46.3	Cost (% of property value)	4.8	Cost to export (US\$ per container)	1,355
Minimum capital (% of income per capita)	0.0			Documents to import (number)	7
		Getting credit (rank)	130	Time to import (days)	19
Dealing with construction permits (rank)	16	Strength of legal rights index (0–10)	7	Cost to import (US\$ per container)	1,580
Procedures (number)	8	Depth of credit information index (0–6)	0		
Time (days)	91	Public registry coverage (% of adults)	0.0	Enforcing contracts (rank)	173
Cost (% of income per capita)	87.4	Private bureau coverage (% of adults)	0.0	Procedures (number)	51
				Time (days)	892
Getting electricity (rank)	57	Protecting investors (rank)	128	Cost (% of claim)	27.5
Procedures (number)	5	Extent of disclosure index (0–10)	3		
Time (days)	66	Extent of director liability index (0-10)	4	Resolving insolvency (rank)	30
Cost (% of income per capita)	357.5	Ease of shareholder suits index (0–10)	6	Time (years)	1.0
		Strength of investor protection index (0–10)	4.3	Cost (% of estate)	23
				Recovery rate (cents on the dollar)	64.5
		Paying taxes (rank)	48	· · · · ·	
		Payments (number per year)	29		
		Time (hours per year)	147		

40.8

			ig it cusici to u		cure to do busines
BENIN		Sub-Saharan Africa		GNI per capita (US\$)	750
Ease of doing business (rank)	174	Low income		Population (m)	10.1
✓ Starting a business (rank)	139	Registering property (rank)	137	✓ Trading across borders (rank)	119
Procedures (number)	4	Procedures (number)	4	Documents to export (number)	6
Time (days)	15	Time (days)	120	Time to export (days)	26
Cost (% of income per capita)	122.7	Cost (% of property value)	11.7	Cost to export (US\$ per container)	1,030
Minimum capital (% of income per capita)	261.2			Documents to import (number)	7
		Getting credit (rank)	130	Time to import (days)	27
Dealing with construction permits (rank)	95	Strength of legal rights index (0–10)	6	Cost to import (US\$ per container)	1,520
Procedures (number)	11	Depth of credit information index (0–6)	1		
Time (days)	188	Public registry coverage (% of adults)	10.1	Enforcing contracts (rank)	181
Cost (% of income per capita)	165.3	Private bureau coverage (% of adults)	0.0	Procedures (number)	42
				Time (days)	795
Getting electricity (rank)	160	Protecting investors (rank)	157	Cost (% of claim)	64.7
Procedures (number)	5	Extent of disclosure index (0–10)	6		
Time (days)	158	Extent of director liability index (0–10)	1	Resolving insolvency (rank)	140
Cost (% of income per capita)	16,321.0	Ease of shareholder suits index (0–10)	3	Time (years)	4.0
		Strength of investor protection index (0–10)	3.3	Cost (% of estate)	22
				Recovery rate (cents on the dollar)	18.1
		Paying taxes (rank)	179		
		Payments (number per year)	55		
		Time (hours per year)	270		
		Total tax rate (% of profit)	65.9		

BHUTAN		South Asia		GNI per capita (US\$)	2,420
Ease of doing business (rank)	141	Lower middle income		Population (m)	0.7
Starting a business (rank)	86	Registering property (rank)	86	Trading across borders (rank)	172
Procedures (number)	8	Procedures (number)	3	Documents to export (number)	ç
Time (days)	32	Time (days)	92	Time to export (days)	38
Cost (% of income per capita)	5.0	Cost (% of property value)	5.0	Cost to export (US\$ per container)	2,230
Minimum capital (% of income per capita)	0.0			Documents to import (number)	12
		Getting credit (rank)	109	Time to import (days)	38
Dealing with construction permits (rank)	132	Strength of legal rights index (0–10)	3	Cost to import (US\$ per container)	2,330
Procedures (number)	22	Depth of credit information index (0–6)	5		
Time (days)	150	Public registry coverage (% of adults)	15.6	Enforcing contracts (rank)	37
Cost (% of income per capita)	77.6	Private bureau coverage (% of adults)	0.0	Procedures (number)	47
				Time (days)	225
Getting electricity (rank)	91	Protecting investors (rank)	147	Cost (% of claim)	0.
Procedures (number)	5	Extent of disclosure index (0–10)	4		
Time (days)	82	Extent of director liability index (0–10)	3	Resolving insolvency (rank)	189
Cost (% of income per capita)	693.1	Ease of shareholder suits index (0–10)	4	Time (years)	NO PRACTIC
		Strength of investor protection index (0–10)	3.7	Cost (% of estate)	NO PRACTIC
				Recovery rate (cents on the dollar)	0.0
		Paying taxes (rank)	104		
		Payments (number per year)	19		
		Time (hours per year)	274		

Total tax rate (% of profit)

BOLIVIA		Latin America & Caribbean		GNI per capita (US\$)	2,220
Ease of doing business (rank)	162	Lower middle income		Population (m)	10.5
Starting a business (rank)	180	Registering property (rank)	144	Trading across borders (rank)	126
Procedures (number)	15	Procedures (number)	7	Documents to export (number)	7
Time (days)	49	Time (days)	91	Time to export (days)	21
Cost (% of income per capita)	71.6	Cost (% of property value)	4.7	Cost to export (US\$ per container)	1,440
Minimum capital (% of income per capita)	1.8			Documents to import (number)	6
		Getting credit (rank)	130	Time to import (days)	24
Dealing with construction permits (rank)	136	Strength of legal rights index (0–10)	1	Cost to import (US\$ per container)	1,745
Procedures (number)	16	Depth of credit information index (0–6)	6		
Time (days)	275.5	Public registry coverage (% of adults)	14.1	Enforcing contracts (rank)	131
Cost (% of income per capita)	61.4	Private bureau coverage (% of adults)	36.5	Procedures (number)	40
				Time (days)	591
Getting electricity (rank)	128	Protecting investors (rank)	138	Cost (% of claim)	33.2
Procedures (number)	8	Extent of disclosure index (0–10)	1		
Time (days)	42	Extent of director liability index (0-10)	5	Resolving insolvency (rank)	67
Cost (% of income per capita)	952.3	Ease of shareholder suits index (0–10)	6	Time (years)	1.8
		Strength of investor protection index (0–10)	4.0	Cost (% of estate)	15
				Recovery rate (cents on the dollar)	38.9
		Paying taxes (rank)	185	* • • •	
		Payments (number per year)	42		
		Time (hours per year)	1,025		
		Total tax rate (% of profit)	83.4		

✓ Reform making it easier to do business	$m{\kappa}$ Reform making it more difficult to do business
--	--

BOSNIA AND HERZEGOVINA		Europe & Central Asia		GNI per capita (US\$)	4,650
Ease of doing business (rank)	131	Upper middle income		Population (m)	3.8
Starting a business (rank)	174	Registering property (rank)	96	Trading across borders (rank)	107
Procedures (number)	11	Procedures (number)	7	Documents to export (number)	8
Time (days)	37	Time (days)	25	Time to export (days)	16
Cost (% of income per capita)	14.9	Cost (% of property value)	5.3	Cost to export (US\$ per container)	1,260
Minimum capital (% of income per capita)	29.1			Documents to import (number)	8
		Getting credit (rank)	73	Time to import (days)	13
Dealing with construction permits (rank)	175	Strength of legal rights index (0–10)	5	Cost to import (US\$ per container)	1,200
Procedures (number)	17	Depth of credit information index (0–6)	5		
Time (days)	179	Public registry coverage (% of adults)	39.1	Enforcing contracts (rank)	115
Cost (% of income per capita)	1,100.2	Private bureau coverage (% of adults)	4.9	Procedures (number)	37
				Time (days)	595
Getting electricity (rank)	164	Protecting investors (rank)	115	Cost (% of claim)	34.0
Procedures (number)	8	Extent of disclosure index (0–10)	3		
Time (days)	125	Extent of director liability index (0-10)	6	Resolving insolvency (rank)	77
Cost (% of income per capita)	492.4	Ease of shareholder suits index (0–10)	5	Time (years)	3.3
		Strength of investor protection index (0–10)	4.7	Cost (% of estate)	9
				Recovery rate (cents on the dollar)	36.0
		✗ Paying taxes (rank)	135	-	
		Payments (number per year)	40		
		Time (hours per year)	407		
		Total tax rate (% of profit)	25.5		

BOTSWANA		Sub-Saharan Africa		GNI per capita (US\$)	7,720
Ease of doing business (rank)	56	Upper middle income		Population (m)	2.0
Starting a business (rank)	96	Registering property (rank)	41	Trading across borders (rank)	145
Procedures (number)	90	Procedures (number)	41	Documents to export (number)	6
Time (days)	60	Time (days)	15	Time to export (days)	27
			5.1		
Cost (% of income per capita)	1.2	Cost (% of property value)	5. I	Cost to export (US\$ per container)	3,045
Minimum capital (% of income per capita)	0.0		70	Documents to import (number)	6
		Getting credit (rank)	73	Time to import (days)	35
 Dealing with construction permits (rank) 	69	Strength of legal rights index (0–10)	6	Cost to import (US\$ per container)	3,610
Procedures (number)	21	Depth of credit information index (0–6)	4		
Time (days)	111	Public registry coverage (% of adults)	0.0	Enforcing contracts (rank)	86
Cost (% of income per capita)	17.6	Private bureau coverage (% of adults)	60.7	Procedures (number)	28
				Time (days)	625
Getting electricity (rank)	107	Protecting investors (rank)	52	Cost (% of claim)	39.8
Procedures (number)	5	Extent of disclosure index (0–10)	7		
Time (days)	121	Extent of director liability index (0–10)	8	Resolving insolvency (rank)	34
Cost (% of income per capita)	389.1	Ease of shareholder suits index (0–10)	3	Time (years)	1.7
		Strength of investor protection index $(0-10)$	6.0	Cost (% of estate)	18
				Recovery rate (cents on the dollar)	61.9
		Paying taxes (rank)	47	necovery rate (cents on the donary	01.5
		Payments (number per year)	34		
		Time (hours per year)	152		
		Total tax rate (% of profit)	25.4		

BRAZIL		Latin America & Caribbean		GNI per capita (US\$)	11,630
Ease of doing business (rank)	116	Upper middle income		Population (m)	198.7
Starting a business (rank)	123	Registering property (rank)	107	Trading across borders (rank)	124
Procedures (number)	13	Procedures (number)	14	Documents to export (number)	6
Time (days)	107.5	Time (days)	30	Time to export (days)	13
Cost (% of income per capita)	4.6	Cost (% of property value)	2.6	Cost to export (US\$ per container)	2,215
Minimum capital (% of income per capita)	0.0			Documents to import (number)	8
		Getting credit (rank)	109	Time to import (days)	17
Dealing with construction permits (rank)	130	Strength of legal rights index (0–10)	3	Cost to import (US\$ per container)	2,275
Procedures (number)	15	Depth of credit information index (0–6)	5		
Time (days)	400	Public registry coverage (% of adults)	50.4	Enforcing contracts (rank)	121
Cost (% of income per capita)	34.8	Private bureau coverage (% of adults)	63.4	Procedures (number)	44
				Time (days)	731
Getting electricity (rank)	14	Protecting investors (rank)	80	Cost (% of claim)	16.5
Procedures (number)	4	Extent of disclosure index (0–10)	5		
Time (days)	58	Extent of director liability index (0–10)	8	Resolving insolvency (rank)	135
Cost (% of income per capita)	34.4	Ease of shareholder suits index (0–10)	3	Time (years)	4.0
		Strength of investor protection index (0–10)	5.3	Cost (% of estate)	12
				Recovery rate (cents on the dollar)	19.5
		Paying taxes (rank)	159		
		Payments (number per year)	9		
		Time (hours per year)	2,600		
		Total tax rate (% of profit)	68.3		

 \checkmark Reform making it easier to do business

16.1

 $\pmb{\varkappa}$ Reform making it more difficult to do business

			-	_	
BRUNEI DARUSSALAM		East Asia & Pacific		GNI per capita (US\$)	41,703
Ease of doing business (rank)	59	High income		Population (m)	0.4
Starting a business (rank)	137	Registering property (rank)	116	Trading across borders (rank)	39
Procedures (number)	15	Procedures (number)	7	Documents to export (number)	5
Time (days)	101	Time (days)	298	Time to export (days)	19
Cost (% of income per capita)	9.9	Cost (% of property value)	0.6	Cost to export (US\$ per container)	705
Minimum capital (% of income per capita)	0.0			Documents to import (number)	5
		✓ Getting credit (rank)	55	Time to import (days)	15
Dealing with construction permits (rank)	46	Strength of legal rights index (0–10)	7	Cost to import (US\$ per container)	770
Procedures (number)	22	Depth of credit information index (0–6)	4		
Time (days)	95	Public registry coverage (% of adults)	55.7	Enforcing contracts (rank)	161
Cost (% of income per capita)	3.5	Private bureau coverage (% of adults)	0.0	Procedures (number)	47
				Time (days)	540
Getting electricity (rank)	29	Protecting investors (rank)	115	Cost (% of claim)	36.6
Procedures (number)	5	Extent of disclosure index (0–10)	4		
Time (days)	56	Extent of director liability index (0–10)	2	Resolving insolvency (rank)	48
Cost (% of income per capita)	35.9	Ease of shareholder suits index (0–10)	8	Time (years)	2.5
		Strength of investor protection index (0–10)	4.7	Cost (% of estate)	4
				Recovery rate (cents on the dollar)	47.2
		Paying taxes (rank)	20	-	
		Payments (number per year)	27		
		Time (hours per year)	96		

BULGARIA		Europe & Central Asia		GNI per capita (US\$)	6,870
Ease of doing business (rank)	58	Upper middle income		Population (m)	7.3
Starting a business (rank)	65	Registering property (rank)	62	Trading across borders (rank)	79
Procedures (number)	4	Procedures (number)	7	Documents to export (number)	4
Time (days)	18	Time (days)	14	Time to export (days)	20
Cost (% of income per capita)	1.0	Cost (% of property value)	2.9	Cost to export (US\$ per container)	1,375
Minimum capital (% of income per capita)	0.0			Documents to import (number)	5
		Getting credit (rank)	28	Time to import (days)	17
Dealing with construction permits (rank)	118	Strength of legal rights index (0–10)	9	Cost to import (US\$ per container)	1,365
Procedures (number)	18	Depth of credit information index (0–6)	4		
Time (days)	104	Public registry coverage (% of adults)	61.0	Enforcing contracts (rank)	79
Cost (% of income per capita)	222.9	Private bureau coverage (% of adults)	0.0	Procedures (number)	38
				Time (days)	564
Getting electricity (rank)	135	Protecting investors (rank)	52	Cost (% of claim)	23.8
Procedures (number)	6	Extent of disclosure index (0–10)	10		
Time (days)	130	Extent of director liability index (0-10)	2	Resolving insolvency (rank)	92
Cost (% of income per capita)	320.0	Ease of shareholder suits index (0–10)	6	Time (years)	3.3
		Strength of investor protection index (0–10)	6.0	Cost (% of estate)	9
				Recovery rate (cents on the dollar)	32.6
		Paying taxes (rank)	81		
		Payments (number per year)	13		
		Time (hours per year)	454		
		Total tax rate (% of profit)	27.7		

BURKINA FASO		Sub-Saharan Africa		GNI per capita (US\$)	670
Ease of doing business (rank)	154	Low income		Population (m)	16.5
Starting a business (rank)	125	Registering property (rank)	123	Trading across borders (rank)	174
Procedures (number)	3	Procedures (number)	4	Documents to export (number)	10
Time (days)	13	Time (days)	67	Time to export (days)	41
Cost (% of income per capita)	44.5	Cost (% of property value)	12.3	Cost to export (US\$ per container)	2,455
Minimum capital (% of income per capita)	306.2			Documents to import (number)	9
		Getting credit (rank)	130	Time to import (days)	49
Dealing with construction permits (rank)	60	Strength of legal rights index (0–10)	6	Cost to import (US\$ per container)	4,430
Procedures (number)	12	Depth of credit information index (0–6)	1		
Time (days)	98	Public registry coverage (% of adults)	2.0	Enforcing contracts (rank)	108
Cost (% of income per capita)	329.4	Private bureau coverage (% of adults)	0.0	Procedures (number)	37
				Time (days)	446
Getting electricity (rank)	141	Protecting investors (rank)	147	Cost (% of claim)	81.7
Procedures (number)	4	Extent of disclosure index (0–10)	6		
Time (days)	158	Extent of director liability index (0–10)	1	Resolving insolvency (rank)	117
Cost (% of income per capita)	10,956.6	Ease of shareholder suits index (0–10)	4	Time (years)	4.0
		Strength of investor protection index (0-10)	3.7	Cost (% of estate)	9
				Recovery rate (cents on the dollar)	26.1
		Paying taxes (rank)	160		
		Payments (number per year)	45		
		Time (hours per year)	270		
		Total tax rate (% of profit)	43.9		

BURUNDI		Sub-Saharan Africa		GNI per capita (US\$)	240
Ease of doing business (rank)	140	Low income		Population (m)	9.8
Starting a business (rank)	27	Registering property (rank)	52	✓ Trading across borders (rank)	175
Procedures (number)	3	Procedures (number)	5	Documents to export (number)	9
Time (days)	5	Time (days)	26	Time to export (days)	32
Cost (% of income per capita)	17.5	Cost (% of property value)	3.2	Cost to export (US\$ per container)	2,905
Minimum capital (% of income per capita)	0.0			Documents to import (number)	10
		Getting credit (rank)	170	Time to import (days)	46
Dealing with construction permits (rank)	126	Strength of legal rights index (0–10)	3	Cost to import (US\$ per container)	4,420
Procedures (number)	15	Depth of credit information index (0–6)	1		
Time (days)	99	Public registry coverage (% of adults)	0.3	Enforcing contracts (rank)	177
Cost (% of income per capita)	2,262.8	Private bureau coverage (% of adults)	0.0	Procedures (number)	44
				Time (days)	832
Getting electricity (rank)	161	Protecting investors (rank)	34	Cost (% of claim)	38.6
Procedures (number)	5	Extent of disclosure index (0–10)	8		
Time (days)	158	Extent of director liability index (0-10)	7	Resolving insolvency (rank)	164
Cost (% of income per capita)	20,509.0	Ease of shareholder suits index (0–10)	4	Time (years)	5.0
		Strength of investor protection index (0–10)	6.3	Cost (% of estate)	30
				Recovery rate (cents on the dollar)	7.7
		Paying taxes (rank)	143		
		Payments (number per year)	25		
		Time (hours per year)	274		
		Total tax rate (% of profit)	51.6		

CAMBODIA		East Asia & Pacific		GNI per capita (US\$)	880
Ease of doing business (rank)	137	Low income		Population (m)	14.9
* Starting a business (rank)	184	Registering property (rank)	118	Trading across borders (rank)	114
Procedures (number)	11	Procedures (number)	7	Documents to export (number)	8
Time (days)	104	Time (days)	56	Time to export (days)	22
Cost (% of income per capita)	150.6	Cost (% of property value)	4.4	Cost to export (US\$ per container)	795
Minimum capital (% of income per capita)	27.5			Documents to import (number)	9
		Getting credit (rank)	42	Time to import (days)	24
Dealing with construction permits (rank)	161	Strength of legal rights index (0–10)	8	Cost to import (US\$ per container)	930
Procedures (number)	21	Depth of credit information index (0–6)	4		
Time (days)	652	Public registry coverage (% of adults)	0.0	Enforcing contracts (rank)	162
Cost (% of income per capita)	35.7	Private bureau coverage (% of adults)	21.1	Procedures (number)	44
				Time (days)	483
Getting electricity (rank)	134	Protecting investors (rank)	80	Cost (% of claim)	103.4
Procedures (number)	4	Extent of disclosure index (0–10)	5		
Time (days)	168	Extent of director liability index (0-10)	10	Resolving insolvency (rank)	163
Cost (% of income per capita)	2,636.1	Ease of shareholder suits index (0–10)	1	Time (years)	6.0
		Strength of investor protection index (0–10)	5.3	Cost (% of estate)	28
				Recovery rate (cents on the dollar)	8.2
		Paying taxes (rank)	65		
		Payments (number per year)	40		
		Time (hours per year)	173		
		Total tax rate (% of profit)	21.4		

	Sub-Saharan Africa		GNI per capita (US\$)	1,170
168	Lower middle income		Population (m)	21.7
132	Registering property (rank)	159	Trading across borders (rank)	159
5	Procedures (number)	5	Documents to export (number)	11
15	Time (days)	86	Time to export (days)	23
36.2	Cost (% of property value)	19.1	Cost to export (US\$ per container)	1,379
171.8			Documents to import (number)	11
	Getting credit (rank)	109	Time to import (days)	25
127	Strength of legal rights index (0–10)	6	Cost to import (US\$ per container)	2,167
13	Depth of credit information index (0–6)	2		
139	Public registry coverage (% of adults)	8.9	Enforcing contracts (rank)	175
1,020.5	Private bureau coverage (% of adults)	0.0	Procedures (number)	42
			Time (days)	800
62	Protecting investors (rank)	128	Cost (% of claim)	46.6
4	Extent of disclosure index (0–10)	6		
64	Extent of director liability index (0-10)	1	Resolving insolvency (rank)	151
1,831.8	Ease of shareholder suits index (0–10)	6	Time (years)	2.8
	Strength of investor protection index (0–10)	4.3	Cost (% of estate)	34
			Recovery rate (cents on the dollar)	15.4
	Paying taxes (rank)	180		
	Payments (number per year)	44		
	Time (hours per year)	630		
	Total tax rate (% of profit)	48.8		
	132 5 15 36.2 171.8 127 13 139 1,020.5 62 4 64	168 Lower middle income 132 Registering property (rank) 5 Procedures (number) 15 Time (days) 36.2 Cost (% of property value) 171.8 Getting credit (rank) 127 Strength of legal rights index (0–10) 13 Depth of credit information index (0–6) 139 Public registry coverage (% of adults) 1,020.5 Private bureau coverage (% of adults) 62 Protecting investors (rank) 4 Extent of disclosure index (0–10) 64 Extent of director liability index (0–10) 1,831.8 Ease of shareholder suits index (0–10) Strength of investor protection index (0–10) Strength of investor protection index (0–10) Paying taxes (rank) Payments (number per year) Time (hours per year) Time (hours per year)	168Lower middle income132Registering property (rank)1595Procedures (number)515Time (days)8636.2Cost (% of property value)19.1171.8Getting credit (rank)109127Strength of legal rights index (0–10)613Depth of credit information index (0–6)2139Public registry coverage (% of adults)8.91,020.5Private bureau coverage (% of adults)0.062Protecting investors (rank)1284Extent of disclosure index (0–10)664Extent of director liability index (0–10)11,831.8Ease of shareholder suits index (0–10)4.3Paying taxes (rank)180Payments (number per year)44Time (hours per year)630	168 Lower middle income Population (m) 132 Registering property (rank) 159 Trading across borders (rank) 5 Procedures (number) 5 Documents to export (number) 15 Time (days) 86 Time to export (days) 36.2 Cost (% of property value) 19.1 Cost to export (US\$ per container) 171.8 Documents to import (number) Documents to import (number) 171.8 Getting credit (rank) 109 Time to import (days) 127 Strength of legal rights index (0–10) 6 Cost to import (US\$ per container) 13 Depth of credit information index (0–6) 2 139 Public registry coverage (% of adults) 8.9 Enforcing contracts (rank) 1,020.5 Private bureau coverage (% of adults) 0.0 Procedures (number) 4 Extent of disclosure index (0–10) 6 Cost (% of claim) 4 Extent of director liability index (0–10) 1 Resolving insolvency (rank) 1,831.8 Ease of shareholder suits index (0–10) 6 Time (years) Strength of investor protection index (0–10) 4.3 Cost (% of estate) Recovery rate (cents on the dollar) Paying taxes (rank) 180 Payments (number per year) 44

131 24.3

37.2

CANADA		OECD high income		GNI per capita (US\$)	50,970
Ease of doing business (rank)	19	High income		Population (m)	34.9
Starting a business (rank)	2	Registering property (rank)	55	Trading across borders (rank)	45
Procedures (number)	1	Procedures (number)	6	Documents to export (number)	3
Time (days)	5	Time (days)	16.5	Time to export (days)	8
Cost (% of income per capita)	0.4	Cost (% of property value)	3.4	Cost to export (US\$ per container)	1,680
Minimum capital (% of income per capita)	0.0			Documents to import (number)	3
		Getting credit (rank)	28	Time to import (days)	10
Dealing with construction permits (rank)	116	Strength of legal rights index (0–10)	7	Cost to import (US\$ per container)	1,680
Procedures (number)	13	Depth of credit information index (0–6)	6		
Time (days)	249	Public registry coverage (% of adults)	0.0	Enforcing contracts (rank)	58
Cost (% of income per capita)	61.0	Private bureau coverage (% of adults)	100.0	Procedures (number)	36
		-		Time (days)	570
Getting electricity (rank)	145	Protecting investors (rank)	4	Cost (% of claim)	22.3
Procedures (number)	7	Extent of disclosure index (0–10)	8		
Time (days)	142	Extent of director liability index (0-10)	9	Resolving insolvency (rank)	9
Cost (% of income per capita)	131.8	Ease of shareholder suits index (0–10)	9	Time (years)	0.8
		Strength of investor protection index (0–10)	8.7	Cost (% of estate)	7
		5		Recovery rate (cents on the dollar)	87.3
		Paying taxes (rank)	8		
		Payments (number per year)	8		

Time (hours per year)

Total tax rate (% of profit)

Total tax rate (% of profit)

CAPE VERDE		Sub-Saharan Africa		GNI per capita (US\$)	3,81
Ease of doing business (rank)	121	Lower middle income		Population (m)	0.
Starting a business (rank)	66	✓ Registering property (rank)	64	Trading across borders (rank)	9
Procedures (number)	7	Procedures (number)	6	Documents to export (number)	
Time (days)	10	Time (days)	22	Time to export (days)	1
Cost (% of income per capita)	13.5	Cost (% of property value)	3.7	Cost to export (US\$ per container)	1,12
Minimum capital (% of income per capita)	0.0			Documents to import (number)	
		Getting credit (rank)	109	Time to import (days)	
Dealing with construction permits (rank)	135	Strength of legal rights index (0–10)	3	Cost to import (US\$ per container)	9
Procedures (number)	17	Depth of credit information index (0–6)	5		
Time (days)	117	Public registry coverage (% of adults)	17.3	Enforcing contracts (rank)	
ost (% of income per capita)	416.1	Private bureau coverage (% of adults)	0.0	Procedures (number)	
				Time (days)	4
Getting electricity (rank)	151	Protecting investors (rank)	138	Cost (% of claim)	19
Procedures (number)	7	Extent of disclosure index (0–10)	1		
Time (days)	88	Extent of director liability index (0-10)	5	Resolving insolvency (rank)	1
Cost (% of income per capita)	888.0	Ease of shareholder suits index (0–10)	6	Time (years)	NO PRACT
		Strength of investor protection index (0–10)	4.0	Cost (% of estate)	NO PRACT
				Recovery rate (cents on the dollar)	(
		Paying taxes (rank)	80	· · · · ·	
		Payments (number per year)	30		
		Time (hours per year)	186		

CENTRAL AFRICAN REPUBLIC		Sub-Saharan Africa		GNI per capita (US\$)	490
Ease of doing business (rank)	188	Low income		Population (m)	4.5
Starting a business (rank)	177	Registering property (rank)	141	 Trading across borders (rank) 	185
Procedures (number)	8	Procedures (number)	5	Documents to export (number)	9
Time (days)	22	Time (days)	75	Time to export (days)	46
Cost (% of income per capita)	162.0	Cost (% of property value)	11.0	Cost to export (US\$ per container)	5,490
Minimum capital (% of income per capita)	411.4			Documents to import (number)	17
		Getting credit (rank)	109	Time to import (days)	55
Dealing with construction permits (rank)	156	Strength of legal rights index (0–10)	6	Cost to import (US\$ per container)	5,555
Procedures (number)	18	Depth of credit information index (0–6)	2		
Time (days)	203	Public registry coverage (% of adults)	3.1	Enforcing contracts (rank)	180
Cost (% of income per capita)	179.7	Private bureau coverage (% of adults)	0.0	Procedures (number)	43
				Time (days)	660
Getting electricity (rank)	177	Protecting investors (rank)	138	Cost (% of claim)	82.0
Procedures (number)	7	Extent of disclosure index (0–10)	6		
Time (days)	102	Extent of director liability index (0–10)	1	Resolving insolvency (rank)	189
Cost (% of income per capita)	11,674.9	Ease of shareholder suits index (0–10)	5	Time (years)	4.8
		Strength of investor protection index (0–10)	4.0	Cost (% of estate)	76
				Recovery rate (cents on the dollar)	0.0
		Paying taxes (rank)	188		
		Payments (number per year)	56		
		Time (hours per year)	483		
		Total tax rate (% of profit)	87.6		

63.7

CHAD		Sub-Saharan Africa		GNI per capita (US\$)	740
Ease of doing business (rank)	189	Low income		Population (m)	12.4
Starting a business (rank)	183	✓ Registering property (rank)	146	× Trading across borders (rank)	183
Procedures (number)	9	Procedures (number)	6	Documents to export (number)	8
Time (days)	62	Time (days)	44	Time to export (days)	73
Cost (% of income per capita)	186.3	Cost (% of property value)	15.4	Cost to export (US\$ per container)	6,615
Minimum capital (% of income per capita)	251.6			Documents to import (number)	11
		Getting credit (rank)	130	Time to import (days)	98
Dealing with construction permits (rank)	139	Strength of legal rights index (0–10)	6	Cost to import (US\$ per container)	9,025
Procedures (number)	13	Depth of credit information index (0–6)	1		
Time (days)	154	Public registry coverage (% of adults)	0.8	Enforcing contracts (rank)	171
Cost (% of income per capita)	4,438.9	Private bureau coverage (% of adults)	0.0	Procedures (number)	41
				Time (days)	743
Getting electricity (rank)	149	Protecting investors (rank)	157	Cost (% of claim)	45.7
Procedures (number)	6	Extent of disclosure index (0–10)	6		
Time (days)	67	Extent of director liability index (0-10)	1	Resolving insolvency (rank)	189
Cost (% of income per capita)	9,580.1	Ease of shareholder suits index (0–10)	3	Time (years)	4.0
		Strength of investor protection index (0–10)	3.3	Cost (% of estate)	60
				Recovery rate (cents on the dollar)	0.0
		Paying taxes (rank)	189		
		Payments (number per year)	54		
		Time (hours per year)	732		
		Total tax rate (% of profit)	73.8		

CHILE		OECD high income		GNI per capita (US\$)	14,280
Ease of doing business (rank)	34	High income		Population (m)	17.5
✓ Starting a business (rank)	22	Registering property (rank)	55	Trading across borders (rank)	40
Procedures (number)	7	Procedures (number)	6	Documents to export (number)	5
Time (days)	5.5	Time (days)	28.5	Time to export (days)	15
Cost (% of income per capita)	0.7	Cost (% of property value)	1.2	Cost to export (US\$ per container)	980
Minimum capital (% of income per capita)	0.0			Documents to import (number)	5
		Getting credit (rank)	55	Time to import (days)	12
Dealing with construction permits (rank)	101	Strength of legal rights index (0–10)	6	Cost to import (US\$ per container)	930
Procedures (number)	15	Depth of credit information index (0–6)	5		
Time (days)	155	Public registry coverage (% of adults)	40.5	Enforcing contracts (rank)	64
Cost (% of income per capita)	69.9	Private bureau coverage (% of adults)	5.9	Procedures (number)	36
				Time (days)	480
Getting electricity (rank)	43	Protecting investors (rank)	34	Cost (% of claim)	28.6
Procedures (number)	6	Extent of disclosure index (0–10)	8		
Time (days)	30	Extent of director liability index (0–10)	6	Resolving insolvency (rank)	102
Cost (% of income per capita)	63.9	Ease of shareholder suits index (0–10)	5	Time (years)	3.2
		Strength of investor protection index (0–10)	6.3	Cost (% of estate)	15
				Recovery rate (cents on the dollar)	29.1
		Paying taxes (rank)	38	· · · ·	
		Payments (number per year)	7		
		Time (hours per year)	291		
		Total tax rate (% of profit)	27.7		

CHINA		East Asia & Pacific		GNI per capita (US\$)	5,740
Ease of doing business (rank)	96	Upper middle income		Population (m)	1,350.7
Starting a business (rank)	158	Registering property (rank)	48	Trading across borders (rank)	74
Procedures (number)	13	Procedures (number)	4	Documents to export (number)	8
Time (days)	33	Time (days)	29	Time to export (days)	21
Cost (% of income per capita)	2.0	Cost (% of property value)	3.6	Cost to export (US\$ per container)	620
Minimum capital (% of income per capita)	78.2			Documents to import (number)	5
		✓ Getting credit (rank)	73	Time to import (days)	24
Dealing with construction permits (rank)	185	Strength of legal rights index (0–10)	5	Cost to import (US\$ per container)	615
Procedures (number)	25	Depth of credit information index (0–6)	5		
Time (days)	270	Public registry coverage (% of adults)	30.2	 Enforcing contracts (rank) 	19
Cost (% of income per capita)	344.7	Private bureau coverage (% of adults)	0.0	Procedures (number)	37
				Time (days)	406
Getting electricity (rank)	119	Protecting investors (rank)	98	Cost (% of claim)	11.1
Procedures (number)	5	Extent of disclosure index (0–10)	10		
Time (days)	145	Extent of director liability index (0–10)	1	Resolving insolvency (rank)	78
Cost (% of income per capita)	499.2	Ease of shareholder suits index (0–10)	4	Time (years)	1.7
		Strength of investor protection index (0–10)	5.0	Cost (% of estate)	22
				Recovery rate (cents on the dollar)	36.0
		Paying taxes (rank)	120		
		Payments (number per year)	7		
		Time (hours per year)	318		

217.9

					care to ao basines.
COLOMBIA		Latin America & Caribbean		GNI per capita (US \$)	6,990
Ease of doing business (rank)	43	Upper middle income		Population (m)	47.7
Starting a business (rank)	79	Registering property (rank)	53	Trading across borders (rank)	94
Procedures (number)	9	Procedures (number)	7	Documents to export (number)	4
Time (days)	15	Time (days)	13	Time to export (days)	14
Cost (% of income per capita)	7.5	Cost (% of property value)	2.0	Cost to export (US\$ per container)	2,355
Minimum capital (% of income per capita)	0.0			Documents to import (number)	6
		Getting credit (rank)	73	Time to import (days)	13
Dealing with construction permits (rank)	24	Strength of legal rights index (0–10)	5	Cost to import (US\$ per container)	2,470
Procedures (number)	8	Depth of credit information index (0–6)	5		
Time (days)	54	Public registry coverage (% of adults)	0.0	Enforcing contracts (rank)	155
Cost (% of income per capita)	295.4	Private bureau coverage (% of adults)	83.8	Procedures (number)	34
				Time (days)	1,288
 Getting electricity (rank) 	101	Protecting investors (rank)	6	Cost (% of claim)	47.9
Procedures (number)	5	Extent of disclosure index (0–10)	9		
Time (days)	105	Extent of director liability index (0–10)	8	Resolving insolvency (rank)	25
Cost (% of income per capita)	541.6	Ease of shareholder suits index (0–10)	8	Time (years)	1.7
		Strength of investor protection index (0–10)	8.3	Cost (% of estate)	6
				Recovery rate (cents on the dollar)	70.3
		Paying taxes (rank)	104		
		Payments (number per year)	10		
		Time (hours per year)	203		
		Total tax rate (% of profit)	76.0		

COMOROS		Sub-Saharan Africa		GNI per capita (US\$)	840
Ease of doing business (rank)	158	Low income		Population (m)	0.7
Starting a business (rank)	163	Registering property (rank)	79	Trading across borders (rank)	146
Procedures (number)	8	Procedures (number)	4	Documents to export (number)	9
Time (days)	15	Time (days)	30	Time to export (days)	31
Cost (% of income per capita)	119.2	Cost (% of property value)	10.5	Cost to export (US\$ per container)	1,295
Minimum capital (% of income per capita)	237.0			Documents to import (number)	10
		Getting credit (rank)	159	Time to import (days)	26
Dealing with construction permits (rank)	44	Strength of legal rights index (0–10)	6	Cost to import (US\$ per container)	1,295
Procedures (number)	13	Depth of credit information index (0–6)	0		
Time (days)	109	Public registry coverage (% of adults)	0.0	Enforcing contracts (rank)	159
Cost (% of income per capita)	67.4	Private bureau coverage (% of adults)	0.0	Procedures (number)	43
				Time (days)	506
Getting electricity (rank)	109	Protecting investors (rank)	138	Cost (% of claim)	89.4
Procedures (number)	3	Extent of disclosure index (0–10)	6		
Time (days)	120	Extent of director liability index (0-10)	1	Resolving insolvency (rank)	189
Cost (% of income per capita)	2,224.9	Ease of shareholder suits index (0–10)	5	Time (years)	NO PRACTICE
		Strength of investor protection index (0–10)	4.0	Cost (% of estate)	NO PRACTICE
				Recovery rate (cents on the dollar)	0.0
		Paying taxes (rank)	123		
		Payments (number per year)	33		
		Time (hours per year)	100		

Total tax rate (% of profit)

Ease of doing business (rank) 183 Low income Population (m)	220 5.7 171
	171
➤ Starting a business (rank) 185 Registering property (rank) 133 Trading across borders (rank)	~
Procedures (number) 11 Procedures (number) 7 Documents to export (number)	8
Time (days) 31 Time (days) 49 Time to export (days)	44
Cost (% of income per capita) 200.1 Cost (% of property value) 6.6 Cost to export (US\$ per container) 3,	155
Minimum capital (% of income per capita) 909.1 Documents to import (number)	9
✓ Getting credit (rank) 159 Time to import (days)	63
Dealing with construction permits (rank) 90 Strength of legal rights index (0–10) 6 Cost to import (US\$ per container) 3,	890
Procedures (number) 11 Depth of credit information index (0–6) 0	
Time (days) 117 Public registry coverage (% of adults) 0.0 Enforcing contracts (rank)	177
Cost (% of income per capita) 1,366.9 Private bureau coverage (% of adults) 0.0 Procedures (number)	43
Time (days)	510
Getting electricity (rank) 142 🗸 Protecting investors (rank) 147 Cost (% of claim) 14	7.6
Procedures (number) 6 Extent of disclosure index (0–10) 6	
Time (days) 58 Extent of director liability index (0–10) 1 ✓ Resolving insolvency (rank)	167
Cost (% of income per capita) 23,025.1 Ease of shareholder suits index (0–10) 4 Time (years)	5.2
Strength of investor protection index (0–10) 3.7 Cost (% of estate)	29
Recovery rate (cents on the dollar)	4.5
× Paying taxes (rank) 176	
Payments (number per year) 32	
Time (hours per year) 348	
Total tax rate (% of profit) 118.1	

CONGO, REP.		Sub-Saharan Africa		GNI per capita (US\$)	2,550
Ease of doing business (rank)	185	Lower middle income		Population (m)	4.3
Starting a business (rank)	182	Registering property (rank)	164	 Trading across borders (rank) 	180
Procedures (number)	11	Procedures (number)	6	Documents to export (number)	11
Time (days)	101	Time (days)	55	Time to export (days)	50
Cost (% of income per capita)	52.1	Cost (% of property value)	21.2	Cost to export (US\$ per container)	3,79
Minimum capital (% of income per capita)	78.5			Documents to import (number)	1(
		Getting credit (rank)	109	Time to import (days)	54
Dealing with construction permits (rank)	142	Strength of legal rights index (0–10)	6	Cost to import (US\$ per container)	7,59
Procedures (number)	14	Depth of credit information index (0–6)	2		
Time (days)	161	Public registry coverage (% of adults)	9.0	Enforcing contracts (rank)	16
Cost (% of income per capita)	878.5	Private bureau coverage (% of adults)	0.0	Procedures (number)	4
				Time (days)	56
Getting electricity (rank)	175	Protecting investors (rank)	157	Cost (% of claim)	53.
Procedures (number)	6	Extent of disclosure index (0–10)	6		
Time (days)	135	Extent of director liability index (0–10)	1	Resolving insolvency (rank)	14
Cost (% of income per capita)	4,657.6	Ease of shareholder suits index (0–10)	3	Time (years)	3.
		Strength of investor protection index (0–10)	3.3	Cost (% of estate)	2
				Recovery rate (cents on the dollar)	17.
		✓ Paying taxes (rank)	183	· · · ·	
		Payments (number per year)	49		
		Time (hours per year)	602		
		Total tax rate (% of profit)	63.8		

COSTA RICA		Latin America & Caribbean		GNI per capita (US\$)	8,74
Ease of doing business (rank)	102	Upper middle income		Population (m)	4.
Starting a business (rank)	102	Registering property (rank)	46	Trading across borders (rank)	4
Procedures (number)	9	Procedures (number)	5	Documents to export (number)	
Time (days)	24	Time (days)	19	Time to export (days)	1
Cost (% of income per capita)	9.5	Cost (% of property value)	3.4	Cost to export (US\$ per container)	1,01
Minimum capital (% of income per capita)	0.0			Documents to import (number)	
		Getting credit (rank)	86	Time to import (days)	
Dealing with construction permits (rank)	82	Strength of legal rights index (0–10)	3	Cost to import (US\$ per container)	1,0
Procedures (number)	14	Depth of credit information index (0–6)	6		
Time (days)	123	Public registry coverage (% of adults)	25.4	Enforcing contracts (rank)	1
Cost (% of income per capita)	137.0	Private bureau coverage (% of adults)	100.0	Procedures (number)	
		-		Time (days)	8
Getting electricity (rank)	47	Protecting investors (rank)	170	Cost (% of claim)	24
Procedures (number)	5	Extent of disclosure index (0–10)	2		
Time (days)	62	Extent of director liability index (0–10)	5	Resolving insolvency (rank)	1
Cost (% of income per capita)	226.9	Ease of shareholder suits index (0–10)	2	Time (years)	-
		Strength of investor protection index (0–10)	3.0	Cost (% of estate)	
		5		Recovery rate (cents on the dollar)	24
		Paying taxes (rank)	136		
		Payments (number per year)	22		
		Time (hours per year)	226		
		Total tax rate (% of profit)	55.3		

CÔTE D'IVOIRE		Sub-Saharan Africa		GNI per capita (US\$)	1,220
Ease of doing business (rank)	167	Lower middle income		Population (m)	19.8
Starting a business (rank)	115	Registering property (rank)	127	Trading across borders (rank)	165
Procedures (number)	5	Procedures (number)	6	Documents to export (number)	9
Time (days)	8	Time (days)	42	Time to export (days)	25
Cost (% of income per capita)	44.4	Cost (% of property value)	10.8	Cost to export (US\$ per container)	1,990
Minimum capital (% of income per capita)	164.4			Documents to import (number)	10
		Getting credit (rank)	130	Time to import (days)	34
Dealing with construction permits (rank)	162	Strength of legal rights index (0–10)	6	Cost to import (US\$ per container)	2,710
Procedures (number)	16	Depth of credit information index (0–6)	1		
Time (days)	364	Public registry coverage (% of adults)	3.2	 Enforcing contracts (rank) 	88
Cost (% of income per capita)	134.8	Private bureau coverage (% of adults)	0.0	Procedures (number)	32
				Time (days)	585
Getting electricity (rank)	153	Protecting investors (rank)	157	Cost (% of claim)	41.7
Procedures (number)	8	Extent of disclosure index (0–10)	6		
Time (days)	55	Extent of director liability index (0-10)	1	Resolving insolvency (rank)	95
Cost (% of income per capita)	3,366.3	Ease of shareholder suits index (0–10)	3	Time (years)	2.2
		Strength of investor protection index (0–10)	3.3	Cost (% of estate)	18
				Recovery rate (cents on the dollar)	31.8
		➤ Paying taxes (rank)	173		
		Payments (number per year)	62		
		Time (hours per year)	270		
		Total tax rate (% of profit)	46.4		

22.5

48.1

			-	-	
CROATIA		Europe & Central Asia		GNI per capita (US\$)	13,290
Ease of doing business (rank)	89	High income		Population (m)	4.3
✓ Starting a business (rank)	80	Registering property (rank)	106	 Trading across borders (rank) 	99
Procedures (number)	6	Procedures (number)	5	Documents to export (number)	7
Time (days)	8	Time (days)	102.5	Time to export (days)	18
Cost (% of income per capita)	9.3	Cost (% of property value)	5.0	Cost to export (US\$ per container)	1,335
Minimum capital (% of income per capita)	0.0			Documents to import (number)	7
		Getting credit (rank)	42	Time to import (days)	15
Dealing with construction permits (rank)	152	Strength of legal rights index (0–10)	7	Cost to import (US\$ per container)	1,185
Procedures (number)	12	Depth of credit information index (0–6)	5		
Time (days)	317	Public registry coverage (% of adults)	0.0	Enforcing contracts (rank)	49
Cost (% of income per capita)	646.5	Private bureau coverage (% of adults)	100.0	Procedures (number)	38
				Time (days)	572
Getting electricity (rank)	60	Protecting investors (rank)	157	Cost (% of claim)	13.8
Procedures (number)	5	Extent of disclosure index (0–10)	1		
Time (days)	70	Extent of director liability index (0-10)	5	Resolving insolvency (rank)	98
Cost (% of income per capita)	319.8	Ease of shareholder suits index (0–10)	4	Time (years)	3.1
		Strength of investor protection index (0–10)	3.3	Cost (% of estate)	15
				Recovery rate (cents on the dollar)	30.3
		✓ Paying taxes (rank)	34		
		Payments (number per year)	19		
		Time (hours per year)	196		
		Total tax rate (% of profit)	19.8		

CYPRUS		Europe & Central Asia		GNI per capita (US\$)	26,000
Ease of doing business (rank)	39	High income		Population (m)	1.1
Starting a business (rank)	44	Registering property (rank)	103	Trading across borders (rank)	27
Procedures (number)	6	Procedures (number)	6	Documents to export (number)	5
Time (days)	8	Time (days)	28	Time to export (days)	7
Cost (% of income per capita)	12.3	Cost (% of property value)	10.3	Cost to export (US\$ per container)	865
Minimum capital (% of income per capita)	0.0			Documents to import (number)	7
		Getting credit (rank)	55	Time to import (days)	5
Dealing with construction permits (rank)	86	Strength of legal rights index (0–10)	9	Cost to import (US\$ per container)	1,010
Procedures (number)	9	Depth of credit information index (0–6)	2		
Time (days)	677	Public registry coverage (% of adults)	0.0	Enforcing contracts (rank)	110
Cost (% of income per capita)	57.0	Private bureau coverage (% of adults)	6.7	Procedures (number)	43
				Time (days)	735
Getting electricity (rank)	108	Protecting investors (rank)	34	Cost (% of claim)	16.4
Procedures (number)	5	Extent of disclosure index (0–10)	8		
Time (days)	247	Extent of director liability index (0–10)	4	Resolving insolvency (rank)	24
Cost (% of income per capita)	96.6	Ease of shareholder suits index (0–10)	7	Time (years)	1.5
		Strength of investor protection index (0–10)	6.3	Cost (% of estate)	15
		2		Recovery rate (cents on the dollar)	70.5
		Paying taxes (rank)	33	-	
		Payments (number per year)	30		
		Time (hours per year)	147		

Total tax rate (% of profit)

CZECH REPUBLIC		OECD high income		GNI per capita (US\$)	18,130
Ease of doing business (rank)	75	High income		Population (m)	10.5
Starting a business (rank)	146	* Registering property (rank)	37	Trading across borders (rank)	68
Procedures (number)	9	Procedures (number)	3	Documents to export (number)	4
Time (days)	19.5	Time (days)	24	Time to export (days)	17
Cost (% of income per capita)	8.2	Cost (% of property value)	4.0	Cost to export (US\$ per container)	1,215
Minimum capital (% of income per capita)	29.5			Documents to import (number)	6
		Getting credit (rank)	55	Time to import (days)	17
Dealing with construction permits (rank)	86	Strength of legal rights index (0–10)	6	Cost to import (US\$ per container)	1,190
Procedures (number)	33	Depth of credit information index (0–6)	5		
Time (days)	120	Public registry coverage (% of adults)	6.4	Enforcing contracts (rank)	75
Cost (% of income per capita)	10.5	Private bureau coverage (% of adults)	76.0	Procedures (number)	27
				Time (days)	611
Getting electricity (rank)	146	Protecting investors (rank)	98	Cost (% of claim)	33.0
Procedures (number)	6	Extent of disclosure index (0–10)	2		
Time (days)	279	Extent of director liability index (0–10)	5	Resolving insolvency (rank)	29
Cost (% of income per capita)	179.0	Ease of shareholder suits index (0–10)	8	Time (years)	2.1
		Strength of investor protection index (0–10)	5.0	Cost (% of estate)	17
				Recovery rate (cents on the dollar)	65.0
		Paying taxes (rank)	122		
		Payments (number per year)	8		
		Time (hours per year)	413		

37.8

37.1

DENMARK		OECD high income		GNI per capita (US\$)	59,770
Ease of doing business (rank)	5	High income		Population (m)	5.6
Starting a business (rank)	40	Registering property (rank)	7	Trading across borders (rank)	8
Procedures (number)	4	Procedures (number)	3	Documents to export (number)	4
Time (days)	5.5	Time (days)	4	Time to export (days)	6
Cost (% of income per capita)	0.2	Cost (% of property value)	0.6	Cost to export (US\$ per container)	795
Minimum capital (% of income per capita)	23.9			Documents to import (number)	3
		Getting credit (rank)	28	Time to import (days)	5
Dealing with construction permits (rank)	8	Strength of legal rights index (0–10)	9	Cost to import (US\$ per container)	745
Procedures (number)	8	Depth of credit information index (0–6)	4		
Time (days)	67	Public registry coverage (% of adults)	0.0	Enforcing contracts (rank)	32
Cost (% of income per capita)	87.2	Private bureau coverage (% of adults)	7.5	Procedures (number)	35
				Time (days)	410
Getting electricity (rank)	18	Protecting investors (rank)	34	Cost (% of claim)	23.3
Procedures (number)	4	Extent of disclosure index (0–10)	7		
Time (days)	38	Extent of director liability index (0–10)	5	Resolving insolvency (rank)	10
Cost (% of income per capita)	118.4	Ease of shareholder suits index (0–10)	7	Time (years)	1.0
		Strength of investor protection index (0–10)	6.3	Cost (% of estate)	4
				Recovery rate (cents on the dollar)	87.0
		Paying taxes (rank)	12		
		Payments (number per year)	10		
		Time (hours per year)	130		
		Total tax rate (% of profit)	27.0		

DJIBOUTI		Middle East & North Africa		GNI per capita (US\$)	1,52
Ease of doing business (rank)	160	Lower middle income		Population (m)	0.
Starting a business (rank)	127	Registering property (rank)	133	Trading across borders (rank)	6
Procedures (number)	9	Procedures (number)	6	Documents to export (number)	
Time (days)	17	Time (days)	39	Time to export (days)	2
Cost (% of income per capita)	184.7	Cost (% of property value)	12.8	Cost to export (US\$ per container)	88
Minimum capital (% of income per capita)	0.0			Documents to import (number)	
		✓ Getting credit (rank)	180	Time to import (days)	1
Dealing with construction permits (rank)	157	Strength of legal rights index (0–10)	2	Cost to import (US\$ per container)	91
Procedures (number)	15	Depth of credit information index (0–6)	1		
lime (days)	167	Public registry coverage (% of adults)	0.3	Enforcing contracts (rank)	16
Cost (% of income per capita)	1,949.2	Private bureau coverage (% of adults)	0.0	Procedures (number)	4
				Time (days)	1,22
Getting electricity (rank)	144	Protecting investors (rank)	182	Cost (% of claim)	34
Procedures (number)	4	Extent of disclosure index (0–10)	5		
ïme (days)	180	Extent of director liability index (0–10)	2	Resolving insolvency (rank)	14
Cost (% of income per capita)	7,487.0	Ease of shareholder suits index (0–10)	0	Time (years)	5
		Strength of investor protection index (0–10)	2.3	Cost (% of estate)	
		y		Recovery rate (cents on the dollar)	16
		Paying taxes (rank)	66		
		Payments (number per year)	35		
		Time (hours per year)	82		
		· · ·			

Total tax rate (% of profit)

Total tax rate (% of profit)

DOMINICA		Latin America & Caribbean		GNI per capita (US\$)	6,460
Ease of doing business (rank)	77	Upper middle income		Population (m)	0.1
Starting a business (rank)	51	Registering property (rank)	119	Trading across borders (rank)	88
Procedures (number)	5	Procedures (number)	5	Documents to export (number)	6
Time (days)	12	Time (days)	42	Time to export (days)	13
Cost (% of income per capita)	16.6	Cost (% of property value)	13.3	Cost to export (US\$ per container)	990
Minimum capital (% of income per capita)	0.0			Documents to import (number)	8
		Getting credit (rank)	86	Time to import (days)	14
Dealing with construction permits (rank)	22	Strength of legal rights index (0–10)	9	Cost to import (US\$ per container)	1,600
Procedures (number)	9	Depth of credit information index (0–6)	0		
Time (days)	171	Public registry coverage (% of adults)	0.0	Enforcing contracts (rank)	172
Cost (% of income per capita)	8.3	Private bureau coverage (% of adults)	0.0	Procedures (number)	46
				Time (days)	681
Getting electricity (rank)	64	Protecting investors (rank)	34	Cost (% of claim)	36.0
Procedures (number)	5	Extent of disclosure index (0–10)	4		
Time (days)	61	Extent of director liability index (0–10)	8	Resolving insolvency (rank)	105
Cost (% of income per capita)	649.7	Ease of shareholder suits index (0–10)	7	Time (years)	4.0
		Strength of investor protection index (0–10)	6.3	Cost (% of estate)	10
				Recovery rate (cents on the dollar)	28.3
		Paying taxes (rank)	75		
		Payments (number per year)	37		
		Time (hours per year)	117		

324

43.5

33.9

			ig it capier to a		
DOMINICAN REPUBLIC		Latin America & Caribbean		GNI per capita (US\$)	5,470
Ease of doing business (rank)	117	Upper middle income		Population (m)	10.3
Starting a business (rank)	144	Registering property (rank)	115	Trading across borders (rank)	33
Procedures (number)	7	Procedures (number)	7	Documents to export (number)	5
Time (days)	18.5	Time (days)	60	Time to export (days)	8
Cost (% of income per capita)	17.3	Cost (% of property value)	3.7	Cost to export (US\$ per container)	1,040
Minimum capital (% of income per capita)	46.0			Documents to import (number)	6
		Getting credit (rank)	86	Time to import (days)	10
Dealing with construction permits (rank)	121	Strength of legal rights index (0–10)	3	Cost to import (US\$ per container)	1,145
Procedures (number)	14	Depth of credit information index (0–6)	6		
Time (days)	216	Public registry coverage (% of adults)	59.7	Enforcing contracts (rank)	81
Cost (% of income per capita)	67.9	Private bureau coverage (% of adults)	59.8	Procedures (number)	34
				Time (days)	460
Getting electricity (rank)	127	Protecting investors (rank)	98	Cost (% of claim)	40.9
Procedures (number)	7	Extent of disclosure index (0–10)	5		
Time (days)	82	Extent of director liability index (0–10)	4	Resolving insolvency (rank)	159
Cost (% of income per capita)	300.9	Ease of shareholder suits index (0–10)	6	Time (years)	3.5
		Strength of investor protection index (0–10)	5.0	Cost (% of estate)	38
				Recovery rate (cents on the dollar)	8.8
		Paying taxes (rank)	106	-	
		Payments (number per year)	9		

Time (hours per year)

Total tax rate (% of profit)

ECUADOR		Latin America & Caribbean		GNI per capita (US\$)	5,190
Ease of doing business (rank)	135	Upper middle income		Population (m)	15.5
Starting a business (rank)	176	Registering property (rank)	91	Trading across borders (rank)	122
Procedures (number)	13	Procedures (number)	8	Documents to export (number)	7
Time (days)	55.5	Time (days)	39	Time to export (days)	20
Cost (% of income per capita)	25.3	Cost (% of property value)	2.0	Cost to export (US\$ per container)	1,535
Minimum capital (% of income per capita)	3.7			Documents to import (number)	6
		Getting credit (rank)	86	Time to import (days)	25
Dealing with construction permits (rank)	64	Strength of legal rights index (0–10)	3	Cost to import (US\$ per container)	1,520
Procedures (number)	16	Depth of credit information index (0–6)	6		
Time (days)	115	Public registry coverage (% of adults)	0.0	Enforcing contracts (rank)	99
Cost (% of income per capita)	55.6	Private bureau coverage (% of adults)	70.9	Procedures (number)	39
				Time (days)	588
✓ Getting electricity (rank)	138	Protecting investors (rank)	138	Cost (% of claim)	27.2
Procedures (number)	7	Extent of disclosure index (0–10)	1		
Time (days)	74	Extent of director liability index (0–10)	5	Resolving insolvency (rank)	143
Cost (% of income per capita)	677.7	Ease of shareholder suits index (0–10)	6	Time (years)	5.3
		Strength of investor protection index (0–10)	4.0	Cost (% of estate)	18
				Recovery rate (cents on the dollar)	17.9
		Paying taxes (rank)	91		
		Payments (number per year)	8		
		Time (hours per year)	654		

	Middle East & North Africa		GNI per capita (US\$)	3,000
128	Lower middle income		Population (m)	80.7
50	Registering property (rank)	105	Trading across borders (rank)	83
7	Procedures (number)	8	Documents to export (number)	8
8	Time (days)	63	Time to export (days)	12
9.7	Cost (% of property value)	0.7	Cost to export (US\$ per container)	625
0.0			Documents to import (number)	10
	Getting credit (rank)	86	Time to import (days)	15
149	Strength of legal rights index (0–10)	3	Cost to import (US\$ per container)	790
21	Depth of credit information index (0–6)	6		
179	Public registry coverage (% of adults)	5.3	Enforcing contracts (rank)	156
108.0	Private bureau coverage (% of adults)	19.6	Procedures (number)	42
			Time (days)	1,010
105	Protecting investors (rank)	147	Cost (% of claim)	26.2
7	Extent of disclosure index (0–10)	5		
54	Extent of director liability index (0-10)	3	Resolving insolvency (rank)	146
337.4	Ease of shareholder suits index (0–10)	3	Time (years)	4.2
	Strength of investor protection index (0–10)	3.7	Cost (% of estate)	22
			Recovery rate (cents on the dollar)	16.9
	× Paying taxes (rank)	148		
	Payments (number per year)	29		
	Time (hours per year)	392		
	Total tax rate (% of profit)	42.6		
	50 7 8 9.7 0.0 149 21 179 108.0 105 7 54	128 Lower middle income 50 Registering property (rank) 7 Procedures (number) 8 Time (days) 9.7 Cost (% of property value) 0.0 Getting credit (rank) 149 Strength of legal rights index (0–10) 21 Depth of credit information index (0–6) 179 Public registry coverage (% of adults) 108.0 Private bureau coverage (% of adults) 105 Protecting investors (rank) 7 Extent of disclosure index (0–10) 54 Extent of director liability index (0–10) 337.4 Ease of shareholder suits index (0–10) Strength of investor protection index (0–10) Strength of investor protection index (0–10) <i>×</i> Paying taxes (rank) Payments (number per year) Time (hours per year) Time (hours per year)	128Lower middle income50Registering property (rank)1057Procedures (number)88Time (days)639.7Cost (% of property value)0.70.060Getting credit (rank)8Strength of legal rights index (0–10)321Depth of credit information index (0–6)6179Public registry coverage (% of adults)5.3108.0Private bureau coverage (% of adults)19.6105Protecting investors (rank)1477Extent of disclosure index (0–10)554Extent of director liability index (0–10)3337.4Ease of shareholder suits index (0–10)3.7× Paying taxes (rank)148Payments (number per year)29Time (hours per year)392	128 Lower middle income Population (m) 50 Registering property (rank) 105 Trading across borders (rank) 7 Procedures (number) 8 Documents to export (number) 8 Time (days) 63 Time to export (days) 9.7 Cost (% of property value) 0.7 Cost to export (US\$ per container) 0.0 Getting credit (rank) 86 Time to import (days) 149 Strength of legal rights index (0–10) 3 Cost to import (US\$ per container) 21 Depth of credit information index (0–6) 6 179 Public registry coverage (% of adults) 5.3 Enforcing contracts (rank) 108.0 Private bureau coverage (% of adults) 19.6 Procedures (number) 105 Protecting investors (rank) 147 Cost (% of claim) 7 Extent of disclosure index (0–10) 3 Time (years) 337.4 Ease of shareholder suits index (0–10) 3 Time (years) 337.4 Ease of shareholder suits index (0–10) 3 Time (years) 8 Timey (number per year) 29 Time (hours per year) 29

38.1

44.1

84.5

EL SALVADOR		Latin America & Caribbean		GNI per capita (US\$)	3,580
Ease of doing business (rank)	118	Lower middle income		Population (m)	6.3
Starting a business (rank)	148	Registering property (rank)	59	✓ Trading across borders (rank)	64
Procedures (number)	8	Procedures (number)	5	Documents to export (number)	7
Time (days)	16.5	Time (days)	31	Time to export (days)	13
Cost (% of income per capita)	45.5	Cost (% of property value)	3.8	Cost to export (US\$ per container)	980
Minimum capital (% of income per capita)	2.8			Documents to import (number)	7
		Getting credit (rank)	55	Time to import (days)	10
Dealing with construction permits (rank)	144	Strength of legal rights index (0–10)	5	Cost to import (US\$ per container)	970
Procedures (number)	24	Depth of credit information index (0–6)	6		
Time (days)	144	Public registry coverage (% of adults)	27.3	Enforcing contracts (rank)	68
Cost (% of income per capita)	157.0	Private bureau coverage (% of adults)	83.3	Procedures (number)	34
				Time (days)	786
Getting electricity (rank)	154	Protecting investors (rank)	170	Cost (% of claim)	19.2
Procedures (number)	8	Extent of disclosure index (0–10)	3		
Time (days)	88	Extent of director liability index (0–10)	0	Resolving insolvency (rank)	90
Cost (% of income per capita)	563.1	Ease of shareholder suits index (0–10)	6	Time (years)	3.5
		Strength of investor protection index (0–10)	3.0	Cost (% of estate)	12
				Recovery rate (cents on the dollar)	32.8
		➤ Paying taxes (rank)	165		
		Payments (number per year)	53		
		Time (hours per year)	320		

Total tax rate (% of profit)

Total tax rate (% of profit)

EQUATORIAL GUINEA		Sub-Saharan Africa		GNI per capita (US\$)	13,560
Ease of doing business (rank)	166	High income		Population (m)	0.7
Starting a business (rank)	185	Registering property (rank)	109	Trading across borders (rank)	137
Procedures (number)	18	Procedures (number)	6	Documents to export (number)	7
Time (days)	135	Time (days)	23	Time to export (days)	29
Cost (% of income per capita)	98.6	Cost (% of property value)	12.5	Cost to export (US\$ per container)	1,390
Minimum capital (% of income per capita)	13.0			Documents to import (number)	6
		Getting credit (rank)	109	Time to import (days)	44
Dealing with construction permits (rank)	125	Strength of legal rights index (0–10)	6	Cost to import (US\$ per container)	1,600
Procedures (number)	15	Depth of credit information index (0–6)	2		
Time (days)	166	Public registry coverage (% of adults)	4.7	Enforcing contracts (rank)	50
Cost (% of income per capita)	134.4	Private bureau coverage (% of adults)	0.0	Procedures (number)	40
				Time (days)	475
Getting electricity (rank)	99	Protecting investors (rank)	147	Cost (% of claim)	18.5
Procedures (number)	5	Extent of disclosure index (0–10)	6		
Time (days)	106	Extent of director liability index (0–10)	1	Resolving insolvency (rank)	189
Cost (% of income per capita)	509.8	Ease of shareholder suits index (0–10)	4	Time (years)	NO PRACTICE
		Strength of investor protection index (0–10)	3.7	Cost (% of estate)	NO PRACTICE
				Recovery rate (cents on the dollar)	0.0
		Paying taxes (rank)	177		
		Payments (number per year)	46		
		Time (hours per year)	492		

ERITREA		Sub-Saharan Africa		GNI per capita (US\$)	450
Ease of doing business (rank)	184	Low income		Population (m)	6.1
Starting a business (rank)	188	Registering property (rank)	184	Trading across borders (rank)	170
Procedures (number)	13	Procedures (number)	11	Documents to export (number)	10
Time (days)	84	Time (days)	78	Time to export (days)	50
Cost (% of income per capita)	50.5	Cost (% of property value)	9.1	Cost to export (US\$ per container)	1,460
Minimum capital (% of income per capita)	196.1			Documents to import (number)	12
		Getting credit (rank)	186	Time to import (days)	59
Dealing with construction permits (rank)	189	Strength of legal rights index (0–10)	2	Cost to import (US\$ per container)	1,600
Procedures (number)	NO PRACTICE	Depth of credit information index (0–6)	0		
Time (days)	NO PRACTICE	Public registry coverage (% of adults)	0.0	Enforcing contracts (rank)	67
Cost (% of income per capita)	NO PRACTICE	Private bureau coverage (% of adults)	0.0	Procedures (number)	39
				Time (days)	490
Getting electricity (rank)	95	Protecting investors (rank)	115	Cost (% of claim)	22.6
Procedures (number)	5	Extent of disclosure index (0–10)	4		
Time (days)	59	Extent of director liability index (0-10)	5	Resolving insolvency (rank)	189
Cost (% of income per capita)	3,352.1	Ease of shareholder suits index (0–10)	5	Time (years)	NO PRACTICE
		Strength of investor protection index (0–10)	4.7	Cost (% of estate)	NO PRACTICE
				Recovery rate (cents on the dollar)	0.0
		Paying taxes (rank)	150		
		Payments (number per year)	30		
		Time (hours per year)	216		

33.4

			g it cusici to	ao basiness 🛛 🕫 neroni marang remore ann	
ESTONIA		OECD high income		GNI per capita (US\$)	15,830
Ease of doing business (rank)	22	High income		Population (m)	1.3
Starting a business (rank)	61	Registering property (rank)	15	Trading across borders (rank)	7
Procedures (number)	5	Procedures (number)	3	Documents to export (number)	3
Time (days)	6.5	Time (days)	17.5	Time to export (days)	6
Cost (% of income per capita)	1.5	Cost (% of property value)	0.5	Cost to export (US\$ per container)	765
Minimum capital (% of income per capita)	20.6			Documents to import (number)	4
		Getting credit (rank)	42	Time to import (days)	5
Dealing with construction permits (rank)	38	Strength of legal rights index (0–10)	7	Cost to import (US\$ per container)	795
Procedures (number)	13	Depth of credit information index (0–6)	5		
Time (days)	148	Public registry coverage (% of adults)	0.0	 Enforcing contracts (rank) 	26
Cost (% of income per capita)	15.0	Private bureau coverage (% of adults)	33.7	Procedures (number)	35
				Time (days)	425
Getting electricity (rank)	56	Protecting investors (rank)	68	Cost (% of claim)	21.9
Procedures (number)	4	Extent of disclosure index (0–10)	8		
Time (days)	111	Extent of director liability index (0–10)	3	Resolving insolvency (rank)	66
Cost (% of income per capita)	188.0	Ease of shareholder suits index (0–10)	6	Time (years)	3.0
		Strength of investor protection index (0–10)	5.7	Cost (% of estate)	9
				Recovery rate (cents on the dollar)	38.9
		Paying taxes (rank)	32	-	
		Payments (number per year)	7		

		Payments (number per year) Time (hours per year) Total tax rate (% of profit)	7 81 49.4		
ETHIOPIA		Sub-Saharan Africa		GNI per capita (US\$)	410
Ease of doing business (rank)	125	Low income		Population (m)	91.7
Starting a business (rank)	166	Registering property (rank)	113	Trading across borders (rank)	166
Procedures (number)	9	Procedures (number)	10	Documents to export (number)	7
Time (days)	15	Time (days)	41	Time to export (days)	44
Cost (% of income per capita)	100.1	Cost (% of property value)	2.1	Cost to export (US\$ per container)	2,180
Minimum capital (% of income per capita)	184.2			Documents to import (number)	10
		Getting credit (rank)	109	Time to import (days)	44
Dealing with construction permits (rank)	55	Strength of legal rights index (0–10)	4	Cost to import (US\$ per container)	2,760
Procedures (number)	9	Depth of credit information index (0–6)	4		
Time (days)	128	Public registry coverage (% of adults)	0.1	Enforcing contracts (rank)	44
Cost (% of income per capita)	203.9	Private bureau coverage (% of adults)	0.0	Procedures (number)	38
				Time (days)	530
Getting electricity (rank)	91	Protecting investors (rank)	157	Cost (% of claim)	15.2
Procedures (number)	4	Extent of disclosure index (0–10)	3		
Time (days)	95	Extent of director liability index (0-10)	4	Resolving insolvency (rank)	75
Cost (% of income per capita)	1,879.5	Ease of shareholder suits index (0–10)	3	Time (years)	1.8
		Strength of investor protection index (0-10)	3.3	Cost (% of estate)	15
				Recovery rate (cents on the dollar)	36.9
		Paying taxes (rank)	109		
		Payments (number per year)	30		
		Time (hours per year)	306		

FUI		East Asia & Pacific		GNI per capita (US\$)	4,200
Ease of doing business (rank)	62	Upper middle income		Population (m)	0.9
Starting a business (rank)	141	Registering property (rank)	63	Trading across borders (rank)	111
Procedures (number)	11	Procedures (number)	4	Documents to export (number)	9
Time (days)	59	Time (days)	69	Time to export (days)	18
Cost (% of income per capita)	23.1	Cost (% of property value)	2.0	Cost to export (US\$ per container)	790
Minimum capital (% of income per capita)	0.0			Documents to import (number)	10
		Getting credit (rank)	55	Time to import (days)	22
Dealing with construction permits (rank)	74	Strength of legal rights index (0–10)	7	Cost to import (US\$ per container)	760
Procedures (number)	16	Depth of credit information index (0–6)	4		
Time (days)	142	Public registry coverage (% of adults)	0.0	Enforcing contracts (rank)	63
Cost (% of income per capita)	44.8	Private bureau coverage (% of adults)	72.9	Procedures (number)	34
				Time (days)	397
Getting electricity (rank)	81	Protecting investors (rank)	52	Cost (% of claim)	38.9
Procedures (number)	4	Extent of disclosure index (0–10)	3		
Time (days)	81	Extent of director liability index (0–10)	8	Resolving insolvency (rank)	50
Cost (% of income per capita)	1,835.3	Ease of shareholder suits index (0–10)	7	Time (years)	1.8
		Strength of investor protection index (0–10)	6.0	Cost (% of estate)	10
				Recovery rate (cents on the dollar)	45.6
		× Paying taxes (rank)	88	· · · ·	
		Payments (number per year)	38		
		Time (hours per year)	185		
		Total tax rate (% of profit)	31.2		

Total tax rate (% of profit)

			-	-	
FINLAND		OECD high income		GNI per capita (US\$)	46,940
Ease of doing business (rank)	12	High income		Population (m)	5.4
Starting a business (rank)	55	Registering property (rank)	26	Trading across borders (rank)	9
Procedures (number)	3	Procedures (number)	3	Documents to export (number)	4
Time (days)	14	Time (days)	14	Time to export (days)	9
Cost (% of income per capita)	1.1	Cost (% of property value)	4.0	Cost to export (US\$ per container)	615
Minimum capital (% of income per capita)	7.0			Documents to import (number)	5
		Getting credit (rank)	42	Time to import (days)	7
Dealing with construction permits (rank)	36	Strength of legal rights index (0–10)	8	Cost to import (US\$ per container)	625
Procedures (number)	16	Depth of credit information index (0–6)	4		
Time (days)	66	Public registry coverage (% of adults)	0.0	Enforcing contracts (rank)	8
Cost (% of income per capita)	43.3	Private bureau coverage (% of adults)	19.5	Procedures (number)	33
		-		Time (days)	375
Getting electricity (rank)	22	Protecting investors (rank)	68	Cost (% of claim)	13.3
Procedures (number)	5	Extent of disclosure index (0–10)	6		
Time (days)	42	Extent of director liability index (0-10)	4	Resolving insolvency (rank)	3
Cost (% of income per capita)	29.6	Ease of shareholder suits index (0–10)	7	Time (years)	0.9
		Strength of investor protection index (0–10)	5.7	Cost (% of estate)	4
				Recovery rate (cents on the dollar)	90.2
		Paying taxes (rank)	21	-	
		Payments (number per year)	8		
		Time (hours per year)	93		
		Total tax rate (% of profit)	39.8		

FRANCE		OECD high income		GNI per capita (US\$)	41,750
Ease of doing business (rank)	38	High income		Population (m)	65.7
Starting a business (rank)	41	✓ Registering property (rank)	149	Trading across borders (rank)	36
Procedures (number)	5	Procedures (number)	8	Documents to export (number)	2
Time (days)	6.5	Time (days)	49	Time to export (days)	10
Cost (% of income per capita)	0.9	Cost (% of property value)	6.1	Cost to export (US\$ per container)	1,335
Minimum capital (% of income per capita)	0.0			Documents to import (number)	2
		Getting credit (rank)	55	Time to import (days)	11
Dealing with construction permits (rank)	92	Strength of legal rights index (0–10)	7	Cost to import (US\$ per container)	1,445
Procedures (number)	9	Depth of credit information index (0–6)	4		
Time (days)	184	Public registry coverage (% of adults)	43.6	Enforcing contracts (rank)	7
Cost (% of income per capita)	244.4	Private bureau coverage (% of adults)	0.0	Procedures (number)	29
		-		Time (days)	395
Getting electricity (rank)	42	Protecting investors (rank)	80	Cost (% of claim)	17.4
Procedures (number)	5	Extent of disclosure index (0–10)	10		
Time (days)	79	Extent of director liability index (0–10)	1	Resolving insolvency (rank)	46
Cost (% of income per capita)	43.3	Ease of shareholder suits index (0–10)	5	Time (years)	1.9
· · · · · ·		Strength of investor protection index (0–10)	5.3	Cost (% of estate)	9
		5		Recovery rate (cents on the dollar)	48.3
		Paying taxes (rank)	52		
		Payments (number per year)	7		
		Time (hours per year)	132		
		Total tax rate (% of profit)	64.7		

Ease of doing business (rank)163Upper middle incomePopulation (m)1.6✓ Starting a business (rank)153Registering property (rank)166Trading across borders (rank)135Procedures (number)7Procedures (number)6Documents to export (number)6Time (days)50Time (days)103Time to export (US\$ per container)2,045Cost (% of income per capita)12.5Cost (% of property value)10.5Cost to export (US\$ per container)2,045Minimum capital (% of income per capita)19.3Eetting credit (rank)109Time to import (lays)22✓ Dealing with construction permits (rank)71Strength of legal rights index (0–10)6Cost to export (US\$ per container)2,175Procedures (number)12Depth of credit information index (0–6)27Time (days)178Public registry coverage (% of adults)51.1Enforcing contracts (rank)157Cost (% of income per capita)68.4Private bureau coverage (% of adults)50.0Procedures (number)38Time (days)1,070Getting electricity (rank)138Protecting investors (rank)157Cost (% of claim)34.3153Procedures (number)6Extent of disclosure index (0–10)6Eesol (for diam)153Cost (% of income per capita)306.7Ease of shareholder suits index (0–10)1Resolving insolvency (rank)153Cost (% of income per capita)306.7Ease of shareholder suits index						
✓ Starting a business (rank)153Registering property (rank)166Trading across borders (rank)135Procedures (number)7Procedures (number)6Documents to export (number)6Time (days)50Time (days)103Time to export (days)20Cost (% of income per capita)12.5Cost (% of orporety value)10.5Cost to export (USS per container)2,045Minimum capital (% of income per capita)19.3Eetting credit (rank)109Time to export (days)22✓ Dealing with construction permits (rank)71Strength of legal rights index (0–10)6Cost to import (days)2,175Procedures (number)12Depth of credit information index (0–6)22Time (days)178Public registry coverage (% of adults)51.1Enforcing contracts (rank)157Cost (% of income per capita)68.4Private bureau coverage (% of adults)0.0Procedures (number)38Getting electricity (rank)138Protecting investors (rank)157Cost (% of claim)34.3Procedures (number)6Extent of disclosure index (0–10)6100100Time (days)141Extent of director liability index (0–10)1Resolving insolvency (rank)153Procedures (number)6Extent of director liability index (0–10)3Time (years)5.0Cost (% of income per capita)306.7Ease of shareholder suits index (0–10)3Time (years)5.0Cost (% of	GABON		Sub-Saharan Africa		GNI per capita (US\$)	10,070
Procedures (number) 7 Procedures (number) 6 Documents to export (number) 6 Time (days) 50 Time (days) 103 Time to export (days) 20 Cost (% of income per capita) 12.5 Cost (% of property value) 10.5 Cost to export (US\$ per container) 2,045 Minimum capital (% of income per capita) 19.3 Time to import (number) 8 Opcoments to import (number) 6 Cost to export (US\$ per container) 2,045 Minimum capital (% of income per capita) 19.3 Getting credit (rank) 109 Time to import (days) 22 ✓ Dealing with construction permits (rank) 71 Strength of legal rights index (0–10) 6 Cost to import (US\$ per container) 2,175 Procedures (number) 12 Depth of credit information index (0–6) 2 100 Procedures (number) 38 Cost (% of income per capita) 68.4 Private bureau coverage (% of adults) 51.1 Enforcing contracts (rank) 157 Cost (% of income per capita) 68.4 Private bureau coverage (% of adults) 0.0 Procedures (number) 38 Time (days) 138 Protecting inve	Ease of doing business (rank)	163	Upper middle income		Population (m)	1.6
Time (days)50Time (days)103Time to export (days)20Cost (% of income per capita)12.5Cost (% of property value)10.5Cost to export (US\$ per container)2,045Minimum capital (% of income per capita)19.3Eetting credit (rank)109Time to import (number)8✓ Dealing with construction permits (rank)71Strength of legal rights index (0–10)6Cost to import (US\$ per container)2,175Procedures (number)12Depth of credit information index (0–6)22157Time (days)178Public registry coverage (% of adults)51.1Enforcing contracts (rank)157Cost (% of income per capita)68.4Private bureau coverage (% of adults)0.0Procedures (number)38Time (days)138Protecting investors (rank)157Cost (% of claim)34.3Procedures (number)6Extent of disclosure index (0–10)616Time (days)141Extent of director liability index (0–10)1Resolving insolvency (rank)153Cost (% of income per capita)306.7Ease of shareholder suits index (0–10)3Time (years)5.0Cost (% of income per capita)306.7Ease of shareholder suits index (0–10)3Time (years)15.2Payments (number per year)2626	✓ Starting a business (rank)	153	Registering property (rank)	166	Trading across borders (rank)	135
Cost (% of income per capita)12.5Cost (% of property value)10.5Cost to export (US\$ per container)2,045Minimum capital (% of income per capita)19.3Documents to import (number)8✓ Dealing with construction permits (rank)71Strength of legal rights index (0–10)6Cost to import (days)22✓ Dealing with construction permits (rank)71Strength of legal rights index (0–10)6Cost to import (duys)2,175Procedures (number)12Depth of credit information index (0–6)27Time (days)178Public registry coverage (% of adults)51.1Enforcing contracts (rank)157Cost (% of income per capita)68.4Private bureau coverage (% of adults)0.0Procedures (number)38Time (days)138Protecting investors (rank)157Cost (% of claim)34.3Procedures (number)6Extent of disclosure index (0–10)66Getting electricity (rank)138Protecting investors (rank)157Cost (% of claim)34.3Procedures (number)6Extent of disclosure index (0–10)650.050.0Time (days)141Extent of dinector liability index (0–10)3Time (years)5.0Cost (% of income per capita)306.7Ease of shareholder suits index (0–10)3.3Cost (% of estate)15.2Payments (number per year)26152Payments (number per year)26	Procedures (number)	7	Procedures (number)	6	Documents to export (number)	6
Minimum capital (% of income per capita) 19.3 Documents to import (number) 8 Getting credit (rank) 109 Time to import (days) 22 ✓ Dealing with construction permits (rank) 71 Strength of legal rights index (0–10) 6 Cost to import (US\$ per container) 2,175 Procedures (number) 12 Depth of credit information index (0–6) 2 Enforcing contracts (rank) 157 Cost (% of income per capita) 68.4 Private bureau coverage (% of adults) 0.0 Procedures (number) 38 Getting electricity (rank) 138 Protecting investors (rank) 157 Cost (% of claim) 34.3 Procedures (number) 6 Extent of disclosure index (0–10) 6 Resolving insolvency (rank) 153 Cost (% of income per capita) 306.7 Ease of shareholder suits index (0–10) 3 Time (years) 5.0 Cost (% of income per capita) 306.7 Ease of shareholder suits index (0–10) 3 Time (years) 5.0 Cost (% of income per capita) 306.7 Ease of shareholder suits index (0–10) 3.3 Cost (% of estate) 15.2 Paying taxes (rank) 152 Paying taxes	Time (days)	50	Time (days)	103	Time to export (days)	20
✓ Dealing with construction permits (rank)71Strength of legal rights index (0–10)109Time to import (days)22✓ Dealing with construction permits (rank)71Strength of legal rights index (0–10)6Cost to import (US\$ per container)2,175Procedures (number)12Depth of credit information index (0–6)2109Time to import (days)157Cost (% of income per capita)68.4Private bureau coverage (% of adults)51.1Enforcing contracts (rank)157Getting electricity (rank)138Protecting investors (rank)157Cost (% of claim)34.3Procedures (number)6Extent of disclosure index (0–10)6Time (days)153Gott (% of income per capita)306.7Ease of shareholder suits index (0–10)3Time (years)5.0Cost (% of income per capita)306.7Ease of shareholder suits index (0–10)3Time (years)5.0Cost (% of income per capita)306.7Ease of shareholder suits index (0–10)3Time (years)5.0Cost (% of income per capita)306.7Ease of shareholder suits index (0–10)3Time (years)5.0Cost (% of income per capita)306.7Ease of shareholder suits index (0–10)3Time (years)5.0Cost (% of income per capita)306.7Ease of shareholder suits index (0–10)3.3Cost (% of estate)15.2Payments (number per year)152Payments (number per year)2626	Cost (% of income per capita)	12.5	Cost (% of property value)	10.5	Cost to export (US\$ per container)	2,045
✓ Dealing with construction permits (rank)71Strength of legal rights index (0–10)6Cost to import (US\$ per container)2,175Procedures (number)12Depth of credit information index (0–6)22157Time (days)178Public registry coverage (% of adults)51.1Enforcing contracts (rank)157Cost (% of income per capita)68.4Private bureau coverage (% of adults)0.0Procedures (number)38Getting electricity (rank)138Protecting investors (rank)157Cost (% of claim)34.3Procedures (number)6Extent of disclosure index (0–10)6157Cost (% of claim)153Cost (% of income per capita)306.7Ease of shareholder suits index (0–10)3Time (years)50.Cost (% of income per capita)306.7Ease of shareholder suits index (0–10)3.3Cost (% of estate)15Cost (% of estate)152Payments (number per year)152Payments (number per year)26	Minimum capital (% of income per capita)	19.3			Documents to import (number)	8
Procedures (number)12Depth of credit information index (0–6)2Time (days)178Public registry coverage (% of adults)51.1Enforcing contracts (rank)157Cost (% of income per capita)68.4Private bureau coverage (% of adults)0.0Procedures (number)38Getting electricity (rank)138Protecting investors (rank)157Cost (% of claim)34.3Procedures (number)6Extent of disclosure index (0–10)66153Time (days)141Extent of director liability index (0–10)1Resolving insolvency (rank)153Cost (% of income per capita)306.7Ease of shareholder suits index (0–10)3Time (years)50Cost (% of estate)152Strength of investor protection index (0–10)152152Payments (number per year)2626152			Getting credit (rank)	109	Time to import (days)	22
Time (days)178Public registry coverage (% of adults)51.1Enforcing contracts (rank)157Cost (% of income per capita)68.4Private bureau coverage (% of adults)0.0Procedures (number)38Getting electricity (rank)138Protecting investors (rank)157Cost (% of claim)34.3Procedures (number)6Extent of disclosure index (0-10)66153Time (days)141Extent of director liability index (0-10)1Resolving insolvency (rank)153Cost (% of income per capita)306.7Ease of shareholder suits index (0-10)3Time (years)50Strength of investor protection index (0-10)3.3Cost (% of estate)15215.2Payments (number per year)262615	Dealing with construction permits (rank)	71	Strength of legal rights index (0–10)	6	Cost to import (US\$ per container)	2,175
Cost (% of income per capita) 68.4 Private bureau coverage (% of adults) 0.0 Procedures (number) 38 Getting electricity (rank) 138 Protecting investors (rank) 157 Cost (% of claim) 34.3 Procedures (number) 6 Extent of disclosure index (0–10) 6 6 Time (days) 141 Extent of director liability index (0–10) 1 Resolving insolvency (rank) 153 Cost (% of income per capita) 306.7 Ease of shareholder suits index (0–10) 3 Time (years) 5.0 Strength of investor protection index (0–10) 3.3 Cost (% of estate) 15 15 Recovery rate (cents on the dollar) 15.2 Payments (number per year) 26 152	Procedures (number)	12	Depth of credit information index (0–6)	2		
Getting electricity (rank) 138 Protecting investors (rank) 157 Cost (% of claim) 34.3 Procedures (number) 6 Extent of disclosure index (0–10) 6 1000 Time (days) 141 Extent of director liability index (0–10) 1 Resolving insolvency (rank) 153 Cost (% of income per capita) 306.7 Ease of shareholder suits index (0–10) 3 Time (years) 5.0 Strength of investor protection index (0–10) 3.3 Cost (% of estate) 15 Recovery rate (cents on the dollar) 15.2 Payments (number per year) 26	Time (days)	178	Public registry coverage (% of adults)	51.1	Enforcing contracts (rank)	157
Getting electricity (rank) 138 Protecting investors (rank) 157 Cost (% of claim) 34.3 Procedures (number) 6 Extent of disclosure index (0–10) 6 6 50 Time (days) 141 Extent of director liability index (0–10) 1 Resolving insolvency (rank) 153 Cost (% of income per capita) 306.7 Ease of shareholder suits index (0–10) 3 Time (years) 5.0 Strength of investor protection index (0–10) 3.3 Cost (% of estate) 15 Recovery rate (cents on the dollar) 15.2 Payments (number per year) 26	Cost (% of income per capita)	68.4	Private bureau coverage (% of adults)	0.0	Procedures (number)	38
Procedures (number) 6 Extent of disclosure index (0–10) 6 Time (days) 141 Extent of director liability index (0–10) 1 Resolving insolvency (rank) 153 Cost (% of income per capita) 306.7 Ease of shareholder suits index (0–10) 3 Time (years) 5.0 Strength of investor protection index (0–10) 3.3 Cost (% of estate) 15 Recovery rate (cents on the dollar) 15.2 Payments (number per year) 26					Time (days)	1,070
Time (days) 141 Extent of director liability index (0–10) 1 Resolving insolvency (rank) 153 Cost (% of income per capita) 306.7 Ease of shareholder suits index (0–10) 3 Time (years) 5.0 Strength of investor protection index (0–10) 3.3 Cost (% of estate) 15 Recovery rate (cents on the dollar) 15.2 Payments (number per year) 26	Getting electricity (rank)	138	Protecting investors (rank)	157	Cost (% of claim)	34.3
Cost (% of income per capita) 306.7 Ease of shareholder suits index (0–10) 3 Time (years) 5.0 Strength of investor protection index (0–10) 3.3 Cost (% of estate) 15 Recovery rate (cents on the dollar) 15.2 Payments (number per year) 26	Procedures (number)	6	Extent of disclosure index (0–10)	6		
Strength of investor protection index (0–10) 3.3 Cost (% of estate) 15 Recovery rate (cents on the dollar) 15.2 Paying taxes (rank) 152 Payments (number per year) 26	Time (days)	141	Extent of director liability index (0–10)	1	Resolving insolvency (rank)	153
Recovery rate (cents on the dollar)15.2Y Paying taxes (rank)152Payments (number per year)26	Cost (% of income per capita)	306.7	Ease of shareholder suits index (0–10)	3	Time (years)	5.0
✓ Paying taxes (rank)152Payments (number per year)26			Strength of investor protection index (0–10)	3.3	Cost (% of estate)	15
Payments (number per year) 26					Recovery rate (cents on the dollar)	15.2
			Paying taxes (rank)	152		
Time (hours per year) 488			Payments (number per year)	26		
			Time (hours per year)	488		
Total tax rate (% of profit) 43.5			Total tax rate (% of profit)	43.5		

✓ Reform making it easier to do business **x** Reform making it more difficult to do business

280

16.4

			ig it easier to ut		cuit to do busiliess
GAMBIA, THE		Sub-Saharan Africa		GNI per capita (US\$)	510
Ease of doing business (rank)	150	Low income		Population (m)	1.8
Starting a business (rank)	130	Registering property (rank)	117	Trading across borders (rank)	99
Procedures (number)	8	Procedures (number)	5	Documents to export (number)	6
Time (days)	27	Time (days)	66	Time to export (days)	23
Cost (% of income per capita)	174.3	Cost (% of property value)	7.7	Cost to export (US\$ per container)	1,190
Minimum capital (% of income per capita)	0.0			Documents to import (number)	7
		Getting credit (rank)	165	Time to import (days)	21
Dealing with construction permits (rank)	104	Strength of legal rights index (0–10)	5	Cost to import (US\$ per container)	895
Procedures (number)	14	Depth of credit information index (0–6)	0		
Time (days)	143	Public registry coverage (% of adults)	0.0	Enforcing contracts (rank)	60
Cost (% of income per capita)	142.0	Private bureau coverage (% of adults)	0.0	Procedures (number)	33
				Time (days)	407
Getting electricity (rank)	120	Protecting investors (rank)	178	Cost (% of claim)	37.9
Procedures (number)	5	Extent of disclosure index (0–10)	2		
Time (days)	78	Extent of director liability index (0–10)	1	Resolving insolvency (rank)	108
Cost (% of income per capita)	4,526.3	Ease of shareholder suits index (0–10)	5	Time (years)	2.0
		Strength of investor protection index (0–10)	2.7	Cost (% of estate)	15
				Recovery rate (cents on the dollar)	27.8
		✓ Paying taxes (rank)	184		
		Payments (number per year)	50		
		Time (hours per year)	376		
		Total tax rate (% of profit)	283.2		

GEORGIA		Europe & Central Asia		GNI per capita (US\$)	3,280
Ease of doing business (rank)	8	Lower middle income		Population (m)	4.5
Starting a business (rank)	8	Registering property (rank)	1	Trading across borders (rank)	43
Procedures (number)	2	Procedures (number)	1	Documents to export (number)	4
ïme (days)	2	Time (days)	2	Time to export (days)	9
Cost (% of income per capita)	3.5	Cost (% of property value)	0.0	Cost to export (US\$ per container)	1,355
Vinimum capital (% of income per capita)	0.0			Documents to import (number)	4
		✓ Getting credit (rank)	3	Time to import (days)	10
Dealing with construction permits (rank)	2	Strength of legal rights index (0–10)	9	Cost to import (US\$ per container)	1,595
rocedures (number)	9	Depth of credit information index (0–6)	6		
ïme (days)	73.5	Public registry coverage (% of adults)	0.0	Enforcing contracts (rank)	33
ost (% of income per capita)	14.9	Private bureau coverage (% of adults)	46.1	Procedures (number)	33
				Time (days)	285
Getting electricity (rank)	54	Protecting investors (rank)	16	Cost (% of claim)	29.9
rocedures (number)	4	Extent of disclosure index (0–10)	9		
ïme (days)	71	Extent of director liability index (0–10)	6	Resolving insolvency (rank)	88
Cost (% of income per capita)	515.0	Ease of shareholder suits index (0–10)	6	Time (years)	2.0
		Strength of investor protection index (0–10)	7.0	Cost (% of estate)	10
				Recovery rate (cents on the dollar)	33.6
		Paying taxes (rank)	29	-	
		Payments (number per year)	5		
		T (1)	200		

Time (hours per year)

GERMANY		OECD high income		GNI per capita (US\$)	44,010
Ease of doing business (rank)	21	High income		Population (m)	81.9
Starting a business (rank)	111	Registering property (rank)	81	Trading across borders (rank)	14
Procedures (number)	9	Procedures (number)	5	Documents to export (number)	4
Time (days)	14.5	Time (days)	40	Time to export (days)	9
Cost (% of income per capita)	4.7	Cost (% of property value)	5.7	Cost to export (US\$ per container)	905
Minimum capital (% of income per capita)	0.0			Documents to import (number)	4
		Getting credit (rank)	28	Time to import (days)	7
Dealing with construction permits (rank)	12	Strength of legal rights index (0–10)	7	Cost to import (US\$ per container)	940
Procedures (number)	9	Depth of credit information index (0–6)	6		
Time (days)	97	Public registry coverage (% of adults)	0.0	Enforcing contracts (rank)	5
Cost (% of income per capita)	46.7	Private bureau coverage (% of adults)	100.0	Procedures (number)	30
				Time (days)	394
Getting electricity (rank)	3	Protecting investors (rank)	98	Cost (% of claim)	14.4
Procedures (number)	3	Extent of disclosure index (0–10)	5		
Time (days)	17	Extent of director liability index (0–10)	5	Resolving insolvency (rank)	13
Cost (% of income per capita)	46.9	Ease of shareholder suits index (0–10)	5	Time (years)	1.2
		Strength of investor protection index (0–10)	5.0	Cost (% of estate)	8
				Recovery rate (cents on the dollar)	82.9
		Paying taxes (rank)	89		
		Payments (number per year)	9		
		Time (hours per year)	218		
		Total tax rate (% of profit)	49.4		

193 44.0

			-		
GHANA		Sub-Saharan Africa		GNI per capita (US\$)	1,550
Ease of doing business (rank)	67	Lower middle income		Population (m)	25.4
× Starting a business (rank)	128	Registering property (rank)	49	Trading across borders (rank)	109
Procedures (number)	8	Procedures (number)	5	Documents to export (number)	6
Time (days)	14	Time (days)	34	Time to export (days)	19
Cost (% of income per capita)	15.7	Cost (% of property value)	1.2	Cost to export (US\$ per container)	875
Minimum capital (% of income per capita)	3.7			Documents to import (number)	7
		Getting credit (rank)	28	Time to import (days)	42
Dealing with construction permits (rank)	159	Strength of legal rights index (0–10)	8	Cost to import (US\$ per container)	1,360
Procedures (number)	15	Depth of credit information index (0–6)	5		
Time (days)	246.5	Public registry coverage (% of adults)	0.0	Enforcing contracts (rank)	43
Cost (% of income per capita)	259.6	Private bureau coverage (% of adults)	10.4	Procedures (number)	36
		-		Time (days)	495
Getting electricity (rank)	85	Protecting investors (rank)	34	Cost (% of claim)	23.0
Procedures (number)	4	Extent of disclosure index (0–10)	7		
Time (days)	79	Extent of director liability index (0-10)	5	Resolving insolvency (rank)	116
Cost (% of income per capita)	2,295.3	Ease of shareholder suits index (0–10)	7	Time (years)	1.9
		Strength of investor protection index (0–10)	6.3	Cost (% of estate)	22
				Recovery rate (cents on the dollar)	26.2
		Paying taxes (rank)	68		
		Payments (number per year)	32		
		Time (hours per year)	224		

Total tax rate (% of profit)

Time (hours per year) Total tax rate (% of profit)

GREECE		OECD high income		GNI per capita (US\$)	23,260
Ease of doing business (rank)	72	High income		Population (m)	11.3
Starting a business (rank)	36	Registering property (rank)	161	✓ Trading across borders (rank)	52
Procedures (number)	5	Procedures (number)	11	Documents to export (number)	4
Time (days)	14	Time (days)	20	Time to export (days)	10
Cost (% of income per capita)	4.6	Cost (% of property value)	11.7	Cost to export (US\$ per container)	1,04
Vinimum capital (% of income per capita)	0.0			Documents to import (number)	
		Getting credit (rank)	86	Time to import (days)	1
Dealing with construction permits (rank)	66	Strength of legal rights index (0–10)	4	Cost to import (US\$ per container)	1,13
Procedures (number)	19	Depth of credit information index (0–6)	5		
līme (days)	105	Public registry coverage (% of adults)	0.0	Enforcing contracts (rank)	9
Cost (% of income per capita)	27.1	Private bureau coverage (% of adults)	84.4	Procedures (number)	3
		-		Time (days)	1,30
Getting electricity (rank)	61	Protecting investors (rank)	80	Cost (% of claim)	14.
Procedures (number)	6	Extent of disclosure index (0–10)	7		
ïme (days)	62	Extent of director liability index (0–10)	4	Resolving insolvency (rank)	8
Cost (% of income per capita)	66.7	Ease of shareholder suits index (0–10)	5	Time (years)	3.
		Strength of investor protection index (0–10)	5.3	Cost (% of estate)	
				Recovery rate (cents on the dollar)	34.
		✗ Paying taxes (rank)	53	-	
		Payments (number per year)	8		
		T ()			

GRENADA		Latin America & Caribbean		GNI per capita (US\$)	7,110
Ease of doing business (rank)	107	Upper middle income		Population (m)	0.1
Starting a business (rank)	72	Registering property (rank)	157	Trading across borders (rank)	61
Procedures (number)	6	Procedures (number)	8	Documents to export (number)	4
Time (days)	15	Time (days)	47	Time to export (days)	9
Cost (% of income per capita)	19.7	Cost (% of property value)	7.4	Cost to export (US\$ per container)	1,300
Minimum capital (% of income per capita)	0.0			Documents to import (number)	6
		Getting credit (rank)	130	Time to import (days)	9
Dealing with construction permits (rank)	9	Strength of legal rights index (0–10)	7	Cost to import (US\$ per container)	2,235
Procedures (number)	8	Depth of credit information index (0–6)	0		
Time (days)	123	Public registry coverage (% of adults)	0.0	Enforcing contracts (rank)	166
Cost (% of income per capita)	18.4	Private bureau coverage (% of adults)	0.0	Procedures (number)	46
				Time (days)	688
Getting electricity (rank)	71	Protecting investors (rank)	34	Cost (% of claim)	32.6
Procedures (number)	6	Extent of disclosure index (0–10)	4		
Time (days)	49	Extent of director liability index (0-10)	8	Resolving insolvency (rank)	189
Cost (% of income per capita)	280.9	Ease of shareholder suits index (0–10)	7	Time (years)	NO PRACTICE
		Strength of investor protection index (0–10)	6.3	Cost (% of estate)	NO PRACTICE
				Recovery rate (cents on the dollar)	0.0
		Paying taxes (rank)	90		
		Payments (number per year)	30		
		Time (hours per year)	140		
		Total tax rate (% of profit)	45.3		

			ining it cubici to a		
GUATEMALA		Latin America & Caribbean		GNI per capita (US\$)	3,120
Ease of doing business (rank)	79	Lower middle income		Population (m)	15.1
Starting a business (rank)	145	Registering property (rank)	23	Trading across borders (rank)	116
Procedures (number)	6	Procedures (number)	4	Documents to export (number)	8
Time (days)	19.5	Time (days)	23	Time to export (days)	17
Cost (% of income per capita)	46.4	Cost (% of property value)	0.8	Cost to export (US\$ per container)	1,435
Minimum capital (% of income per capita)	19.6			Documents to import (number)	7
		Getting credit (rank)	13	Time to import (days)	17
✓ Dealing with construction permits (rank)	61	Strength of legal rights index (0–10)	8	Cost to import (US\$ per container)	1,500
Procedures (number)	11	Depth of credit information index (0–6)	6		
Time (days)	107	Public registry coverage (% of adults)	19.1	Enforcing contracts (rank)	97
Cost (% of income per capita)	414.9	Private bureau coverage (% of adults)	8.6	Procedures (number)	31
				Time (days)	1,402
Getting electricity (rank)	34	Protecting investors (rank)	157	Cost (% of claim)	26.5
Procedures (number)	4	Extent of disclosure index (0–10)	3		
Time (days)	39	Extent of director liability index (0–10)	2	Resolving insolvency (rank)	109
Cost (% of income per capita)	548.8	Ease of shareholder suits index (0–10)	5	Time (years)	3.0
		Strength of investor protection index (0–10)	3.3	Cost (% of estate)	15
				Recovery rate (cents on the dollar)	27.7
		Paying taxes (rank)	85		
		Payments (number per year)	7		
		Time (hours per year)	326		
		Total tax rate (% of profit)	40.9		

GUINEA		Sub-Saharan Africa		GNI per capita (US\$)	460
Ease of doing business (rank)	175	Low income		Population (m)	11.5
Starting a business (rank)	146	Registering property (rank)	140	✓ Trading across borders (rank)	136
Procedures (number)	5	Procedures (number)	6	Documents to export (number)	7
Time (days)	16	Time (days)	59	Time to export (days)	36
Cost (% of income per capita)	81.0	Cost (% of property value)	9.1	Cost to export (US\$ per container)	915
Minimum capital (% of income per capita)	313.8			Documents to import (number)	g
		Getting credit (rank)	159	Time to import (days)	31
Dealing with construction permits (rank)	155	Strength of legal rights index (0–10)	6	Cost to import (US\$ per container)	1,390
Procedures (number)	29	Depth of credit information index (0–6)	0		
Time (days)	170	Public registry coverage (% of adults)	0.0	Enforcing contracts (rank)	134
Cost (% of income per capita)	91.6	Private bureau coverage (% of adults)	0.0	Procedures (number)	49
		-		Time (days)	276
Getting electricity (rank)	91	Protecting investors (rank)	178	Cost (% of claim)	45.0
Procedures (number)	4	Extent of disclosure index (0–10)	6		
Time (days)	69	Extent of director liability index (0–10)	1	Resolving insolvency (rank)	145
Cost (% of income per capita)	8,082.0	Ease of shareholder suits index (0–10)	1	Time (years)	3.8
		Strength of investor protection index $(0-10)$	2.7	Cost (% of estate)	8
		5 1 ,		Recovery rate (cents on the dollar)	17.6
		Paying taxes (rank)	186	2 • • • •	
		Payments (number per year)	57		
		Time (hours per year)	440		
		Total tax rate (% of profit)	91.2		

GUINEA-BISSAU		Sub-Saharan Africa		GNI per capita (US\$)	550
Ease of doing business (rank)	180	Low income		Population (m)	1.7
Starting a business (rank)	159	✓ Registering property (rank)	170	Trading across borders (rank)	125
Procedures (number)	9	Procedures (number)	8	Documents to export (number)	6
Time (days)	9	Time (days)	51	Time to export (days)	25
Cost (% of income per capita)	45.5	Cost (% of property value)	10.6	Cost to export (US\$ per container)	1,448
Minimum capital (% of income per capita)	364.1			Documents to import (number)	6
		Getting credit (rank)	130	Time to import (days)	22
Dealing with construction permits (rank)	119	Strength of legal rights index (0–10)	6	Cost to import (US\$ per container)	2,006
Procedures (number)	12	Depth of credit information index (0–6)	1		
Time (days)	152	Public registry coverage (% of adults)	1.1	Enforcing contracts (rank)	148
Cost (% of income per capita)	845.8	Private bureau coverage (% of adults)	0.0	Procedures (number)	40
				Time (days)	1,715
Getting electricity (rank)	188	Protecting investors (rank)	138	Cost (% of claim)	25.0
Procedures (number)	7	Extent of disclosure index (0–10)	6		
Time (days)	455	Extent of director liability index (0–10)	1	Resolving insolvency (rank)	189
Cost (% of income per capita)	1,871.3	Ease of shareholder suits index (0–10)	5	Time (years)	NO PRACTICE
		Strength of investor protection index (0–10)	4.0	Cost (% of estate)	NO PRACTICE
				Recovery rate (cents on the dollar)	0.0
		Paying taxes (rank)	153		
		Payments (number per year)	46		
		Time (hours per year)	208		
		Total tax rate (% of profit)	45.9		

 \checkmark Reform making it easier to do business

32.5

 $\pmb{\varkappa}$ Reform making it more difficult to do business

GUYANA		Latin America & Caribbean		GNI per capita (US\$)	3,410
Ease of doing business (rank)	115	Lower middle income		Population (m)	0.8
Starting a business (rank)	94	Registering property (rank)	111	Trading across borders (rank)	71
Procedures (number)	8	Procedures (number)	6	Documents to export (number)	6
Time (days)	20	Time (days)	75	Time to export (days)	19
Cost (% of income per capita)	12.4	Cost (% of property value)	4.6	Cost to export (US\$ per container)	730
Minimum capital (% of income per capita)	0.0			Documents to import (number)	7
		Getting credit (rank)	170	Time to import (days)	22
Dealing with construction permits (rank)	33	Strength of legal rights index (0–10)	4	Cost to import (US\$ per container)	720
Procedures (number)	8	Depth of credit information index (0–6)	0		
Time (days)	195	Public registry coverage (% of adults)	0.0	Enforcing contracts (rank)	73
Cost (% of income per capita)	16.4	Private bureau coverage (% of adults)	0.0	Procedures (number)	36
				Time (days)	581
Getting electricity (rank)	155	Protecting investors (rank)	80	Cost (% of claim)	25.2
Procedures (number)	8	Extent of disclosure index (0–10)	5		
Time (days)	109	Extent of director liability index (0–10)	5	Resolving insolvency (rank)	141
Cost (% of income per capita)	479.5	Ease of shareholder suits index (0–10)	6	Time (years)	3.0
		Strength of investor protection index (0–10)	5.3	Cost (% of estate)	29
				Recovery rate (cents on the dollar)	18.0
		 Paying taxes (rank) 	110		
		Payments (number per year)	35		
		Time (hours per year)	256		

HAITI		Latin America & Caribbean		GNI per capita (US\$)	760
	177	Low income		Population (m)	
Ease of doing business (rank)			120		10.2
Starting a business (rank)	187	Registering property (rank)	138	Trading across borders (rank)	151
Procedures (number)	12	Procedures (number)	5	Documents to export (number)	8
Time (days)	97	Time (days)	312	Time to export (days)	33
Cost (% of income per capita)	264.8	Cost (% of property value)	7.2	Cost to export (US\$ per container)	1,200
Minimum capital (% of income per capita)	19.1			Documents to import (number)	10
		Getting credit (rank)	165	Time to import (days)	31
Dealing with construction permits (rank)	141	Strength of legal rights index (0–10)	3	Cost to import (US\$ per container)	1,555
Procedures (number)	9	Depth of credit information index (0–6)	2		
Time (days)	1,129	Public registry coverage (% of adults)	1.1	Enforcing contracts (rank)	96
Cost (% of income per capita)	627.1	Private bureau coverage (% of adults)	0.0	Procedures (number)	35
		-		Time (days)	530
Getting electricity (rank)	67	Protecting investors (rank)	170	Cost (% of claim)	42.6
Procedures (number)	4	Extent of disclosure index (0–10)	2		
Time (days)	60	Extent of director liability index (0–10)	3	Resolving insolvency (rank)	189
Cost (% of income per capita)	3,800.1	Ease of shareholder suits index (0–10)	4	Time (years)	NO PRACTICE
		Strength of investor protection index (0–10)	3.0	Cost (% of estate)	NO PRACTICE
				Recovery rate (cents on the dollar)	0.0
		Paying taxes (rank)	132		
		Payments (number per year)	47		
		Time (hours per year)	184		
		Total tax rate (% of profit)	40.4		

	Latin America & Caribbean		GNI per capita (US\$)	2,070
127	Lower middle income		Population (m)	7.9
162	Registering property (rank)	94	Trading across borders (rank)	84
13	Procedures (number)	7	Documents to export (number)	5
14	Time (days)	23	Time to export (days)	12
45.3	Cost (% of property value)	5.7	Cost to export (US\$ per container)	1,345
15.2			Documents to import (number)	7
	Getting credit (rank)	13	Time to import (days)	16
83	Strength of legal rights index (0–10)	8	Cost to import (US\$ per container)	1,500
13	Depth of credit information index (0–6)	6		
109	Public registry coverage (% of adults)	21.1	Enforcing contracts (rank)	182
350.9	Private bureau coverage (% of adults)	31.9	Procedures (number)	47
			Time (days)	920
125	Protecting investors (rank)	170	Cost (% of claim)	35.2
8	Extent of disclosure index (0–10)	0		
33	Extent of director liability index (0-10)	5	Resolving insolvency (rank)	136
968.5	Ease of shareholder suits index (0–10)	4	Time (years)	3.8
	Strength of investor protection index (0–10)	3.0	Cost (% of estate)	15
			Recovery rate (cents on the dollar)	19.5
	Paying taxes (rank)	144		
	Payments (number per year)	47		
	Time (hours per year)	224		
	Total tax rate (% of profit)	39.2		
	162 13 14 45.3 15.2 83 13 109 350.9 125 8 33	127 Lower middle income 162 Registering property (rank) 13 Procedures (number) 14 Time (days) 45.3 Cost (% of property value) 15.2 Getting credit (rank) 83 Strength of legal rights index (0–10) 13 Depth of credit information index (0–6) 109 Public registry coverage (% of adults) 350.9 Private bureau coverage (% of adults) 125 Protecting investors (rank) 8 Extent of disclosure index (0–10) 33 Extent of director liability index (0–10) 968.5 Ease of shareholder suits index (0–10) Strength of investor protection index (0–10) Time (hours per year) Time (hours per year)	127 Lower middle income 162 Registering property (rank) 94 13 Procedures (number) 7 14 Time (days) 23 45.3 Cost (% of property value) 5.7 15.2 Getting credit (rank) 13 83 Strength of legal rights index (0–10) 8 13 Depth of credit information index (0–6) 6 109 Public registry coverage (% of adults) 21.1 350.9 Private bureau coverage (% of adults) 31.9 125 Protecting investors (rank) 170 8 Extent of disclosure index (0–10) 0 33 Extent of director liability index (0–10) 5 968.5 Ease of shareholder suits index (0–10) 4 Strength of investor protection index (0–10) 3.0 Paying taxes (rank) 144 Payments (number per year) 47 Time (hours per year) 224	127Lower middle incomePopulation (m)162Registering property (rank)94Trading across borders (rank)13Procedures (number)7Documents to export (number)14Time (days)23Time to export (days)45.3Cost (% of property value)5.7Cost to export (US\$ per container) Documents to import (number)15.2Getting credit (rank)13Time to import (days)83Strength of legal rights index (0–10)8Cost to import (US\$ per container)13Depth of credit information index (0–6)6109Public registry coverage (% of adults)21.1Enforcing contracts (rank)350.9Private bureau coverage (% of adults)31.9Procedures (number)3Extent of disclosure index (0–10)0Cost (% of claim)8Extent of director liability index (0–10)4Time (years)968.5Ease of shareholder suits index (0–10)3.0Cost (% of estate) Recovery rate (cents on the dollar)968.5Paying taxes (rank)144 Payments (number per year)144 47 Time (hours per year)224

		-	-	
	East Asia & Pacific		GNI per capita (US\$)	36,560
2	High income		Population (m)	7.2
5	* Registering property (rank)	89	Trading across borders (rank)	2
3	Procedures (number)	5	Documents to export (number)	3
2.5	Time (days)	35.5	Time to export (days)	6
0.8	Cost (% of property value)	7.7	Cost to export (US\$ per container)	590
0.0			Documents to import (number)	3
	Getting credit (rank)	3	Time to import (days)	5
1	Strength of legal rights index (0–10)	10	Cost to import (US\$ per container)	565
6	Depth of credit information index (0–6)	5		
71	Public registry coverage (% of adults)	0.0	Enforcing contracts (rank)	9
15.4	Private bureau coverage (% of adults)	93.6	Procedures (number)	27
			Time (days)	360
5	Protecting investors (rank)	3	Cost (% of claim)	21.2
4	Extent of disclosure index (0–10)	9		
38	Extent of director liability index (0-10)	8	Resolving insolvency (rank)	19
1.5	Ease of shareholder suits index (0–10)	10	Time (years)	1.1
	Strength of investor protection index (0–10)	9.0	Cost (% of estate)	9
			Recovery rate (cents on the dollar)	81.2
	Paying taxes (rank)	4		
	Payments (number per year)	3		
	Time (hours per year)	78		
	Total tax rate (% of profit)	22.9		
	2.5 0.8 0.0 1 6 71 15.4 5 4 38	2 High income 5 ★ Registering property (rank) 3 Procedures (number) 2.5 Time (days) 0.8 Cost (% of property value) 0.0 Getting credit (rank) 1 Strength of legal rights index (0−10) 6 Depth of credit information index (0−6) 71 Public registry coverage (% of adults) 15.4 Private bureau coverage (% of adults) 5 Protecting investors (rank) 4 Extent of disclosure index (0−10) 38 Extent of director liability index (0−10) 1.5 Ease of shareholder suits index (0−10) Strength of investor protection index (0−10) Strengt nof investor protection index (0−10) Raying taxes (rank) Payments (number per year) Time (hours per year) Time (hours per year)	2 High income 5 ★ Registering property (rank) 89 3 Procedures (number) 5 2.5 Time (days) 35.5 0.8 Cost (% of property value) 7.7 0.0 Getting credit (rank) 3 1 Strength of legal rights index (0–10) 10 6 Depth of credit information index (0–6) 5 71 Public registry coverage (% of adults) 0.0 15.4 Private bureau coverage (% of adults) 93.6 5 Protecting investors (rank) 3 4 Extent of disclosure index (0–10) 9 38 Extent of director liability index (0–10) 8 1.5 Ease of shareholder suits index (0–10) 10 Strength of investor protection index (0–10) 9.0 Paying taxes (rank) 4 Payments (number per year) 3 Time (hours per year) 78	2 High income Population (m) 5 × Registering property (rank) 89 Trading across borders (rank) 3 Procedures (number) 5 Documents to export (number) 2.5 Time (days) 35.5 Time to export (days) 0.8 Cost (% of property value) 7.7 Cost to export (US\$ per container) Documents to import (number) 0.0 Getting credit (rank) 3 Time to import (days) 1 Strength of legal rights index (0–10) 10 Cost to import (days) 6 Depth of credit information index (0–6) 5 Forcedures (number) 71 Public registry coverage (% of adults) 0.0 Enforcing contracts (rank) 15.4 Private bureau coverage (% of adults) 93.6 Procedures (number) 15.4 Private bureau coverage (% of adults) 93.6 Procedures (number) 3 Extent of disclosure index (0–10) 9 8 Extent of disclosure index (0–10) 3 Extent of director liability index (0–10) 10 Time (years) 3 Strength of investor protection index (0–10) 9.0 Cost (% of estate) 8 Extent of director liability index (0–10) 9.0 Cost (% of estate) 9 Resolving insolvency (rank) Recovery rate (cents

HUNGARY		Europe & Central Asia		GNI per capita (US\$)	12,390
Ease of doing business (rank)	54	Upper middle income		Population (m)	9.9
Starting a business (rank)	59	Registering property (rank)	45	Trading across borders (rank)	70
Procedures (number)	4	Procedures (number)	4	Documents to export (number)	6
Time (days)	5	Time (days)	16.5	Time to export (days)	17
Cost (% of income per capita)	8.6	Cost (% of property value)	5.0	Cost to export (US\$ per container)	885
Minimum capital (% of income per capita)	9.4			Documents to import (number)	6
		Getting credit (rank)	55	Time to import (days)	19
Dealing with construction permits (rank)	47	Strength of legal rights index (0–10)	7	Cost to import (US\$ per container)	845
Procedures (number)	24	Depth of credit information index (0–6)	4		
Time (days)	79	Public registry coverage (% of adults)	0.0	Enforcing contracts (rank)	15
Cost (% of income per capita)	9.2	Private bureau coverage (% of adults)	73.2	Procedures (number)	35
				Time (days)	395
Getting electricity (rank)	112	Protecting investors (rank)	128	Cost (% of claim)	15.0
Procedures (number)	5	Extent of disclosure index (0–10)	2		
Time (days)	252	Extent of director liability index (0–10)	4	Resolving insolvency (rank)	70
Cost (% of income per capita)	116.4	Ease of shareholder suits index (0–10)	7	Time (years)	2.0
		Strength of investor protection index (0–10)	4.3	Cost (% of estate)	15
				Recovery rate (cents on the dollar)	38.3
		Paying taxes (rank)	124		
		Payments (number per year)	12		
		Time (hours per year)	277		
		Total tax rate (% of profit)	49.7		

ICELAND		OECD high income		GNI per capita (US\$)	38,710
Ease of doing business (rank)	13	High income		Population (m)	0.3
Starting a business (rank)	52	Registering property (rank)	12	Trading across borders (rank)	50
Procedures (number)	5	Procedures (number)	3	Documents to export (number)	4
Time (days)	4.5	Time (days)	3.5	Time to export (days)	10
Cost (% of income per capita)	2.7	Cost (% of property value)	2.4	Cost to export (US\$ per container)	1,530
Minimum capital (% of income per capita)	10.5			Documents to import (number)	4
		Getting credit (rank)	42	Time to import (days)	9
Dealing with construction permits (rank)	41	Strength of legal rights index (0–10)	7	Cost to import (US\$ per container)	1,620
Procedures (number)	18	Depth of credit information index (0–6)	5		
Time (days)	77	Public registry coverage (% of adults)	0.0	Enforcing contracts (rank)	3
Cost (% of income per capita)	25.1	Private bureau coverage (% of adults)	100.0	Procedures (number)	27
				Time (days)	417
Getting electricity (rank)	1	Protecting investors (rank)	52	Cost (% of claim)	9.0
Procedures (number)	4	Extent of disclosure index (0–10)	7		
Time (days)	22	Extent of director liability index (0-10)	5	Resolving insolvency (rank)	11
Cost (% of income per capita)	14.3	Ease of shareholder suits index (0–10)	6	Time (years)	1.0
		Strength of investor protection index (0–10)	6.0	Cost (% of estate)	4
				Recovery rate (cents on the dollar)	84.5
		✓ Paying taxes (rank)	37		
		Payments (number per year)	26		
		Time (hours per year)	140		
		Total tax rate (% of profit)	29.9		

INDIA		South Asia		GNI per capita (US\$)	1,530
Ease of doing business (rank)	134	Lower middle income		Population (m)	1,236.7
Starting a business (rank)	179	Registering property (rank)	92	Trading across borders (rank)	132
Procedures (number)	12	Procedures (number)	5	Documents to export (number)	9
Time (days)	27	Time (days)	44	Time to export (days)	16
Cost (% of income per capita)	47.3	Cost (% of property value)	7.0	Cost to export (US\$ per container)	1,170
Minimum capital (% of income per capita)	124.4			Documents to import (number)	11
		Getting credit (rank)	28	Time to import (days)	20
Dealing with construction permits (rank)	182	Strength of legal rights index (0–10)	8	Cost to import (US\$ per container)	1,250
Procedures (number)	35	Depth of credit information index (0–6)	5		
Time (days)	168	Public registry coverage (% of adults)	0.0	Enforcing contracts (rank)	186
Cost (% of income per capita)	2,640.4	Private bureau coverage (% of adults)	19.8	Procedures (number)	46
				Time (days)	1,420
Getting electricity (rank)	111	Protecting investors (rank)	34	Cost (% of claim)	39.6
Procedures (number)	7	Extent of disclosure index (0–10)	7		
Time (days)	67	Extent of director liability index (0–10)	4	Resolving insolvency (rank)	121
Cost (% of income per capita)	230.7	Ease of shareholder suits index (0–10)	8	Time (years)	4.3
		Strength of investor protection index (0–10)	6.3	Cost (% of estate)	9
				Recovery rate (cents on the dollar)	25.6
		Paying taxes (rank)	158		
		Payments (number per year)	33		
		Time (hours per year)	243		
		Total tax rate (% of profit)	62.8		

INDONESIA		East Asia & Pacific		GNI per capita (US\$)	3,420
Ease of doing business (rank)	120	Lower middle income		Population (m)	246.9
Starting a business (rank)	175	Registering property (rank)	101	Trading across borders (rank)	54
Procedures (number)	10	Procedures (number)	6	Documents to export (number)	4
Time (days)	48	Time (days)	22	Time to export (days)	17
Cost (% of income per capita)	20.5	Cost (% of property value)	10.9	Cost to export (US\$ per container)	615
Minimum capital (% of income per capita)	38.5			Documents to import (number)	8
		✓ Getting credit (rank)	86	Time to import (days)	23
Dealing with construction permits (rank)	88	Strength of legal rights index (0–10)	5	Cost to import (US\$ per container)	660
Procedures (number)	13	Depth of credit information index (0–6)	4		
Time (days)	158	Public registry coverage (% of adults)	41.2	Enforcing contracts (rank)	147
Cost (% of income per capita)	87.2	Private bureau coverage (% of adults)	0.0	Procedures (number)	40
				Time (days)	498
Getting electricity (rank)	121	Protecting investors (rank)	52	Cost (% of claim)	139.4
Procedures (number)	6	Extent of disclosure index (0–10)	10		
Time (days)	101	Extent of director liability index (0–10)	5	Resolving insolvency (rank)	144
Cost (% of income per capita)	370.6	Ease of shareholder suits index (0–10)	3	Time (years)	4.5
		Strength of investor protection index (0–10)	6.0	Cost (% of estate)	18
				Recovery rate (cents on the dollar)	17.9
		Paying taxes (rank)	137		
		Payments (number per year)	52		
		Time (hours per year)	259		
		Total tax rate (% of profit)	32.2		

IRAN, ISLAMIC REP.		Middle East & North Africa		GNI per capita (US\$)	7,211
Ease of doing business (rank)	152	Upper middle income		Population (m)	76.4
Starting a business (rank)	107	Registering property (rank)	168	Trading across borders (rank)	153
Procedures (number)	8	Procedures (number)	9	Documents to export (number)	7
Time (days)	16	Time (days)	36	Time to export (days)	25
Cost (% of income per capita)	3.1	Cost (% of property value)	10.6	Cost to export (US\$ per container)	1,470
Minimum capital (% of income per capita)	0.4			Documents to import (number)	10
		Getting credit (rank)	86	Time to import (days)	37
Dealing with construction permits (rank)	169	Strength of legal rights index (0–10)	4	Cost to import (US\$ per container)	2,100
Procedures (number)	16	Depth of credit information index (0–6)	5		
Time (days)	319.5	Public registry coverage (% of adults)	41.6	Enforcing contracts (rank)	51
Cost (% of income per capita)	224.7	Private bureau coverage (% of adults)	33.3	Procedures (number)	40
				Time (days)	505
Getting electricity (rank)	169	Protecting investors (rank)	147	Cost (% of claim)	17.0
Procedures (number)	7	Extent of disclosure index (0–10)	7		
Time (days)	140	Extent of director liability index (0–10)	4	Resolving insolvency (rank)	129
Cost (% of income per capita)	694.9	Ease of shareholder suits index (0–10)	0	Time (years)	4.5
		Strength of investor protection index (0–10)	3.7	Cost (% of estate)	9
				Recovery rate (cents on the dollar)	22.4
		Paying taxes (rank)	139		
		Payments (number per year)	20		
		Time (hours per year)	344		
		Total tax rate (% of profit)	44.1		

> 312 27.8

			,		
IRAQ		Middle East & North Africa		GNI per capita (US\$)	5,870
Ease of doing business (rank)	151	Upper middle income		Population (m)	32.6
Starting a business (rank)	169	Registering property (rank)	108	Trading across borders (rank)	179
Procedures (number)	10	Procedures (number)	5	Documents to export (number)	10
Time (days)	29	Time (days)	51	Time to export (days)	80
Cost (% of income per capita)	39.3	Cost (% of property value)	8.2	Cost to export (US\$ per container)	3,550
Minimum capital (% of income per capita)	13.1			Documents to import (number)	10
		Getting credit (rank)	180	Time to import (days)	82
Dealing with construction permits (rank)	20	Strength of legal rights index (0–10)	3	Cost to import (US\$ per container)	3,650
Procedures (number)	10	Depth of credit information index (0–6)	0		
Time (days)	139	Public registry coverage (% of adults)	0.0	Enforcing contracts (rank)	142
Cost (% of income per capita)	17.2	Private bureau coverage (% of adults)	0.0	Procedures (number)	51
				Time (days)	520
Getting electricity (rank)	39	Protecting investors (rank)	128	Cost (% of claim)	28.1
Procedures (number)	5	Extent of disclosure index (0–10)	4		
Time (days)	47	Extent of director liability index (0–10)	5	Resolving insolvency (rank)	189
Cost (% of income per capita)	238.1	Ease of shareholder suits index (0–10)	4	Time (years)	NO PRACTICE
		Strength of investor protection index (0–10)	4.3	Cost (% of estate)	NO PRACTICE
				Recovery rate (cents on the dollar)	0.0
		Paying taxes (rank)	63		
		Payments (number per year)	13		

Time (hours per year) Total tax rate (% of profit)

IRELAND		OECD high income		GNI per capita (US\$)	38,970
Ease of doing business (rank)	15	High income		Population (m)	4.6
Starting a business (rank)	12	Registering property (rank)	57	Trading across borders (rank)	20
Procedures (number)	4	Procedures (number)	5	Documents to export (number)	2
Time (days)	10	Time (days)	37	Time to export (days)	8
Cost (% of income per capita)	0.3	Cost (% of property value)	2.6	Cost to export (US\$ per container)	1,160
Minimum capital (% of income per capita)	0.0			Documents to import (number)	2
		Getting credit (rank)	13	Time to import (days)	10
Dealing with construction permits (rank)	115	Strength of legal rights index (0–10)	9	Cost to import (US\$ per container)	1,121
Procedures (number)	12	Depth of credit information index (0–6)	5		
Time (days)	156	Public registry coverage (% of adults)	0.0	Enforcing contracts (rank)	62
Cost (% of income per capita)	446.3	Private bureau coverage (% of adults)	100.0	Procedures (number)	21
				Time (days)	650
Getting electricity (rank)	100	Protecting investors (rank)	6	Cost (% of claim)	26.9
Procedures (number)	5	Extent of disclosure index (0–10)	10		
Time (days)	205	Extent of director liability index (0-10)	6	Resolving insolvency (rank)	8
Cost (% of income per capita)	89.4	Ease of shareholder suits index (0–10)	9	Time (years)	0.4
		Strength of investor protection index (0–10)	8.3	Cost (% of estate)	9
				Recovery rate (cents on the dollar)	87.6
		Paying taxes (rank)	6		
		Payments (number per year)	9		
		Time (hours per year)	80		
		Total tax rate (% of profit)	25.7		

ISRAEL		OECD high income		GNI per capita (US\$)	28,930
Ease of doing business (rank)	35	High income		Population (m)	7.9
✓ Starting a business (rank)	35	Registering property (rank)	151	Trading across borders (rank)	10
Procedures (number)	5	Procedures (number)	6	Documents to export (number)	4
Time (days)	14	Time (days)	81	Time to export (days)	10
Cost (% of income per capita)	4.1	Cost (% of property value)	7.3	Cost to export (US\$ per container)	620
Minimum capital (% of income per capita)	0.0			Documents to import (number)	4
		Getting credit (rank)	13	Time to import (days)	10
Dealing with construction permits (rank)	140	Strength of legal rights index (0–10)	9	Cost to import (US\$ per container)	565
Procedures (number)	17	Depth of credit information index (0–6)	5		
Time (days)	210	Public registry coverage (% of adults)	0.0	Enforcing contracts (rank)	93
Cost (% of income per capita)	86.3	Private bureau coverage (% of adults)	100.0	Procedures (number)	35
		5		Time (days)	890
Getting electricity (rank)	103	Protecting investors (rank)	6	Cost (% of claim)	25.3
Procedures (number)	6	Extent of disclosure index (0–10)	7		
Time (days)	132	Extent of director liability index (0–10)	9	Resolving insolvency (rank)	35
Cost (% of income per capita)	13.8	Ease of shareholder suits index (0–10)	9	Time (years)	2.0
		Strength of investor protection index (0–10)	8.3	Cost (% of estate)	23
		5		Recovery rate (cents on the dollar)	60.6
		Paying taxes (rank)	93	-	
		Payments (number per year)	33		
		Time (hours per year)	235		
		Total tax rate (% of profit)	29.9		

\checkmark Reform making it easier to do business	$oldsymbol{\kappa}$ Reform making it more difficult to do business
---	--

ITALY	OECD high income		GNI per capita (US\$)	33,840
Ease of doing business (rank) 6	6 High income		Population (m)	60.9
Starting a business (rank) 9	A Registering property (rank)	34	Trading across borders (rank)	56
Procedures (number)	5 Procedures (number)	4	Documents to export (number)	3
Time (days)	5 Time (days)	16	Time to export (days)	19
Cost (% of income per capita) 14.	2 Cost (% of property value)	4.4	Cost to export (US\$ per container)	1,195
Minimum capital (% of income per capita) 9.	3		Documents to import (number)	3
	Getting credit (rank)	109	Time to import (days)	18
Dealing with construction permits (rank) 11.	Strength of legal rights index (0–10)	3	Cost to import (US\$ per container)	1,145
Procedures (number) 1		5		
Time (days) 233.	Public registry coverage (% of adults)	25.6	Enforcing contracts (rank)	103
Cost (% of income per capita) 186.	Private bureau coverage (% of adults)	100.0	Procedures (number)	37
			Time (days)	1,185
Getting electricity (rank) 8	Protecting investors (rank)	52	Cost (% of claim)	23.1
Procedures (number)	Extent of disclosure index (0–10)	7		
Time (days) 12	Extent of director liability index (0–10)	4	 Resolving insolvency (rank) 	33
Cost (% of income per capita) 215.	Ease of shareholder suits index (0–10)	7	Time (years)	1.8
	Strength of investor protection index (0–10)	6.0	Cost (% of estate)	22
			Recovery rate (cents on the dollar)	62.7
	Paying taxes (rank)	138	-	
	Payments (number per year)	15		
	Time (hours per year)	269		
	Total tax rate (% of profit)	65.8		

JAMAICA		Latin America & Caribbean		GNI per capita (US\$)	5,140
Ease of doing business (rank)	94	Upper middle income		Population (m)	2.7
Starting a business (rank)	23	× Registering property (rank)	114	Trading across borders (rank)	118
Procedures (number)	5	Procedures (number)	6	Documents to export (number)	6
Time (days)	6	Time (days)	36	Time to export (days)	20
Cost (% of income per capita)	6.4	Cost (% of property value)	9.5	Cost to export (US\$ per container)	1,530
Minimum capital (% of income per capita)	0.0			Documents to import (number)	7
		✓ Getting credit (rank)	109	Time to import (days)	17
Dealing with construction permits (rank)	52	Strength of legal rights index (0–10)	8	Cost to import (US\$ per container)	2,130
Procedures (number)	8	Depth of credit information index (0–6)	0		
Time (days)	135	Public registry coverage (% of adults)	0.0	Enforcing contracts (rank)	131
Cost (% of income per capita)	207.1	Private bureau coverage (% of adults)	0.0	Procedures (number)	35
		-		Time (days)	655
Getting electricity (rank)	132	Protecting investors (rank)	80	Cost (% of claim)	45.6
Procedures (number)	6	Extent of disclosure index (0–10)	4		
Time (days)	96	Extent of director liability index (0–10)	8	Resolving insolvency (rank)	31
Cost (% of income per capita)	540.6	Ease of shareholder suits index (0–10)	4	Time (years)	1.1
		Strength of investor protection index (0–10)	5.3	Cost (% of estate)	18
		5		Recovery rate (cents on the dollar)	64.2
		✓ Paying taxes (rank)	168	, , , , , , , , , , , , , , , , , , ,	
		Payments (number per year)	36		
		Time (hours per year)	368		
		Total tax rate (% of profit)	44.3		

JAPAN OECD high income GNI per capita (US\$) Ease of doing business (rank) 27 High income Population (m) Starting a business (rank) 120 Registering property (rank) 66 Trading across borders (rank) Procedures (number) 8 Procedures (number) 6 Documents to export (number) Time (days) 22 Time (days) 13 Time to export (days)	47,870 127.6 23 3 11 890
Starting a business (rank)120Registering property (rank)66Trading across borders (rank)Procedures (number)8Procedures (number)6Documents to export (number)	23 3 11
Procedures (number) 8 Procedures (number) 6 Documents to export (number)	3 11
	11
Time (days) 22 Time (days) 13 Time to export (days)	
	890
Cost (% of income per capita) 7.5 Cost (% of property value) 5.8 Cost to export (US\$ per container)	
Minimum capital (% of income per capita) 0.0 Documents to import (number)	5
Getting credit (rank) 28 Time to import (days)	11
Dealing with construction permits (rank) 91 Strength of legal rights index (0–10) 7 Cost to import (US\$ per container)	970
Procedures (number) 14 Depth of credit information index (0–6) 6	
Time (days) 193 Public registry coverage (% of adults) 0.0 Enforcing contracts (rank)	36
Cost (% of income per capita) 28.1 Private bureau coverage (% of adults) 100.0 Procedures (number)	31
Time (days)	360
Getting electricity (rank) 26 Protecting investors (rank) 16 Cost (% of claim)	32.2
Procedures (number) 3 Extent of disclosure index (0–10) 7	
Time (days) 105 Extent of director liability index (0–10) 6 Resolving insolvency (rank)	1
Cost (% of income per capita) 0.0 Ease of shareholder suits index (0–10) 8 Time (years)	0.6
Strength of investor protection index (0–10) 7.0 Cost (% of estate)	4
Recovery rate (cents on the dollar)	92.8
Paying taxes (rank) 140	
Payments (number per year) 14	
Time (hours per year) 330	
Total tax rate (% of profit) 49.7	

44.2

			g it easier to ut		cult to do busilless
JORDAN		Middle East & North Africa		GNI per capita (US\$)	4,720
Ease of doing business (rank)	119	Upper middle income		Population (m)	6.3
Starting a business (rank)	117	Registering property (rank)	104	Trading across borders (rank)	57
Procedures (number)	7	Procedures (number)	7	Documents to export (number)	5
Time (days)	12	Time (days)	21	Time to export (days)	13
Cost (% of income per capita)	22.3	Cost (% of property value)	7.5	Cost to export (US\$ per container)	825
Minimum capital (% of income per capita)	0.0			Documents to import (number)	7
		Getting credit (rank)	170	Time to import (days)	15
Dealing with construction permits (rank)	111	Strength of legal rights index (0–10)	2	Cost to import (US\$ per container)	1,235
Procedures (number)	17	Depth of credit information index (0–6)	2		
Time (days)	70	Public registry coverage (% of adults)	2.0	Enforcing contracts (rank)	133
Cost (% of income per capita)	499.5	Private bureau coverage (% of adults)	0.0	Procedures (number)	38
				Time (days)	689
Getting electricity (rank)	41	Protecting investors (rank)	170	Cost (% of claim)	31.2
Procedures (number)	5	Extent of disclosure index (0–10)	4		
Time (days)	47	Extent of director liability index (0–10)	4	Resolving insolvency (rank)	113
Cost (% of income per capita)	276.3	Ease of shareholder suits index (0–10)	1	Time (years)	3.0
		Strength of investor protection index (0–10)	3.0	Cost (% of estate)	20
				Recovery rate (cents on the dollar)	27.2
		Paying taxes (rank)	35		
		Payments (number per year)	25		
		Time (hours per year)	151		
		Total tax rate (% of profit)	28.9		

KAZAKHSTAN		Europe & Central Asia		GNI per capita (US\$)	9,730
Ease of doing business (rank)	50	Upper middle income		Population (m)	16.8
Starting a business (rank)	30	Registering property (rank)	18	Trading across borders (rank)	186
Procedures (number)	6	Procedures (number)	4	Documents to export (number)	10
Time (days)	12	Time (days)	23	Time to export (days)	81
Cost (% of income per capita)	0.6	Cost (% of property value)	0.1	Cost to export (US\$ per container)	4,885
Minimum capital (% of income per capita)	0.0			Documents to import (number)	12
		Getting credit (rank)	86	Time to import (days)	6
Dealing with construction permits (rank)	145	Strength of legal rights index (0–10)	4	Cost to import (US\$ per container)	4,86
Procedures (number)	29	Depth of credit information index (0–6)	5		
Time (days)	157	Public registry coverage (% of adults)	0.0	Enforcing contracts (rank)	2
Cost (% of income per capita)	87.3	Private bureau coverage (% of adults)	45.6	Procedures (number)	3
				Time (days)	37
Getting electricity (rank)	87	Protecting investors (rank)	22	Cost (% of claim)	22.
Procedures (number)	6	Extent of disclosure index (0–10)	7		
Time (days)	88	Extent of director liability index (0-10)	6	Resolving insolvency (rank)	5
Cost (% of income per capita)	65.3	Ease of shareholder suits index (0–10)	7	Time (years)	1.
		Strength of investor protection index (0–10)	6.7	Cost (% of estate)	1
		5		Recovery rate (cents on the dollar)	43.
		Paying taxes (rank)	18		
		Payments (number per year)	7		
		Time (hours per year)	188		
		Total tax rate (% of profit)	28.6		

	Sub-Saharan Africa		GNI per capita (US\$)	840
129	Low income		Population (m)	43.2
134	Registering property (rank)	163	Trading across borders (rank)	156
10	Procedures (number)	9	Documents to export (number)	8
32	Time (days)	73	Time to export (days)	26
38.2	Cost (% of property value)	4.3	Cost to export (US\$ per container)	2,255
0.0			Documents to import (number)	9
	Getting credit (rank)	13	Time to import (days)	26
47	Strength of legal rights index (0–10)	10	Cost to import (US\$ per container)	2,350
9	Depth of credit information index (0–6)	4		
125	Public registry coverage (% of adults)	0.0	Enforcing contracts (rank)	151
191.3	Private bureau coverage (% of adults)	4.7	Procedures (number)	44
			Time (days)	465
166	Protecting investors (rank)	98	Cost (% of claim)	47.2
6	Extent of disclosure index (0–10)	3		
158	Extent of director liability index (0-10)	2	Resolving insolvency (rank)	123
1,090.7	Ease of shareholder suits index (0–10)	10	Time (years)	4.5
	Strength of investor protection index (0–10)	5.0	Cost (% of estate)	22
			Recovery rate (cents on the dollar)	24.7
	Paying taxes (rank)	166		
	Payments (number per year)	41		
	Time (hours per year)	308		
	134 10 32 38.2 0.0 47 9 125 191.3 166 6 158	129 Low income 134 Registering property (rank) 10 Procedures (number) 32 Time (days) 38.2 Cost (% of property value) 0.0 Getting credit (rank) 47 Strength of legal rights index (0–10) 9 Depth of credit information index (0–6) 125 Public registry coverage (% of adults) 191.3 Private bureau coverage (% of adults) 166 Protecting investors (rank) 6 Extent of disclosure index (0–10) 158 Extent of director liability index (0–10) 158 Extent of investor protection index (0–10) 1,090.7 Ease of shareholder suits index (0–10) Strength of investor protection index (0–10) Strength of investor protection index (0–10) Paying taxes (rank) Payments (number per year)	129 Low income 134 Registering property (rank) 163 10 Procedures (number) 9 32 Time (days) 73 38.2 Cost (% of property value) 4.3 0.0 Getting credit (rank) 13 47 Strength of legal rights index (0–10) 10 9 Depth of credit information index (0–6) 4 125 Public registry coverage (% of adults) 0.0 191.3 Private bureau coverage (% of adults) 4.7 166 Protecting investors (rank) 98 6 Extent of disclosure index (0–10) 3 158 Extent of director liability index (0–10) 2 1,090.7 Ease of shareholder suits index (0–10) 10 Strength of investor protection index (0–10) 5.0 Paying taxes (rank) 166 Payments (number per year) 41	129 Low income Population (m) 134 Registering property (rank) 163 Trading across borders (rank) 10 Procedures (number) 9 Documents to export (number) 32 Time (days) 73 Time to export (days) 38.2 Cost (% of property value) 4.3 Cost to export (US\$ per container) 0.0 Documents to import (number) Documents to import (days) 47 Strength of legal rights index (0–10) 10 Cost to import (days) 9 Depth of credit information index (0–6) 4 125 Public registry coverage (% of adults) 0.0 Enforcing contracts (rank) 191.3 Private bureau coverage (% of adults) 4.7 Procedures (number) 166 Protecting investors (rank) 98 Cost (% of claim) 6 Extent of disclosure index (0–10) 3 3 158 Extent of director liability index (0–10) 2 Resolving insolvency (rank) 1,090.7 Ease of shareholder suits index (0–10) 5.0 Cost (% of estate) Recovery rate (cents on the dollar) Paying taxes (rank) 166 Paying taxes (rank

	~	Reform n	naking it	easier to	do business	★ Reform	making it	more
--	---	----------	-----------	-----------	-------------	----------	-----------	------

Reform making i	t more	difficult to	o do	business
-----------------	--------	--------------	------	----------

KIRIBATI		East Asia & Pacific		GNI per capita (US\$)	2,260
Ease of doing business (rank)	122	Lower middle income		Population (m)	0.1
Starting a business (rank)	156	Registering property (rank)	73	Trading across borders (rank)	77
Procedures (number)	7	Procedures (number)	5	Documents to export (number)	6
Time (days)	31	Time (days)	513	Time to export (days)	20
Cost (% of income per capita)	22.7	Cost (% of property value)	0.0	Cost to export (US\$ per container)	870
Minimum capital (% of income per capita)	21.7			Documents to import (number)	6
		Getting credit (rank)	165	Time to import (days)	21
Dealing with construction permits (rank)	133	Strength of legal rights index (0–10)	5	Cost to import (US\$ per container)	870
Procedures (number)	16	Depth of credit information index (0–6)	0		
Time (days)	170	Public registry coverage (% of adults)	0.0	Enforcing contracts (rank)	74
Cost (% of income per capita)	167.9	Private bureau coverage (% of adults)	0.0	Procedures (number)	32
				Time (days)	660
Getting electricity (rank)	159	Protecting investors (rank)	52	Cost (% of claim)	25.8
Procedures (number)	6	Extent of disclosure index (0–10)	6		
Time (days)	97	Extent of director liability index (0-10)	5	Resolving insolvency (rank)	189
Cost (% of income per capita)	5,296.4	Ease of shareholder suits index (0–10)	7	Time (years)	NO PRACTICE
		Strength of investor protection index (0–10)	6.0	Cost (% of estate)	NO PRACTICE
				Recovery rate (cents on the dollar)	0.0
		Paying taxes (rank)	10		
		Payments (number per year)	7		
		Time (hours per year)	120		
		Total tax rate (% of profit)	31.8		

KOREA, REP.		OECD high income		GNI per capita (US\$)	22,670
Ease of doing business (rank)	7	High income		Population (m)	50.0
Starting a business (rank)	34	Registering property (rank)	75	Trading across borders (rank)	3
Procedures (number)	5	Procedures (number)	7	Documents to export (number)	3
Time (days)	5.5	Time (days)	9	Time to export (days)	8
Cost (% of income per capita)	14.6	Cost (% of property value)	5.1	Cost to export (US\$ per container)	670
Minimum capital (% of income per capita)	0.0			Documents to import (number)	3
		✓ Getting credit (rank)	13	Time to import (days)	7
Dealing with construction permits (rank)	18	Strength of legal rights index (0–10)	8	Cost to import (US\$ per container)	695
Procedures (number)	11	Depth of credit information index (0–6)	6		
Time (days)	29	Public registry coverage (% of adults)	100.0	Enforcing contracts (rank)	2
Cost (% of income per capita)	123.9	Private bureau coverage (% of adults)	100.0	Procedures (number)	33
		-		Time (days)	230
Getting electricity (rank)	2	Protecting investors (rank)	52	Cost (% of claim)	10.3
Procedures (number)	4	Extent of disclosure index (0–10)	7		
Time (days)	18	Extent of director liability index (0–10)	4	Resolving insolvency (rank)	15
Cost (% of income per capita)	17.7	Ease of shareholder suits index (0–10)	7	Time (years)	1.5
		Strength of investor protection index (0–10)	6.0	Cost (% of estate)	4
		5 1		Recovery rate (cents on the dollar)	82.3
		Paying taxes (rank)	25	· · · ·	
		Payments (number per year)	10		
		Time (hours per year)	187		
		Total tax rate (% of profit)	27.9		

KOSOVO		Europe & Central Asia		GNI per capita (US\$)	3,640
Ease of doing business (rank)	86	Lower middle income		Population (m)	1.8
✓ Starting a business (rank)	100	Registering property (rank)	58	Trading across borders (rank)	121
Procedures (number)	6	Procedures (number)	7	Documents to export (number)	8
Time (days)	30	Time (days)	28	Time to export (days)	15
Cost (% of income per capita)	22.1	Cost (% of property value)	0.3	Cost to export (US\$ per container)	1,775
Minimum capital (% of income per capita)	0.0			Documents to import (number)	7
		Getting credit (rank)	28	Time to import (days)	15
✓ Dealing with construction permits (rank)	136	Strength of legal rights index (0–10)	8	Cost to import (US\$ per container)	1,810
Procedures (number)	15	Depth of credit information index (0–6)	5		
Time (days)	151	Public registry coverage (% of adults)	22.1	Enforcing contracts (rank)	138
Cost (% of income per capita)	514.7	Private bureau coverage (% of adults)	0.0	Procedures (number)	53
				Time (days)	420
Getting electricity (rank)	121	Protecting investors (rank)	98	Cost (% of claim)	33.0
Procedures (number)	7	Extent of disclosure index (0–10)	6		
Time (days)	48	Extent of director liability index (0–10)	6	Resolving insolvency (rank)	83
Cost (% of income per capita)	881.1	Ease of shareholder suits index (0–10)	3	Time (years)	2.0
		Strength of investor protection index (0–10)	5.0	Cost (% of estate)	15
				Recovery rate (cents on the dollar)	35.3
		Paying taxes (rank)	43		
		Payments (number per year)	33		
		Time (hours per year)	162		
		Total tax rate (% of profit)	15.4		

✓ Reform making it easier to do business $oldsymbol{\kappa}$ Reform making it more difficult to do business

33.4

			y it easier to u		cuit to do busilie
KUWAIT		Middle East & North Africa		GNI per capita (US\$)	45,824
Ease of doing business (rank)	104	High income		Population (m)	3.3
× Starting a business (rank)	152	Registering property (rank)	90	Trading across borders (rank)	112
Procedures (number)	12	Procedures (number)	8	Documents to export (number)	7
Time (days)	32	Time (days)	47	Time to export (days)	16
Cost (% of income per capita)	1.1	Cost (% of property value)	0.5	Cost to export (US\$ per container)	1,085
Minimum capital (% of income per capita)	77.9			Documents to import (number)	10
		Getting credit (rank)	130	Time to import (days)	19
Dealing with construction permits (rank)	133	Strength of legal rights index (0–10)	3	Cost to import (US\$ per container)	1,250
Procedures (number)	24	Depth of credit information index (0–6)	4		
Time (days)	130	Public registry coverage (% of adults)	0.0	Enforcing contracts (rank)	119
Cost (% of income per capita)	99.2	Private bureau coverage (% of adults)	29.0	Procedures (number)	50
				Time (days)	566
Getting electricity (rank)	59	Protecting investors (rank)	80	Cost (% of claim)	18.8
Procedures (number)	7	Extent of disclosure index (0–10)	4		
Time (days)	42	Extent of director liability index (0–10)	9	Resolving insolvency (rank)	94
Cost (% of income per capita)	44.7	Ease of shareholder suits index (0–10)	3	Time (years)	4.2
		Strength of investor protection index (0–10)	5.3	Cost (% of estate)	10
				Recovery rate (cents on the dollar)	32.0
		Paying taxes (rank)	11		
		Payments (number per year)	12		
		Time (hours per year)	98		
		Total tax rate (% of profit)	12.4		

KYRGYZ REPUBLIC		Europe & Central Asia		GNI per capita (US\$)	990
Ease of doing business (rank)	68	Low income		Population (m)	5.6
Starting a business (rank)	12	Registering property (rank)	9	Trading across borders (rank)	182
Procedures (number)	2	Procedures (number)	4	Documents to export (number)	9
Time (days)	8	Time (days)	6	Time to export (days)	63
Cost (% of income per capita)	2.7	Cost (% of property value)	0.3	Cost to export (US\$ per container)	4,360
Minimum capital (% of income per capita)	0.0			Documents to import (number)	11
		Getting credit (rank)	13	Time to import (days)	75
Dealing with construction permits (rank)	66	Strength of legal rights index (0–10)	10	Cost to import (US\$ per container)	5,150
Procedures (number)	12	Depth of credit information index (0–6)	4		
Time (days)	142	Public registry coverage (% of adults)	0.0	Enforcing contracts (rank)	70
Cost (% of income per capita)	128.7	Private bureau coverage (% of adults)	32.1	Procedures (number)	38
				Time (days)	260
Getting electricity (rank)	180	Protecting investors (rank)	22	Cost (% of claim)	37.0
Procedures (number)	7	Extent of disclosure index (0–10)	7		
Time (days)	159	Extent of director liability index (0-10)	5	Resolving insolvency (rank)	132
Cost (% of income per capita)	2,256.4	Ease of shareholder suits index (0–10)	8	Time (years)	4.0
		Strength of investor protection index (0–10)	6.7	Cost (% of estate)	15
				Recovery rate (cents on the dollar)	21.7
		Paying taxes (rank)	127		
		Payments (number per year)	51		
		Time (hours per year)	210		

LAO PDR		East Asia & Pacific		GNI per capita (US\$)	1,260
Ease of doing business (rank)	159	Lower middle income		Population (m)	6.6
Starting a business (rank)	85	Registering property (rank)	76	Trading across borders (rank)	161
Procedures (number)	6	Procedures (number)	5	Documents to export (number)	10
Time (days)	92	Time (days)	98	Time to export (days)	23
Cost (% of income per capita)	6.7	Cost (% of property value)	1.1	Cost to export (US\$ per container)	1,950
Minimum capital (% of income per capita)	0.0			Documents to import (number)	10
		Getting credit (rank)	159	Time to import (days)	26
Dealing with construction permits (rank)	96	Strength of legal rights index (0–10)	4	Cost to import (US\$ per container)	1,910
Procedures (number)	23	Depth of credit information index (0–6)	2		
Time (days)	108	Public registry coverage (% of adults)	2.4	Enforcing contracts (rank)	104
Cost (% of income per capita)	45.8	Private bureau coverage (% of adults)	0.0	Procedures (number)	42
				Time (days)	443
Getting electricity (rank)	140	Protecting investors (rank)	187	Cost (% of claim)	31.6
Procedures (number)	5	Extent of disclosure index (0–10)	2		
Time (days)	134	Extent of director liability index (0–10)	1	Resolving insolvency (rank)	189
Cost (% of income per capita)	1,913.0	Ease of shareholder suits index (0–10)	2	Time (years)	NO PRACTICE
		Strength of investor protection index (0-10)	1.7	Cost (% of estate)	NO PRACTICE
				Recovery rate (cents on the dollar)	0.0
		Paying taxes (rank)	119		
		Payments (number per year)	34		
		Time (hours per year)	362		
		Total tax rate (% of profit)	26.8		

30.2

LATVIA		Europe & Central Asia		GNI per capita (US\$)	14,180
Ease of doing business (rank)	24	High income		Population (m)	2.0
✓ Starting a business (rank)	57	Registering property (rank)	33	✓ Trading across borders (rank)	17
Procedures (number)	4	Procedures (number)	5	Documents to export (number)	5
Time (days)	12.5	Time (days)	18	Time to export (days)	10
Cost (% of income per capita)	1.9	Cost (% of property value)	2.0	Cost to export (US\$ per container)	600
Minimum capital (% of income per capita)	0.0			Documents to import (number)	5
		 Getting credit (rank) 	3	Time to import (days)	11
Dealing with construction permits (rank)	79	Strength of legal rights index (0–10)	10	Cost to import (US\$ per container)	801
Procedures (number)	18	Depth of credit information index (0–6)	5		
Time (days)	152	Public registry coverage (% of adults)	73.6	Enforcing contracts (rank)	21
Cost (% of income per capita)	15.4	Private bureau coverage (% of adults)	0.0	Procedures (number)	27
				Time (days)	469
Getting electricity (rank)	83	Protecting investors (rank)	68	Cost (% of claim)	23.1
Procedures (number)	5	Extent of disclosure index (0-10)	5		
Time (days)	108	Extent of director liability index (0-10)	4	Resolving insolvency (rank)	43
Cost (% of income per capita)	326.1	Ease of shareholder suits index (0–10)	8	Time (years)	1.5
		Strength of investor protection index (0–10)	5.7	Cost (% of estate)	10
				Recovery rate (cents on the dollar)	48.4
		Paying taxes (rank)	49		
		Payments (number per year)	7		
		Time (hours per year)	264		
		Total tax rate (% of profit)	35.9		

LEBANON		Middle East & North Africa		GNI per capita (US\$)	9,190
Ease of doing business (rank)	111	Upper middle income		Population (m)	4.4
Starting a business (rank)	120	Registering property (rank)	112	Trading across borders (rank)	97
Procedures (number)	5	Procedures (number)	8	Documents to export (number)	4
Time (days)	9	Time (days)	25	Time to export (days)	22
Cost (% of income per capita)	76.5	Cost (% of property value)	5.9	Cost to export (US\$ per container)	1,080
Minimum capital (% of income per capita)	34.7			Documents to import (number)	7
		Getting credit (rank)	109	Time to import (days)	30
Dealing with construction permits (rank)	179	Strength of legal rights index (0–10)	3	Cost to import (US\$ per container)	1,365
Procedures (number)	20	Depth of credit information index (0–6)	5		
lime (days)	246	Public registry coverage (% of adults)	19.2	Enforcing contracts (rank)	126
Cost (% of income per capita)	352.5	Private bureau coverage (% of adults)	0.0	Procedures (number)	37
				Time (days)	721
Getting electricity (rank)	51	Protecting investors (rank)	98	Cost (% of claim)	30.8
Procedures (number)	5	Extent of disclosure index (0–10)	9		
lime (days)	75	Extent of director liability index (0-10)	1	Resolving insolvency (rank)	93
Cost (% of income per capita)	98.0	Ease of shareholder suits index (0–10)	5	Time (years)	3.0
		Strength of investor protection index (0–10)	5.0	Cost (% of estate)	15
				Recovery rate (cents on the dollar)	32.4
		Paying taxes (rank)	39		
		Payments (number per year)	19		
		Time (hours per year)	180		

Total tax rate (% of profit)

LESOTHO		Cub Cub mun Africa			1 200
		Sub-Saharan Africa		GNI per capita (US\$)	1,380
Ease of doing business (rank)	136	Lower middle income		Population (m)	2.1
Starting a business (rank)	89	Registering property (rank)	88	Trading across borders (rank)	144
Procedures (number)	7	Procedures (number)	4	Documents to export (number)	7
Time (days)	29	Time (days)	43	Time to export (days)	31
Cost (% of income per capita)	11.4	Cost (% of property value)	8.7	Cost to export (US\$ per container)	1,695
Minimum capital (% of income per capita)	0.0			Documents to import (number)	7
		Getting credit (rank)	159	Time to import (days)	33
Dealing with construction permits (rank)	145	Strength of legal rights index (0–10)	6	Cost to import (US\$ per container)	1,945
Procedures (number)	11	Depth of credit information index (0–6)	0		
Time (days)	330	Public registry coverage (% of adults)	0.0	Enforcing contracts (rank)	144
Cost (% of income per capita)	832.6	Private bureau coverage (% of adults)	0.0	Procedures (number)	41
				Time (days)	615
Getting electricity (rank)	136	Protecting investors (rank)	98	Cost (% of claim)	31.3
Procedures (number)	5	Extent of disclosure index (0–10)	3		
Time (days)	125	Extent of director liability index (0-10)	4	Resolving insolvency (rank)	104
Cost (% of income per capita)	1,991.8	Ease of shareholder suits index (0–10)	8	Time (years)	2.6
		Strength of investor protection index (0–10)	5.0	Cost (% of estate)	20
				Recovery rate (cents on the dollar)	28.6
		Paying taxes (rank)	101	-	
		Payments (number per year)	33		
		Time (hours per year)	324		
		Total tax rate (% of profit)	16.0		

 \checkmark Reform making it easier to do business

26.6

 $\pmb{\varkappa}$ Reform making it more difficult to do business

LIBERIA		Sub-Saharan Africa		GNI per capita (US\$)	370
Ease of doing business (rank)	144	Low income		Population (m)	4.2
✓ Starting a business (rank)	31	✓ Registering property (rank)	181	Trading across borders (rank)	142
Procedures (number)	4	Procedures (number)	10	Documents to export (number)	10
Time (days)	4.5	Time (days)	44	Time to export (days)	15
Cost (% of income per capita)	19.1	Cost (% of property value)	12.9	Cost to export (US\$ per container)	1,220
Minimum capital (% of income per capita)	0.0			Documents to import (number)	12
		Getting credit (rank)	86	Time to import (days)	28
Dealing with construction permits (rank)	129	Strength of legal rights index (0–10)	7	Cost to import (US\$ per container)	1,320
Procedures (number)	23	Depth of credit information index (0–6)	2		
Time (days)	75	Public registry coverage (% of adults)	1.4	Enforcing contracts (rank)	165
Cost (% of income per capita)	363.0	Private bureau coverage (% of adults)	0.0	Procedures (number)	40
				Time (days)	1,280
Getting electricity (rank)	142	Protecting investors (rank)	147	Cost (% of claim)	35.0
Procedures (number)	4	Extent of disclosure index (0–10)	4		
Time (days)	465	Extent of director liability index (0–10)	1	Resolving insolvency (rank)	161
Cost (% of income per capita)	2,288.5	Ease of shareholder suits index (0–10)	6	Time (years)	3.0
		Strength of investor protection index (0–10)	3.7	Cost (% of estate)	43
				Recovery rate (cents on the dollar)	8.5
		Paying taxes (rank)	42		
		Payments (number per year)	33		
		Time (hours per year)	151		

LIBYA		Middle East & North Africa		GNI per capita (US\$)	12,778
Ease of doing business (rank)	187	Upper middle income		Population (m)	6.2
Starting a business (rank)	171	Registering property (rank)	189	Trading across borders (rank)	143
Procedures (number)	10	Procedures (number)	NO PRACTICE	Documents to export (number)	7
Time (days)	35	Time (days)	NO PRACTICE	Time to export (days)	23
Cost (% of income per capita)	19.1	Cost (% of property value)	NO PRACTICE	Cost to export (US\$ per container)	1,140
Minimum capital (% of income per capita)	31.0			Documents to import (number)	9
		Getting credit (rank)	186	Time to import (days)	37
Dealing with construction permits (rank)	189	Strength of legal rights index (0–10)	1	Cost to import (US\$ per container)	2,255
Procedures (number)	NO PRACTICE	Depth of credit information index (0–6)	1		
Time (days)	NO PRACTICE	Public registry coverage (% of adults)	0.5	Enforcing contracts (rank)	150
Cost (% of income per capita)	NO PRACTICE	Private bureau coverage (% of adults)	0.0	Procedures (number)	43
				Time (days)	690
Getting electricity (rank)	68	Protecting investors (rank)	187	Cost (% of claim)	27.0
Procedures (number)	4	Extent of disclosure index (0–10)	1		
Time (days)	118	Extent of director liability index (0-10)	1	Resolving insolvency (rank)	189
Cost (% of income per capita)	378.3	Ease of shareholder suits index (0–10)	3	Time (years)	NO PRACTICE
		Strength of investor protection index (0–10)	1.7	Cost (% of estate)	NO PRACTICE
				Recovery rate (cents on the dollar)	0.0
		Paying taxes (rank)	116		
		Payments (number per year)	19		
		Time (hours per year)	889		
		Total tax rate (% of profit)	31.6		

LITHUANIA		Europe & Central Asia		GNI per capita (US\$)	13,850
Ease of doing business (rank)	17	High income		Population (m)	3.0
Starting a business (rank)	11	Registering property (rank)	6	Trading across borders (rank)	15
Procedures (number)	4	Procedures (number)	3	Documents to export (number)	4
Time (days)	6.5	Time (days)	2.5	Time to export (days)	10
Cost (% of income per capita)	0.9	Cost (% of property value)	0.8	Cost to export (US\$ per container)	750
Minimum capital (% of income per capita)	0.0			Documents to import (number)	5
		Getting credit (rank)	28	Time to import (days)	9
Dealing with construction permits (rank)	39	Strength of legal rights index (0–10)	7	Cost to import (US\$ per container)	800
Procedures (number)	16	Depth of credit information index (0–6)	6		
Time (days)	105	Public registry coverage (% of adults)	28.3	Enforcing contracts (rank)	17
Cost (% of income per capita)	18.0	Private bureau coverage (% of adults)	89.4	Procedures (number)	32
				Time (days)	300
Getting electricity (rank)	75	Protecting investors (rank)	68	Cost (% of claim)	23.6
Procedures (number)	5	Extent of disclosure index (0–10)	7		
Time (days)	148	Extent of director liability index (0–10)	4	Resolving insolvency (rank)	44
Cost (% of income per capita)	48.1	Ease of shareholder suits index (0–10)	6	Time (years)	1.9
		Strength of investor protection index (0–10)	5.7	Cost (% of estate)	7
				Recovery rate (cents on the dollar)	48.4
		Paying taxes (rank)	56		
		Payments (number per year)	11		
		Time (hours per year)	175		
		Total tax rate (% of profit)	43.1		

119 8.2

LUXEMBOURG		OECD high income		GNI per capita (US\$)	76,960
Ease of doing business (rank)	60	High income		Population (m)	0.5
Starting a business (rank)	103	Registering property (rank)	124	Trading across borders (rank)	41
Procedures (number)	6	Procedures (number)	7	Documents to export (number)	5
Time (days)	18.5	Time (days)	26.5	Time to export (days)	8
Cost (% of income per capita)	1.9	Cost (% of property value)	10.1	Cost to export (US\$ per container)	1,425
Minimum capital (% of income per capita)	20.8			Documents to import (number)	4
		Getting credit (rank)	170	Time to import (days)	7
Dealing with construction permits (rank)	37	Strength of legal rights index (0–10)	4	Cost to import (US\$ per container)	1,420
Procedures (number)	12	Depth of credit information index (0–6)	0		
Time (days)	157	Public registry coverage (% of adults)	0.0	Enforcing contracts (rank)	1
Cost (% of income per capita)	19.1	Private bureau coverage (% of adults)	0.0	Procedures (number)	26
				Time (days)	321
Getting electricity (rank)	66	Protecting investors (rank)	128	Cost (% of claim)	9.7
Procedures (number)	5	Extent of disclosure index (0–10)	6		
Time (days)	120	Extent of director liability index (0–10)	4	Resolving insolvency (rank)	53
Cost (% of income per capita)	57.7	Ease of shareholder suits index (0–10)	3	Time (years)	2.0
		Strength of investor protection index (0–10)	4.3	Cost (% of estate)	15
				Recovery rate (cents on the dollar)	43.5
		Paying taxes (rank)	15		
		Payments (number per year)	23		
		Time (hours per year)	55		
		Total tax rate (% of profit)	20.7		

MACEDONIA, FYR		Europe & Central Asia		GNI per capita (US\$)	4,690
Ease of doing business (rank)	25	Upper middle income		Population (m)	2.1
Starting a business (rank)	7	Registering property (rank)	84	Trading across borders (rank)	89
Procedures (number)	2	Procedures (number)	7	Documents to export (number)	6
Time (days)	2	Time (days)	31	Time to export (days)	12
Cost (% of income per capita)	1.9	Cost (% of property value)	3.3	Cost to export (US\$ per container)	1,376
Minimum capital (% of income per capita)	0.0			Documents to import (number)	8
		Getting credit (rank)	3	Time to import (days)	11
Dealing with construction permits (rank)	63	Strength of legal rights index (0–10)	9	Cost to import (US\$ per container)	1,380
Procedures (number)	12	Depth of credit information index (0–6)	6		
Time (days)	90	Public registry coverage (% of adults)	34.8	Enforcing contracts (rank)	95
Cost (% of income per capita)	512.1	Private bureau coverage (% of adults)	77.1	Procedures (number)	37
				Time (days)	604
Getting electricity (rank)	76	Protecting investors (rank)	16	Cost (% of claim)	28.8
Procedures (number)	5	Extent of disclosure index (0–10)	9		
Time (days)	107	Extent of director liability index (0-10)	8	Resolving insolvency (rank)	52
Cost (% of income per capita)	258.6	Ease of shareholder suits index (0–10)	4	Time (years)	1.8
		Strength of investor protection index (0–10)	7.0	Cost (% of estate)	10
				Recovery rate (cents on the dollar)	43.8
		Paying taxes (rank)	26		
		Payments (number per year)	29		

Time (hours per year) Total tax rate (% of profit)

MADAGASCAR		Sub-Saharan Africa		GNI per capita (US\$)	430
Ease of doing business (rank)	148	Low income		Population (m)	22.3
Starting a business (rank)	29	Registering property (rank)	155	✓ Trading across borders (rank)	115
Procedures (number)	2	Procedures (number)	6	Documents to export (number)	5
Time (days)	8	Time (days)	74	Time to export (days)	22
Cost (% of income per capita)	12.9	Cost (% of property value)	10.3	Cost to export (US\$ per container)	1,195
Minimum capital (% of income per capita)	0.0			Documents to import (number)	9
		Getting credit (rank)	180	Time to import (days)	21
Dealing with construction permits (rank)	157	Strength of legal rights index (0–10)	2	Cost to import (US\$ per container)	1,555
Procedures (number)	16	Depth of credit information index (0–6)	1		
Time (days)	160	Public registry coverage (% of adults)	0.2	Enforcing contracts (rank)	160
Cost (% of income per capita)	1,105.3	Private bureau coverage (% of adults)	0.0	Procedures (number)	38
		-		Time (days)	871
Getting electricity (rank)	187	Protecting investors (rank)	68	Cost (% of claim)	42.4
Procedures (number)	6	Extent of disclosure index (0–10)	5		
Time (days)	450	Extent of director liability index (0–10)	6	Resolving insolvency (rank)	157
Cost (% of income per capita)	9,050.2	Ease of shareholder suits index (0–10)	6	Time (years)	2.0
		Strength of investor protection index (0–10)	5.7	Cost (% of estate)	30
				Recovery rate (cents on the dollar)	11.7
		Paying taxes (rank)	61		
		Payments (number per year)	23		
		Time (hours per year)	183		
		Total tax rate (% of profit)	35.8		

28.9

			g it casici to a		cure to do business
MALAWI		Sub-Saharan Africa		GNI per capita (US\$)	320
Ease of doing business (rank)	171	Low income		Population (m)	15.9
Starting a business (rank)	149	✓ Registering property (rank)	85	Trading across borders (rank)	176
Procedures (number)	10	Procedures (number)	6	Documents to export (number)	10
Time (days)	40	Time (days)	69	Time to export (days)	34
Cost (% of income per capita)	120.1	Cost (% of property value)	2.0	Cost to export (US\$ per container)	2,175
Minimum capital (% of income per capita)	0.0			Documents to import (number)	11
		Getting credit (rank)	130	Time to import (days)	43
Dealing with construction permits (rank)	173	Strength of legal rights index (0–10)	7	Cost to import (US\$ per container)	2,870
Procedures (number)	16	Depth of credit information index (0–6)	0		
Time (days)	183	Public registry coverage (% of adults)	0.0	Enforcing contracts (rank)	145
Cost (% of income per capita)	1,755.0	Private bureau coverage (% of adults)	0.0	Procedures (number)	42
				Time (days)	432
Getting electricity (rank)	183	Protecting investors (rank)	80	Cost (% of claim)	94.1
Procedures (number)	6	Extent of disclosure index (0–10)	4		
Time (days)	222	Extent of director liability index (0–10)	7	Resolving insolvency (rank)	150
Cost (% of income per capita)	7,468.4	Ease of shareholder suits index (0–10)	5	Time (years)	2.6
		Strength of investor protection index (0–10)	5.3	Cost (% of estate)	25
				Recovery rate (cents on the dollar)	15.6
		Paying taxes (rank)	81		
		Payments (number per year)	35		
		Time (hours per year)	175		
		Total tax rate (% of profit)	34.9		

MALAYSIA		East Asia & Pacific		GNI per capita (US\$)	9,800
Ease of doing business (rank)	6	Upper middle income		Population (m)	29.2
Starting a business (rank)	16	Registering property (rank)	35	Trading across borders (rank)	5
Procedures (number)	3	Procedures (number)	5	Documents to export (number)	4
Time (days)	6	Time (days)	14	Time to export (days)	11
Cost (% of income per capita)	7.6	Cost (% of property value)	3.3	Cost to export (US\$ per container)	450
Minimum capital (% of income per capita)	0.0			Documents to import (number)	4
		Getting credit (rank)	1	Time to import (days)	8
/ Dealing with construction permits (rank)	43	Strength of legal rights index (0–10)	10	Cost to import (US\$ per container)	485
Procedures (number)	15	Depth of credit information index (0–6)	6		
Time (days)	130	Public registry coverage (% of adults)	52.9	Enforcing contracts (rank)	30
Cost (% of income per capita)	14.7	Private bureau coverage (% of adults)	77.2	Procedures (number)	29
				Time (days)	425
Getting electricity (rank)	21	Protecting investors (rank)	4	Cost (% of claim)	27.5
Procedures (number)	5	Extent of disclosure index (0–10)	10		
Time (days)	32	Extent of director liability index (0–10)	9	Resolving insolvency (rank)	42
Cost (% of income per capita)	49.1	Ease of shareholder suits index (0–10)	7	Time (years)	1.5
		Strength of investor protection index $(0-10)$	8.7	Cost (% of estate)	10
		5		Recovery rate (cents on the dollar)	48.9
		Paying taxes (rank)	36		
		Payments (number per year)	13		
		Time (hours per year)	133		
		Total tax rate (% of profit)	36.3		

MALDIVES		South Asia		GNI per capita (US\$)	5,750
Ease of doing business (rank)	95	Upper middle income		Population (m)	0.3
Starting a business (rank)	71	Registering property (rank)	161	Trading across borders (rank)	138
Procedures (number)	5	Procedures (number)	6	Documents to export (number)	7
Time (days)	9	Time (days)	57	Time to export (days)	21
Cost (% of income per capita)	6.2	Cost (% of property value)	16.2	Cost to export (US\$ per container)	1,625
Minimum capital (% of income per capita)	2.3			Documents to import (number)	9
		Getting credit (rank)	109	Time to import (days)	22
Dealing with construction permits (rank)	18	Strength of legal rights index (0–10)	4	Cost to import (US\$ per container)	1,610
Procedures (number)	8	Depth of credit information index (0–6)	4		
Time (days)	174	Public registry coverage (% of adults)	17.5	Enforcing contracts (rank)	90
Cost (% of income per capita)	8.6	Private bureau coverage (% of adults)	0.0	Procedures (number)	41
				Time (days)	665
Getting electricity (rank)	131	Protecting investors (rank)	80	Cost (% of claim)	16.5
Procedures (number)	6	Extent of disclosure index (0-10)	0		
Time (days)	108	Extent of director liability index (0-10)	8	Resolving insolvency (rank)	40
Cost (% of income per capita)	398.0	Ease of shareholder suits index (0–10)	8	Time (years)	1.5
		Strength of investor protection index (0–10)	5.3	Cost (% of estate)	4
				Recovery rate (cents on the dollar)	50.4
		Paying taxes (rank)	115		
		Payments (number per year)	30		
		Time (hours per year)	413		

\checkmark	Reform	making it	easier	to do	business	🗴 Reform	making	i

64.8

ng it more difficult to do business

MALI		Sub-Saharan Africa		GNI per capita (US\$)	660
Ease of doing business (rank)	155	Low income		Population (m)	14.9
× Starting a business (rank)	136	Registering property (rank)	99	Trading across borders (rank)	160
Procedures (number)	5	Procedures (number)	5	Documents to export (number)	6
Time (days)	11	Time (days)	29	Time to export (days)	26
Cost (% of income per capita)	76.7	Cost (% of property value)	12.0	Cost to export (US\$ per container)	2,440
Minimum capital (% of income per capita)	295.2			Documents to import (number)	10
		Getting credit (rank)	130	Time to import (days)	32
Dealing with construction permits (rank)	113	Strength of legal rights index (0–10)	6	Cost to import (US\$ per container)	4,405
Procedures (number)	11	Depth of credit information index (0–6)	1		
Time (days)	179	Public registry coverage (% of adults)	3.7	Enforcing contracts (rank)	140
Cost (% of income per capita)	372.2	Private bureau coverage (% of adults)	0.0	Procedures (number)	36
				Time (days)	620
Getting electricity (rank)	118	Protecting investors (rank)	147	Cost (% of claim)	52.0
Procedures (number)	4	Extent of disclosure index (0–10)	6		
Time (days)	120	Extent of director liability index (0–10)	1	Resolving insolvency (rank)	131
Cost (% of income per capita)	3,771.9	Ease of shareholder suits index (0–10)	4	Time (years)	3.6
		Strength of investor protection index (0–10)	3.7	Cost (% of estate)	18
				Recovery rate (cents on the dollar)	22.2
		Paying taxes (rank)	157		
		Payments (number per year)	35		
		Time (hours per year)	270		
		Total tax rate (% of profit)	49.5		

MALTA		Middle East & North Africa		GNI per capita (US\$)	19,760
Ease of doing business (rank)	103	High income		Population (m)	0.4
Starting a business (rank)	161	Registering property (rank)	77	Trading across borders (rank)	34
Procedures (number)	11	Procedures (number)	7	Documents to export (number)	5
Time (days)	39.5	Time (days)	15	Time to export (days)	11
Cost (% of income per capita)	10.8	Cost (% of property value)	5.1	Cost to export (US\$ per container)	855
Minimum capital (% of income per capita)	1.5			Documents to import (number)	7
		Getting credit (rank)	180	Time to import (days)	9
Dealing with construction permits (rank)	163	Strength of legal rights index (0–10)	3	Cost to import (US\$ per container)	970
Procedures (number)	18	Depth of credit information index (0–6)	0		
Time (days)	224	Public registry coverage (% of adults)	0.0	Enforcing contracts (rank)	122
Cost (% of income per capita)	150.1	Private bureau coverage (% of adults)	0.0	Procedures (number)	40
				Time (days)	505
Getting electricity (rank)	115	Protecting investors (rank)	68	Cost (% of claim)	35.9
Procedures (number)	5	Extent of disclosure index (0–10)	3		
Time (days)	136	Extent of director liability index (0–10)	6	Resolving insolvency (rank)	64
Cost (% of income per capita)	463.2	Ease of shareholder suits index (0–10)	8	Time (years)	3.0
		Strength of investor protection index (0–10)	5.7	Cost (% of estate)	10
		5		Recovery rate (cents on the dollar)	39.2
		Paying taxes (rank)	27		
		Payments (number per year)	7		
		Time (hours per year)	139		
		Total tax rate (% of profit)	41.0		

	East Asia & Pacific		GNI per capita (US\$)	4,140
114	Upper middle income		Population (m)	0.1
56	Registering property (rank)	189	Trading across borders (rank)	62
5	Procedures (number)	NO PRACTICE	Documents to export (number)	5
17	Time (days)	NO PRACTICE	Time to export (days)	23
12.8	Cost (% of property value)	NO PRACTICE	Cost to export (US\$ per container)	695
0.0			Documents to import (number)	5
	Getting credit (rank)	86	Time to import (days)	25
32	Strength of legal rights index (0–10)	9	Cost to import (US\$ per container)	720
12	Depth of credit information index (0–6)	0		
76	Public registry coverage (% of adults)	0.0	Enforcing contracts (rank)	61
124.9	Private bureau coverage (% of adults)	0.0	Procedures (number)	36
			Time (days)	476
77	Protecting investors (rank)	157	Cost (% of claim)	27.4
5	Extent of disclosure index (0–10)	2		
67	Extent of director liability index (0–10)	0	Resolving insolvency (rank)	138
729.5	Ease of shareholder suits index (0–10)	8	Time (years)	2.0
	Strength of investor protection index (0–10)	3.3	Cost (% of estate)	38
			Recovery rate (cents on the dollar)	18.6
	Paying taxes (rank)	96		
	Payments (number per year)	21		
	Time (hours per year)	128		
	56 5 17 12.8 0.0 32 12 76 124.9 77 5 67	114 Upper middle income 56 Registering property (rank) 5 Procedures (number) 17 Time (days) 12.8 Cost (% of property value) 0.0 Getting credit (rank) 32 Strength of legal rights index (0–10) 12 Depth of credit information index (0–6) 76 Public registry coverage (% of adults) 124.9 Private bureau coverage (% of adults) 77 Protecting investors (rank) 5 Extent of disclosure index (0–10) 67 Extent of director liability index (0–10) 72.5 Ease of shareholder suits index (0–10) 729.5 Ease (rank) Paying taxes (rank) Payments (number per year)	114 Upper middle income 56 Registering property (rank) 189 5 Procedures (number) NO PRACTICE 17 Time (days) NO PRACTICE 12.8 Cost (% of property value) NO PRACTICE 0.0 Getting credit (rank) 86 32 Strength of legal rights index (0–10) 9 12 Depth of credit information index (0–6) 0 76 Public registry coverage (% of adults) 0.0 124.9 Private bureau coverage (% of adults) 0.0 77 Protecting investors (rank) 157 5 Extent of disclosure index (0–10) 2 67 Extent of disclosure index (0–10) 0 729.5 Ease of shareholder suits index (0–10) 8 Strength of investor protection index (0–10) 3.3 Paying taxes (rank) 96 Payments (number per year) 21	114 Upper middle income Population (m) 56 Registering property (rank) 189 Trading across borders (rank) 5 Procedures (number) NO PRACTICE Documents to export (number) 17 Time (days) NO PRACTICE Time to export (days) 12.8 Cost (% of property value) NO PRACTICE Cost to export (US\$ per container) 0.0 Getting credit (rank) 86 Time to import (days) 32 Strength of legal rights index (0–10) 9 Cost to import (US\$ per container) 12 Depth of credit information index (0–6) 0 0 76 Public registry coverage (% of adults) 0.0 Enforcing contracts (rank) 124.9 Private bureau coverage (% of adults) 0.0 Procedures (number) 77 Protecting investors (rank) 157 Cost (% of claim) 5 Extent of disclosure index (0–10) 2 2 67 Extent of director liability index (0–10) 2 Resolving insolvency (rank) 729.5 Ease of shareholder suits index (0–10) 8 Time (years) 729.5 Ease of shareholder suits index (0–10) 3.3

28.2

			5		
MAURITANIA		Sub-Saharan Africa		GNI per capita (US\$)	1,110
Ease of doing business (rank)	173	Lower middle income		Population (m)	3.8
Starting a business (rank)	173	Registering property (rank)	67	 Trading across borders (rank) 	152
Procedures (number)	9	Procedures (number)	4	Documents to export (number)	8
Time (days)	19	Time (days)	49	Time to export (days)	31
Cost (% of income per capita)	46.1	Cost (% of property value)	4.7	Cost to export (US\$ per container)	1,640
Minimum capital (% of income per capita)	314.4			Documents to import (number)	8
		Getting credit (rank)	170	Time to import (days)	38
Dealing with construction permits (rank)	123	Strength of legal rights index (0–10)	3	Cost to import (US\$ per container)	1,523
Procedures (number)	16	Depth of credit information index (0–6)	1		
Time (days)	82	Public registry coverage (% of adults)	1.4	Enforcing contracts (rank)	75
Cost (% of income per capita)	2,681.0	Private bureau coverage (% of adults)	0.0	Procedures (number)	46
				Time (days)	370
Getting electricity (rank)	124	Protecting investors (rank)	147	Cost (% of claim)	23.2
Procedures (number)	5	Extent of disclosure index (0–10)	6		
Time (days)	75	Extent of director liability index (0–10)	1	Resolving insolvency (rank)	189
Cost (% of income per capita)	7,404.2	Ease of shareholder suits index (0–10)	4	Time (years)	NO PRACTICE
		Strength of investor protection index (0–10)	3.7	Cost (% of estate)	NO PRACTICE
				Recovery rate (cents on the dollar)	0.0
		x Paying taxes (rank)	181		
		Payments (number per year)	37		
		Time (hours per year)	696		
		Total tax rate (% of profit)	68.2		

MAURITIUS		Sub-Saharan Africa		GNI per capita (US\$)	8,570
Ease of doing business (rank)	20	Upper middle income		Population (m)	1.3
Starting a business (rank)	19	Registering property (rank)	65	Trading across borders (rank)	12
Procedures (number)	5	Procedures (number)	4	Documents to export (number)	4
Time (days)	6	Time (days)	15	Time to export (days)	10
Cost (% of income per capita)	3.6	Cost (% of property value)	10.6	Cost to export (US\$ per container)	675
Minimum capital (% of income per capita)	0.0			Documents to import (number)	5
		✓ Getting credit (rank)	42	Time to import (days)	10
Dealing with construction permits (rank)	123	Strength of legal rights index (0–10)	6	Cost to import (US\$ per container)	710
Procedures (number)	16	Depth of credit information index (0–6)	6		
lime (days)	248	Public registry coverage (% of adults)	69.2	Enforcing contracts (rank)	54
Cost (% of income per capita)	27.4	Private bureau coverage (% of adults)	0.0	Procedures (number)	35
				Time (days)	529
Getting electricity (rank)	48	Protecting investors (rank)	12	Cost (% of claim)	25.0
Procedures (number)	4	Extent of disclosure index (0–10)	6		
Time (days)	84	Extent of director liability index (0-10)	8	Resolving insolvency (rank)	61
Cost (% of income per capita)	281.1	Ease of shareholder suits index (0–10)	9	Time (years)	1.7
		Strength of investor protection index (0–10)	7.7	Cost (% of estate)	15
				Recovery rate (cents on the dollar)	41.0
		Paying taxes (rank)	13		
		Payments (number per year)	8		
		Time (hours per year)	152		

MEVICO					
MEXICO		Latin America & Caribbean		GNI per capita (US\$)	9,740
Ease of doing business (rank)	53	Upper middle income		Population (m)	120.8
Starting a business (rank)	48	Registering property (rank)	150	 Trading across borders (rank) 	59
Procedures (number)	6	Procedures (number)	7	Documents to export (number)	4
Time (days)	6	Time (days)	74	Time to export (days)	11
Cost (% of income per capita)	19.7	Cost (% of property value)	5.3	Cost to export (US\$ per container)	1,450
Minimum capital (% of income per capita)	0.0			Documents to import (number)	4
		Getting credit (rank)	42	Time to import (days)	11
Dealing with construction permits (rank)	40	Strength of legal rights index (0–10)	6	Cost to import (US\$ per container)	1,740
Procedures (number)	11	Depth of credit information index (0–6)	6		
Time (days)	82	Public registry coverage (% of adults)	0.0	 Enforcing contracts (rank) 	71
Cost (% of income per capita)	353.1	Private bureau coverage (% of adults)	100.0	Procedures (number)	38
				Time (days)	400
Getting electricity (rank)	133	Protecting investors (rank)	68	Cost (% of claim)	31.0
Procedures (number)	7	Extent of disclosure index (0–10)	8		
Time (days)	85	Extent of director liability index (0-10)	5	Resolving insolvency (rank)	26
Cost (% of income per capita)	369.0	Ease of shareholder suits index (0–10)	4	Time (years)	1.8
		Strength of investor protection index (0-10)	5.7	Cost (% of estate)	18
				Recovery rate (cents on the dollar)	67.6
		Paying taxes (rank)	118		
		Payments (number per year)	6		
		Time (hours per year)	334		
		Total tax rate (% of profit)	53.7		

•	1	Reform	making	it	easier	to	do	business	🗶 R	eform	m

making it more difficult to do business

MICRONESIA, FED. STS.		East Asia & Pacific		GNI per capita (US\$)	3,310
Ease of doing business (rank)	156	Lower middle income		Population (m)	0.1
Starting a business (rank)	106	Registering property (rank)	189	Trading across borders (rank)	103
Procedures (number)	7	Procedures (number)	NO PRACTICE	Documents to export (number)	5
Time (days)	16	Time (days)	NO PRACTICE	Time to export (days)	30
Cost (% of income per capita)	144.4	Cost (% of property value)	NO PRACTICE	Cost to export (US\$ per container)	1,045
Minimum capital (% of income per capita)	0.0			Documents to import (number)	6
		Getting credit (rank)	130	Time to import (days)	31
Dealing with construction permits (rank)	54	Strength of legal rights index (0–10)	7	Cost to import (US\$ per container)	1,045
Procedures (number)	15	Depth of credit information index (0–6)	0		
Time (days)	114	Public registry coverage (% of adults)	0.0	Enforcing contracts (rank)	152
Cost (% of income per capita)	28.7	Private bureau coverage (% of adults)	0.0	Procedures (number)	34
				Time (days)	885
Getting electricity (rank)	106	Protecting investors (rank)	178	Cost (% of claim)	66.0
Procedures (number)	3	Extent of disclosure index (0–10)	0		
Time (days)	470	Extent of director liability index (0-10)	0	Resolving insolvency (rank)	168
Cost (% of income per capita)	374.7	Ease of shareholder suits index (0–10)	8	Time (years)	5.3
		Strength of investor protection index (0-10)	2.7	Cost (% of estate)	38
				Recovery rate (cents on the dollar)	3.4
		Paying taxes (rank)	94		
		Payments (number per year)	21		
		Time (hours per year)	128		
		Total tax rate (% of profit)	59.9		

MOLDOVA		Europe & Central Asia		GNI per capita (US\$)	2,070
Ease of doing business (rank)	78	Lower middle income		Population (m)	3.6
Starting a business (rank)	81	Registering property (rank)	19	Trading across borders (rank)	150
Procedures (number)	6	Procedures (number)	5	Documents to export (number)	7
Time (days)	7	Time (days)	6	Time to export (days)	32
Cost (% of income per capita)	5.4	Cost (% of property value)	0.9	Cost to export (US\$ per container)	1,545
Minimum capital (% of income per capita)	8.1			Documents to import (number)	8
		✓ Getting credit (rank)	13	Time to import (days)	35
Dealing with construction permits (rank)	174	Strength of legal rights index (0–10)	9	Cost to import (US\$ per container)	1,870
Procedures (number)	26	Depth of credit information index (0–6)	5		
Time (days)	291	Public registry coverage (% of adults)	0.0	Enforcing contracts (rank)	23
Cost (% of income per capita)	65.0	Private bureau coverage (% of adults)	4.5	Procedures (number)	31
				Time (days)	337
Getting electricity (rank)	165	Protecting investors (rank)	80	Cost (% of claim)	28.6
Procedures (number)	7	Extent of disclosure index (0–10)	7		
Time (days)	140	Extent of director liability index (0–10)	3	Resolving insolvency (rank)	91
Cost (% of income per capita)	542.1	Ease of shareholder suits index (0–10)	6	Time (years)	2.8
		Strength of investor protection index (0–10)	5.3	Cost (% of estate)	9
				Recovery rate (cents on the dollar)	32.8
		Paying taxes (rank)	95		
		Payments (number per year)	31		
		Time (hours per year)	181		
		Total tax rate (% of profit)	40.4		

MONGOLIA		East Asia & Pacific		GNI per capita (US\$)	3,160
Ease of doing business (rank)	76	Lower middle income		Population (m)	2.8
Starting a business (rank)	25	Registering property (rank)	27	Trading across borders (rank)	181
Procedures (number)	5	Procedures (number)	5	Documents to export (number)	11
Time (days)	11	Time (days)	10.5	Time to export (days)	49
Cost (% of income per capita)	1.5	Cost (% of property value)	2.1	Cost to export (US\$ per container)	2,745
Minimum capital (% of income per capita)	0.0		2.1	Documents to import (number)	13
Minimum capital (70 of income per capita)	0.0	Getting credit (rank)	55	Time to import (days)	50
Dealing with construction permits (rank)	107	Strength of legal rights index (0–10)	6	Cost to import (US\$ per container)	2,950
Procedures (number)	20	Depth of credit information index (0–10)	5	Cost to import (03\$ per container)	2,950
Time (days)	186	Public registry coverage (% of adults)	58.3	Enforcing contracts (rank)	30
	7.6		0.0	5	30
Cost (% of income per capita)	7.0	Private bureau coverage (% of adults)	0.0	Procedures (number)	32 314
	162		22	Time (days)	
Getting electricity (rank)		Protecting investors (rank)		Cost (% of claim)	30.6
Procedures (number)	8	Extent of disclosure index (0–10)	5		422
Time (days)	104	Extent of director liability index (0–10)	8	Resolving insolvency (rank)	133
Cost (% of income per capita)	742.7	Ease of shareholder suits index (0–10)	7	Time (years)	4.0
		Strength of investor protection index (0–10)	6.7	Cost (% of estate)	8
				Recovery rate (cents on the dollar)	21.6
		Paying taxes (rank)	74		
		Payments (number per year)	41		
		Time (hours per year)	192		
		Total tax rate (% of profit)	24.6		

		, neroni mani	ig it casici to a	• Sashess •• Reform making remore and	
MONTENEGRO		Europe & Central Asia		GNI per capita (US\$)	6,940
Ease of doing business (rank)	44	Upper middle income		Population (m)	0.6
Starting a business (rank)	69	Registering property (rank)	98	Trading across borders (rank)	53
Procedures (number)	6	Procedures (number)	6	Documents to export (number)	6
Time (days)	10	Time (days)	70	Time to export (days)	14
Cost (% of income per capita)	1.5	Cost (% of property value)	3.1	Cost to export (US\$ per container)	985
Minimum capital (% of income per capita)	0.0			Documents to import (number)	5
		Getting credit (rank)	3	Time to import (days)	14
Dealing with construction permits (rank)	106	Strength of legal rights index (0–10)	10	Cost to import (US\$ per container)	985
Procedures (number)	9	Depth of credit information index (0–6)	5		
Time (days)	158	Public registry coverage (% of adults)	25.2	Enforcing contracts (rank)	136
Cost (% of income per capita)	1,159.3	Private bureau coverage (% of adults)	0.0	Procedures (number)	49
				Time (days)	545
Getting electricity (rank)	69	Protecting investors (rank)	34	Cost (% of claim)	25.7
Procedures (number)	5	Extent of disclosure index (0–10)	5		
Time (days)	71	Extent of director liability index (0–10)	8	Resolving insolvency (rank)	45
Cost (% of income per capita)	487.6	Ease of shareholder suits index (0–10)	6	Time (years)	1.4
		Strength of investor protection index (0–10)	6.3	Cost (% of estate)	8
				Recovery rate (cents on the dollar)	48.4
		Paying taxes (rank)	86	-	
		Payments (number per year)	29		
		Time (hours per year)	320		
		Total tax rate (% of profit)	20.9		

MOROCCO		Middle East & North Africa		GNI per capita (US\$)	2,94
Ease of doing business (rank)	87	Lower middle income		Population (m)	32.
Starting a business (rank)	39	Registering property (rank)	156	Trading across borders (rank)	3
Procedures (number)	5	Procedures (number)	8	Documents to export (number)	
Time (days)	11	Time (days)	60	Time to export (days)	1
Cost (% of income per capita)	9.5	Cost (% of property value)	5.9	Cost to export (US\$ per container)	59
Vinimum capital (% of income per capita)	0.0			Documents to import (number)	
		Getting credit (rank)	109	Time to import (days)	1
Dealing with construction permits (rank)	83	Strength of legal rights index (0–10)	3	Cost to import (US\$ per container)	97
Procedures (number)	15	Depth of credit information index (0–6)	5		
Time (days)	97	Public registry coverage (% of adults)	0.0	Enforcing contracts (rank)	8
Cost (% of income per capita)	218.2	Private bureau coverage (% of adults)	19.6	Procedures (number)	4
				Time (days)	5
Getting electricity (rank)	97	Protecting investors (rank)	115	Cost (% of claim)	25
Procedures (number)	5	Extent of disclosure index (0–10)	6		
ïme (days)	62	Extent of director liability index (0-10)	2	Resolving insolvency (rank)	
Cost (% of income per capita)	2,476.3	Ease of shareholder suits index (0–10)	6	Time (years)	1
		Strength of investor protection index (0–10)	4.7	Cost (% of estate)	
				Recovery rate (cents on the dollar)	38
		✓ Paying taxes (rank)	78		
		Payments (number per year)	6		

232 49.6

Time (hours per year) Total tax rate (% of profit)

MOZAMBIQUE		Sub-Saharan Africa		GNI per capita (US\$)	510
Ease of doing business (rank)	139	Low income		Population (m)	25.2
Starting a business (rank)	95	Registering property (rank)	152	 Trading across borders (rank) 	131
Procedures (number)	9	Procedures (number)	8	Documents to export (number)	7
Time (days)	13	Time (days)	39	Time to export (days)	21
Cost (% of income per capita)	18.7	Cost (% of property value)	7.7	Cost to export (US\$ per container)	1,100
Minimum capital (% of income per capita)	0.0			Documents to import (number)	9
		Getting credit (rank)	130	Time to import (days)	25
Dealing with construction permits (rank)	77	Strength of legal rights index (0–10)	3	Cost to import (US\$ per container)	1,600
Procedures (number)	12	Depth of credit information index (0–6)	4		
Time (days)	130	Public registry coverage (% of adults)	4.3	Enforcing contracts (rank)	145
Cost (% of income per capita)	257.6	Private bureau coverage (% of adults)	0.0	Procedures (number)	30
				Time (days)	950
Getting electricity (rank)	171	Protecting investors (rank)	52	Cost (% of claim)	119.0
Procedures (number)	7	Extent of disclosure index (0–10)	5		
Time (days)	107	Extent of director liability index (0–10)	4	Resolving insolvency (rank)	148
Cost (% of income per capita)	2,857.7	Ease of shareholder suits index (0–10)	9	Time (years)	5.0
		Strength of investor protection index (0–10)	6.0	Cost (% of estate)	9
				Recovery rate (cents on the dollar)	16.6
		Paying taxes (rank)	129		
		Payments (number per year)	37		
		Time (hours per year)	230		
		Total tax rate (% of profit)	37.5		

 \checkmark Reform making it easier to do business \checkmark Reform making

21.8

 $\pmb{\varkappa}$ Reform making it more difficult to do business

MYANMAR		East Asia & Pacific		GNI per capita (US\$)	835
Ease of doing business (rank)	182	Low income		Population (m)	52.8
Starting a business (rank)	189	Registering property (rank)	154	Trading across borders (rank)	113
Procedures (number)	11	Procedures (number)	6	Documents to export (number)	9
Time (days)	72	Time (days)	113	Time to export (days)	25
Cost (% of income per capita)	176.7	Cost (% of property value)	7.2	Cost to export (US\$ per container)	670
Minimum capital (% of income per capita)	7,016.0			Documents to import (number)	9
		Getting credit (rank)	170	Time to import (days)	27
Dealing with construction permits (rank)	150	Strength of legal rights index (0–10)	4	Cost to import (US\$ per container)	660
Procedures (number)	16	Depth of credit information index (0–6)	0		
Time (days)	159	Public registry coverage (% of adults)	0.0	Enforcing contracts (rank)	188
Cost (% of income per capita)	566.9	Private bureau coverage (% of adults)	0.0	Procedures (number)	45
				Time (days)	1,160
Getting electricity (rank)	126	Protecting investors (rank)	182	Cost (% of claim)	51.5
Procedures (number)	5	Extent of disclosure index (0–10)	3		
Time (days)	91	Extent of director liability index (0-10)	0	Resolving insolvency (rank)	155
Cost (% of income per capita)	3,175.5	Ease of shareholder suits index (0–10)	4	Time (years)	5.0
		Strength of investor protection index (0–10)	2.3	Cost (% of estate)	18
				Recovery rate (cents on the dollar)	14.7
		✓ Paying taxes (rank)	107		
		Payments (number per year)	31		
		Time (hours per year)	155		
		Total tax rate (% of profit)	48.9		

NAMIBIA		Sub-Saharan Africa		GNI per capita (US\$)	5,670
Ease of doing business (rank)	98	Upper middle income		Population (m)	2.3
Starting a business (rank)	132	* Registering property (rank)	178	Trading across borders (rank)	141
Procedures (number)	10	Procedures (number)	8	Documents to export (number)	8
Time (days)	66	Time (days)	54	Time to export (days)	25
Cost (% of income per capita)	14.7	Cost (% of property value)	13.8	Cost to export (US\$ per container)	1,750
Minimum capital (% of income per capita)	0.0			Documents to import (number)	7
		Getting credit (rank)	55	Time to import (days)	20
Dealing with construction permits (rank)	31	Strength of legal rights index (0–10)	7	Cost to import (US\$ per container)	1,905
Procedures (number)	12	Depth of credit information index (0–6)	4		
Time (days)	123	Public registry coverage (% of adults)	0.0	Enforcing contracts (rank)	69
Cost (% of income per capita)	30.6	Private bureau coverage (% of adults)	66.2	Procedures (number)	33
				Time (days)	460
Getting electricity (rank)	72	Protecting investors (rank)	80	Cost (% of claim)	35.8
Procedures (number)	6	Extent of disclosure index (0–10)	5		
Time (days)	37	Extent of director liability index (0–10)	5	Resolving insolvency (rank)	85
Cost (% of income per capita)	395.9	Ease of shareholder suits index (0–10)	6	Time (years)	2.5
		Strength of investor protection index (0–10)	5.3	Cost (% of estate)	15
				Recovery rate (cents on the dollar)	34.9
		Paying taxes (rank)	114		
		Payments (number per year)	37		
		Time (hours per year)	314		
		T . I			

NEPAL		South Asia		GNI per capita (US\$)	700
Ease of doing business (rank)	105	Low income		Population (m)	27.5
✓ Starting a business (rank)	97	Registering property (rank)	24	Trading across borders (rank)	177
Procedures (number)	7	Procedures (number)	3	Documents to export (number)	11
Time (days)	17	Time (days)	5	Time to export (days)	42
Cost (% of income per capita)	34.6	Cost (% of property value)	4.8	Cost to export (US\$ per container)	2,295
Minimum capital (% of income per capita)	0.0			Documents to import (number)	11
		Getting credit (rank)	55	Time to import (days)	39
Dealing with construction permits (rank)	105	Strength of legal rights index (0–10)	8	Cost to import (US\$ per container)	2,400
Procedures (number)	13	Depth of credit information index (0–6)	3		
Time (days)	115	Public registry coverage (% of adults)	0.0	Enforcing contracts (rank)	139
Cost (% of income per capita)	512.7	Private bureau coverage (% of adults)	0.7	Procedures (number)	39
				Time (days)	910
Getting electricity (rank)	98	Protecting investors (rank)	80	Cost (% of claim)	26.8
Procedures (number)	5	Extent of disclosure index (0–10)	6		
Time (days)	70	Extent of director liability index (0–10)	1	Resolving insolvency (rank)	125
Cost (% of income per capita)	1,380.7	Ease of shareholder suits index (0–10)	9	Time (years)	5.0
		Strength of investor protection index (0–10)	5.3	Cost (% of estate)	9
				Recovery rate (cents on the dollar)	24.5
		Paying taxes (rank)	126		
		Payments (number per year)	34		
		Time (hours per year)	326		
		Total tax rate (% of profit)	31.5		

> 123 39.3

		• Reform makin	g it cusici to u		
NETHERLANDS		OECD high income		GNI per capita (US\$)	48,250
Ease of doing business (rank)	28	High income		Population (m)	16.8
✓ Starting a business (rank)	14	✓ Registering property (rank)	47	Trading across borders (rank)	13
Procedures (number)	4	Procedures (number)	5	Documents to export (number)	4
Time (days)	4	Time (days)	2.5	Time to export (days)	7
Cost (% of income per capita)	5.2	Cost (% of property value)	6.1	Cost to export (US\$ per container)	925
Minimum capital (% of income per capita)	0.0			Documents to import (number)	4
		× Getting credit (rank)	73	Time to import (days)	6
Dealing with construction permits (rank)	97	Strength of legal rights index (0–10)	5	Cost to import (US\$ per container)	975
Procedures (number)	14	Depth of credit information index (0–6)	5		
Time (days)	157	Public registry coverage (% of adults)	0.0	Enforcing contracts (rank)	29
Cost (% of income per capita)	79.4	Private bureau coverage (% of adults)	79.9	Procedures (number)	26
		-		Time (days)	514
Getting electricity (rank)	70	Protecting investors (rank)	115	Cost (% of claim)	23.9
Procedures (number)	5	Extent of disclosure index (0–10)	4		
Time (days)	143	Extent of director liability index (0–10)	4	Resolving insolvency (rank)	5
Cost (% of income per capita)	35.8	Ease of shareholder suits index (0–10)	6	Time (years)	1.1
		Strength of investor protection index (0–10)	4.7	Cost (% of estate)	4
				Recovery rate (cents on the dollar)	89.2
		Paying taxes (rank)	28	-	
		Payments (number per year)	9		

Time (hours per year) Total tax rate (% of profit)

NEW ZEALAND		OECD high income		GNI per capita (US\$)	38,222
Ease of doing business (rank)	3	High income		Population (m)	4.4
Starting a business (rank)	1	Registering property (rank)	2	Trading across borders (rank)	21
Procedures (number)	1	Procedures (number)	2	Documents to export (number)	4
Time (days)	0.5	Time (days)	1	Time to export (days)	10
Cost (% of income per capita)	0.3	Cost (% of property value)	0.1	Cost to export (US\$ per container)	870
Minimum capital (% of income per capita)	0.0			Documents to import (number)	6
		Getting credit (rank)	3	Time to import (days)	9
Dealing with construction permits (rank)	12	Strength of legal rights index (0–10)	10	Cost to import (US\$ per container)	825
Procedures (number)	11	Depth of credit information index (0–6)	5		
Time (days)	94	Public registry coverage (% of adults)	0.0	 Enforcing contracts (rank) 	18
Cost (% of income per capita)	28.3	Private bureau coverage (% of adults)	100.0	Procedures (number)	30
		-		Time (days)	216
Getting electricity (rank)	45	Protecting investors (rank)	1	Cost (% of claim)	27.2
Procedures (number)	5	Extent of disclosure index (0–10)	10		
Time (days)	69	Extent of director liability index (0–10)	9	Resolving insolvency (rank)	12
Cost (% of income per capita)	97.0	Ease of shareholder suits index (0–10)	10	Time (years)	1.3
		Strength of investor protection index (0–10)	9.7	Cost (% of estate)	4
				Recovery rate (cents on the dollar)	83.3
		Paying taxes (rank)	23		
		Payments (number per year)	8		
		Time (hours per year)	152		
		Total tax rate (% of profit)	34.6		

NICARAGUA		Latin America & Caribbean		GNI per capita (US\$)	1,650
Ease of doing business (rank)	124	Lower middle income		Population (m)	6.0
✓ Starting a business (rank)	123	Registering property (rank)	135	Trading across borders (rank)	82
Procedures (number)	7	Procedures (number)	8	Documents to export (number)	5
Time (days)	36	Time (days)	49	Time to export (days)	21
Cost (% of income per capita)	77.0	Cost (% of property value)	5.0	Cost to export (US\$ per container)	1,140
Minimum capital (% of income per capita)	0.0			Documents to import (number)	5
		Getting credit (rank)	109	Time to import (days)	20
Dealing with construction permits (rank)	152	Strength of legal rights index (0–10)	3	Cost to import (US\$ per container)	1,245
Procedures (number)	16	Depth of credit information index (0–6)	5		
Time (days)	208	Public registry coverage (% of adults)	16.0	Enforcing contracts (rank)	47
Cost (% of income per capita)	249.4	Private bureau coverage (% of adults)	32.3	Procedures (number)	37
				Time (days)	409
Getting electricity (rank)	114	Protecting investors (rank)	138	Cost (% of claim)	26.8
Procedures (number)	6	Extent of disclosure index (0–10)	1		
Time (days)	55	Extent of director liability index (0-10)	5	Resolving insolvency (rank)	84
Cost (% of income per capita)	1,082.5	Ease of shareholder suits index (0–10)	6	Time (years)	2.2
		Strength of investor protection index (0–10)	4.0	Cost (% of estate)	15
		5		Recovery rate (cents on the dollar)	34.9
		Paying taxes (rank)	163		
		Payments (number per year)	42		
		Time (hours per year)	207		
		Total tax rate (% of profit)	64.9		

Note: Most indicator sets refer to a case scenario in an economy's largest business city. For more details, see the data notes.

\checkmark Reform making it easier to do business	$oldsymbol{\kappa}$ Reform making it more difficult to do business
---	--

NIGER		Sub-Saharan Africa		GNI per capita (US\$)	370
Ease of doing business (rank)	176	Low income		Population (m)	17.2
Starting a business (rank)	159	 Registering property (rank) 	80	Trading across borders (rank)	178
Procedures (number)	6	Procedures (number)	4	Documents to export (number)	8
Time (days)	17	Time (days)	35	Time to export (days)	57
Cost (% of income per capita)	80.1	Cost (% of property value)	9.0	Cost to export (US\$ per container)	4,475
Minimum capital (% of income per capita)	527.8			Documents to import (number)	10
		Getting credit (rank)	130	Time to import (days)	62
Dealing with construction permits (rank)	164	Strength of legal rights index (0–10)	6	Cost to import (US\$ per container)	4,500
Procedures (number)	12	Depth of credit information index (0–6)	1		
Time (days)	326	Public registry coverage (% of adults)	1.0	Enforcing contracts (rank)	143
Cost (% of income per capita)	1,486.1	Private bureau coverage (% of adults)	0.0	Procedures (number)	39
				Time (days)	545
Getting electricity (rank)	123	Protecting investors (rank)	157	Cost (% of claim)	59.6
Procedures (number)	4	Extent of disclosure index (0–10)	6		
Time (days)	115	Extent of director liability index (0–10)	1	Resolving insolvency (rank)	154
Cost (% of income per capita)	6,936.4	Ease of shareholder suits index (0–10)	3	Time (years)	5.0
		Strength of investor protection index (0–10)	3.3	Cost (% of estate)	18
				Recovery rate (cents on the dollar)	14.9
		Paying taxes (rank)	162		
		Payments (number per year)	41		
		Time (hours per year)	270		
		Total tax rate (% of profit)	48.0		

NIGERIA		Sub-Saharan Africa		GNI per capita (US\$)	1,430
Ease of doing business (rank)	147	Lower middle income		Population (m)	168.8
Starting a business (rank)	122	Registering property (rank)	185	Trading across borders (rank)	158
Procedures (number)	8	Procedures (number)	13	Documents to export (number)	9
Time (days)	28	Time (days)	77	Time to export (days)	22
Cost (% of income per capita)	58.3	Cost (% of property value)	20.8	Cost to export (US\$ per container)	1,380
Minimum capital (% of income per capita)	0.0			Documents to import (number)	13
		Getting credit (rank)	13	Time to import (days)	33
Dealing with construction permits (rank)	151	Strength of legal rights index (0–10)	9	Cost to import (US\$ per container)	1,695
Procedures (number)	18	Depth of credit information index (0–6)	5		
Time (days)	116	Public registry coverage (% of adults)	0.1	Enforcing contracts (rank)	136
Cost (% of income per capita)	3,504.8	Private bureau coverage (% of adults)	4.9	Procedures (number)	40
				Time (days)	447
Getting electricity (rank)	185	Protecting investors (rank)	68	Cost (% of claim)	92.0
Procedures (number)	8	Extent of disclosure index (0–10)	5		
Time (days)	260	Extent of director liability index (0-10)	7	Resolving insolvency (rank)	107
Cost (% of income per capita)	960.5	Ease of shareholder suits index (0–10)	5	Time (years)	2.0
		Strength of investor protection index (0–10)	5.7	Cost (% of estate)	22
				Recovery rate (cents on the dollar)	27.9
		Paying taxes (rank)	170		
		Payments (number per year)	47		
		Time (hours per year)	956		
		Total tax rate (% of profit)	33.8		

NORWAY		OECD high income		GNI per capita (US\$)	98,860
Ease of doing business (rank)	9	High income		Population (m)	5.0
Starting a business (rank)	53	Registering property (rank)	10	Trading across borders (rank)	26
Procedures (number)	5	Procedures (number)	1	Documents to export (number)	4
Time (days)	7	Time (days)	3	Time to export (days)	8
Cost (% of income per capita)	1.6	Cost (% of property value)	2.5	Cost to export (US\$ per container)	1,225
Minimum capital (% of income per capita)	5.1			Documents to import (number)	5
		Getting credit (rank)	73	Time to import (days)	7
Dealing with construction permits (rank)	28	Strength of legal rights index (0–10)	6	Cost to import (US\$ per container)	1,100
Procedures (number)	10	Depth of credit information index (0–6)	4		
Time (days)	136	Public registry coverage (% of adults)	0.0	Enforcing contracts (rank)	4
Cost (% of income per capita)	28.6	Private bureau coverage (% of adults)	100.0	Procedures (number)	34
				Time (days)	280
Getting electricity (rank)	17	Protecting investors (rank)	22	Cost (% of claim)	9.9
Procedures (number)	4	Extent of disclosure index (0–10)	7		
Time (days)	66	Extent of director liability index (0-10)	6	Resolving insolvency (rank)	2
Cost (% of income per capita)	12.1	Ease of shareholder suits index (0–10)	7	Time (years)	0.9
		Strength of investor protection index (0–10)	6.7	Cost (% of estate)	1
				Recovery rate (cents on the dollar)	91.3
		Paying taxes (rank)	17		
		Payments (number per year)	4		
		Time (hours per year)	83		
		Total tax rate (% of profit)	40.7		

> 68 22.0

			g it casier to a	• • • • • • • • • • • • • • • • • • •	
OMAN		Middle East & North Africa		GNI per capita (US\$)	24,765
Ease of doing business (rank)	47	High income		Population (m)	3.3
Starting a business (rank)	77	Registering property (rank)	21	Trading across borders (rank)	47
Procedures (number)	5	Procedures (number)	2	Documents to export (number)	7
Time (days)	8	Time (days)	16	Time to export (days)	10
Cost (% of income per capita)	2.4	Cost (% of property value)	3.0	Cost to export (US\$ per container)	745
Minimum capital (% of income per capita)	209.8			Documents to import (number)	8
		Getting credit (rank)	86	Time to import (days)	9
Dealing with construction permits (rank)	69	Strength of legal rights index (0–10)	4	Cost to import (US\$ per container)	680
Procedures (number)	13	Depth of credit information index (0–6)	5		
Time (days)	174	Public registry coverage (% of adults)	21.0	Enforcing contracts (rank)	107
Cost (% of income per capita)	35.3	Private bureau coverage (% of adults)	0.0	Procedures (number)	51
				Time (days)	598
Getting electricity (rank)	58	Protecting investors (rank)	98	Cost (% of claim)	13.5
Procedures (number)	6	Extent of disclosure index (0–10)	8		
Time (days)	62	Extent of director liability index (0-10)	5	Resolving insolvency (rank)	72
Cost (% of income per capita)	49.7	Ease of shareholder suits index (0–10)	2	Time (years)	4.0
		Strength of investor protection index (0–10)	5.0	Cost (% of estate)	4
				Recovery rate (cents on the dollar)	37.3
		Paying taxes (rank)	9		
		Payments (number per year)	14		

Time (hours per year) Total tax rate (% of profit)

PAKISTAN		South Asia		GNI per capita (US\$)	1,260
Ease of doing business (rank)	110	Lower middle income		Population (m)	179.2
Starting a business (rank)	105	Registering property (rank)	125	Trading across borders (rank)	91
Procedures (number)	10	Procedures (number)	6	Documents to export (number)	8
Time (days)	21	Time (days)	50	Time to export (days)	21
Cost (% of income per capita)	10.4	Cost (% of property value)	7.7	Cost to export (US\$ per container)	660
Minimum capital (% of income per capita)	0.0			Documents to import (number)	8
		Getting credit (rank)	73	Time to import (days)	18
Dealing with construction permits (rank)	109	Strength of legal rights index (0–10)	6	Cost to import (US\$ per container)	725
Procedures (number)	11	Depth of credit information index (0–6)	4		
Time (days)	222	Public registry coverage (% of adults)	8.0	Enforcing contracts (rank)	158
Cost (% of income per capita)	190.4	Private bureau coverage (% of adults)	2.1	Procedures (number)	46
				Time (days)	976
Getting electricity (rank)	175	Protecting investors (rank)	34	Cost (% of claim)	23.8
Procedures (number)	6	Extent of disclosure index (0–10)	6		
Time (days)	206	Extent of director liability index (0–10)	6	Resolving insolvency (rank)	71
Cost (% of income per capita)	1,600.9	Ease of shareholder suits index (0–10)	7	Time (years)	2.8
		Strength of investor protection index (0–10)	6.3	Cost (% of estate)	4
				Recovery rate (cents on the dollar)	37.7
		Paying taxes (rank)	166		
		Payments (number per year)	47		
		Time (hours per year)	577		
		Total tax rate (% of profit)	34.7		

PALAU		East Asia & Pacific		GNI per capita (US\$)	9,860
Ease of doing business (rank)	100	Upper middle income		Population (m)	0.0
Starting a business (rank)	129	Registering property (rank)	20	Trading across borders (rank)	96
Procedures (number)	8	Procedures (number)	5	Documents to export (number)	5
Time (days)	28	Time (days)	14	Time to export (days)	26
Cost (% of income per capita)	3.8	Cost (% of property value)	0.3	Cost to export (US\$ per container)	720
Minimum capital (% of income per capita)	10.1			Documents to import (number)	9
		✓ Getting credit (rank)	86	Time to import (days)	31
Dealing with construction permits (rank)	45	Strength of legal rights index (0–10)	9	Cost to import (US\$ per container)	680
Procedures (number)	22	Depth of credit information index (0-6)	0		
Time (days)	93	Public registry coverage (% of adults)	0.0	Enforcing contracts (rank)	141
Cost (% of income per capita)	5.6	Private bureau coverage (% of adults)	0.0	Procedures (number)	37
		-		Time (days)	810
Getting electricity (rank)	78	Protecting investors (rank)	178	Cost (% of claim)	35.3
Procedures (number)	5	Extent of disclosure index (0–10)	0		
Time (days)	125	Extent of director liability index (0–10)	0	Resolving insolvency (rank)	96
Cost (% of income per capita)	99.5	Ease of shareholder suits index (0–10)	8	Time (years)	2.0
		Strength of investor protection index (0–10)	2.7	Cost (% of estate)	23
		5		Recovery rate (cents on the dollar)	31.0
		Paying taxes (rank)	84		
		Payments (number per year)	11		
		Time (hours per year)	142		
		Total tax rate (% of profit)	75.2		

PANAMA		Latin America & Caribbean		GNI per capita (US\$)	9,910
Ease of doing business (rank)	55	Upper middle income		Population (m)	3.8
Starting a business (rank)	25	 Registering property (rank) 	74	Trading across borders (rank)	11
Procedures (number)	5	Procedures (number)	7	Documents to export (number)	3
Time (days)	6	Time (days)	29.5	Time to export (days)	10
Cost (% of income per capita)	7.2	Cost (% of property value)	2.3	Cost to export (US\$ per container)	625
Minimum capital (% of income per capita)	0.0			Documents to import (number)	3
		Getting credit (rank)	55	Time to import (days)	9
Dealing with construction permits (rank)	62	Strength of legal rights index (0–10)	5	Cost to import (US\$ per container)	965
Procedures (number)	16	Depth of credit information index (0–6)	6		
Time (days)	99.5	Public registry coverage (% of adults)	0.0	Enforcing contracts (rank)	127
Cost (% of income per capita)	66.0	Private bureau coverage (% of adults)	60.8	Procedures (number)	32
				Time (days)	686
Getting electricity (rank)	16	Protecting investors (rank)	80	Cost (% of claim)	50.0
Procedures (number)	5	Extent of disclosure index (0–10)	4		
Time (days)	35	Extent of director liability index (0–10)	4	Resolving insolvency (rank)	112
Cost (% of income per capita)	10.3	Ease of shareholder suits index (0–10)	8	Time (years)	2.5
		Strength of investor protection index (0–10)	5.3	Cost (% of estate)	25
				Recovery rate (cents on the dollar)	27.5
		Paying taxes (rank)	175		
		Payments (number per year)	52		
		Time (hours per year)	417		
		Total tax rate (% of profit)	40.5		

PAPUA NEW GUINEA		East Asia & Pacific		GNI per capita (US\$)	1,790
Ease of doing business (rank)	113	Lower middle income		Population (m)	7.2
Starting a business (rank)	101	Registering property (rank)	87	Trading across borders (rank)	134
Procedures (number)	6	Procedures (number)	4	Documents to export (number)	7
Time (days)	53	Time (days)	72	Time to export (days)	23
Cost (% of income per capita)	13.0	Cost (% of property value)	5.1	Cost to export (US\$ per container)	1,149
Minimum capital (% of income per capita)	0.0			Documents to import (number)	9
		Getting credit (rank)	86	Time to import (days)	32
Dealing with construction permits (rank)	165	Strength of legal rights index (0–10)	5	Cost to import (US\$ per container)	1,250
Procedures (number)	21	Depth of credit information index (0–6)	4		
Time (days)	219	Public registry coverage (% of adults)	0.0	Enforcing contracts (rank)	168
Cost (% of income per capita)	110.0	Private bureau coverage (% of adults)	2.8	Procedures (number)	42
				Time (days)	591
Getting electricity (rank)	24	Protecting investors (rank)	68	Cost (% of claim)	110.3
Procedures (number)	4	Extent of disclosure index (0–10)	4		
Time (days)	66	Extent of director liability index (0–10)	5	Resolving insolvency (rank)	128
Cost (% of income per capita)	57.5	Ease of shareholder suits index (0–10)	8	Time (years)	3.0
		Strength of investor protection index (0–10)	5.7	Cost (% of estate)	23
				Recovery rate (cents on the dollar)	23.5
		Paying taxes (rank)	116		
		Payments (number per year)	32		
		Time (hours per year)	207		
		Total tax rate (% of profit)	42.1		

	Latin America & Caribbean		GNI per capita (US\$)	3,290
109	Lower middle income		Population (m)	6.7
113	Registering property (rank)	71	Trading across borders (rank)	154
7	Procedures (number)	6	Documents to export (number)	7
35	Time (days)	46	Time to export (days)	29
44.2	Cost (% of property value)	1.9	Cost to export (US\$ per container)	1,850
0.0			Documents to import (number)	9
	Getting credit (rank)	86	Time to import (days)	30
71	Strength of legal rights index (0–10)	3	Cost to import (US\$ per container)	2,275
12	Depth of credit information index (0–6)	6		
137	Public registry coverage (% of adults)	20.9	Enforcing contracts (rank)	102
195.4	Private bureau coverage (% of adults)	46.5	Procedures (number)	38
			Time (days)	591
50	Protecting investors (rank)	68	Cost (% of claim)	30.0
5	Extent of disclosure index (0–10)	6		
67	Extent of director liability index (0–10)	5	Resolving insolvency (rank)	152
202.6	Ease of shareholder suits index (0–10)	6	Time (years)	3.9
	Strength of investor protection index (0–10)	5.7	Cost (% of estate)	9
			Recovery rate (cents on the dollar)	15.2
	 Paying taxes (rank) 	125		
	Payments (number per year)	28		
	Time (hours per year)	384		
	Total tax rate (% of profit)	35.0		
	113 7 35 44.2 0.0 71 12 137 195.4 50 5 67	109 Lower middle income 113 Registering property (rank) 7 Procedures (number) 35 Time (days) 44.2 Cost (% of property value) 0.0 Getting credit (rank) 71 Strength of legal rights index (0−10) 12 Depth of credit information index (0−6) 137 Public registry coverage (% of adults) 195.4 Private bureau coverage (% of adults) 50 Protecting investors (rank) 5 Extent of disclosure index (0−10) 67 Extent of director liability index (0−10) 202.6 Ease of shareholder suits index (0−10) 202.6 Ease of shareholder suits index (0−10) 5 Furght of investor protection index (0−10) 202.6 Paying taxes (rank) Payments (number per year) Time (hours per year)	109Lower middle income113Registering property (rank)717Procedures (number)635Time (days)4644.2Cost (% of property value)1.90.06Getting credit (rank)86717Protecting for legal rights index (0–10)3312Depth of credit information index (0–6)6137Public registry coverage (% of adults)20.9195.4Private bureau coverage (% of adults)46.550Protecting investors (rank)685Extent of disclosure index (0–10)667Extent of disclosure index (0–10)667Extent of disclosure index (0–10)650.8Strength of investor protection index (0–10)5.7✓ Paying taxes (rank)125Payments (number per year)28136Time (hours per year)384	109Lower middle incomePopulation (m)113Registering property (rank)71Trading across borders (rank)7Procedures (number)6Documents to export (number)35Time (days)46Time to export (days)44.2Cost (% of property value)1.9Cost to export (US\$ per container)0.00Cost to export (umber)6Strength of legal rights index (0–10)86137Public registry coverage (% of adults)20.9Enforcing contracts (rank)195.4Private bureau coverage (% of adults)46.5Procedures (number)50Protecting investors (rank)68Cost (% of claim)51Extent of disclosure index (0–10)6667Extent of director liability index (0–10)6Time (years)202.6Ease of shareholder suits index (0–10)6Time (years)202.6Ease of shareholder suits index (0–10)5.7Cost (% of estate) Recovery rate (cents on the dollar)*Paying taxes (rank)125Payments (number per year)2811me (hours per year)2811me (hours per year)384

Note: Most indicator sets refer to a case scenario in an economy's largest business city. For more details, see the data notes.

			.g		
PERU		Latin America & Caribbean		GNI per capita (US\$)	5,880
Ease of doing business (rank)	42	Upper middle income		Population (m)	30.0
Starting a business (rank)	63	Registering property (rank)	22	Trading across borders (rank)	55
Procedures (number)	5	Procedures (number)	4	Documents to export (number)	5
Time (days)	25	Time (days)	6.5	Time to export (days)	12
Cost (% of income per capita)	10.1	Cost (% of property value)	3.3	Cost to export (US\$ per container)	890
Minimum capital (% of income per capita)	0.0			Documents to import (number)	7
		Getting credit (rank)	28	Time to import (days)	17
Dealing with construction permits (rank)	117	Strength of legal rights index (0–10)	7	Cost to import (US\$ per container)	1,010
Procedures (number)	14	Depth of credit information index (0-6)	6		
Time (days)	173	Public registry coverage (% of adults)	31.7	Enforcing contracts (rank)	105
Cost (% of income per capita)	109.3	Private bureau coverage (% of adults)	41.5	Procedures (number)	41
		-		Time (days)	426
Getting electricity (rank)	79	Protecting investors (rank)	16	Cost (% of claim)	35.7
Procedures (number)	5	Extent of disclosure index (0–10)	9		
Time (days)	100	Extent of director liability index (0–10)	6	Resolving insolvency (rank)	110
Cost (% of income per capita)	353.7	Ease of shareholder suits index (0–10)	6	Time (years)	3.1
		Strength of investor protection index (0–10)	7.0	Cost (% of estate)	7
		5		Recovery rate (cents on the dollar)	27.7
		Paying taxes (rank)	73	* • • • •	
		Payments (number per year)	9		
		Time (hours per year)	293		
		Total tax rate (% of profit)	36.4		

PHILIPPINES		East Asia & Pacific		GNI per capita (US\$)	2,470
Ease of doing business (rank)	108	Lower middle income		Population (m)	96.7
Starting a business (rank)	170	Registering property (rank)	121	Trading across borders (rank)	42
Procedures (number)	15	Procedures (number)	8	Documents to export (number)	6
Time (days)	35	Time (days)	39	Time to export (days)	15
Cost (% of income per capita)	18.7	Cost (% of property value)	4.8	Cost to export (US\$ per container)	585
Minimum capital (% of income per capita)	4.6			Documents to import (number)	7
		✓ Getting credit (rank)	86	Time to import (days)	14
Dealing with construction permits (rank)	99	Strength of legal rights index (0–10)	4	Cost to import (US\$ per container)	660
Procedures (number)	25	Depth of credit information index (0–6)	5		
Time (days)	77	Public registry coverage (% of adults)	0.0	Enforcing contracts (rank)	114
Cost (% of income per capita)	79.4	Private bureau coverage (% of adults)	9.3	Procedures (number)	37
				Time (days)	842
Getting electricity (rank)	33	Protecting investors (rank)	128	Cost (% of claim)	26.0
Procedures (number)	5	Extent of disclosure index (0–10)	2		
Time (days)	42	Extent of director liability index (0–10)	3	Resolving insolvency (rank)	100
Cost (% of income per capita)	118.2	Ease of shareholder suits index (0–10)	8	Time (years)	2.7
		Strength of investor protection index (0–10)	4.3	Cost (% of estate)	22
				Recovery rate (cents on the dollar)	29.9
		Paying taxes (rank)	131		
		Payments (number per year)	36		
		Time (hours per year)	193		
		Total tax rate (% of profit)	44.5		

POLAND		OECD high income		GNI per capita (US\$)	12,670
Ease of doing business (rank)	45	High income		Population (m)	38.5
✓ Starting a business (rank)	116	Registering property (rank)	54	Trading across borders (rank)	49
Procedures (number)	4	Procedures (number)	6	Documents to export (number)	5
Time (days)	30	Time (days)	35	Time to export (days)	17
Cost (% of income per capita)	14.3	Cost (% of property value)	0.4	Cost to export (US\$ per container)	1,050
Minimum capital (% of income per capita)	12.6			Documents to import (number)	4
		Getting credit (rank)	3	Time to import (days)	14
Dealing with construction permits (rank)	88	Strength of legal rights index (0–10)	9	Cost to import (US\$ per container)	1,025
Procedures (number)	18	Depth of credit information index (0–6)	6		
Time (days)	161	Public registry coverage (% of adults)	0.0	Enforcing contracts (rank)	55
Cost (% of income per capita)	10.6	Private bureau coverage (% of adults)	82.8	Procedures (number)	33
				Time (days)	685
Getting electricity (rank)	137	Protecting investors (rank)	52	Cost (% of claim)	19.0
Procedures (number)	6	Extent of disclosure index (0–10)	7		
Time (days)	161	Extent of director liability index (0–10)	2	Resolving insolvency (rank)	37
Cost (% of income per capita)	205.2	Ease of shareholder suits index (0–10)	9	Time (years)	3.0
		Strength of investor protection index (0–10)	6.0	Cost (% of estate)	15
				Recovery rate (cents on the dollar)	54.8
		Paying taxes (rank)	113		
		Payments (number per year)	18		
		Time (hours per year)	286		
		Total tax rate (% of profit)	41.6		

 \checkmark Reform making it easier to do business

50.7

 $\pmb{\varkappa}$ Reform making it more difficult to do business

PORTUGAL		OECD high income		GNI per capita (US\$)	20,580
Ease of doing business (rank)	31	High income		Population (m)	10.5
✓ Starting a business (rank)	32	Registering property (rank)	30	Trading across borders (rank)	25
Procedures (number)	3	Procedures (number)	1	Documents to export (number)	4
Time (days)	2.5	Time (days)	1	Time to export (days)	15
Cost (% of income per capita)	2.4	Cost (% of property value)	7.3	Cost to export (US\$ per container)	780
Minimum capital (% of income per capita)	0.0			Documents to import (number)	4
		Getting credit (rank)	109	Time to import (days)	13
Dealing with construction permits (rank)	76	Strength of legal rights index (0–10)	3	Cost to import (US\$ per container)	925
Procedures (number)	13	Depth of credit information index (0–6)	5		
Time (days)	99	Public registry coverage (% of adults)	100.0	Enforcing contracts (rank)	24
Cost (% of income per capita)	374.9	Private bureau coverage (% of adults)	23.2	Procedures (number)	34
				Time (days)	547
Getting electricity (rank)	36	Protecting investors (rank)	52	Cost (% of claim)	13.0
Procedures (number)	5	Extent of disclosure index (0–10)	6		
Time (days)	64	Extent of director liability index (0-10)	5	Resolving insolvency (rank)	23
Cost (% of income per capita)	53.6	Ease of shareholder suits index (0–10)	7	Time (years)	2.0
		Strength of investor protection index (0–10)	6.0	Cost (% of estate)	9
				Recovery rate (cents on the dollar)	71.6
		Paying taxes (rank)	81		
		Payments (number per year)	8		
		Time (hours per year)	275		
		Total tax rate (% of profit)	42.3		

PUERTO RICO (U.S.)		Latin America & Caribbean		GNI per capita (US\$)	18,000
Ease of doing business (rank)	40	High income		Population (m)	3.7
Starting a business (rank)	18	Registering property (rank)	131	Trading across borders (rank)	87
Procedures (number)	6	Procedures (number)	8	Documents to export (number)	5
Time (days)	6	Time (days)	193.5	Time to export (days)	15
Cost (% of income per capita)	0.9	Cost (% of property value)	0.9	Cost to export (US\$ per container)	1,300
Minimum capital (% of income per capita)	0.0			Documents to import (number)	8
		Getting credit (rank)	13	Time to import (days)	15
Dealing with construction permits (rank)	172	Strength of legal rights index (0–10)	9	Cost to import (US\$ per container)	1,350
Procedures (number)	18	Depth of credit information index (0–6)	5		
Time (days)	189	Public registry coverage (% of adults)	0.0	Enforcing contracts (rank)	101
Cost (% of income per capita)	354.4	Private bureau coverage (% of adults)	100.0	Procedures (number)	39
				Time (days)	620
Getting electricity (rank)	38	Protecting investors (rank)	16	Cost (% of claim)	25.6
Procedures (number)	5	Extent of disclosure index (0–10)	7		
Time (days)	32	Extent of director liability index (0–10)	6	Resolving insolvency (rank)	21
Cost (% of income per capita)	376.7	Ease of shareholder suits index (0–10)	8	Time (years)	2.5
		Strength of investor protection index (0–10)	7.0	Cost (% of estate)	8
				Recovery rate (cents on the dollar)	73.4
		Paying taxes (rank)	110		
		Payments (number per year)	16		
		Time (hours per year)	218		

QATAR		Middle East & North Africa		GNI per capita (US\$)	78,720
Ease of doing business (rank)	48	High income		Population (m)	2.1
Starting a business (rank)	112	Registering property (rank)	43	Trading across borders (rank)	67
Procedures (number)	8	Procedures (number)	7	Documents to export (number)	5
Time (days)	8.5	Time (days)	13	Time to export (days)	17
Cost (% of income per capita)	5.1	Cost (% of property value)	0.3	Cost to export (US\$ per container)	885
Minimum capital (% of income per capita)	62.0			Documents to import (number)	7
		Getting credit (rank)	130	Time to import (days)	17
Dealing with construction permits (rank)	23	Strength of legal rights index (0–10)	3	Cost to import (US\$ per container)	1,033
Procedures (number)	17	Depth of credit information index (0–6)	4		
Time (days)	62.5	Public registry coverage (% of adults)	22.7	Enforcing contracts (rank)	93
Cost (% of income per capita)	1.1	Private bureau coverage (% of adults)	0.0	Procedures (number)	43
				Time (days)	570
Getting electricity (rank)	27	Protecting investors (rank)	128	Cost (% of claim)	21.6
Procedures (number)	4	Extent of disclosure index (0–10)	5		
Time (days)	90	Extent of director liability index (0-10)	6	Resolving insolvency (rank)	36
Cost (% of income per capita)	4.0	Ease of shareholder suits index (0–10)	2	Time (years)	2.8
		Strength of investor protection index (0–10)	4.3	Cost (% of estate)	22
				Recovery rate (cents on the dollar)	55.6
		Paying taxes (rank)	2	-	
		Payments (number per year)	4		
		Time (hours per year)	41		
		Total tax rate (% of profit)	11.3		

			-		
ROMANIA		Europe & Central Asia		GNI per capita (US\$)	8,420
Ease of doing business (rank)	73	Upper middle income		Population (m)	21.3
Starting a business (rank)	60	Registering property (rank)	70	Trading across borders (rank)	76
Procedures (number)	5	Procedures (number)	8	Documents to export (number)	5
Time (days)	8.5	Time (days)	20	Time to export (days)	13
Cost (% of income per capita)	2.4	Cost (% of property value)	1.6	Cost to export (US\$ per container)	1,485
Minimum capital (% of income per capita)	0.7			Documents to import (number)	6
		Getting credit (rank)	13	Time to import (days)	13
Dealing with construction permits (rank)	136	Strength of legal rights index (0–10)	9	Cost to import (US\$ per container)	1,495
Procedures (number)	15	Depth of credit information index (0–6)	5		
Time (days)	287	Public registry coverage (% of adults)	11.8	Enforcing contracts (rank)	53
Cost (% of income per capita)	71.2	Private bureau coverage (% of adults)	46.9	Procedures (number)	32
		2 · · · ·		Time (days)	512
Getting electricity (rank)	174	Protecting investors (rank)	52	Cost (% of claim)	28.9
Procedures (number)	7	Extent of disclosure index (0–10)	9		
Time (days)	223	Extent of director liability index (0–10)	5	Resolving insolvency (rank)	99
Cost (% of income per capita)	534.0	Ease of shareholder suits index (0–10)	4	Time (years)	3.3
		Strength of investor protection index (0–10)	6.0	Cost (% of estate)	11
		5		Recovery rate (cents on the dollar)	30.0
		✓ Paying taxes (rank)	134	, , , , , , , , , , , , , , , , , , , ,	
		Payments (number per year)	39		
		Time (hours per year)	200		
		Total tax rate (% of profit)	42.9		

RUSSIAN FEDERATION		Europe & Central Asia		GNI per capita (US\$)	12,700
Ease of doing business (rank)	92	High income		Population (m)	143.5
Starting a business (rank)	88	 Registering property (rank) 	17	 Trading across borders (rank) 	157
Procedures (number)	7	Procedures (number)	4	Documents to export (number)	9
Time (days)	15	Time (days)	22	Time to export (days)	22
Cost (% of income per capita)	1.3	Cost (% of property value)	0.1	Cost to export (US\$ per container)	2,615
Minimum capital (% of income per capita)	1.2			Documents to import (number)	10
		Getting credit (rank)	109	Time to import (days)	21
Dealing with construction permits (rank)	178	Strength of legal rights index (0–10)	3	Cost to import (US\$ per container)	2,810
Procedures (number)	36	Depth of credit information index (0–6)	5		
Time (days)	297	Public registry coverage (% of adults)	0.0	Enforcing contracts (rank)	10
Cost (% of income per capita)	89.0	Private bureau coverage (% of adults)	59.2	Procedures (number)	36
				Time (days)	270
Getting electricity (rank)	117	Protecting investors (rank)	115	Cost (% of claim)	13.4
Procedures (number)	5	Extent of disclosure index (0–10)	6		
Time (days)	162	Extent of director liability index (0–10)	2	Resolving insolvency (rank)	55
Cost (% of income per capita)	293.8	Ease of shareholder suits index (0–10)	6	Time (years)	2.0
		Strength of investor protection index (0–10)	4.7	Cost (% of estate)	9
		5		Recovery rate (cents on the dollar)	42.8
		Paying taxes (rank)	56	• · · · ·	
		Payments (number per year)	7		
		Time (hours per year)	177		
		Total tax rate (% of profit)	50.7		

RWANDA		Sub-Saharan Africa		GNI per capita (US\$)	560
Ease of doing business (rank)	32	Low income		Population (m)	11.5
✓ Starting a business (rank)	9	Registering property (rank)	8	 Trading across borders (rank) 	162
Procedures (number)	2	Procedures (number)	3	Documents to export (number)	7
Time (days)	2	Time (days)	12	Time to export (days)	26
Cost (% of income per capita)	4.4	Cost (% of property value)	0.2	Cost to export (US\$ per container)	3,245
Minimum capital (% of income per capita)	0.0			Documents to import (number)	9
		✓ Getting credit (rank)	13	Time to import (days)	30
✓ Dealing with construction permits (rank)	85	Strength of legal rights index (0–10)	8	Cost to import (US\$ per container)	4,990
Procedures (number)	13	Depth of credit information index (0–6)	6		
Time (days)	104	Public registry coverage (% of adults)	2.1	Enforcing contracts (rank)	40
Cost (% of income per capita)	375.7	Private bureau coverage (% of adults)	13.0	Procedures (number)	23
				Time (days)	230
Getting electricity (rank)	53	Protecting investors (rank)	22	Cost (% of claim)	78.7
Procedures (number)	4	Extent of disclosure index (0–10)	7		
Time (days)	30	Extent of director liability index (0–10)	9	Resolving insolvency (rank)	137
Cost (% of income per capita)	4,018.7	Ease of shareholder suits index (0–10)	4	Time (years)	2.5
		Strength of investor protection index (0–10)	6.7	Cost (% of estate)	29
		y ,		Recovery rate (cents on the dollar)	19.0
		Paying taxes (rank)	22		
		Payments (number per year)	17		
		Time (hours per year)	113		
		Total tax rate (% of profit)	29.9		

\checkmark Reform making it easier to do business \checkmark	Reform
--	--------

42.2

Reform making it more difficult to do business

SAMOA		East Asia & Pacific		GNI per capita (US\$)	3,220
Ease of doing business (rank)	61	Lower middle income		Population (m)	0.2
Starting a business (rank)	33	*Registering property (rank)	39	Trading across borders (rank)	58
Procedures (number)	4	Procedures (number)	5	Documents to export (number)	5
Time (days)	9	Time (days)	15	Time to export (days)	22
Cost (% of income per capita)	9.6	Cost (% of property value)	3.7	Cost to export (US\$ per container)	490
Minimum capital (% of income per capita)	0.0			Documents to import (number)	6
		Getting credit (rank)	130	Time to import (days)	28
Dealing with construction permits (rank)	73	Strength of legal rights index (0–10)	7	Cost to import (US\$ per container)	575
Procedures (number)	21	Depth of credit information index (0–6)	0		
Time (days)	87	Public registry coverage (% of adults)	0.0	Enforcing contracts (rank)	77
Cost (% of income per capita)	58.6	Private bureau coverage (% of adults)	0.0	Procedures (number)	44
				Time (days)	455
Getting electricity (rank)	37	Protecting investors (rank)	34	Cost (% of claim)	19.7
Procedures (number)	4	Extent of disclosure index (0-10)	5		
Time (days)	34	Extent of director liability index (0-10)	6	Resolving insolvency (rank)	139
Cost (% of income per capita)	783.6	Ease of shareholder suits index (0–10)	8	Time (years)	2.0
		Strength of investor protection index (0–10)	6.3	Cost (% of estate)	38
				Recovery rate (cents on the dollar)	18.2
		Paying taxes (rank)	86		
		Payments (number per year)	37		
		Time (hours per year)	224		

Total tax rate (% of profit)

SAN MARINO		Europe & Central Asia		GNI per capita (US\$)	59,366
Ease of doing business (rank)	81	High income		Population (m)	0.0
Starting a business (rank)	155	Registering property (rank)	158	Trading across borders (rank)	75
Procedures (number)	8	Procedures (number)	9	Documents to export (number)	4
Time (days)	40	Time (days)	42.5	Time to export (days)	15
Cost (% of income per capita)	8.7	Cost (% of property value)	6.6	Cost to export (US\$ per container)	1,900
Minimum capital (% of income per capita)	28.5			Documents to import (number)	4
		Getting credit (rank)	186	Time to import (days)	13
Dealing with construction permits (rank)	120	Strength of legal rights index (0–10)	2	Cost to import (US\$ per container)	1,890
Procedures (number)	14	Depth of credit information index (0–6)	0		
Time (days)	145.5	Public registry coverage (% of adults)	0.0	Enforcing contracts (rank)	34
Cost (% of income per capita)	255.9	Private bureau coverage (% of adults)	0.0	Procedures (number)	34
				Time (days)	575
Getting electricity (rank)	10	Protecting investors (rank)	52	Cost (% of claim)	13.9
Procedures (number)	3	Extent of disclosure index (0–10)	3		
Time (days)	45	Extent of director liability index (0–10)	7	Resolving insolvency (rank)	49
Cost (% of income per capita)	57.1	Ease of shareholder suits index (0–10)	8	Time (years)	2.3
		Strength of investor protection index (0–10)	6.0	Cost (% of estate)	5
				Recovery rate (cents on the dollar)	46.6
		Paying taxes (rank)	40		
		Payments (number per year)	19		
		Time (hours per year)	52		

~ / /					
SÃO TOMÉ AND PRÍNCIPE		Sub-Saharan Africa		GNI per capita (US\$)	1,320
Ease of doing business (rank)	169	Lower middle income		Population (m)	0.2
Starting a business (rank)	98	Registering property (rank)	165	Trading across borders (rank)	102
Procedures (number)	4	Procedures (number)	7	Documents to export (number)	8
Time (days)	5	Time (days)	62	Time to export (days)	26
Cost (% of income per capita)	18.7	Cost (% of property value)	9.0	Cost to export (US\$ per container)	690
Minimum capital (% of income per capita)	281.2			Documents to import (number)	7
		Getting credit (rank)	186	Time to import (days)	28
Dealing with construction permits (rank)	103	Strength of legal rights index (0–10)	2	Cost to import (US\$ per container)	577
Procedures (number)	13	Depth of credit information index (0–6)	0		
Time (days)	118	Public registry coverage (% of adults)	0.0	Enforcing contracts (rank)	183
Cost (% of income per capita)	381.4	Private bureau coverage (% of adults)	0.0	Procedures (number)	43
				Time (days)	1,065
Getting electricity (rank)	73	Protecting investors (rank)	157	Cost (% of claim)	50.5
Procedures (number)	4	Extent of disclosure index (0–10)	3		
Time (days)	89	Extent of director liability index (0-10)	1	Resolving insolvency (rank)	166
Cost (% of income per capita)	1,049.9	Ease of shareholder suits index (0–10)	6	Time (years)	6.2
		Strength of investor protection index (0–10)	3.3	Cost (% of estate)	22
				Recovery rate (cents on the dollar)	5.4
		Paying taxes (rank)	156		
		Payments (number per year)	42		
		Time (hours per year)	424		
		Total tax rate (% of profit)	32.5		

14.5

48.5

			-	-	
SAUDI ARABIA		Middle East & North Africa		GNI per capita (US\$)	18,030
Ease of doing business (rank)	26	High income		Population (m)	28.3
Starting a business (rank)	84	Registering property (rank)	14	Trading across borders (rank)	69
Procedures (number)	9	Procedures (number)	5	Documents to export (number)	5
Time (days)	20.5	Time (days)	8	Time to export (days)	13
Cost (% of income per capita)	5.0	Cost (% of property value)	0.0	Cost to export (US\$ per container)	1,055
Minimum capital (% of income per capita)	0.0			Documents to import (number)	7
		Getting credit (rank)	55	Time to import (days)	17
Dealing with construction permits (rank)	17	Strength of legal rights index (0–10)	5	Cost to import (US\$ per container)	1,229
Procedures (number)	12	Depth of credit information index (0–6)	6		
Time (days)	102	Public registry coverage (% of adults)	0.0	Enforcing contracts (rank)	127
Cost (% of income per capita)	24.5	Private bureau coverage (% of adults)	44.3	Procedures (number)	40
				Time (days)	635
Getting electricity (rank)	15	Protecting investors (rank)	22	Cost (% of claim)	27.5
Procedures (number)	4	Extent of disclosure index (0–10)	8		
Time (days)	61	Extent of director liability index (0–10)	8	Resolving insolvency (rank)	106
Cost (% of income per capita)	31.1	Ease of shareholder suits index (0–10)	4	Time (years)	2.8
		Strength of investor protection index (0–10)	6.7	Cost (% of estate)	22
				Recovery rate (cents on the dollar)	28.3
		Paying taxes (rank)	3		
		Payments (number per year)	3		
		Time (hours per year)	72		

SENEGAL		Sub-Saharan Africa		GNI per capita (US\$)	1,040
Ease of doing business (rank)	178	Lower middle income		Population (m)	13.7
Starting a business (rank)	110	 Registering property (rank) 	174	Trading across borders (rank)	80
Procedures (number)	4	Procedures (number)	6	Documents to export (number)	6
Time (days)	6	Time (days)	122	Time to export (days)	12
Cost (% of income per capita)	64.3	Cost (% of property value)	15.2	Cost to export (US\$ per container)	1,225
Minimum capital (% of income per capita)	192.1			Documents to import (number)	5
		Getting credit (rank)	130	Time to import (days)	14
Dealing with construction permits (rank)	165	Strength of legal rights index (0–10)	6	Cost to import (US\$ per container)	1,740
Procedures (number)	14	Depth of credit information index (0–6)	1		
Time (days)	245	Public registry coverage (% of adults)	1.0	Enforcing contracts (rank)	167
Cost (% of income per capita)	531.7	Private bureau coverage (% of adults)	0.0	Procedures (number)	43
				Time (days)	770
Getting electricity (rank)	182	Protecting investors (rank)	170	Cost (% of claim)	36.4
Procedures (number)	8	Extent of disclosure index (0–10)	6		
Time (days)	113	Extent of director liability index (0–10)	1	Resolving insolvency (rank)	122
Cost (% of income per capita)	5,918.2	Ease of shareholder suits index (0–10)	2	Time (years)	3.0
		Strength of investor protection index (0–10)	3.0	Cost (% of estate)	20
				Recovery rate (cents on the dollar)	25.3
		× Paying taxes (rank)	182		
		Payments (number per year)	59		
		Time (hours per year)	644		

Total tax rate (% of profit)

Time (hours per year) Total tax rate (% of profit)

SERBIA		Europe & Central Asia		GNI per capita (US\$)	5,280
Ease of doing business (rank)	93	Upper middle income		Population (m)	7.2
Starting a business (rank)	45	Registering property (rank)	44	Trading across borders (rank)	98
Procedures (number)	6	Procedures (number)	6	Documents to export (number)	6
Time (days)	11.5	Time (days)	11	Time to export (days)	12
Cost (% of income per capita)	7.2	Cost (% of property value)	2.8	Cost to export (US\$ per container)	1,455
Minimum capital (% of income per capita)	0.0			Documents to import (number)	7
		Getting credit (rank)	42	Time to import (days)	15
Dealing with construction permits (rank)	182	Strength of legal rights index (0–10)	7	Cost to import (US\$ per container)	1,760
Procedures (number)	18	Depth of credit information index (0–6)	5		
Time (days)	269	Public registry coverage (% of adults)	0.0	Enforcing contracts (rank)	116
Cost (% of income per capita)	1,433.5	Private bureau coverage (% of adults)	100.0	Procedures (number)	36
				Time (days)	635
Getting electricity (rank)	85	Protecting investors (rank)	80	Cost (% of claim)	34.0
Procedures (number)	4	Extent of disclosure index (0–10)	7		
Time (days)	131	Extent of director liability index (0–10)	6	Resolving insolvency (rank)	103
Cost (% of income per capita)	505.6	Ease of shareholder suits index (0–10)	3	Time (years)	2.0
		Strength of investor protection index (0–10)	5.3	Cost (% of estate)	20
				Recovery rate (cents on the dollar)	29.0
		× Paying taxes (rank)	161		
		Payments (number per year)	66		
		Time (hours per year)	279		
		Total tax rate (% of profit)	36.8		

> 76 25.7

27.1

SEYCHELLES		Sub-Saharan Africa		GNI per capita (US\$)	11,640
Ease of doing business (rank)	80	Upper middle income		Population (m)	0.1
Starting a business (rank)	118	Registering property (rank)	69	Trading across borders (rank)	29
Procedures (number)	10	Procedures (number)	4	Documents to export (number)	5
Time (days)	39	Time (days)	33	Time to export (days)	16
Cost (% of income per capita)	11.1	Cost (% of property value)	7.0	Cost to export (US\$ per container)	705
Minimum capital (% of income per capita)	0.0			Documents to import (number)	5
		Getting credit (rank)	170	Time to import (days)	17
Dealing with construction permits (rank)	68	Strength of legal rights index (0–10)	4	Cost to import (US\$ per container)	675
Procedures (number)	17	Depth of credit information index (0–6)	0		
Time (days)	125	Public registry coverage (% of adults)	0.0	Enforcing contracts (rank)	82
Cost (% of income per capita)	22.9	Private bureau coverage (% of adults)	0.0	Procedures (number)	37
				Time (days)	915
Getting electricity (rank)	147	Protecting investors (rank)	68	Cost (% of claim)	15.4
Procedures (number)	6	Extent of disclosure index (0–10)	4		
Time (days)	137	Extent of director liability index (0–10)	8	Resolving insolvency (rank)	65
Cost (% of income per capita)	489.3	Ease of shareholder suits index (0–10)	5	Time (years)	2.0
		Strength of investor protection index (0–10)	5.7	Cost (% of estate)	11
				Recovery rate (cents on the dollar)	38.9
		✗ Paying taxes (rank)	19		
		Payments (number per year)	27		

Time (hours per year) Total tax rate (% of profit)

SIERRA LEONE		Sub-Saharan Africa		GNI per capita (US\$)	580
Ease of doing business (rank)	142	Low income		Population (m)	6.0
Starting a business (rank)	75	Registering property (rank)	170	Trading across borders (rank)	140
Procedures (number)	6	Procedures (number)	7	Documents to export (number)	7
Time (days)	12	Time (days)	67	Time to export (days)	25
Cost (% of income per capita)	44.1	Cost (% of property value)	10.9	Cost to export (US\$ per container)	1,185
Minimum capital (% of income per capita)	0.0			Documents to import (number)	9
		Getting credit (rank)	86	Time to import (days)	30
Dealing with construction permits (rank)	176	Strength of legal rights index (0–10)	7	Cost to import (US\$ per container)	1,575
Procedures (number)	19	Depth of credit information index (0–6)	2		
Time (days)	258	Public registry coverage (% of adults)	0.9	Enforcing contracts (rank)	149
Cost (% of income per capita)	182.4	Private bureau coverage (% of adults)	0.0	Procedures (number)	39
				Time (days)	515
Getting electricity (rank)	179	Protecting investors (rank)	22	Cost (% of claim)	149.5
Procedures (number)	8	Extent of disclosure index (0–10)	6		
Time (days)	113	Extent of director liability index (0–10)	8	Resolving insolvency (rank)	158
Cost (% of income per capita)	4,958.1	Ease of shareholder suits index (0–10)	6	Time (years)	2.3
		Strength of investor protection index (0–10)	6.7	Cost (% of estate)	42
		5		Recovery rate (cents on the dollar)	10.5
		Paying taxes (rank)	128	· · · ·	
		Payments (number per year)	33		
		Time (hours per year)	353		
		Total tax rate (% of profit)	32.4		

SINGAPORE		East Asia & Pacific		GNI per capita (US\$)	47,210
Ease of doing business (rank)	1	High income		Population (m)	5.3
Starting a business (rank)	3	✓ Registering property (rank)	28	Trading across borders (rank)	1
Procedures (number)	3	Procedures (number)	5	Documents to export (number)	3
Time (days)	2.5	Time (days)	5.5	Time to export (days)	6
Cost (% of income per capita)	0.6	Cost (% of property value)	2.9	Cost to export (US\$ per container)	460
Minimum capital (% of income per capita)	0.0			Documents to import (number)	3
		✓ Getting credit (rank)	3	Time to import (days)	4
Dealing with construction permits (rank)	3	Strength of legal rights index (0–10)	10	Cost to import (US\$ per container)	440
Procedures (number)	11	Depth of credit information index (0–6)	5		
Time (days)	26	Public registry coverage (% of adults)	0.0	Enforcing contracts (rank)	12
Cost (% of income per capita)	15.7	Private bureau coverage (% of adults)	60.3	Procedures (number)	21
				Time (days)	150
Getting electricity (rank)	6	Protecting investors (rank)	2	Cost (% of claim)	25.8
Procedures (number)	4	Extent of disclosure index (0–10)	10		
Time (days)	36	Extent of director liability index (0-10)	9	Resolving insolvency (rank)	4
Cost (% of income per capita)	27.5	Ease of shareholder suits index (0–10)	9	Time (years)	0.8
		Strength of investor protection index (0–10)	9.3	Cost (% of estate)	3
				Recovery rate (cents on the dollar)	89.4
		Paying taxes (rank)	5		
		Payments (number per year)	5		
		Time (hours per year)	82		

Total tax rate (% of profit)

Note: Most indicator sets refer to a case scenario in an economy's largest business city. For more details, see the data notes.

 $\pmb{\varkappa}$ Reform making it more difficult to do business \checkmark Reform making it easier to do business

20

207 47.2

SLOVAK REPUBLIC		OECD high income		GNI per capita (US\$)	17,170
Ease of doing business (rank)	49	High income		Population (m)	5.4
Starting a business (rank)	108	Registering property (rank)	11	Trading across borders (rank)	108
Procedures (number)	7	Procedures (number)	3	Documents to export (number)	7
Time (days)	18.5	Time (days)	16.5	Time to export (days)	17
Cost (% of income per capita)	1.5	Cost (% of property value)	0.0	Cost to export (US\$ per container)	1,500
Minimum capital (% of income per capita)	19.3			Documents to import (number)	6
		Getting credit (rank)	42	Time to import (days)	16
Dealing with construction permits (rank)	53	Strength of legal rights index (0–10)	8	Cost to import (US\$ per container)	1,480
Procedures (number)	11	Depth of credit information index (0–6)	4		
Time (days)	286	Public registry coverage (% of adults)	2.7	Enforcing contracts (rank)	65
Cost (% of income per capita)	6.6	Private bureau coverage (% of adults)	61.6	Procedures (number)	32
				Time (days)	545
Getting electricity (rank)	65	Protecting investors (rank)	115	Cost (% of claim)	30.0
Procedures (number)	5	Extent of disclosure index (0–10)	3		
Time (days)	158	Extent of director liability index (0–10)	4	Resolving insolvency (rank)	38
Cost (% of income per capita)	10.5	Ease of shareholder suits index (0–10)	7	Time (years)	4.0
		Strength of investor protection index (0–10)	4.7	Cost (% of estate)	18
				Recovery rate (cents on the dollar)	54.1
		⊁ Paying taxes (rank)	102	-	

Payments (number per year)

Time (hours per year) Total tax rate (% of profit)

SLOVENIA		OECD high income		GNI per capita (US\$)	22,710
Ease of doing business (rank)	33	High income		Population (m)	2.1
Starting a business (rank)	38	Registering property (rank)	83	Trading across borders (rank)	48
Procedures (number)	2	Procedures (number)	5	Documents to export (number)	5
Time (days)	6	Time (days)	109.5	Time to export (days)	16
Cost (% of income per capita)	0.0	Cost (% of property value)	2.0	Cost to export (US\$ per container)	745
Minimum capital (% of income per capita)	44.1			Documents to import (number)	7
		Getting credit (rank)	109	Time to import (days)	14
Dealing with construction permits (rank)	59	Strength of legal rights index (0–10)	4	Cost to import (US\$ per container)	830
Procedures (number)	10	Depth of credit information index (0–6)	4		
Time (days)	182	Public registry coverage (% of adults)	3.3	Enforcing contracts (rank)	52
Cost (% of income per capita)	66.2	Private bureau coverage (% of adults)	100.0	Procedures (number)	32
				Time (days)	1,270
Getting electricity (rank)	32	Protecting investors (rank)	14	Cost (% of claim)	12.7
Procedures (number)	5	Extent of disclosure index (0–10)	5		
Time (days)	38	Extent of director liability index (0-10)	9	Resolving insolvency (rank)	41
Cost (% of income per capita)	120.3	Ease of shareholder suits index (0–10)	8	Time (years)	2.0
		Strength of investor protection index (0–10)	7.3	Cost (% of estate)	4
		5		Recovery rate (cents on the dollar)	50.1
		Paying taxes (rank)	54	-	
		Payments (number per year)	11		
		Time (hours per year)	260		
		Total tax rate (% of profit)	32.5		

SOLOMON ISLANDS		East Asia & Pacific		GNI per capita (US\$)	1,130
Ease of doing business (rank)	97	Lower middle income		Population (m)	0.5
Starting a business (rank)	82	Registering property (rank)	172	Trading across borders (rank)	78
Procedures (number)	7	Procedures (number)	10	Documents to export (number)	7
Time (days)	9	Time (days)	86.5	Time to export (days)	22
Cost (% of income per capita)	47.5	Cost (% of property value)	4.8	Cost to export (US\$ per container)	840
Minimum capital (% of income per capita)	0.0			Documents to import (number)	5
		Getting credit (rank)	86	Time to import (days)	20
Dealing with construction permits (rank)	81	Strength of legal rights index (0–10)	9	Cost to import (US\$ per container)	785
Procedures (number)	15	Depth of credit information index (0–6)	0		
Time (days)	92	Public registry coverage (% of adults)	0.0	Enforcing contracts (rank)	109
Cost (% of income per capita)	246.0	Private bureau coverage (% of adults)	0.0	Procedures (number)	37
				Time (days)	455
Getting electricity (rank)	130	Protecting investors (rank)	52	Cost (% of claim)	78.9
Procedures (number)	4	Extent of disclosure index (0–10)	3		
Time (days)	160	Extent of director liability index (0–10)	7	Resolving insolvency (rank)	127
Cost (% of income per capita)	2,113.7	Ease of shareholder suits index (0–10)	8	Time (years)	1.0
		Strength of investor protection index (0–10)	6.0	Cost (% of estate)	38
				Recovery rate (cents on the dollar)	24.3
		Paying taxes (rank)	30		
		Payments (number per year)	34		
		Time (hours per year)	80		
		Total tax rate (% of profit)	24.9		

28.7

SOUTH AFRICA		Sub-Saharan Africa		GNI per capita (US\$)	7,610
Ease of doing business (rank)	41	Upper middle income		Population (m)	51.2
Starting a business (rank)	64	Registering property (rank)	99	Trading across borders (rank)	106
Procedures (number)	5	Procedures (number)	7	Documents to export (number)	5
Time (days)	19	Time (days)	23	Time to export (days)	16
Cost (% of income per capita)	0.3	Cost (% of property value)	6.1	Cost to export (US\$ per container)	1,705
Minimum capital (% of income per capita)	0.0			Documents to import (number)	6
		Getting credit (rank)	28	Time to import (days)	21
Dealing with construction permits (rank)	26	Strength of legal rights index (0–10)	7	Cost to import (US\$ per container)	1,980
Procedures (number)	16	Depth of credit information index (0–6)	6		
Time (days)	78	Public registry coverage (% of adults)	0.0	Enforcing contracts (rank)	80
Cost (% of income per capita)	9.9	Private bureau coverage (% of adults)	55.6	Procedures (number)	29
				Time (days)	600
Getting electricity (rank)	150	Protecting investors (rank)	10	Cost (% of claim)	33.2
Procedures (number)	5	Extent of disclosure index (0–10)	8		
Time (days)	226	Extent of director liability index (0-10)	8	Resolving insolvency (rank)	82
Cost (% of income per capita)	1,432.1	Ease of shareholder suits index (0–10)	8	Time (years)	2.0
		Strength of investor protection index (0–10)	8.0	Cost (% of estate)	18
				Recovery rate (cents on the dollar)	35.5
		Paying taxes (rank)	24		
		Payments (number per year)	7		
		Time (hours per year)	200		
		Total tax rate (% of profit)	30.1		

SOUTH SUDAN		Sub-Saharan Africa		GNI per capita (US\$)	650
Ease of doing business (rank)	186	Low income		Population (m)	10.8
Starting a business (rank)	140	Registering property (rank)	183	Trading across borders (rank)	187
Procedures (number)	13	Procedures (number)	9	Documents to export (number)	10
Time (days)	17	Time (days)	50	Time to export (days)	55
Cost (% of income per capita)	372.1	Cost (% of property value)	16.2	Cost to export (US\$ per container)	5,335
Minimum capital (% of income per capita)	0			Documents to import (number)	12
		Getting credit (rank)	180	Time to import (days)	130
Dealing with construction permits (rank)	171	Strength of legal rights index (0–10)	3	Cost to import (US\$ per container)	9,285
Procedures (number)	24	Depth of credit information index (0–6)	0		
Time (days)	124	Public registry coverage (% of adults)	0.0	Enforcing contracts (rank)	87
Cost (% of income per capita)	1,427.4	Private bureau coverage (% of adults)	0.0	Procedures (number)	48
				Time (days)	228
Getting electricity (rank)	184	Protecting investors (rank)	182	Cost (% of claim)	30.0
Procedures (number)	6	Extent of disclosure index (0–10)	2		
Time (days)	468	Extent of director liability index (0–10)	1	Resolving insolvency (rank)	189
Cost (% of income per capita)	4,976.7	Ease of shareholder suits index (0–10)	4	Time (years)	NO PRACTICE
		Strength of investor protection index (0–10)	2.3	Cost (% of estate)	NO PRACTICE
				Recovery rate (cents on the dollar)	0.0
		x Paying taxes (rank)	92		
		Payments (number per year)	36		
		Time (hours per year)	218		

SPAIN		OECD high income		GNI per capita (US\$)	30,110
Ease of doing business (rank)	52	High income		Population (m)	46.2
✓ Starting a business (rank)	142	Registering property (rank)	60	Trading across borders (rank)	32
Procedures (number)	10	Procedures (number)	5	Documents to export (number)	4
Time (days)	23	Time (days)	12.5	Time to export (days)	10
Cost (% of income per capita)	4.7	Cost (% of property value)	7.1	Cost to export (US\$ per container)	1,310
Minimum capital (% of income per capita)	13.4			Documents to import (number)	4
		Getting credit (rank)	55	Time to import (days)	9
Dealing with construction permits (rank)	98	Strength of legal rights index (0–10)	6	Cost to import (US\$ per container)	1,350
Procedures (number)	9	Depth of credit information index (0–6)	5		
Time (days)	230	Public registry coverage (% of adults)	51.9	Enforcing contracts (rank)	59
Cost (% of income per capita)	172.9	Private bureau coverage (% of adults)	15.6	Procedures (number)	40
				Time (days)	510
Getting electricity (rank)	62	Protecting investors (rank)	98	Cost (% of claim)	18.5
Procedures (number)	5	Extent of disclosure index (0–10)	5		
Time (days)	85	Extent of director liability index (0–10)	6	Resolving insolvency (rank)	22
Cost (% of income per capita)	234.4	Ease of shareholder suits index (0–10)	4	Time (years)	1.5
		Strength of investor protection index (0–10)	5.0	Cost (% of estate)	11
				Recovery rate (cents on the dollar)	72.3
		Paying taxes (rank)	67		
		Payments (number per year)	8		
		Time (hours per year)	167		
		Total tax rate (% of profit)	58.6		

SRI LANKA		South Asia		GNI per capita (US\$)	2,920
Ease of doing business (rank)	85	Lower middle income		Population (m)	20.3
Starting a business (rank)	54	Registering property (rank)	145	 Trading across borders (rank) 	51
Procedures (number)	6	Procedures (number)	8	Documents to export (number)	5
Time (days)	8	Time (days)	52	Time to export (days)	20
Cost (% of income per capita)	20.5	Cost (% of property value)	5.1	Cost to export (US\$ per container)	595
Minimum capital (% of income per capita)	0.0			Documents to import (number)	7
		Getting credit (rank)	73	Time to import (days)	17
✓ Dealing with construction permits (rank)	108	Strength of legal rights index (0–10)	5	Cost to import (US\$ per container)	775
Procedures (number)	17	Depth of credit information index (0–6)	5		
Time (days)	186	Public registry coverage (% of adults)	0.0	Enforcing contracts (rank)	135
Cost (% of income per capita)	18.4	Private bureau coverage (% of adults)	39.0	Procedures (number)	40
				Time (days)	1,318
✓ Getting electricity (rank)	91	Protecting investors (rank)	52	Cost (% of claim)	22.8
Procedures (number)	4	Extent of disclosure index (0–10)	6		
Time (days)	110	Extent of director liability index (0–10)	5	Resolving insolvency (rank)	59
Cost (% of income per capita)	1,076.6	Ease of shareholder suits index (0–10)	7	Time (years)	1.7
		Strength of investor protection index (0–10)	6.0	Cost (% of estate)	10
				Recovery rate (cents on the dollar)	41.9
		✓ Paying taxes (rank)	171	-	
		Payments (number per year)	58		
		Time (hours per year)	210		
		Total tax rate (% of profit)	55.1		

ST. KITTS AND NEVIS		Latin America & Caribbean		GNI per capita (US\$)	13,330
Ease of doing business (rank)	101	High income		Population (m)	0.1
Starting a business (rank)	73	Registering property (rank)	169	Trading across borders (rank)	66
Procedures (number)	7	Procedures (number)	6	Documents to export (number)	4
Time (days)	18.5	Time (days)	82	Time to export (days)	13
Cost (% of income per capita)	8.7	Cost (% of property value)	13.3	Cost to export (US\$ per container)	805
Minimum capital (% of income per capita)	0.0			Documents to import (number)	7
		Getting credit (rank)	130	Time to import (days)	12
Dealing with construction permits (rank)	15	Strength of legal rights index (0–10)	7	Cost to import (US\$ per container)	2,615
Procedures (number)	11	Depth of credit information index (0–6)	0		
Time (days)	139	Public registry coverage (% of adults)	0.0	Enforcing contracts (rank)	112
Cost (% of income per capita)	5.2	Private bureau coverage (% of adults)	0.0	Procedures (number)	46
				Time (days)	578
Getting electricity (rank)	19	Protecting investors (rank)	34	Cost (% of claim)	20.5
Procedures (number)	4	Extent of disclosure index (0–10)	4		
Time (days)	18	Extent of director liability index (0–10)	8	Resolving insolvency (rank)	189
Cost (% of income per capita)	290.6	Ease of shareholder suits index (0–10)	7	Time (years)	NO PRACTICE
		Strength of investor protection index (0–10)	6.3	Cost (% of estate)	NO PRACTICE
				Recovery rate (cents on the dollar)	0.0
		Paying taxes (rank)	145		
		Payments (number per year)	36		
		Time (hours per year)	203		
		Total tax rate (% of profit)	51.9		

ST. LUCIA		Latin America & Caribbean		GNI per capita (US\$)	6,530
Ease of doing business (rank)	64	Upper middle income		Population (m)	0.2
Starting a business (rank)	57	Registering property (rank)	129	x Trading across borders (rank)	104
Procedures (number)	5	Procedures (number)	9	Documents to export (number)	7
Time (days)	15	Time (days)	17	Time to export (days)	14
Cost (% of income per capita)	18.6	Cost (% of property value)	7.5	Cost to export (US\$ per container)	935
Minimum capital (% of income per capita)	0.0			Documents to import (number)	8
		Getting credit (rank)	130	Time to import (days)	13
Dealing with construction permits (rank)	11	Strength of legal rights index (0–10)	7	Cost to import (US\$ per container)	2,260
Procedures (number)	7	Depth of credit information index (0–6)	0		
Time (days)	110	Public registry coverage (% of adults)	0.0	Enforcing contracts (rank)	170
Cost (% of income per capita)	37.7	Private bureau coverage (% of adults)	0.0	Procedures (number)	46
				Time (days)	635
Getting electricity (rank)	31	Protecting investors (rank)	34	Cost (% of claim)	37.3
Procedures (number)	5	Extent of disclosure index (0–10)	4		
Time (days)	26	Extent of director liability index (0–10)	8	Resolving insolvency (rank)	56
Cost (% of income per capita)	211.9	Ease of shareholder suits index (0–10)	7	Time (years)	2.0
		Strength of investor protection index (0–10)	6.3	Cost (% of estate)	9
				Recovery rate (cents on the dollar)	42.5
		Paying taxes (rank)	45		
		Payments (number per year)	32		
		Time (hours per year)	97		
		Total tax rate (% of profit)	34.6		

\checkmark Reform making it easier to do business	$oldsymbol{\kappa}$ Reform making it more difficult to do business
---	--

ST. VINCENT AND THE GRENADINES		Latin America & Caribbean		GNI per capita (US\$)	6,380
Ease of doing business (rank)	82	Upper middle income		Population (m)	0.1
Starting a business (rank)	68	Registering property (rank)	153	Trading across borders (rank)	38
Procedures (number)	7	Procedures (number)	7	Documents to export (number)	5
Time (days)	10	Time (days)	38	Time to export (days)	12
Cost (% of income per capita)	17.2	Cost (% of property value)	11.8	Cost to export (US\$ per container)	585
Minimum capital (% of income per capita)	0.0			Documents to import (number)	6
		Getting credit (rank)	130	Time to import (days)	13
Dealing with construction permits (rank)	6	Strength of legal rights index (0–10)	7	Cost to import (US\$ per container)	1,425
Procedures (number)	8	Depth of credit information index (0–6)	0		
Time (days)	112	Public registry coverage (% of adults)	0.0	Enforcing contracts (rank)	90
Cost (% of income per capita)	9.4	Private bureau coverage (% of adults)	0.0	Procedures (number)	44
				Time (days)	394
Getting electricity (rank)	25	Protecting investors (rank)	34	Cost (% of claim)	30.3
Procedures (number)	3	Extent of disclosure index (0–10)	4		
Time (days)	52	Extent of director liability index (0–10)	8	Resolving insolvency (rank)	189
Cost (% of income per capita)	241.0	Ease of shareholder suits index (0–10)	7	Time (years)	NO PRACTICE
		Strength of investor protection index (0–10)	6.3	Cost (% of estate)	NO PRACTICE
				Recovery rate (cents on the dollar)	0.0
		Paying taxes (rank)	72		
		Payments (number per year)	36		
		Time (hours per year)	108		
		Total tax rate (% of profit)	38.7		

SUDAN		Sub-Saharan Africa		GNI per capita (US\$)	1,450
Ease of doing business (rank)	149	Lower middle income		Population (m)	37.2
Starting a business (rank)	131	Registering property (rank)	41	Trading across borders (rank)	155
Procedures (number)	10	Procedures (number)	6	Documents to export (number)	7
Time (days)	36	Time (days)	9	Time to export (days)	32
Cost (% of income per capita)	20.7	Cost (% of property value)	2.8	Cost to export (US\$ per container)	2,050
Minimum capital (% of income per capita)	0.0			Documents to import (number)	7
		Getting credit (rank)	170	Time to import (days)	46
Dealing with construction permits (rank)	167	Strength of legal rights index (0–10)	4	Cost to import (US\$ per container)	2,900
Procedures (number)	16	Depth of credit information index (0–6)	0		
Time (days)	270	Public registry coverage (% of adults)	0.0	Enforcing contracts (rank)	154
Cost (% of income per capita)	248.8	Private bureau coverage (% of adults)	0.0	Procedures (number)	53
				Time (days)	810
Getting electricity (rank)	113	Protecting investors (rank)	157	Cost (% of claim)	19.8
Procedures (number)	5	Extent of disclosure index (0–10)	0		
Time (days)	70	Extent of director liability index (0-10)	6	Resolving insolvency (rank)	89
Cost (% of income per capita)	3,435.1	Ease of shareholder suits index (0–10)	4	Time (years)	2.0
		Strength of investor protection index (0–10)	3.3	Cost (% of estate)	20
				Recovery rate (cents on the dollar)	33.2
		Paying taxes (rank)	108		
		Payments (number per year)	42		
		Time (hours per year)	180		
		Total tax rate (% of profit)	36.1		

SURINAME		Latin America & Caribbean		GNI per capita (US\$)	8,480
Ease of doing business (rank)	161	Upper middle income		Population (m)	0.5
Starting a business (rank)	181	Registering property (rank)	173	Trading across borders (rank)	105
Procedures (number)	13	Procedures (number)	6	Documents to export (number)	8
Time (days)	208	Time (days)	107	Time to export (days)	22
Cost (% of income per capita) 1	07.7	Cost (% of property value)	13.7	Cost to export (US\$ per container)	1,000
Minimum capital (% of income per capita)	0.4			Documents to import (number)	6
		Getting credit (rank)	170	Time to import (days)	19
Dealing with construction permits (rank)	49	Strength of legal rights index (0–10)	4	Cost to import (US\$ per container)	1,165
Procedures (number)	11	Depth of credit information index (0–6)	0		
Time (days)	239	Public registry coverage (% of adults)	0.0	Enforcing contracts (rank)	184
Cost (% of income per capita)	10.7	Private bureau coverage (% of adults)	0.0	Procedures (number)	44
				Time (days)	1,715
Getting electricity (rank)	40	Protecting investors (rank)	186	Cost (% of claim)	37.1
Procedures (number)	4	Extent of disclosure index (0–10)	1		
Time (days)	58	Extent of director liability index (0–10)	0	Resolving insolvency (rank)	160
Cost (% of income per capita) 5	30.9	Ease of shareholder suits index (0–10)	5	Time (years)	5.0
		Strength of investor protection index (0–10)	2.0	Cost (% of estate)	30
				Recovery rate (cents on the dollar)	8.6
		Paying taxes (rank)	50		
		Payments (number per year)	29		
		Time (hours per year)	199		
		Total tax rate (% of profit)	27.9		

Note: Most indicator sets refer to a case scenario in an economy's largest business city. For more details, see the data notes.

36.5

SWAZILAND		Sub-Saharan Africa		GNI per capita (US\$)	2,860
Ease of doing business (rank)	123	Lower middle income		Population (m)	1.2
Starting a business (rank)	172	Registering property (rank)	130	 Trading across borders (rank) 	127
Procedures (number)	12	Procedures (number)	9	Documents to export (number)	7
Time (days)	38	Time (days)	21	Time to export (days)	17
Cost (% of income per capita)	27.7	Cost (% of property value)	7.1	Cost to export (US\$ per container)	1,880
Minimum capital (% of income per capita)	0.4			Documents to import (number)	6
		Getting credit (rank)	55	Time to import (days)	23
Dealing with construction permits (rank)	51	Strength of legal rights index (0–10)	6	Cost to import (US\$ per container)	2,145
Procedures (number)	13	Depth of credit information index (0–6)	5		
Time (days)	95	Public registry coverage (% of adults)	0.0	Enforcing contracts (rank)	176
Cost (% of income per capita)	109.1	Private bureau coverage (% of adults)	41.6	Procedures (number)	40
				Time (days)	956
Getting electricity (rank)	163	Protecting investors (rank)	128	Cost (% of claim)	56.1
Procedures (number)	6	Extent of disclosure index (0–10)	2		
Time (days)	137	Extent of director liability index (0–10)	5	Resolving insolvency (rank)	68
Cost (% of income per capita)	1,232.7	Ease of shareholder suits index (0–10)	6	Time (years)	2.0
		Strength of investor protection index (0–10)	4.3	Cost (% of estate)	15
				Recovery rate (cents on the dollar)	38.5
		Paying taxes (rank)	59		
		Payments (number per year)	33		
		Time (hours per year)	110		

SWEDEN		OECD high income		GNI per capita (US\$)	56,210
Ease of doing business (rank)	14	High income		Population (m)	9.5
Starting a business (rank)	61	Registering property (rank)	38	Trading across borders (rank)	6
Procedures (number)	3	Procedures (number)	1	Documents to export (number)	3
Time (days)	16	Time (days)	28	Time to export (days)	9
Cost (% of income per capita)	0.5	Cost (% of property value)	4.3	Cost to export (US\$ per container)	725
Minimum capital (% of income per capita)	13.1			Documents to import (number)	3
		Getting credit (rank)	42	Time to import (days)	6
Dealing with construction permits (rank)	24	Strength of legal rights index (0–10)	8	Cost to import (US\$ per container)	735
Procedures (number)	7	Depth of credit information index (0–6)	4		
Time (days)	116	Public registry coverage (% of adults)	0.0	Enforcing contracts (rank)	25
Cost (% of income per capita)	76.3	Private bureau coverage (% of adults)	100.0	Procedures (number)	30
		5		Time (days)	314
Getting electricity (rank)	9	Protecting investors (rank)	34	Cost (% of claim)	31.2
Procedures (number)	3	Extent of disclosure index (0–10)	8		
Time (days)	52	Extent of director liability index (0–10)	4	Resolving insolvency (rank)	20
Cost (% of income per capita)	36.6	Ease of shareholder suits index (0–10)	7	Time (years)	2.0
		Strength of investor protection index (0–10)	6.3	Cost (% of estate)	9
		5		Recovery rate (cents on the dollar)	75.5
		✓ Paying taxes (rank)	41	, , , , , , , , , , , , , , , , , , ,	
		Payments (number per year)	4		
		Time (hours per year)	122		
		Total tax rate (% of profit)	52.0		

SWITZERLAND		OECD high income		GNI per capita (US\$)	82,730
Ease of doing business (rank)	29	High income		Population (m)	8.0
Starting a business (rank)	104	Registering property (rank)	16	Trading across borders (rank)	35
Procedures (number)	6	Procedures (number)	4	Documents to export (number)	3
Time (days)	18	Time (days)	16	Time to export (days)	8
Cost (% of income per capita)	2.0	Cost (% of property value)	0.3	Cost to export (US\$ per container)	1,635
Minimum capital (% of income per capita)	25.6			Documents to import (number)	4
		Getting credit (rank)	28	Time to import (days)	8
Dealing with construction permits (rank)	58	Strength of legal rights index (0–10)	8	Cost to import (US\$ per container)	1,440
Procedures (number)	13	Depth of credit information index (0–6)	5		
Time (days)	154	Public registry coverage (% of adults)	0.0	Enforcing contracts (rank)	20
Cost (% of income per capita)	38.1	Private bureau coverage (% of adults)	26.5	Procedures (number)	32
				Time (days)	390
Getting electricity (rank)	8	Protecting investors (rank)	170	Cost (% of claim)	24.0
Procedures (number)	3	Extent of disclosure index (0–10)	0		
Time (days)	39	Extent of director liability index (0–10)	5	Resolving insolvency (rank)	47
Cost (% of income per capita)	59.5	Ease of shareholder suits index (0–10)	4	Time (years)	3.0
		Strength of investor protection index (0-10)	3.0	Cost (% of estate)	4
				Recovery rate (cents on the dollar)	47.6
		Paying taxes (rank)	16		
		Payments (number per year)	19		
		Time (hours per year)	63		
		Total tax rate (% of profit)	29.1		

\checkmark Reform making it easier to do business	$m{x}$ Reform making it more difficult to do business
---	---

86.0

SYRIAN ARAB REPUBLIC		Middle East & North Africa		GNI per capita (US\$)	2,803
Ease of doing business (rank)	165	Lower middle income		Population (m)	22.4
Starting a business (rank)	135	Registering property (rank)	82	Trading across borders (rank)	147
Procedures (number)	7	Procedures (number)	4	Documents to export (number)	8
Time (days)	13	Time (days)	19	Time to export (days)	20
Cost (% of income per capita)	12.5	Cost (% of property value)	27.8	Cost to export (US\$ per container)	1,740
Minimum capital (% of income per capita)	221.6			Documents to import (number)	9
		Getting credit (rank)	180	Time to import (days)	26
Dealing with construction permits (rank)	189	Strength of legal rights index (0–10)	1	Cost to import (US\$ per container)	2,075
Procedures (number)	NO PRACTICE	Depth of credit information index (0–6)	2		
Time (days)	NO PRACTICE	Public registry coverage (% of adults)	7.0	Enforcing contracts (rank)	179
Cost (% of income per capita)	NO PRACTICE	Private bureau coverage (% of adults)	0.0	Procedures (number)	55
				Time (days)	872
Getting electricity (rank)	82	Protecting investors (rank)	115	Cost (% of claim)	29.3
Procedures (number)	5	Extent of disclosure index (0–10)	7		
Time (days)	71	Extent of director liability index (0–10)	5	Resolving insolvency (rank)	120
Cost (% of income per capita)	652.8	Ease of shareholder suits index (0–10)	2	Time (years)	4.1
		Strength of investor protection index (0–10)	4.7	Cost (% of estate)	9
		2		Recovery rate (cents on the dollar)	25.7
		Paying taxes (rank)	120	* • • • •	
		Payments (number per year)	19		
		Time (hours per year)	336		
		Total tax rate (% of profit)	39.7		

TAIWAN, CHINA		East Asia & Pacific		GNI per capita (US\$)	20,910
Ease of doing business (rank)	16	High income		Population (m)	23.3
Starting a business (rank)	17	Registering property (rank)	31	Trading across borders (rank)	18
Procedures (number)	3	Procedures (number)	3	Documents to export (number)	5
Time (days)	10	Time (days)	4	Time to export (days)	10
Cost (% of income per capita)	2.3	Cost (% of property value)	6.2	Cost to export (US\$ per container)	655
Minimum capital (% of income per capita)	0.0			Documents to import (number)	6
		Getting credit (rank)	73	Time to import (days)	10
Dealing with construction permits (rank)	7	Strength of legal rights index (0–10)	5	Cost to import (US\$ per container)	720
Procedures (number)	10	Depth of credit information index (0–6)	5		
Time (days)	94	Public registry coverage (% of adults)	0.0	Enforcing contracts (rank)	84
Cost (% of income per capita)	15.9	Private bureau coverage (% of adults)	94.1	Procedures (number)	45
				Time (days)	510
Getting electricity (rank)	7	Protecting investors (rank)	34	Cost (% of claim)	17.7
Procedures (number)	4	Extent of disclosure index (0–10)	9		
Time (days)	24	Extent of director liability index (0–10)	5	Resolving insolvency (rank)	16
Cost (% of income per capita)	49.4	Ease of shareholder suits index (0–10)	5	Time (years)	1.9
		Strength of investor protection index (0–10)	6.3	Cost (% of estate)	4
				Recovery rate (cents on the dollar)	81.8
		Paying taxes (rank)	58		
		Payments (number per year)	12		
		Time (hours per year)	221		
		Total tax rate (% of profit)	35.0		

TAJIKISTAN		Europe & Central Asia		GNI per capita (US\$)	860
Ease of doing business (rank)	143	Low income		Population (m)	8.0
Starting a business (rank)	87	Registering property (rank)	78	Trading across borders (rank)	188
Procedures (number)	5	Procedures (number)	6	Documents to export (number)	12
Time (days)	33	Time (days)	37	Time to export (days)	71
Cost (% of income per capita)	25.6	Cost (% of property value)	4.1	Cost to export (US\$ per container)	8,650
Minimum capital (% of income per capita)	0.0			Documents to import (number)	12
		✓ Getting credit (rank)	159	Time to import (days)	72
Dealing with construction permits (rank)	184	Strength of legal rights index (0–10)	2	Cost to import (US\$ per container)	10,250
Procedures (number)	24	Depth of credit information index (0–6)	4		
Time (days)	228	Public registry coverage (% of adults)	0.0	Enforcing contracts (rank)	39
Cost (% of income per capita)	604.5	Private bureau coverage (% of adults)	2.1	Procedures (number)	35
				Time (days)	430
Getting electricity (rank)	186	Protecting investors (rank)	22	Cost (% of claim)	25.5
Procedures (number)	9	Extent of disclosure index (0–10)	8		
Time (days)	185	Extent of director liability index (0–10)	6	Resolving insolvency (rank)	81
Cost (% of income per capita)	1,077.4	Ease of shareholder suits index (0–10)	6	Time (years)	1.7
		Strength of investor protection index (0–10)	6.7	Cost (% of estate)	9
				Recovery rate (cents on the dollar)	35.8
		 Paying taxes (rank) 	178		
		Payments (number per year)	69		
		Time (hours per year)	224		

Total tax rate (% of profit)

Note: Most indicator sets refer to a case scenario in an economy's largest business city. For more details, see the data notes.

✓ Reform making it easier to do business **≭** Reform making it more difficult to do business

44.9

264 29.8

			ig it easier to		ICUIT TO NO DUSITIES
TANZANIA		Sub-Saharan Africa		GNI per capita (US\$)	570
Ease of doing business (rank)	145	Low income		Population (m)	47.8
Starting a business (rank)	119	Registering property (rank)	146	Trading across borders (rank)	139
Procedures (number)	9	Procedures (number)	8	Documents to export (number)	7
Time (days)	26	Time (days)	68	Time to export (days)	18
Cost (% of income per capita)	27.7	Cost (% of property value)	4.5	Cost to export (US\$ per container)	1,090
Minimum capital (% of income per capita)	0.0			Documents to import (number)	11
		 Getting credit (rank) 	130	Time to import (days)	31
Dealing with construction permits (rank)	177	Strength of legal rights index (0–10)	7	Cost to import (US\$ per container)	1,615
Procedures (number)	19	Depth of credit information index (0–6)	0		
Time (days)	206	Public registry coverage (% of adults)	0.0	Enforcing contracts (rank)	42
Cost (% of income per capita)	490.9	Private bureau coverage (% of adults)	0.0	Procedures (number)	38
				Time (days)	515
Getting electricity (rank)	102	Protecting investors (rank)	98	Cost (% of claim)	14.3
Procedures (number)	4	Extent of disclosure index (0–10)	3		
Time (days)	109	Extent of director liability index (0-10)	4	Resolving insolvency (rank)	134
Cost (% of income per capita)	1,690.6	Ease of shareholder suits index (0–10)	8	Time (years)	3.0
		Strength of investor protection index (0–10)	5.0	Cost (% of estate)	22
				Recovery rate (cents on the dollar)	21.4
		Paying taxes (rank)	141	-	
		Payments (number per year)	48		
		Time (hours per year)	176		

THAILAND		East Asia & Pacific		GNI per capita (US\$)	5,210
Ease of doing business (rank)	18	Upper middle income		Population (m)	66.8
Starting a business (rank)	91	Registering property (rank)	29	Trading across borders (rank)	24
Procedures (number)	4	Procedures (number)	2	Documents to export (number)	5
Time (days)	27.5	Time (days)	2	Time to export (days)	14
Cost (% of income per capita)	6.7	Cost (% of property value)	6.3	Cost to export (US\$ per container)	595
Minimum capital (% of income per capita)	0.0			Documents to import (number)	5
		Getting credit (rank)	73	Time to import (days)	13
Dealing with construction permits (rank)	14	Strength of legal rights index (0–10)	5	Cost to import (US\$ per container)	760
Procedures (number)	8	Depth of credit information index (0–6)	5		
Time (days)	157	Public registry coverage (% of adults)	0.0	Enforcing contracts (rank)	22
Cost (% of income per capita)	8.3	Private bureau coverage (% of adults)	49.2	Procedures (number)	36
				Time (days)	440
Getting electricity (rank)	12	Protecting investors (rank)	12	Cost (% of claim)	15.0
Procedures (number)	4	Extent of disclosure index (0–10)	10		
Time (days)	35	Extent of director liability index (0-10)	7	Resolving insolvency (rank)	58
Cost (% of income per capita)	67.3	Ease of shareholder suits index (0–10)	6	Time (years)	2.7
		Strength of investor protection index (0–10)	7.7	Cost (% of estate)	36
				Recovery rate (cents on the dollar)	42.2
		Paying taxes (rank)	70		
		Payments (number per year)	22		

Total tax rate (% of profit)

Time (hours per year) Total tax rate (% of profit)

TIMOR-LESTE		East Asia & Pacific		GNI per capita (US\$)	3,670
Ease of doing business (rank)	172	Lower middle income		Population (m)	1.2
Starting a business (rank)	154	Registering property (rank)	189	Trading across borders (rank)	92
Procedures (number)	8	Procedures (number)	NO PRACTICE	Documents to export (number)	6
Time (days)	94	Time (days)	NO PRACTICE	Time to export (days)	28
Cost (% of income per capita)	3.1	Cost (% of property value)	NO PRACTICE	Cost to export (US\$ per container)	750
Minimum capital (% of income per capita)	136.2			Documents to import (number)	7
		Getting credit (rank)	165	Time to import (days)	26
Dealing with construction permits (rank)	128	Strength of legal rights index (0–10)	2	Cost to import (US\$ per container)	755
Procedures (number)	19	Depth of credit information index (0–6)	3		
Time (days)	238	Public registry coverage (% of adults)	5.4	Enforcing contracts (rank)	189
Cost (% of income per capita)	15.0	Private bureau coverage (% of adults)	0.0	Procedures (number)	51
				Time (days)	1,285
Getting electricity (rank)	44	Protecting investors (rank)	115	Cost (% of claim)	163.2
Procedures (number)	3	Extent of disclosure index (0–10)	5		
Time (days)	63	Extent of director liability index (0-10)	4	Resolving insolvency (rank)	189
Cost (% of income per capita)	638.0	Ease of shareholder suits index (0–10)	5	Time (years)	NO PRACTICE
		Strength of investor protection index (0-10)	4.7	Cost (% of estate)	NO PRACTICE
				Recovery rate (cents on the dollar)	0.0
		Paying taxes (rank)	55		
		Payments (number per year)	18		
		Time (hours per year)	276		
		Total tax rate (% of profit)	11.0		

\checkmark Reform making it easier to do business	$oldsymbol{\kappa}$ Reform making it more difficult to do business
---	--

TOGO		Sub-Saharan Africa		GNI per capita (US\$)	500
Ease of doing business (rank)	157	Low income		Population (m)	6.6
✓ Starting a business (rank)	157	Registering property (rank)	159	 Trading across borders (rank) 	110
Procedures (number)	7	Procedures (number)	5	Documents to export (number)	6
. ,	, 19		295	• • •	24
Time (days)		Time (days)		Time to export (days)	
Cost (% of income per capita)	121.4	Cost (% of property value)	11.4	Cost to export (US\$ per container)	1,015
Minimum capital (% of income per capita)	388.5			Documents to import (number)	7
		Getting credit (rank)	130	Time to import (days)	29
Dealing with construction permits (rank)	114	Strength of legal rights index (0–10)	6	Cost to import (US\$ per container)	1,190
Procedures (number)	12	Depth of credit information index (0–6)	1		
Time (days)	155	Public registry coverage (% of adults)	3.1	 Enforcing contracts (rank) 	153
Cost (% of income per capita)	458.5	Private bureau coverage (% of adults)	0.0	Procedures (number)	40
· · · · · ·		5,		Time (days)	588
Getting electricity (rank)	96	Protecting investors (rank)	147	Cost (% of claim)	47.5
Procedures (number)	4	Extent of disclosure index (0–10)	6		
Time (days)	74	Extent of director liability index (0–10)	1	Resolving insolvency (rank)	111
Cost (% of income per capita)	5,800.4	Ease of shareholder suits index (0–10)	4	Time (years)	3.0
· · · · · ·		Strength of investor protection index (0–10)	3.7	Cost (% of estate)	15
		5		Recovery rate (cents on the dollar)	27.6
		× Paying taxes (rank)	172		
		Payments (number per year)	50		
		Time (hours per year)	270		
		Total tax rate (% of profit)	49.4		
			15.1		

TONGA		East Asia & Pacific		GNI per capita (US\$)	4,240
Ease of doing business (rank)	57				4,240
		Upper middle income	140	Population (m)	
Starting a business (rank)	42	Registering property (rank)	146	Trading across borders (rank)	63
Procedures (number)	4	Procedures (number)	4	Documents to export (number)	6
Time (days)	16	Time (days)	112	Time to export (days)	22
Cost (% of income per capita)	7.7	Cost (% of property value)	15.1	Cost to export (US\$ per container)	505
Minimum capital (% of income per capita)	0.0			Documents to import (number)	6
		✓ Getting credit (rank)	55	Time to import (days)	25
Dealing with construction permits (rank)	35	Strength of legal rights index (0–10)	9	Cost to import (US\$ per container)	490
Procedures (number)	13	Depth of credit information index (0–6)	2		
Time (days)	69	Public registry coverage (% of adults)	0.0	Enforcing contracts (rank)	48
Cost (% of income per capita)	96.2	Private bureau coverage (% of adults)	6.5	Procedures (number)	37
		<u> </u>		Time (days)	350
Getting electricity (rank)	30	Protecting investors (rank)	115	Cost (% of claim)	30.5
Procedures (number)	5	Extent of disclosure index (0–10)	3		
Time (days)	42	Extent of director liability index (0–10)	3	Resolving insolvency (rank)	118
Cost (% of income per capita)	94.4	Ease of shareholder suits index (0–10)	8	Time (years)	2.7
		Strength of investor protection index (0–10)	4.7	Cost (% of estate)	22
		5 1 ()		Recovery rate (cents on the dollar)	26.1
		× Paying taxes (rank)	51		
		Payments (number per year)	30		
		Time (hours per year)	182		
		Total tax rate (% of profit)	29.6		
		iotal talliate (10 of pronty	20.0		

TRINIDAD AND TOBAGO		Latin America & Caribbean		GNI per capita (US\$)	14,400
Ease of doing business (rank)	66	High income		Population (m)	1.3
✓ Starting a business (rank)	67	Registering property (rank)	178	Trading across borders (rank)	73
Procedures (number)	7	Procedures (number)	9	Documents to export (number)	5
Time (days)	37.5	Time (days)	77.5	Time to export (days)	11
Cost (% of income per capita)	0.8	Cost (% of property value)	7.0	Cost to export (US\$ per container)	843
Minimum capital (% of income per capita)	0.0			Documents to import (number)	10
		Getting credit (rank)	28	Time to import (days)	14
Dealing with construction permits (rank)	77	Strength of legal rights index (0–10)	9	Cost to import (US\$ per container)	1,260
Procedures (number)	14	Depth of credit information index (0–6)	4		
Time (days)	265	Public registry coverage (% of adults)	0.0	Enforcing contracts (rank)	174
Cost (% of income per capita)	5.6	Private bureau coverage (% of adults)	63.2	Procedures (number)	42
				Time (days)	1,340
Getting electricity (rank)	10	Protecting investors (rank)	22	Cost (% of claim)	33.5
Procedures (number)	4	Extent of disclosure index (0–10)	4		
Time (days)	61	Extent of director liability index (0–10)	9	Resolving insolvency (rank)	114
Cost (% of income per capita)	7.0	Ease of shareholder suits index (0–10)	7	Time (years)	2.5
		Strength of investor protection index (0–10)	6.7	Cost (% of estate)	25
				Recovery rate (cents on the dollar)	26.9
		Paying taxes (rank)	97		
		Payments (number per year)	39		
		Time (hours per year)	210		
		Total tax rate (% of profit)	29.1		

36.6

			5		
TUNISIA		Middle East & North Africa		GNI per capita (US\$)	4,150
Ease of doing business (rank)	51	Upper middle income		Population (m)	10.8
× Starting a business (rank)	70	Registering property (rank)	72	Trading across borders (rank)	31
Procedures (number)	10	Procedures (number)	4	Documents to export (number)	4
Time (days)	11	Time (days)	39	Time to export (days)	13
Cost (% of income per capita)	4.7	Cost (% of property value)	6.1	Cost to export (US\$ per container)	775
Minimum capital (% of income per capita)	0.0			Documents to import (number)	6
		Getting credit (rank)	109	Time to import (days)	17
Dealing with construction permits (rank)	122	Strength of legal rights index (0–10)	3	Cost to import (US\$ per container)	860
Procedures (number)	19	Depth of credit information index (0–6)	5		
Time (days)	94	Public registry coverage (% of adults)	28.8	Enforcing contracts (rank)	78
Cost (% of income per capita)	255.6	Private bureau coverage (% of adults)	0.0	Procedures (number)	39
				Time (days)	565
Getting electricity (rank)	55	Protecting investors (rank)	52	Cost (% of claim)	21.8
Procedures (number)	4	Extent of disclosure index (0–10)	5		
Time (days)	65	Extent of director liability index (0–10)	7	Resolving insolvency (rank)	39
Cost (% of income per capita)	811.9	Ease of shareholder suits index (0–10)	6	Time (years)	1.3
		Strength of investor protection index (0–10)	6.0	Cost (% of estate)	7
				Recovery rate (cents on the dollar)	52.0
		Paying taxes (rank)	60		
		Payments (number per year)	8		
		Time (hours per year)	144		
		Total tax rate (% of profit)	62.4		

TURKEY		Europe & Central Asia		GNI per capita (US\$)	10,830
Ease of doing business (rank)	69	Upper middle income		Population (m)	74.0
× Starting a business (rank)	93	* Registering property (rank)	50	Trading across borders (rank)	86
Procedures (number)	6	Procedures (number)	6	Documents to export (number)	7
Time (days)	6	Time (days)	6	Time to export (days)	13
Cost (% of income per capita)	12.7	Cost (% of property value)	4.0	Cost to export (US\$ per container)	990
Minimum capital (% of income per capita)	13.2			Documents to import (number)	8
		Getting credit (rank)	86	Time to import (days)	14
Dealing with construction permits (rank)	148	Strength of legal rights index (0–10)	4	Cost to import (US\$ per container)	1,235
Procedures (number)	20	Depth of credit information index (0–6)	5		
Time (days)	164	Public registry coverage (% of adults)	27.0	Enforcing contracts (rank)	38
Cost (% of income per capita)	142.5	Private bureau coverage (% of adults)	71.7	Procedures (number)	36
		-		Time (days)	420
✓ Getting electricity (rank)	49	Protecting investors (rank)	34	Cost (% of claim)	24.9
Procedures (number)	4	Extent of disclosure index (0–10)	9		
Time (days)	70	Extent of director liability index (0–10)	5	Resolving insolvency (rank)	130
Cost (% of income per capita)	475.3	Ease of shareholder suits index (0–10)	5	Time (years)	3.3
		Strength of investor protection index (0–10)	6.3	Cost (% of estate)	15
		5		Recovery rate (cents on the dollar)	22.3
		Paying taxes (rank)	71		
		Payments (number per year)	11		
		Time (hours per year)	226		
		Total tax rate (% of profit)	40.2		

UGANDA		Sub-Saharan Africa		GNI per capita (US\$)	440
Ease of doing business (rank)	132	Low income		Population (m)	36.3
Starting a business (rank)	151	Registering property (rank)	126	Trading across borders (rank)	164
Procedures (number)	15	Procedures (number)	11	Documents to export (number)	7
Time (days)	32	Time (days)	47	Time to export (days)	30
Cost (% of income per capita)	78.3	Cost (% of property value)	2.6	Cost to export (US\$ per container)	2,800
Minimum capital (% of income per capita)	0.0			Documents to import (number)	10
		Getting credit (rank)	42	Time to import (days)	33
Dealing with construction permits (rank)	143	Strength of legal rights index (0–10)	7	Cost to import (US\$ per container)	3,375
Procedures (number)	16	Depth of credit information index (0–6)	5		
Time (days)	146	Public registry coverage (% of adults)	0.0	Enforcing contracts (rank)	117
Cost (% of income per capita)	742.9	Private bureau coverage (% of adults)	4.1	Procedures (number)	38
				Time (days)	490
Getting electricity (rank)	178	Protecting investors (rank)	115	Cost (% of claim)	44.9
Procedures (number)	6	Extent of disclosure index (0–10)	3		
Time (days)	132	Extent of director liability index (0–10)	5	Resolving insolvency (rank)	79
Cost (% of income per capita)	13,456.7	Ease of shareholder suits index (0–10)	6	Time (years)	2.2
		Strength of investor protection index (0–10)	4.7	Cost (% of estate)	30
				Recovery rate (cents on the dollar)	36.0
		Paying taxes (rank)	98		
		Payments (number per year)	31		
		Time (hours per year)	209		

UKRAINE		Europe & Central Asia		GNI per capita (US\$)	3,500
Ease of doing business (rank)	112	Lower middle income		Population (m)	45.6
 Starting a business (rank) 	47	Registering property (rank)	97	 Trading across borders (rank) 	148
Procedures (number)	6	Procedures (number)	8	Documents to export (number)	6
Time (days)	21	Time (days)	45	Time to export (days)	29
Cost (% of income per capita)	1.3	Cost (% of property value)	1.9	Cost to export (US\$ per container)	1,930
Minimum capital (% of income per capita)	0.0			Documents to import (number)	8
		✓ Getting credit (rank)	13	Time to import (days)	28
Dealing with construction permits (rank)	41	Strength of legal rights index (0–10)	9	Cost to import (US\$ per container)	2,505
Procedures (number)	10	Depth of credit information index (0–6)	5		
Time (days)	73	Public registry coverage (% of adults)	0.0	Enforcing contracts (rank)	45
Cost (% of income per capita)	607.1	Private bureau coverage (% of adults)	28.3	Procedures (number)	30
				Time (days)	378
Getting electricity (rank)	172	Protecting investors (rank)	128	Cost (% of claim)	43.8
Procedures (number)	10	Extent of disclosure index (0–10)	5		
Time (days)	277	Extent of director liability index (0-10)	2	Resolving insolvency (rank)	162
Cost (% of income per capita)	178.0	Ease of shareholder suits index (0–10)	6	Time (years)	2.9
		Strength of investor protection index (0–10)	4.3	Cost (% of estate)	42
				Recovery rate (cents on the dollar)	8.2
		✓ Paying taxes (rank)	164		
		Payments (number per year)	28		
		Time (hours per year)	390		
		Total tax rate (% of profit)	54.9		

UNITED ARAB EMIRATES		Middle East & North Africa		GNI per capita (US\$)	36,040
Ease of doing business (rank)	23	High income		Population (m)	9.2
Starting a business (rank)	37	 Registering property (rank) 	4	Trading across borders (rank)	4
Procedures (number)	6	Procedures (number)	2	Documents to export (number)	3
Time (days)	8	Time (days)	6	Time to export (days)	7
Cost (% of income per capita)	6.4	Cost (% of property value)	0.4	Cost to export (US\$ per container)	655
Minimum capital (% of income per capita)	0.0			Documents to import (number)	5
		Getting credit (rank)	86	Time to import (days)	7
Dealing with construction permits (rank)	5	Strength of legal rights index (0–10)	4	Cost to import (US\$ per container)	615
Procedures (number)	12	Depth of credit information index (0–6)	5		
Time (days)	44	Public registry coverage (% of adults)	5.8	Enforcing contracts (rank)	100
Cost (% of income per capita)	12.0	Private bureau coverage (% of adults)	27.0	Procedures (number)	49
				Time (days)	524
Getting electricity (rank)	4	Protecting investors (rank)	98	Cost (% of claim)	19.5
Procedures (number)	3	Extent of disclosure index (0–10)	6		
Time (days)	35	Extent of director liability index (0–10)	7	Resolving insolvency (rank)	101
Cost (% of income per capita)	21.9	Ease of shareholder suits index (0–10)	2	Time (years)	3.2
		Strength of investor protection index (0–10)	5.0	Cost (% of estate)	20
				Recovery rate (cents on the dollar)	29.4
		Paying taxes (rank)	1		
		Payments (number per year)	4		
		Time (hours per year)	12		
		Total tax rate (% of profit)	14.9		

UNITED KINGDOM		OECD high income		GNI per capita (US\$)	38,250
Ease of doing business (rank)	10	High income		Population (m)	63.2
✓ Starting a business (rank)	28	 Registering property (rank) 	68	Trading across borders (rank)	16
Procedures (number)	6	Procedures (number)	6	Documents to export (number)	4
Time (days)	12	Time (days)	21.5	Time to export (days)	8
Cost (% of income per capita)	0.3	Cost (% of property value)	4.7	Cost to export (US\$ per container)	1,005
Minimum capital (% of income per capita)	0.0			Documents to import (number)	4
		Getting credit (rank)	1	Time to import (days)	6
Dealing with construction permits (rank)	27	Strength of legal rights index (0–10)	10	Cost to import (US\$ per container)	1,050
Procedures (number)	12	Depth of credit information index (0–6)	6		
Time (days)	88	Public registry coverage (% of adults)	0.0	Enforcing contracts (rank)	56
Cost (% of income per capita)	66.0	Private bureau coverage (% of adults)	100.0	Procedures (number)	28
				Time (days)	437
Getting electricity (rank)	74	Protecting investors (rank)	10	Cost (% of claim)	39.9
Procedures (number)	5	Extent of disclosure index (0–10)	10		
Time (days)	126	Extent of director liability index (0–10)	7	Resolving insolvency (rank)	7
Cost (% of income per capita)	91.9	Ease of shareholder suits index (0–10)	7	Time (years)	1.0
		Strength of investor protection index (0–10)	8.0	Cost (% of estate)	6
				Recovery rate (cents on the dollar)	88.6
		Paying taxes (rank)	14		
		Payments (number per year)	8		
		Time (hours per year)	110		
		Total tax rate (% of profit)	34.0		

> 175 46.3

99.3

UNITED STATES		OECD high income		GNI per capita (US\$)	50,120
Ease of doing business (rank)	4	High income		Population (m)	313.9
Starting a business (rank)	20	Registering property (rank)	25	Trading across borders (rank)	22
Procedures (number)	6	Procedures (number)	4	Documents to export (number)	3
Time (days)	5	Time (days)	12	Time to export (days)	6
Cost (% of income per capita)	1.5	Cost (% of property value)	3.4	Cost to export (US\$ per container)	1,090
Vinimum capital (% of income per capita)	0.0			Documents to import (number)	
		Getting credit (rank)	3	Time to import (days)	ŗ
Dealing with construction permits (rank)	34	Strength of legal rights index (0–10)	9	Cost to import (US\$ per container)	1,31
Procedures (number)	16	Depth of credit information index (0–6)	6		
Time (days)	91	Public registry coverage (% of adults)	0.0	Enforcing contracts (rank)	1
Cost (% of income per capita)	16.7	Private bureau coverage (% of adults)	100.0	Procedures (number)	3
		-		Time (days)	37
Getting electricity (rank)	13	Protecting investors (rank)	6	Cost (% of claim)	18.4
Procedures (number)	4	Extent of disclosure index (0–10)	7		
lime (days)	60	Extent of director liability index (0-10)	9	Resolving insolvency (rank)	1
Cost (% of income per capita)	15.6	Ease of shareholder suits index (0–10)	9	Time (years)	1.
		Strength of investor protection index (0-10)	8.3	Cost (% of estate)	
				Recovery rate (cents on the dollar)	81.
		Paying taxes (rank)	64	-	
		Payments (number per year)	11		

Time (hours per year) Total tax rate (% of profit)

URUGUAY		Latin America & Caribbean		GNI per capita (US\$)	13,510
Ease of doing business (rank)	88	High income		Population (m)	3.4
Starting a business (rank)	43	Registering property (rank)	167	✓ Trading across borders (rank)	90
Procedures (number)	5	Procedures (number)	8	Documents to export (number)	6
Time (days)	6.5	Time (days)	66	Time to export (days)	16
Cost (% of income per capita)	22.7	Cost (% of property value)	7.1	Cost to export (US\$ per container)	1,125
Minimum capital (% of income per capita)	0.0			Documents to import (number)	7
		Getting credit (rank)	73	Time to import (days)	16
Dealing with construction permits (rank)	154	Strength of legal rights index (0–10)	4	Cost to import (US\$ per container)	1,440
Procedures (number)	22	Depth of credit information index (0–6)	6		
Time (days)	256	Public registry coverage (% of adults)	80.2	Enforcing contracts (rank)	105
Cost (% of income per capita)	46.7	Private bureau coverage (% of adults)	100.0	Procedures (number)	41
				Time (days)	725
Getting electricity (rank)	23	Protecting investors (rank)	98	Cost (% of claim)	19.0
Procedures (number)	5	Extent of disclosure index (0–10)	3		
Time (days)	48	Extent of director liability index (0-10)	4	Resolving insolvency (rank)	51
Cost (% of income per capita)	16.5	Ease of shareholder suits index (0–10)	8	Time (years)	1.8
		Strength of investor protection index (0–10)	5.0	Cost (% of estate)	7
				Recovery rate (cents on the dollar)	45.1
		Paying taxes (rank)	146		
		Payments (number per year)	33		
		Time (hours per year)	310		
		Total tax rate (% of profit)	41.9		

UZBEKISTAN		Europe & Central Asia		GNI per capita (US\$)	1,720
Ease of doing business (rank)	146	Lower middle income		Population (m)	29.8
✓ Starting a business (rank)	21	✓ Registering property (rank)	136	 Trading across borders (rank) 	189
Procedures (number)	4	Procedures (number)	14	Documents to export (number)	12
Time (days)	8.5	Time (days)	77	Time to export (days)	79
Cost (% of income per capita)	3.5	Cost (% of property value)	0.6	Cost to export (US\$ per container)	4,785
Minimum capital (% of income per capita)	0.0			Documents to import (number)	14
		✓ Getting credit (rank)	130	Time to import (days)	95
Dealing with construction permits (rank)	159	Strength of legal rights index (0–10)	2	Cost to import (US\$ per container)	5,235
Procedures (number)	25	Depth of credit information index (0–6)	5		
Time (days)	243	Public registry coverage (% of adults)	0.0	Enforcing contracts (rank)	40
Cost (% of income per capita)	49.6	Private bureau coverage (% of adults)	16.5	Procedures (number)	41
				Time (days)	195
Getting electricity (rank)	173	Protecting investors (rank)	138	Cost (% of claim)	22.2
Procedures (number)	9	Extent of disclosure index (0-10)	4		
Time (days)	108	Extent of director liability index (0–10)	1	Resolving insolvency (rank)	63
Cost (% of income per capita)	1,159.6	Ease of shareholder suits index (0–10)	7	Time (years)	2.0
		Strength of investor protection index (0–10)	4.0	Cost (% of estate)	10
				Recovery rate (cents on the dollar)	39.9
		✓ Paying taxes (rank)	168		
		Payments (number per year)	41		
		Time (hours per year)	205		

🗸	Reform	making	it easier to	do business	🗴 Reform	making i	t more	di
---	--------	--------	--------------	-------------	----------	----------	--------	----

difficult to do business

VANUATU		East Asia & Pacific		GNI per capita (US\$)	3,080
Ease of doing business (rank)	74	Lower middle income		Population (m)	0.2
Starting a business (rank)	126	Registering property (rank)	110	Trading across borders (rank)	119
Procedures (number)	8	Procedures (number)	4	Documents to export (number)	6
Time (days)	35	Time (days)	118	Time to export (days)	21
Cost (% of income per capita)	46.2	Cost (% of property value)	7.0	Cost to export (US\$ per container)	1,490
Minimum capital (% of income per capita)	0.0			Documents to import (number)	7
		✓ Getting credit (rank)	55	Time to import (days)	24
Dealing with construction permits (rank)	50	Strength of legal rights index (0–10)	9	Cost to import (US\$ per container)	1,440
Procedures (number)	12	Depth of credit information index (0–6)	2		
Time (days)	54	Public registry coverage (% of adults)	0.0	Enforcing contracts (rank)	72
Cost (% of income per capita)	422.5	Private bureau coverage (% of adults)	5.5	Procedures (number)	30
				Time (days)	430
Getting electricity (rank)	129	Protecting investors (rank)	80	Cost (% of claim)	56.0
Procedures (number)	5	Extent of disclosure index (0–10)	5		
Time (days)	122	Extent of director liability index (0–10)	6	Resolving insolvency (rank)	57
Cost (% of income per capita)	1,230.1	Ease of shareholder suits index (0–10)	5	Time (years)	2.6
		Strength of investor protection index (0–10)	5.3	Cost (% of estate)	38
				Recovery rate (cents on the dollar)	42.2
		Paying taxes (rank)	30		
		Payments (number per year)	31		
		Time (hours per year)	120		
		Total tax rate (% of profit)	8.4		

VENEZUELA, RB		Latin America & Caribbean		GNI per capita (US\$)	12,470
Ease of doing business (rank)	181	Upper middle income		Population (m)	30.0
Starting a business (rank)	157	Registering property (rank)	95	Trading across borders (rank)	173
Procedures (number)	17	Procedures (number)	8	Documents to export (number)	8
Time (days)	144	Time (days)	38	Time to export (days)	56
Cost (% of income per capita)	35.6	Cost (% of property value)	2.5	Cost to export (US\$ per container)	3,490
Minimum capital (% of income per capita)	0.0			Documents to import (number)	9
		✓ Getting credit (rank)	130	Time to import (days)	82
Dealing with construction permits (rank)	110	Strength of legal rights index (0–10)	2	Cost to import (US\$ per container)	3,695
Procedures (number)	10	Depth of credit information index (0–6)	5		
Time (days)	381	Public registry coverage (% of adults)	0.0	Enforcing contracts (rank)	92
Cost (% of income per capita)	96.8	Private bureau coverage (% of adults)	16.7	Procedures (number)	30
				Time (days)	610
Getting electricity (rank)	167	Protecting investors (rank)	182	Cost (% of claim)	43.7
Procedures (number)	6	Extent of disclosure index (0–10)	3		
Time (days)	158	Extent of director liability index (0–10)	2	Resolving insolvency (rank)	165
Cost (% of income per capita)	1,133.7	Ease of shareholder suits index (0–10)	2	Time (years)	4.0
		Strength of investor protection index (0–10)	2.3	Cost (% of estate)	38
		2		Recovery rate (cents on the dollar)	6.5
		Paying taxes (rank)	187	-	
		Payments (number per year)	71		
		Time (hours per year)	792		
		Total tax rate (% of profit)	61.7		

VIETNAM		East Asia & Pacific		GNI per capita (US\$)	1,400
Ease of doing business (rank)	99	Lower middle income		Population (m)	88.8
Starting a business (rank)	109	Registering property (rank)	51	Trading across borders (rank)	65
Procedures (number)	10	Procedures (number)	4	Documents to export (number)	5
Time (days)	34	Time (days)	57	Time to export (days)	21
Cost (% of income per capita)	7.7	Cost (% of property value)	0.6	Cost to export (US\$ per container)	610
Minimum capital (% of income per capita)	0.0			Documents to import (number)	8
		 Getting credit (rank) 	42	Time to import (days)	21
Dealing with construction permits (rank)	29	Strength of legal rights index (0–10)	8	Cost to import (US\$ per container)	600
Procedures (number)	11	Depth of credit information index (0–6)	4		
Time (days)	114	Public registry coverage (% of adults)	39.1	Enforcing contracts (rank)	46
Cost (% of income per capita)	56.3	Private bureau coverage (% of adults)	0.0	Procedures (number)	36
				Time (days)	400
Getting electricity (rank)	156	Protecting investors (rank)	157	Cost (% of claim)	29.0
Procedures (number)	6	Extent of disclosure index (0–10)	7		
Time (days)	115	Extent of director liability index (0–10)	1	Resolving insolvency (rank)	149
Cost (% of income per capita)	1,726.4	Ease of shareholder suits index (0–10)	2	Time (years)	5.0
		Strength of investor protection index (0–10)	3.3	Cost (% of estate)	15
				Recovery rate (cents on the dollar)	16.2
		Paying taxes (rank)	149		
		Payments (number per year)	32		
		Time (hours per year)	872		
		Total tax rate (% of profit)	35.2		

			5	5	
WEST BANK AND GAZA		Middle East & North Africa		GNI per capita (US\$)	1,679
Ease of doing business (rank)	138	Lower middle income		Population (m)	4.0
Starting a business (rank)	143	Registering property (rank)	122	Trading across borders (rank)	123
Procedures (number)	9	Procedures (number)	8	Documents to export (number)	6
Time (days)	45	Time (days)	56	Time to export (days)	23
Cost (% of income per capita)	85.5	Cost (% of property value)	3.0	Cost to export (US\$ per container)	1,360
Minimum capital (% of income per capita)	0.0			Documents to import (number)	6
		Getting credit (rank)	165	Time to import (days)	38
Dealing with construction permits (rank)	131	Strength of legal rights index (0–10)	1	Cost to import (US\$ per container)	1,390
Procedures (number)	18	Depth of credit information index (0–6)	4		
Time (days)	87	Public registry coverage (% of adults)	8.8	Enforcing contracts (rank)	88
Cost (% of income per capita)	1,033.9	Private bureau coverage (% of adults)	0.0	Procedures (number)	44
				Time (days)	540
Getting electricity (rank)	87	Protecting investors (rank)	80	Cost (% of claim)	21.2
Procedures (number)	5	Extent of disclosure index (0–10)	6		
Time (days)	63	Extent of director liability index (0–10)	5	Resolving insolvency (rank)	189
Cost (% of income per capita)	1,472.2	Ease of shareholder suits index (0–10)	5	Time (years)	NO PRACTICE
		Strength of investor protection index (0–10)	5.3	Cost (% of estate)	NO PRACTICE
				Recovery rate (cents on the dollar)	0.0
		Paying taxes (rank)	62		
		Payments (number per year)	39		
		Time (hours per year)	170		
		Total tax rate (% of profit)	16.5		

YEMEN, REP.		Middle East & North Africa		GNI per capita (US\$)	1,377
Ease of doing business (rank)	133	Lower middle income		Population (m)	23.9
Starting a business (rank)	114	Registering property (rank)	61	Trading across borders (rank)	128
Procedures (number)	6	Procedures (number)	6	Documents to export (number)	6
Time (days)	40	Time (days)	19	Time to export (days)	29
Cost (% of income per capita)	66.1	Cost (% of property value)	3.8	Cost to export (US\$ per container)	995
Minimum capital (% of income per capita)	0.0			Documents to import (number)	9
		Getting credit (rank)	170	Time to import (days)	25
Dealing with construction permits (rank)	101	Strength of legal rights index (0–10)	2	Cost to import (US\$ per container)	1,490
Procedures (number)	14	Depth of credit information index (0–6)	2		
Time (days)	186	Public registry coverage (% of adults)	1.0	Enforcing contracts (rank)	85
Cost (% of income per capita)	48.2	Private bureau coverage (% of adults)	0.0	Procedures (number)	36
				Time (days)	645
Getting electricity (rank)	116	Protecting investors (rank)	138	Cost (% of claim)	26.5
Procedures (number)	4	Extent of disclosure index (0–10)	6		
Time (days)	110	Extent of director liability index (0–10)	4	Resolving insolvency (rank)	126
Cost (% of income per capita)	3,604.0	Ease of shareholder suits index (0–10)	2	Time (years)	3.0
		Strength of investor protection index (0–10)	4.0	Cost (% of estate)	8
		5		Recovery rate (cents on the dollar)	24.4
		Paying taxes (rank)	129	-	
		Payments (number per year)	44		
		Time (hours per year)	248		
		Total tax rate (% of profit)	32.7		

ZAMBIA		Sub-Saharan Africa		GNI per capita (US\$)	1,350
Ease of doing business (rank)	83	Lower middle income		Population (m)	14.1
Starting a business (rank)	45	Registering property (rank)	102	Trading across borders (rank)	163
Procedures (number)	5	Procedures (number)	5	Documents to export (number)	7
Time (days)	6.5	Time (days)	45	Time to export (days)	44
Cost (% of income per capita)	26.8	Cost (% of property value)	8.6	Cost to export (US\$ per container)	2,765
Minimum capital (% of income per capita)	0.0			Documents to import (number)	8
		Getting credit (rank)	13	Time to import (days)	49
Dealing with construction permits (rank)	57	Strength of legal rights index (0–10)	9	Cost to import (US\$ per container)	3,560
Procedures (number)	11	Depth of credit information index (0–6)	5		
Time (days)	124	Public registry coverage (% of adults)	0.0	Enforcing contracts (rank)	120
Cost (% of income per capita)	198.5	Private bureau coverage (% of adults)	12.0	Procedures (number)	35
				Time (days)	611
Getting electricity (rank)	152	Protecting investors (rank)	80	Cost (% of claim)	38.7
Procedures (number)	6	Extent of disclosure index (0–10)	3		
Time (days)	117	Extent of director liability index (0–10)	6	Resolving insolvency (rank)	73
Cost (% of income per capita)	955.8	Ease of shareholder suits index (0–10)	7	Time (years)	2.4
		Strength of investor protection index (0–10)	5.3	Cost (% of estate)	9
				Recovery rate (cents on the dollar)	37.1
		Paying taxes (rank)	68		
		Payments (number per year)	38		
		Time (hours per year)	183		
		Total tax rate (% of profit)	15.1		

\checkmark Reform making it easier to do business	$\pmb{\varkappa}$ Reform making it more difficult to do business
---	--

ZIMBABWE		Sub-Saharan Africa		GNI per capita (US\$)	680
Ease of doing business (rank)	170	Low income		Population (m)	13.7
Starting a business (rank)	150	Registering property (rank)	93	Trading across borders (rank)	167
Procedures (number)	9	Procedures (number)	5	Documents to export (number)	7
Time (days)	90	Time (days)	36	Time to export (days)	53
Cost (% of income per capita)	141.2	Cost (% of property value)	7.8	Cost to export (US\$ per container)	3,765
Minimum capital (% of income per capita)	0.0			Documents to import (number)	8
		Getting credit (rank)	109	Time to import (days)	71
Dealing with construction permits (rank)	170	Strength of legal rights index (0–10)	7	Cost to import (US\$ per container)	5,660
Procedures (number)	12	Depth of credit information index (0–6)	1		
lime (days)	496	Public registry coverage (% of adults)	0.0	Enforcing contracts (rank)	118
Cost (% of income per capita)	3,055.6	Private bureau coverage (% of adults)	3.7	Procedures (number)	38
				Time (days)	410
Getting electricity (rank)	157	Protecting investors (rank)	128	Cost (% of claim)	113.1
Procedures (number)	6	Extent of disclosure index (0–10)	8		
Time (days)	106	Extent of director liability index (0-10)	1	Resolving insolvency (rank)	156
Cost (% of income per capita)	3,686.8	Ease of shareholder suits index (0–10)	4	Time (years)	3.3
		Strength of investor protection index (0–10)	4.3	Cost (% of estate)	22
				Recovery rate (cents on the dollar)	13.1
		Paying taxes (rank)	142	-	
		Payments (number per year)	49		
		Time (hours per year)	242		

Employing workers data



Boliviag	Bhutan	Benin	Belize	Belgium	Belarus	Barbados	Bangladesh	Bahrain	Bahamas, The	Azerbaijan	Austria	Australia	Armenia	Argentina	Antigua and Barbuda	Angola	Algeria	Albania	Afghanistan		
Yes	No	No	No	No	No	No	Yes	No	No	No	No	No	Yes	Yes	No	Yes	Yes	Yes	No	Fixed-term contracts prohibited for permanent tasks?	
24	No limit	48	No limit	60	No limit	60	No limit	No limit	No limit	60	No limit	12	No limit	No limit	No limit	Maximum length of fixed-term contracts (months) ^a	Difficulț				
132.7	0.0	62.0	386.2	1,744.3	167.4	0.0	334.6	0.0	693.3	112.5	725.5	2,104.4	92.4	635.1	573.2	144.3	211.3	201.0	0.0	Minimum wage for a 19-year- old worker or an apprentice (US\$/month) ^b	Difficulty of hiring
0.43	0.00	0.54	0.68	0.30	0.22	0.00	0.36	0.00	0.26	0.16	0.12	0.28	0.21	0.51	0.37	0.19	0.42	0.40	0.00	Ratio of minimum wage to value added per worker	
Yes	Yes	Yes	Yes	Yes	Yes	Yes	Yes	Yes	Yes	Yes	Yes	No	Yes	Yes	Yes	Yes	No	Yes	Yes	50-hour workweek allowed? ^c	
6.0	6.0	6.0	6.0	6.0	6.0	7.0	6.0	6.0	6.0	6.0	5.5	7.0	6.0	6.0	6.0	6.0	6.0	6.0	6.0	Maximum working days per week	
30	0	0	0	4	20	0	0	50	0	40	17	15	30	13	0	25	0	50	25	Premium for night work (% of hourly pay) ^d	Rig
100	0	0	50	100	100	0	0	50	0	150	100	100	100	50	0	100	0	25	50	Premium for work on weekly rest day (% of hourly pay) ^d	Rigidity of hours
No	No	No	No	No	No	No	No	No	No	Yes	No	No	No	No	No	Yes	No	Yes	No	Major restrictions on night work? ^d	ours
No	No	No	No	Yes	No	No	No	No	No	No	No	No	No	No	No	Yes	No	No	No	Major restrictions on weekly holiday work? ^d	
21.7	15.0	24.0	10.0	20.0	18.0	20.3	17.0	30.0	11.7	17.0	25.0	25.0	20.0	18.0	12.0	22.0	22.0	20.0	20.0	Paid annual leave (working days) ^e	
No	Yes	Yes	Yes	Yes	Yes	Yes	Yes	Yes	Yes	Yes	Yes	Yes	Yes	Yes	Yes	Yes	Yes	Yes	Yes	Dismissal due to redundancy allowed by law?	
n.a.	Yes	Yes	Yes	No	No	No	Yes	Yes	Yes	No	Yes	No	No	No	No	Yes	Yes	No	Yes	Third-party notification if 1 worker is dismissed?	
n.a.	No	No	No	No	No	No	No	No	No	No	No	No	No	No	No	Yes	No	No	No	Third-party approval if 1 worker is dismissed?	Diffic
n.a.	Yes	Yes	Yes	No	No	No	Yes	Yes	Yes	No	Yes	No	No	No	No	Yes	Yes	No	Yes	Third-party notification if 9 workers are dismissed?	ulty of re
n.a.	No	No	No	No	No	No	No	No	No	No	No	No	No	No	No	Yes	No	No	Yes	Third-party approval if 9 workers are dismissed?	Difficulty of redundancy
n.a.	No	No	No	No	Yes	No	No	No	No	No	No	Yes	Yes	No	Yes	No	Yes	No	No	Retraining or reassignment? ^f	
n.a.	No	Yes	No	No	Yes	No	Yes	No	No	Yes	Yes	No	No	No	Yes	Yes	Yes	No	No	Priority rules for redundancies?	
n.a.	No	Yes	No	No	No	No	Yes	No	No	No	Yes	No	No	No	No	Yes	No	Yes	Yes	Priority rules for reemployment?	
n.a.	8.3	4.3	4.7	7.2	8.7	2.7	4.3	4.3	2.0	8.7	2.0	3.0	6.0	7.2	3.4	4.3	4.3	10.1	4.3	Notice period for redundancy dismissal (weeks of salary) ^e	Redundancy cost
n.a.	0.0	7.3	5.0	0.0	13.0	13.3	26.7	0.0	10.7	13.0	0.0	8.7	5.0	23.1	12.8	26.7	13.0	10.7	17.3	Severance pay for redundancy dismissal (weeks of salary) ^e	ncy cost

0	6	6	6	6	6	6	6	6	6	6	6	6	-	-	_	-	-	-	T			
Costa Rica	Congo, Rep.	Congo, Dem. Rep.	Comoros	Colombia	China	Chile	Chad	Central African Republic	Cape Verde	Canada	Cameroon	Cambodia	Burundi	Burkina Faso	Bulgaria	Brunei Darussalam	Brazil	Botswana	Bosnia and Herzegovina			EMPLOYING WORKERS DATA
Yes	Yes	Yes	No	No	No	No	No	Yes	Yes	No	No	No	No	No	No	No	Yes	No	No	Fixed-term contracts prohibited for permanent tasks?		S DAT/
12	24	48	36	No limit	No limit	24	48	48	60	No limit	48	24	No limit	No limit	36	No limit	24	No limit	24	Maximum length of fixed-term contracts (months) ^a	Difficult	
478.0	100.9	65.0	0.0	309.9	242.4	0.0	111.7	38.0	0.0	1,735.6	56.7	43.0	2.7	68.0	207.5	0.0	442.0	105.0	382.3	Minimum wage for a 19-year- old worker or an apprentice (US\$/month) ⁶	Difficulty of hiring	
0.45	0.26	1.85	0.00	0.35	0.37	0.00	0.89	0.52	0.00	0.28	0.31	0.37	0.07	0.63	0.24	0.00	0.31	0.10	0.67	Ratio of minimum wage to value added per worker		
Yes	Yes	Yes	Yes	Yes	Yes	Yes	Yes	Yes	Yes	Yes	Yes	Yes	Yes	Yes	Yes	Yes	Yes	Yes	Yes	50-hour workweek allowed?		
6.0	6.0	5.0	6.0	6.0	6.0	6.0	6.0	5.0	6.0	6.0	6.0	6.0	6.0	6.0	6.0	6.0	6.0	6.0	6.0	Maximum working days per week		
0	0	25	0	35	39	0	0	0	25	0	50	30	35	0	ω	0	20	0	30	Premium for night work (% of hourly pay) ^d	Rigi	
100	50	0	0	75	100	0	100	50	100	0	0	100	100	0	0	50	100	100	20	Premium for work on weekly rest day (% of hourly pay) ^d	Rigidity of hours	
Yes	No	No	No	No	No	No	No	No	No	No	No	No	No	No	Yes	No	Yes	No	No	Major restrictions on night work? ^d	ours	
No	Yes	No	Yes	No	No	No	No	Yes	No	No	No	No	Yes	Yes	No	No	No	No	No	Major restrictions on weekly holiday work? ^d		
12.0	29.0	13.0	22.0	15.0	6.7	15.0	24.7	25.3	22.0	10.0	19.0	19.3	21.0	22.0	20.0	13.3	26.0	15.0	18.0	Paid annual leave (working days) ^e		
Yes	Yes	Yes	Yes	Yes	Yes	Yes	Yes	Yes	Yes	Yes	Yes	Yes	Yes	Yes	Yes	Yes	Yes	Yes	Yes	Dismissal due to redundancy allowed by law?		
No	Yes	Yes	Yes	No	Yes	Yes	Yes	Yes	Yes	No	Yes	No	No	No	No	No	No	Yes	No	Third-party notification if 1 worker is dismissed?	_	
No	Yes	Yes	No	No	No	No	No	No	Yes	No	Yes	No	No	No	No	No	No	No	No	Third-party approval if 1 worker is dismissed?	Diffic	
No	Yes	Yes	Yes	No	Yes	Yes	Yes	Yes	Yes	No	Yes	Yes	Yes	Yes	No	No	No	Yes	Yes	Third-party notification if 9 workers are dismissed?	ulty of re:	
No	Yes	Yes	No	No	No	No	No	Yes	Yes	No	Yes	No	No	No	No	No	No	No	No	Third-party approval if 9 workers are dismissed?	Difficulty of redundancy	
No	No	No	No	No	Yes	No	No	No	Yes	No	No	No	No	No	No	No	No	No	Yes	Retraining or reassignment? ^f		
No	Yes	Yes	Yes	No	Yes	No	Yes	Yes	Yes	No	Yes	Yes	Yes	Yes	No	No	No	Yes	No	Priority rules for redundancies?		
No	Yes	Yes	Yes	No	Yes	No	Yes	Yes	No	No	Yes	Yes	Yes	Yes	No	No	No	Yes	Yes	Priority rules for reemployment?		
4.3	4.3	10.3	13.0	0.0	4.3	4.3	7.2	4.3	6.4	5.0	7.2	7.9	8.7	4.3	4.3	3.0	6.6	4.9	2.0	Notice period for redundancy dismissal (weeks of salary) ^e	Redunda	
14.4	6.5	0.0	23.1	16.7	23.1	23.1	5.8	17.3	23.1	5.0	8.1	11.4	7.2	6.1	3.2	0.0	8.9	16.8	7.2	Severance pay for redundancy dismissal (weeks of salary) ^e	Redundancy cost	

Gambia, The	Gabon	France	Finland	Fiji	Ethiopia	Estonia	Eritrea	Equatorial Guinea	El Salvador	Egypt, Arab Rep.	Ecuador	Dominican Republic	Dominica	Djibouti	Denmark	Czech Republic	Cyprus	Croatia	Côte d'Ivoire		
No	No	Yes	Yes	No	Yes	Yes	Yes	Yes	Yes	No	No	Yes	No	Yes	No	No	No	Yes	No	Fixed-term contracts prohibited for permanent tasks?	
No limit	48	18	60	No limit	No limit	120	No limit	24	No limit	No limit	24	No limit	No limit	24	No limit	108	30	36	24	Maximum length of fixed-term contracts (months) ^a	Difficult
0.0	72.8	778.1	1,962.9	334.6	0.0	417.8	0.0	290.6	93.5	111.1	287.0	270.3	231.3	0.0	0.0	428.4	0.0	502.1	0.0	Minimum wage for a 19-year- old worker or an apprentice (US\$/month) ^b	Difficulty of hiring
0.00	0.05	0.14	0.33	0.63	0.00	0.21	0.00	0.15	0.20	0.28	0.42	0.38	0.28	0.00	0.00	0.20	0.00	0.30	0.00	Ratio of minimum wage to value added per worker	
Yes	Yes	No	Yes	Yes	Yes	Yes	Yes	Yes	Yes	Yes	Yes	Yes	Yes	Yes	Yes	Yes	Yes	Yes	No	50-hour workweek allowed? ^c	
5.0	6.0	6.0	6.0	6.0	6.0	5.0	6.0	6.0	6.0	6.0	5.0	5.5	6.0	6.0	6.0	6.0	6.0	6.0	6.0	Maximum working days per week	
0	50	0	œ	4	0	25	0	25	25	0	25	0	0	0	0	10	0	10	38	Premium for night work (% of hourly pay) ^d	Rigi
0	100	0	100	100	0	0	0	50	100	0	100	100	100	0	0	10	0	35	0	Premium for work on weekly rest day (% of hourly pay) ^d	Rigidity of hours
No	No	No	No	No	No	Yes	No	Yes	Yes	No	No	No	No	No	No	No	No	Yes	No	Major restrictions on night work? ^d	nours
No	No	Yes	No	No	No	No	No	Yes	Yes	No	No	Yes	No	No	No	No	No	Yes	No	Major restrictions on weekly holiday work? ^d	
21.0	24.0	30.0	30.0	10.0	18.3	24.0	19.0	22.0	11.0	24.0	12.0	14.0	13.3	30.0	25.0	20.0	20.0	20.0	27.4	Paid annual leave (working days) ^e	
Yes	Yes	Yes	Yes	Yes	Yes	Yes	Yes	Yes	Yes	Yes	Yes	Yes	Yes	Yes	Yes	Yes	Yes	Yes	Yes	Dismissal due to redundancy allowed by law?	
Yes	Yes	No	Yes	Yes	No	No	No	Yes	No	Yes	Yes	No	No	Yes	No	No	Yes	Yes	No	Third-party notification if 1 worker is dismissed?	
No	Yes	No	No	No	No	No	No	Yes	No	Yes	No	No	No	No	No	No	No	No	No	Third-party approval if 1 worker is dismissed?	Diffi
Yes	Yes	Yes	Yes	Yes	Yes	No	Yes	Yes	No	Yes	Yes	No	No	Yes	No	No	Yes	Yes	Yes	Third-party notification if 9 workers are dismissed?	culty of r
No	Yes	No	No	No	No	No	Yes	Yes	No	Yes	No	No	No	No	No	No	No	No	No	Third-party approval if 9 workers are dismissed?	Difficulty of redundancy
No	No	Yes	Yes	No	Yes	Yes	No	No	No	No	No	No	No	No	No	No	Yes	Yes	No	Retraining or reassignment? ^f	Ŷ
Yes	Yes	Yes	Yes	No	Yes	Yes	No	Yes	No	Yes	No	No	Yes	No	No	No	No	Yes	No	Priority rules for redundancies?	
Yes	Yes	Yes	Yes	No	No	No	No	Yes	No	No	No	No	Yes	Yes	No	No	Yes	Yes	Yes	Priority rules for reemployment?	
26.0	10.4	7.2	10.1	4.3	8.7	8.6	3.1	4.3	0.0	10.1	0.0	4.0	5.8	4.3	0.0	8.7	5.7	7.9	5.8	Notice period for redundancy dismissal (weeks of salary) ^e	Redundancy cost
0.0	4.3	4.6	0.0	5.3	10.5	4.3	12.3	34.3	22.9	26.7	31.8	22.2	9.3	0.0	0.0	11.6	0.0	7.2	7.3	Severance pay for redundancy dismissal (weeks of salary) ^e	ncy cost

Israel	Ireland	Iraq	Iran, Islamic Rep.	Indonesia	India	Iceland	Hungary	Hong Kong SAR, China	Honduras	Haiti	Guyana	Guinea-Bissau	Guinea	Guatemala	Grenada	Greece	Ghana	Germany	Georgia			EMPLOYING WORKERS DATA
								China														ORKERS
No	No	Yes	No	Yes	No	No	No	No	Yes	No	No	Yes	No	Yes	Yes	Yes	No	No	No	Fixed-term contracts prohibited for permanent tasks?		DATA
No limit	No limit	No limit	No limit	36	No limit	24	60	No limit	24	No limit	No limit	12	24	No limit	No limit	No limit	No limit	24	No limit	Maximum length of fixed-term contracts (months) ^a	Difficult	
1,140.9	1,593.3	92.3	4,000.9	232.0	28.4	1,655.7	456.6	0.0	430.1	72.3	162.9	0.0	0.0	345.2	360.5	666.7	27.6	1,139.9	22.8	Minimum wage for a 19-year- old worker or an apprentice (US\$/month) ^b	Difficulty of hiring	
0.29	0.33	0.11	4.73	0.53	0.15	0.34	0.30	0.00	1.49	0.69	0.34	0.00	0.00	0.73	0.40	0.23	0.12	0.20	0.06	Ratio of minimum wage to value added per worker		
Yes	Yes	Yes	Yes	Yes	Yes	Yes	No	Yes	Yes	Yes	Yes	Yes	Yes	Yes	Yes	Yes	Yes	Yes	Yes	50-hour workweek allowed? ^c		
5.5	6.0	6.0	6.0	6.0	6.0	6.0	5.0	6.0	6.0	6.0	7.0	6.0	6.0	6.0	6.0	5.0	5.0	6.0	7.0	Maximum working days per week		
14	0	0	23	0	0	80	30	0	25	50	0	25	20	0	0	25	0	15	0	Premium for night work (% of hourly pay) ^d	Rigi	
50	0	50	40	0	0	80	50	0	100	50	100	50	45	50	0	75	0	100	0	Premium for work on weekly rest day (% of hourly pay) ^d	Rigidity of hours	
No	No	Yes	No	No	No	No	No	No	Yes	No	No	No	No	Yes	No	No	No	No	No	Major restrictions on night work? ^d	ours	
Yes	No	No	No	No	No	No	No	No	No	No	No	No	Yes	Yes	No	Yes	No	No	No	Major restrictions on weekly holiday work? ^d		
18.0	20.0	22.0	24.0	12.0	15.0	24.0	21.3	10.3	16.7	13.0	12.0	21.0	30.0	15.0	13.3	22.3	15.0	24.0	24.0	Paid annual leave (working days) ^e		
Yes	Yes	Yes	Yes	Yes	Yes	Yes	Yes	Yes	Yes	Yes	Yes	Yes	Yes	Yes	Yes	Yes	Yes	Yes	Yes	Dismissal due to redundancy allowed by law?		
No	No	Yes	Yes	Yes	Yes	No	No	No	Yes	No	Yes	Yes	Yes	No	No	No	Yes	Yes	No	Third-party notification if 1 worker is dismissed?		
No	No	No	Yes	Yes	Yes	No	No	No	Yes	No	No	Yes	No	No	No	No	Yes	No	No	Third-party approval if 1 worker is dismissed?	Diffic	
No	Yes	Yes	Yes	Yes	Yes	No	No	No	Yes	No	Yes	Yes	Yes	No	No	Yes	Yes	Yes	No	Third-party notification if 9 workers are dismissed?	Difficulty of redundancy	
No	No	No	Yes	Yes	Yes	No	No	No	Yes	No	No	Yes	No	No	No	Yes	Yes	No	No	Third-party approval if 9 workers are dismissed?	dundancy	
No	No	No	No	Yes	No	No	No	No	No	No	No	No	No	No	No	No	No	Yes	No	Retraining or reassignment? ^f		
No	No	No	No	No	Yes	No	No	No	Yes	No	No	Yes	No	No	No	Yes	No	Yes	No	Priority rules for redundancies?		
No	No	No	No	No	Yes	No	No	No	No	No	No	Yes	No	No	No	No	No	No	No	Priority rules for reemployment?		
4.3	4.0	0.0	0.0	0.0	4.3	10.1	6.2	4.3	7.2	10.1	4.3	0.0	2.1	0.0	7.2	0.0	3.6	10.0	0.0	Notice period for redundancy dismissal (weeks of salary) ^e	Redundancy cost	
23.1	8.2	0.0	23.1	57.8	11.4	0.0	7.2	1.4	23.1	0.0	12.3	26.0	5.8	27.0	5.3	15.9	46.2	11.6	4.3	Severance pay for redundancy dismissal (weeks of salary) ^e	ncy cost	

Macedonia, FYR	Luxembourg	Lithuania	Libya	Liberia	Lesotho	Lebanon	Latvia	Lao PDR	Kyrgyz Republic	Kuwait	Kosovo	Korea, Rep.	Kiribati	Kenya	Kazakhstan	Jordan	Japan	Jamaica	Italy		
R									C												
No	Yes	No	No	No	No	No	Yes	No	Yes	No	No	No	No	No	No	No	No	No	No	Fixed-term contracts prohibited for permanent tasks?	
60	24	60	48	No limit	No limit	24	36	No limit	60	No limit	No limit	24	No limit	No limit	No limit	No limit	No limit	No limit	44	Maximum length of fixed-term contracts (months) ^a	Difficulty
132.5	2,418.7	376.0	317.0	52.0	104.1	430.3	370.0	75.6	16.3	214.3	171.6	727.8	0.0	117.1	117.9	256.9	1,833.6	235.4	1,779.0	Minimum wage for a 19-year- old worker or an apprentice (US\$/month) ^b	Difficulty of hiring
0.24	0.26	0.23	0.20	0.91	0.53	0.39	0.21	0.44	0.13	0.04	0.15	0.28	0.00	0.92	0.10	0.41	0.29	0.35	0.41	Ratio of minimum wage to value added per worker	
Yes	No	No	Yes	Yes	Yes	Yes	Yes	Yes	Yes	Yes	No	Yes	Yes	Yes	Yes	Yes	Yes	Yes	Yes	50-hour workweek allowed? ^c	
6.0	5.5	5.5	6.0	6.0	6.0	6.0	5.5	6.0	6.0	6.0	6.0	6.0	7.0	6.0	6.0	6.0	6.0	6.0	6.0	Maximum working days per week	
35	0	50	0	0	0	0	50	15	50	0	30	50	0	0	50	0	25	0	15	Premium for night work (% of hourly pay) ^d	Rigi
50	70	100	0	50	100	50	0	150	100	50	0	50	0	0	100	150	ω5	100	50	Premium for work on weekly rest day (% of hourly pay) ^d	Rigidity of hours
Yes	No	No	No	No	Yes	No	Yes	No	No	No	No	Yes	No	No	No	No	No	No	Yes	Major restrictions on night work? ^d	ours
No	Yes	No	No	No	No	No	No	No	No	Yes	No	No	No	No	No	No	No	No	No	Major restrictions on weekly holiday work? ^d	
20.0	25.0	20.7	30.0	16.0	12.0	15.0	20.0	15.0	20.0	30.0	21.0	17.0	0.0	21.0	18.0	18.7	15.3	11.7	20.3	Paid annual leave (working days) ^e	
Yes	Yes	Yes	Yes	Yes	Yes	Yes	Yes	Yes	Yes	Yes	Yes	Yes	Yes	Yes	Yes	Yes	Yes	Yes	Yes	Dismissal due to redundancy allowed by law?	
No	Yes	No	Yes	Yes	No	No	No	Yes	No	No	No	Yes	Yes	Yes	Yes	Yes	Yes	No	No	Third-party notification if 1 worker is dismissed?	
No	No	No	No	No	No	No	No	Yes	No	No	No	No	Yes	No	No	Yes	No	No	No	Third-party approval if 1 worker is dismissed?	Diffic
No	Yes	No	Yes	Yes	No	Yes	No	Yes	No	No	No	Yes	Yes	Yes	Yes	Yes	Yes	No	Yes	Third-party notification if 9 workers are dismissed?	ulty of re
No	No	No	No	No	No	No	No	Yes	No	No	No	No	Yes	No	No	Yes	No	No	No	Third-party approval if 9 workers are dismissed?	Difficulty of redundancy
No	No	Yes	No	No	No	No	Yes	No	No	No	Yes	No	No	No	Yes	No	Yes	No	Yes	Retraining or reassignment? ^f	
No	No	Yes	No	Yes	No	Yes	Yes	No	No	No	Yes	No	No	Yes	No	No	No	No	Yes	Priority rules for redundancies?	
No	Yes	No	No	Yes	No	Yes	No	No	No	No	Yes	Yes	No	No	No	Yes	No	No	Yes	Priority rules for reemployment?	
4.3	17.3	8.7	4.3	4.3	4.3	8.7	1.0	6.4	4.3	13.0	4.3	4.3	4.3	4.3	4.3	4.3	4.3	4.0	7.2	Notice period for redundancy dismissal (weeks of salary) ^e	Redundancy cost
8.7	4.3	15.9	6.0	21.3	10.7	0.0	8.7	40.7	13.0	15.1	7.2	23.1	0.0	2.1	4.3	0.0	0.0	10.0	0.0	Severance pay for redundancy dismissal (weeks of salary) ^e	ncy cost

Netherlands	Nepal	Namibia	Myanmar	Mozambique	Morocco	Montenegro	Mongolia	Moldova	Micronesia, Fed. Sts.	Mexico	Mauritius	Mauritania	Marshall Islands	Malta	Mali	Maldives	Malaysia	Malawi	Madagascar		EMPLOYING WORKERS DATA
No	Yes	No	Yes	Yes	Yes	No	No	Yes	No	Yes	No	No	No	No	Yes	No	No	Yes	Yes	Fixed-term contracts prohibited for permanent tasks?	RS DAT/
36	No limit	No limit	36	72	12	24	No limit	No limit	No limit	No limit	No limit	24	No limit	48	72	24	No limit	No limit	24		
1,029.0	75.9	0.0	0.0	111.6	279.8	285.8	95.4	101.2	355.2	128.1	164.8	73.3	0.0	918.2	13.9	0.0	199.6	22.7	45.4	Maximum length of fixed-term contracts (months) ^a	
0.17	0.77	0.00	0.00	1.35	0.77	0.34	0.25	0.42	0.78	0.10	0.16	0.45	0.00	0.39	0.13	0.00	0.17	0.44	0.69	Ratio of minimum wage to value added per worker	
Yes	Yes	Yes	Yes	Yes	Yes	Yes	Yes	Yes	Yes	Yes	Yes	Yes	Yes	No	Yes	Yes	Yes	Yes	Yes	50-hour workweek allowed?	
5.5	6.0	6.0	6.0	6.0	6.0	6.0	5.0	6.0	7.0	6.0	6.0	6.0	7.0	6.0	6.0	6.0	6.0	6.0	6.0	Maximum working days per week	
0	0	6	0	0	0	40	0	50	0	0	0	100	0	0	0	0	0	0	30	Premium for night work (% of hourly pay) ^d 중	
0	50	100	100	100	0	0	50	100	0	25	100	50	0	0	0	50	0	100	40	(% of hourly pay) ^d Right constraints Premium for work on weekly rest day (% of hourly pay) ^d Image: Constraints Major restrictions on night Outs	
Yes	No	No	No	No	No	No	No	Yes	No	Yes	No	Yes	No	No	No	No	No	No	No	Major restrictions on night work? ^d	
Yes	No	Yes	No	Yes	Yes	No	No	Yes	No	No	No	No	No	No	No	No	No	No	No	Major restrictions on weekly holiday work? ^d	
20.0	18.0	20.0	10.0	24.0	19.5	21.0	16.0	20.0	0.0	12.0	22.0	18.0	0.0	24.0	22.0	30.0	13.3	18.0	24.0	Paid annual leave (working days) ^e	
Yes	Yes	Yes	Yes	Yes	Yes	Yes	Yes	Yes	Yes	Yes	Yes	Yes	Yes	Yes	Yes	Yes	Yes	Yes	Yes	Dismissal due to redundancy allowed by law?	
Yes	Yes	Yes	No	Yes	No	No	No	Yes	No	Yes	Yes	Yes	No	No	Yes	No	No	Yes	No	Third-party notification if 1 worker is dismissed?	
Yes	Yes	No	No	No	No	No	No	No	No	Yes	No	No	No	No	No	No	No	No	No	Third-party approval if 1 worker is dismissed?	
Yes	Yes	Yes	No	Yes	Yes	No	No	Yes	No	Yes	Yes	Yes	No	No	Yes	No	Yes	Yes	Yes	1 worker is dismissed?DifficultyThird-party notification if 9 workers are dismissed?of redundanceThird-party approval if 9 workers are dismissed?of redundance	
Yes	Yes	No	No	No	Yes	No	No	No	No	Yes	No	No	No	No	No	No	No	No	Yes	Third-party approval if 9 workers are dismissed?	
Yes	No	No	No	No	Yes	Yes	No	Yes	No	No	No	No	No	No	No	No	No	No	No	Retraining or reassignment? ^f	
Yes	Yes	No	No	No	Yes	Yes	No	Yes	No	Yes	No	Yes	No	Yes	Yes	No	No	No	Yes	Priority rules for redundancies?	
No	Yes	No	No	No	Yes	No	No	No	No	Yes	No	Yes	No	Yes	Yes	No	No	No	Yes	Priority rules for reemployment?	
8.7	4.3	4.3	4.3	4.3	7.2	4.3	4.3	8.7	0.0	0.0	4.3	4.3	0.0	7.3	4.3	5.8	6.7	4.3	3.4	Notice period for redundancy dismissal (weeks of salary) ^e	
0.0	22.9	5.3	15.9	33.2	13.5	6.9	4.3	13.9	0.0	22.0	6.3	6.1	0.0	0.0	9.3	0.0	17.2	12.3	8.9	Severance pay for redundancy dismissal (weeks of salary) ^e	

Rwanda	Russian Federation	Romania	Qatar	Puerto Rico (U.S.)	Portugal	Poland	Philippines	Peru	Paraguay	Papua New Guinea	Panama	Palau	Pakistan	Oman	Norway	Nigeria	Niger	Nicaragua	New Zealand		
No	Yes	Yes	No	No	Yes	No	Yes	Yes	Yes	No	Yes	No	Yes	No	Yes	No	Yes	No	No	Fixed-term contracts prohibited	
No limit	60	60	No limit	No limit	54	No limit	s No limit	60	s No limit	No limit	12	No limit	9	No limit	48	No limit	48	No limit	No limit	for permanent tasks? Maximum length of fixed-term contracts (months) ^a	Difficu
0.0	352.4	232.2	0.0	1,246.4	761.0	410.2	218.3	268.8	212.7	133.9	467.5	517.2	41.6	844.2	4,400.1	115.7	55.4	135.2	1,933.0	Minimum wage for a 19-year- old worker or an apprentice (US\$/month) ^b	Difficulty of hiring
0.00	0.24	0.23	0.00	0.55	0.30	0.28	0.65	0.35	0.48	0.53	0.36	0.40	0.24	0.30	0.35	0.52	0.85	0.61	0.40	Ratio of minimum wage to value added per worker	
Yes	Yes	Yes	Yes	Yes	Yes	Yes	Yes	Yes	Yes	Yes	Yes	Yes	Yes	Yes	Yes	Yes	No	Yes	Yes	50-hour workweek allowed?	
6.0	6.0	5.0	6.0	7.0	6.0	6.0	6.0	6.0	6.0	6.0	6.0	7.0	6.0	5.0	6.0	6.0	6.0	6.0	7.0	Maximum working days per week	
0	20	25	0	0	25	20	10	35	30	0	0	0	0	50	0	0	38	0	0	Premium for night work (% of hourly pay) ^d	Rigi
0	100	100	0	100	50	100	30	100	100	0	50	0	100	100	0	0	0	100	0	Premium for work on weekly rest day (% of hourly pay) ^d	Rigidity of hours
No	No	No	No	No	No	No	No	No	Yes	No	Yes	No	No	No	Yes	No	No	Yes	No	Major restrictions on night work? ^d	ours
No	No	No	No	No	Yes	No	No	No	No	No	Yes	No	Yes	No	Yes	No	No	Yes	No	Major restrictions on weekly holiday work? ^d	
19.3	22.0	20.0	22.0	15.0	22.0	22.0	5.0	13.0	20.0	11.0	22.0	0.0	14.0	22.0	21.0	6.0	22.0	30.0	20.0	Paid annual leave (working days) ^e	
Yes	Yes	Yes	Yes	Yes	Yes	Yes	Yes	Yes	Yes	Yes	Yes	Yes	Yes	Yes	Yes	Yes	Yes	Yes	Yes	Dismissal due to redundancy allowed by law?	
Yes	Yes	No	No	No	Yes	No	Yes	Yes	Yes	No	Yes	No	No	No	No	No	Yes	No	No	Third-party notification if 1 worker is dismissed?	
No	No	No	No	No	No	No	No	Yes	Yes	No	Yes	No	No	No	No	No	No	No	No	Third-party approval if 1 worker is dismissed?	Diffi
Yes	Yes	No	No	No	Yes	No	Yes	Yes	Yes	No	Yes	No	No	No	No	Yes	Yes	No	No	Third-party notification if 9 workers are dismissed?	culty of re
No	No	No	No	No	No	No	No	Yes	Yes	No	Yes	No	No	No	No	No	No	No	No	Third-party approval if 9 workers are dismissed?	Difficulty of redundancy
No	Yes	Yes	No	No	Yes	Yes	No	No	No	No	No	No	Yes	No	Yes	No	Yes	No	Yes	Retraining or reassignment? ^f	<
Yes	Yes	Yes	No	Yes	No	Yes	Yes	No	No	No	Yes	No	Yes	No	Yes	Yes	Yes	No	No	Priority rules for redundancies?	
No	No	Yes	No	Yes	Yes	Yes	No	Yes	Yes	No	No	No	Yes	No	Yes	No	Yes	No	No	Priority rules for reemployment?	
4.3	8.7	4.0	7.2	0.0	7.9	10.1	4.3	0.0	7.5	ω .ω	0.0	0.0	4.3	4.3	8.7	4.0	4.3	0.0	0.0	Notice period for redundancy dismissal (weeks of salary) ^e	Redundancy cost
8.7	8.7	0.0	16.0	0.0	15.2	8.7	23.1	11.4	18.6	9.2	18.1	0.0	22.9	0.0	0.0	12.2	5.8	14.9	0.0	Severance pay for redundancy dismissal (weeks of salary) ^e	ncy cost

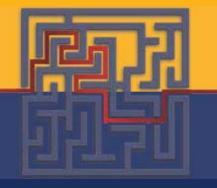
St. Vincent and the Grenadines	St. Lucia	St. Kitts and Nevis	Sri Lanka	Spain	South Sudan	South Africa	Solomon Islands	Slovenia	Slovak Republic	Singapore	Sierra Leone	Seychelles	Serbia	Senegal	Saudi Arabia	São Tomé and Príncipe	San Marino	Samoa			EMPLOYING WORKERS DATA
No	No	No	No	Yes	No	Yes	No	Yes	No	No	Yes	Yes	Yes	Yes	No	Yes	Yes	No	Fixed-term contracts prohibited for permanent tasks?		RS DAT/
No limit	No limit	No limit	No limit	12	48	No limit	No limit	24	24	No limit	No limit	No limit	12	24	No limit	36	18	No limit	Maximum length of fixed-term contracts (months) ^a	Difficult	
191.7	0.0	511.6	38.6	1,009.2	59.2	646.4	112.8	1,045.8	448.4	0.0	34.8	330.8	190.5	72.4	0.0	0.0	1,841.7	171.7	Minimum wage for a 19-year- old worker or an apprentice (US\$/month) ^b	Difficulty of hiring	
0.24	0.00	0.29	0.11	0.27	0.59	0.66	0.67	0.38	0.23	0.00	0.40	0.24	0.30	0.45	0.00	0.00	0.26	0.36	Ratio of minimum wage to value added per worker		
Yes	Yes	Yes	Yes	Yes	Yes	Yes	Yes	Yes	Yes	Yes	Yes	Yes	Yes	Yes	Yes	No	Yes	Yes	50-hour workweek allowed? ^c		
6.0	6.0	7.0	5.5	5.5	6.0	6.0	6.0	6.0	6.0	6.0	5.0	6.0	6.0	6.0	6.0	6.0	6.0	6.0	Maximum working days per week		
0	0	0	0	25	0	0	0	50	20	0	15	0	26	38	0	25	ω 5	0	Premium for night work (% of hourly pay) ^d	Rig	
0	150	0	50	0	0	100	0	50	0	100	100	100	26	0	50	100	0	0	Premium for work on weekly rest day (% of hourly pay) ^d	Rigidity of hours	
No	No	No	No	Yes	No	Yes	No	No	No	No	No	No	No	No	No	No	No	No	Major restrictions on night work? ^d	ours	
No	No	No	Yes	No	No	No	No	Yes	No	No	No	No	No	Yes	No	Yes	No	No	Major restrictions on weekly holiday work? ^d	-	
19.3	21.0	14.0	14.0	22.0	23.3	15.0	15.0	21.0	25.0	10.7	21.3	21.0	20.0	24.3	20.7	26.0	26.0	10.0	Paid annual leave (working days) ^e		
Yes	Yes	Yes	Yes	Yes	Yes	Yes	Yes	Yes	Yes	Yes	Yes	Yes	Yes	Yes	Yes	Yes	Yes	Yes	Dismissal due to redundancy allowed by law?		
No	No	No	Yes	Yes	Yes	Yes	Yes	No	Yes	No	Yes	Yes	No	Yes	No	Yes	Yes	No	Third-party notification if 1 worker is dismissed?		
No	No	No	Yes	No	Yes	No	No	No	No	No	No	Yes	No	No	No	Yes	Yes	No	Third-party approval if 1 worker is dismissed?	Diffic	
Yes	No	No	Yes	Yes	Yes	Yes	Yes	No	Yes	No	Yes	Yes	No	Yes	No	Yes	Yes	No	Third-party notification if 9 workers are dismissed?	ulty of re:	
No	No	No	Yes	No	Yes	No	No	No	No	No	No	Yes	No	No	No	Yes	Yes	No	Third-party approval if 9 workers are dismissed?	Difficulty of redundancy	
No	No	No	No	No	No	Yes	No	Yes	Yes	No	Yes	No	Yes	Yes	No	No	No	No	Retraining or reassignment? ^f		
No	No	No	Yes	No	No	No	No	Yes	No	No	Yes	No	No	Yes	No	No	Yes	No	Priority rules for redundancies?		
Yes	No	Yes	No	No	No	No	No	No	No	No	Yes	No	Yes	Yes	No	Yes	Yes	No	Priority rules for reemployment?		
4.0	3.7	8.7	4.3	2.1	4.3	4.0	4.3	5.3	11.6	3.0	8.7	4.3	0.0	3.2	4.3	4.3	0.0	5.8	Notice period for redundancy dismissal (weeks of salary) ^e	Redunda	
10.0	9.3	0.0	54.2	15.2	21.7	5.3	10.7	5.3	7.2	0.0	69.6	9.1	7.7	10.5	15.2	26.0	0.0	0.0	Severance pay for redundancy dismissal (weeks of salary) ^e	Redundancy cost	

Unit	Unit	Ukraine	Uganda	Turkey	Tunisia	Trini	Tonga	Togo	Time	Thailand	Tanz	Tajik	Taiw	Syria	Swit	Sweden	Swa	Surir	Sudan		
United Kingdom	United Arab Emirates	line	nda	еу	sia	Frinidad and Tobago	Ja	U	Timor-Leste	land	Tanzania	Tajikistan	Taiwan, China	Syrian Arab Republic	Switzerland	den	Swaziland	Suriname	an		
om	imirates					「obago							ш	epublic							
No	No	Yes	No	Yes	No	No	No	Yes	Yes	Yes	Yes	Yes	Yes	No	No	No	No	No	No	Fixed-term contracts prohibited for permanent tasks?	
No limit	No limit	No limit	No limit	No limit	48	No limit	No limit	48	36	No limit	No limit	No limit	12	60	120	24	No limit	No limit	48	Maximum length of fixed-term contracts (months) ^a	Difficul
1,355.1	0.0	132.2	2.3	167.5	118.9	0.0	0.0	68.0	0.0	248.5	48.1	38.3	630.2	151.6	0.0	0.0	107.5	0.0	55.5	Minimum wage for a 19-year- old worker or an apprentice (US\$/month) ^b	Difficulty of hiring
0.28	0.00	0.32	0.03	0.12	0.24	0.00	0.00	0.90	0.00	0.41	0.53	0.33	0.26	0.39	0.00	0.00	0.26	0.00	0.25	Ratio of minimum wage to value added per worker	
Yes	Yes	No	Yes	Yes	Yes	Yes	Yes	Yes	Yes	Yes	Yes	No	Yes	Yes	Yes	Yes	Yes	Yes	Yes	50-hour workweek allowed?	
6.0	6.0	5.5	6.0	6.0	6.0	6.0	6.0	6.0	6.0	6.0	6.0	6.0	6.0	6.0	6.0	5.5	5.5	6.0	6.0	Maximum working days per week	
0	0	20	0	0	0	0	0	200	25	0	თ	50	0	0	0	0	0	0	0	Premium for night work (% of hourly pay) ^d	Rigi
0	50	100	0	100	100	100	0	65	100	0	100	100	100	100	0	0	0	100	0	Premium for work on weekly rest day (% of hourly pay) ^d	Rigidity of hours
No	No	No	No	Yes	No	No	No	No	No	No	No	Yes	No	No	No	No	No	No	No	Major restrictions on night work? ^d	ours
No	Yes	No	No	No	No	No	Yes	No	No	No	No	No	No	Yes	No	Yes	No	No	No	Major restrictions on weekly holiday work? ^d	
28.0	26.0	18.0	21.0	16.0	13.0	10.0	0.0	30.0	12.0	6.0	20.0	23.3	12.0	21.7	20.0	25.0	11.0	16.0	23.3	Paid annual leave (working days) ^e	
Yes	Yes	Yes	Yes	Yes	Yes	Yes	Yes	Yes	Yes	Yes	Yes	Yes	Yes	Yes	Yes	Yes	Yes	Yes	Yes	Dismissal due to redundancy allowed by law?	
No	No	Yes	No	No	Yes	No	No	Yes	Yes	No	Yes	Yes	Yes	Yes	No	No	No	Yes	Yes	Third-party notification if 1 worker is dismissed?	
No	No	No	No	No	Yes	No	No	No	No	No	Yes	No	No	Yes	No	No	No	Yes	Yes	Third-party approval if 1 worker is dismissed?	Diffic
No	No	Yes	No	No	Yes	Yes	No	Yes	Yes	No	Yes	Yes	Yes	Yes	No	Yes	Yes	Yes	Yes	Third-party notification if 9 workers are dismissed?	ulty of re:
No	No	No	No	No	Yes	No	No	No	No	No	Yes	No	No	Yes	No	No	No	Yes	Yes	Third-party approval if 9 workers are dismissed?	Difficulty of redundancy
No	No	Yes	No	No	Yes	No	No	No	No	No	No	Yes	Yes	No	No	Yes	No	No	No	Retraining or reassignment? ^f	
No	No	Yes	No	No	Yes	Yes	No	Yes	No	No	No	Yes	No	No	No	Yes	Yes	No	No	Priority rules for redundancies?	
No	No	Yes	No	Yes	Yes	No	No	Yes	No	No	No	No	Yes	No	No	Yes	No	No	No	Priority rules for reemployment?	
5.3	4.3	8.7	8.7	6.7	4.3	6.4	0.0	4.3	4.3	4.3	4.0	8.7	3.8	8.7	10.1	14.4	5.9	0.0	4.3	Notice period for redundancy dismissal (weeks of salary) ^e	Redundancy cost
3.1	0.0	4.3	0.0	23.1	7.8	14.1	0.0	8.8	0.0	31.7	5.3	6.9	18.8	0.0	0.0	0.0	8.7	8.8	21.7	Severance pay for redundancy dismissal (weeks of salary) ^e	ncy cost

EMPLOYING WORKERS DATA

		Difficulț	Difficulty of hiring				Rigi	Rigidity of hours	ours					Diffic	ulty of re	Difficulty of redundancy				Redundancy cost	ncy cost
	-term contracts prohibited ermanent tasks?	mum length of fixed-term acts (months)ª	num wage for a 19-year- orker or an apprentice 'month) ^b	of minimum wage to added per worker	our workweek allowed? ^c	mum working days per	ium for night work hourly pay) ^d	ium for work on weekly lay (% of hourly pay) ^d	r restrictions on night ? ^d	r restrictions on weekly ay work? ^d	annual leave (working	issal due to redundancy ed by law?	party notification if rker is dismissed?	-party approval if rker is dismissed?	party notification if rkers are dismissed?	-party approval if 9 ers are dismissed?	ining or reassignment? ^f	ty rules for redundancies?	ty rules for ployment?	e period for redundancy ssal (weeks of salary) ^e	ance pay for redundancy ssal (weeks of salary) ^e
United States	No	No limit	1,244.6	0.20	Yes	6.0	0	0	No	No	0.0	Yes	No	No	No	No	No	No	No	0.0	0.0
Uruguay	Yes	No limit	363.5	0.21	Yes	6.0	0	100	No	No	21.0	Yes	No	No	No	No	No	No	No	0.0	20.8
Uzbekistan	Yes	60	40.5	0.19	Yes	6.0	50	100	Yes	No	15.0	Yes	No	No	Yes	No	Yes	Yes	No	8.7	8.7
Vanuatu	No	No limit	321.3	0.73	Yes	6.0	75	50	No	No	17.0	Yes	No	No	No	No	No	No	No	9.3	23.1
Venezuela, RB ⁹	Yes	24	356.0	0.22	Yes	6.0	30	50	Yes	No	19.3	No	n.a.	n.a.	n.a.	n.a.	n.a.	n.a.	n.a.	n.a.	n.a.
Vietnam	No	72	73.1	0.44	Yes	6.0	30	100	No	No	13.0	Yes	No	No	Yes	Yes	Yes	No	No	0.0	24.6
West Bank and Gaza	No	24	384.7	1.55	Yes	6.0	0	150	Yes	Yes	12.0	Yes	Yes	No	Yes	No	No	No	No	4.3	23.1
Yemen, Rep.	No	No limit	93.3	0.46	Yes	6.0	15	100	No	No	30.0	Yes	Yes	No	Yes	No	No	No	Yes	4.3	23.1
Zambia	No	No limit	131.7	0.59	Yes	5.5	4	100	No	No	24.0	Yes	Yes	No	Yes	No	No	No	No	4.3	46.2
Zimbabwe	No	No limit	246.5	2.43	Yes	6.0	15	100	Yes	No	22.0	Yes	Yes	Yes	Yes	Yes	Yes	No	No	13.0	69.3

a. Including renewals.
b. Economies for which 0.0 is shown have no minimum wage in the private sector.
c. For 2 months a year in case of a seasonal increase in production.
d. In case of continuous operations.
e. Average for workers with 1, 5 and 10 years of tenure.
f. Whether compulsory before redundancy.
g. Some answers are not applicable (n.a.) for economies where dismissal due to redundancy is disallowed.
Source: Doing Business database.



Acknowledgments

Doing Business would not be possible without the expertise and generous input of a network of more than 10,200 local partners, including legal experts, business consultants, accountants, freight forwarders, government officials and other professionals routinely administering or advising on the relevant legal and regulatory requirements in the 189 economies covered. Contact details for local partners are available on the *Doing Business* website at http://www.doingbusiness.org.

Data collection and analysis for Doing Business 2014 were conducted through the Global Indicators and Analysis Department under the general direction of Augusto Lopez-Claros. The project was managed by Rita Ramalho with the support of Carolin Geginat, Adrian Gonzalez, Jean Michel Lobet and Hulya Ulku. Other team members included Jean Arlet, Iana Ashchian, Pablo Baquero, Iryna Bilotserkivska, Erica Bosio, Nadine Abi Chakra, Edgar Chavez Sanchez, Rong Chen, Maya Choueiri, Catrice Christ, Santiago Croci Downes, Fernando Dancausa Diaz, Baria Nabil Daye, Marie Lily Delion, Laura Diniz, Raian Divanbeigi, Margherita Fabbri, Caroline Frontigny, Paula García Serna, Dorina Georgieva, Anushavan Hambardzumyan, Michelle-Christine Hanf, Joyce Ibrahim, Nan Jiang, Hervé Kaddoura, Olena Koltko, Magdalini Konidari, Dmitri Lohvinski, Fernanda Maretto de Barros, Betty Mensah, Frédéric Meunier, Robert Murillo, Joanna Nasr, Marie-Jeanne Ndiaye, Nadia Novik, Mikiko Imai Ollison, Jiawen Pan, Nina Paustian, Parvina Rakhimova, Morgann Courtney Ross, Valentina Saltane, Momodou Salifu Sey, Anastasia Shegay, Jayashree Srinivasan, Moussa Traoré, Julien Vilquin, Matthew Williger and Yasmin Zand. The team would especially like to acknowledge the comments and support of Melissa Johns.

The online service of the *Doing Business* database is managed by Andres Baquero Franco, Varun Doiphode, Kunal Patel, Mohan Pathapati, Vinod Thottikkatu and Hashim Zia under the direction of Preeti Endlaw. The *Doing Business 2014* outreach strategy is executed by a communications team led by Nadine Ghannam and including Hyun Kyong Lee and Sushmitha Malini Narsiah, with support from Nicole Frost and World Bank Group communications colleagues around the world.

The team is grateful for valuable comments provided by colleagues across the World Bank Group and for the guidance of World Bank Group Executive Directors. It would especially like to acknowledge the comments and guidance of Aart C. Kraay. Comments were also received from Zoubida Allaoua, Alejandro Alvarez de la Campa, Pedro Antmann, Shahin Bagirov, Carol Balkaran, Arup Banerjee, Karim Ouled Belayachi, Najy Benhassine, Alexander Berg, Charmaine Chua, Laurent Corthay, Pasquale di Benedetta, Makhtar Diop, Sylvie Dossou, Raja Roslan Effendy, Harold Epineuse, Alejandro Espinosa-Wang, Jorge Familiar Calderon, Enrique Fanta, Robert L. Floyd, Viven Foster, Samuel Freije-Rodriguez, William John Gain, Raluca Golumbeanu, Heike Gramckow, Mona Haddad, Caroline Heider, Thea Hilhorst, Giuseppe Iarossi, Moses Misach Kajubi, Clayton Bryant Kerswell, Jeni Klugman, Jonathan Koh Tat Tsen, Arvo Kuddo, Anjali Kumar, Grace Lee, Philippe Le Houérou, Anne-Marie Leroy, Larisa Leshchenko, Andres Martinez, Gerard McLinden, Maria Cristina Mejia, Philippe de Meneval, Trimor Mici, Andrei Mikhnev, Fredesvinda Fatima Montes, Connel Mottley, Thomas Moullier, Brian G. Mtonya, Cyril Muller, Cecile Niang, Alban Pruthi, Sexavet Qarayev, Bikki Randhawa, David Robalino, Jaime Saavedra-Chanduvi, Frederico Gil Sander, Shalini Sankaranarayan, Shahrol Anuwar Sarman, Jordan Z. Schwartz, Rick Scobey, Harris Selod, Harjinder Singh-Atwal, Andrew Stone, Mark Sundberg, Roberto Tarallo, Laura Tuck, Hasan A. Tuluy, Mahesh Uttamchandani, Tunc Tahsin Uyanik, Maria Vagliasindi, Michael Thomas Willcock, Hoshin Won and Nikole Catalina Zamudio. The paying taxes project was conducted in collaboration with PwC, led by John Preston. The development of the getting electricity indicators was financed by the Norwegian Trust Fund.

Paul Holtz and Alison Strong edited the manuscript. The Word Express, Inc. designed the report and the graphs.

Quotations in this report are from *Doing Business* local partners unless otherwise indicated. The names of those wishing to be acknowledged individually are listed below. The global and regional contributors listed are firms that have completed multiple surveys in their various offices around the world.

GLOBAL CONTRIBUTORS

Advocates for International Development Allen & Overy LLP American Bar Association, Section of International Law BAKER & MCKENZIE CLEARY GOTTLIEB STEEN & HAMILTON LLP DENTONS DLA PIPER ERNST & YOUNG IUS LABORIS, ALLIANCE OF LABOR, EMPLOYMENT, BENEFITS AND PENSIONS LAW FIRMS KPMG LAW SOCIETY OF ENGLAND AND WALES Lex Mundi, Association of Independent Law Firms Mayer Brown PANAI PINA PwC^{1} RUSSELL BEDFORD INTERNATIONAL SDV INTERNATIONAL LOGISTICS

REGIONAL CONTRIBUTORS

A.P. MOLLER-MAERSK GROUP ASSOCIATION OF CONSUMER CREDIT INFORMATION SUPPLIERS (ACCIS) CABINET JOHN W. FFOOKS & CO. DFDI GIDE LOYRETTE NOUEL, MEMBER OF LEX MUNDI GLOBALINK TRANSPORTATION & LOGISTICS WORLDWIDE LLP GRATA LAW FIRM RAPOSO BERNARDO & ASSOCIADOS SORAINEN TALAL ABU-GHAZALEH LEGAL (TAG-LEGAL) TRANSLINION INTERNATIONAL

Rashid Ibrahim

PwC. NETWORK

Sanzar Kakar

COMPANY

AGENCY

Gul Pacha

Tamsil Rashid

Abdul Rahim Saeedi

AGENCY

OASEM

Khalid Mafton

Khalid Massoudi

Tali Mohammad

Shekeeb Nessar

A.F. Ferguson & Co., Chartered

AFGHANISTAN FINANCIAL SERVICES, LLC

Mohammed Masood Khwaja

Da Afghanistan Breshna Sherkat

MINISTRY OF COMMERCE AND INDUSTRY

Gaurav Lekh Raj Kukreja

AFGHAN CONTAINER TRANSPORT

Massoudi Legal Consultancy

AFGHANISTAN INVESTMENT SUPPORT

Da Afghanistan Breshna Sherkat

AFGHANISTAN INVESTMENT SUPPORT

Afghanistan International Bank

ACCOUNTANTS, A MEMBER FIRM OF

AFGHANISTAN

INDEPENDENT JOINT ANTI-CORRUPTION MONITORING AND EVALUATION COMMITTEE

KABUL MUNICIPALITY

Mirza Tagi Ud Din Ahmad A.F. FERGUSON & CO., CHARTERED ACCOUNTANTS, A MEMBER FIRM OF PwC NETWORK

Mohammad Zarif Alam Stanikzai AFGHAN BAR ASSOCIATION

Mirwais Alami DA AFGHANISTAN BRESHNA SHERKAT

Raiyt Alamyar DA AFGHANISTAN BANK

Khwaja Shaheryar Aziz A.F. FERGUSON & CO., CHARTERED Accountants, a member firm of PwC network

Nadia Bazidwal MINISTRY OF COMMERCE AND INDUSTRY

Amanda Galton ORRICK, HERRINGTON & SUTCLIFFE LLP

Sayed Jawid Hashemi MASSOUDI LEGAL CONSULTANCY Saduddin Haziq

AFGHAN UNITED BANK

Tariq Ahmad Sarfaraz Ministry of Commerce and Industry

Richard Scarth PROPERTY CONSULTING AFGHANISTAN

Khalil Sediq Afghanistan International Bank

Said Mubin Shah AFGHANISTAN INVESTMENT SUPPORT AGENCY

Mohammad Ibrahim Shams AFGHANISTAN INVESTMENT SUPPORT AGENCY

Asiyah Sharifi AFGHANISTAN FINANCIAL SERVICES, LLC

Sharifullah Shirzad DA AFGHANISTAN BANK

Haris Syed Raza MAERSK & SAEMARINE

Najibullah Wardak MINISTRY OF FINANCE

Abdul Saleem Wazirv WAZIRY GLOBAL CONSTRUCTION PROJECTS Mohammadi Khan Yaqoobi Da Afghanistan Bank

ALBANIA

FRNST & YOUNG KUEHNE + NAGELLTD MANETCI (MANE TRADING CONSTRUCTION & INVESTMENT) WOLE THEISS

Eduard Ahmeti Boga & Associates Tirana Artur Asllani

TONUCCI & PARTNERS Sabina Baboci Kalo & Associates

Redian Basha A&B BUSINESS CONSULTING

Ledia Beçi Нохна, Йемі & Нохна

Artan Bozo Bozo & Associates Law Firm

Jori Bregasi Нохна, Мемі & Нохна

Alban Caushi Kalo & Associates

Ina Curri PWC ALBANIA

llir Daci OPTIMA LEGAL AND FINANCIAL

Sajmir Dautaj TONUCCI & PARTNERS

Erinda Duraj Bozo & Associates Law Firm

Sokol Elmazaj BOGA & ASSOCIATES TIRANA

Alba Fagu BANK OF ALBANIA

Lisjana Fusha ALB BB AUDITING SHPK -CORRESPONDENT OF RUSSELL BEDFORD INTERNATIONAL

Lorena Gega PWC ALBANIA

Eduart Gjokutaj

AL-TAX CENTER MINISTRY OF COMMERCE AND INDUSTRY Valbona Gjoncari

BOGA & ASSOCIATES TIRANA 1. PwC refers to the network of member firms of PricewaterhouseCoopers International Limited (PwCIL), or, as the context requires, individual member firms of the PwC network, Each

or omissions of any other member firm nor can it control the exercise of another member firm's professional judgment or bind another member firm or PwCIL in any way

member firm is a separate legal entity and does not act as agent of PwCIL or any other member firm. PwCIL does not provide any services to clients. PwCIL is not responsible or liable for the acts or omissions of any of its member firms nor can it control the exercise of their professional judgment or bind them in any way. No member firm is responsible or liable for the acts

Shirli Gorenca Kalo & Associates

Mateo Gosnishti ALB BB AUDITING SHPK -CORRESPONDENT OF RUSSELL BEDFORD INTERNATIONAL

Emel Haxhillari KALO & ASSOCIATES

Blerina Hilaj A&B BUSINESS CONSULTING

Shpati Hoxha

Нохна, Мемі & Нохна

Elona Hoxhaj Boga & Associates Tirana

Xhet Hushi

Kalo & Associates Evis Iani

DRAKOPOLILOS LAW FIRM Evandro Janka

Bozo & Associates Law Firm Ilir Johollari

Нохна Мемі & Нохна

Miranda Kapllani BENIMPEX & CO.

Frlind Kodhelai BOGA & ASSOCIATES TIRANA

Sabina Lalaj BOGA & ASSOCIATES

Renata Leka BOGA & ASSOCIATES TIRANA

Loreta Loli ALBAKONTROLL

Andi Memi

Нохна, Мемі & Нохна Aigest Milo

Kalo & Associates Enio Minxhozi

Kalo & Associates

Loreta Peci PWC ALBANIA

Florian Piperi OPTIMA LEGAL AND FINANCIAL

Eng Shpresa Prodani DYRRAHSPED SH.P.F

Artila Rama Boga & Associates Tirana

Loriana Robo Kalo & Associates

Ergis Sefa ERG MANAGERIAL

Enkelejd Seitllari KALO & ASSOCIATES

Ardiana Shehi Kalo & Associates

Alban Shehri **AI BAKONTROLL**

Nives Shtylla KALO & ASSOCIATES

Elda Shuraja Нохна, Мемі & Нохна

Majlinda Sulstarova TONUCCI & PARTNERS

Besa Tauzi Boga & Associates Tirana Ketrin Topciu

Bozo & Associates Law Firm Ened Topi

Boga & Associates Tirana Fioralba Trebicka Нохна, Мемі & Нохна

Alketa Uruçi Boga & Associates Tirana

Gerhard Velaj BOGA & ASSOCIATES TIRANA Silva Velaj

Boga & Associates Tirana Selena Ymeri Нохна, Мемі & Нохна Enida Zeneli

Bozo & Associates Law Firm

ALGERIA

DELOITTE ALGÉRIE Branka Achari-Djokic BANQUE D'ALGÉRIE Salima Aloui Law Firm Goussanem & Aloui Mohamed Atbi Etude Notariale Mohamed Atbi Samir Benslimane

CABINET BENSLIMANE Adnane Bouchaib

BOUCHAIB LAW FIRM

Amin Bouhaddi ENTREPRISE BOUHADDI Ryad Chabouni

NSC MAGHREB

Alain Chedal Landwell & Associés

Mohamed Dhif Centre National du Registre du COMMERCE

Said Dib BANQUE D'ALGÉRIE

Souhila Djamouh Chaib CARINET DIAMOUH

Samir Hadj Ali MAZARS ALGERIA

Bachir Khodja

NSC MAGHREB

Samira Lalig

Karine Lasne

Vincent Lunel

GLOBAL ASSISTANCE

SNC KHODJA & CO.

Raffa Hakim Lakhdar

Mohamed Lakroum

Landwell & Associés

LANDWELL & ASSOCIÉS

Abdelaziz Mahsas

Générale des Impôts

GHELLAL & MEKERBA

Mourad Seghir

GHELLAL & MEKERBA

Benabid Mohammed Tahar

Angola Customs National

CARINET MOHAMMED TAHAR BENARID

STUDIO A

ANGOLA

DIRECTORATE

Sid-Ahmed Mekerba

Hamid Ould Hocine

LEFÈVRE PELLETIER & Associés

MINISTÈRE DES FINANCES - DIRECTION

Mustapha Hamdane MUSTAPHA HAMDANE LAW OFFICE

Goussanem Khaled LAW FIRM GOUSSANEM & ALOUI

José Miguel Puccinelli Estudio Beccar Varela

María Clara Puiol

ALFARO ABOGADOS

Miguel Remmer

Armando Ricci

Sebastián Rodrigo

Andrés Sebastián Rojas

ESTUDIO BECCAR VARELA

Fernanda Sabbatini

Luz María Salomón

J.P. O'FARRELL ABOGADOS

Mariela Alejandra Sas

Maria Florencia Sota Vazquez

DANIEL INTILE & ASOC. - MEMBER OF

Edesur Electricidad Distribuidora

RUSSELL BEDEORD INTERNATIONAL

M. & M. BOMCHIL

ALFARO AROGADOS

Pablo Staszewski

STASZEWSKI & ASSOC.

Adolfo Tombolini

María Paola Trigiani

Nicolás Usandivaras

Negri, Busso & Fariña

Emilio Beccar Varela

ESTUDIO BECCAR VARELA

Planosnet.com Consultoria

& PEÑA ROBIROSA ABOGADOS

Joaquín Emilio Zappa

J.P. O'FARRELL ABOGADOS

LOGICON DEVELOPMENT LLC

STATE REVENUE COMMITTEE OF THE

GOVERNMENT OF THE REPUBLIC OF

MINISTRY OF URBAN DEVELOPMENT

Armen Alaverdyan

Ruzan Alaverdyan

Karen Arabyan

Sedrak Asatryan

MINISTRY OF FCONOMY

CENTRAL BANK OF ARMENIA

INVESTMENT LAW GROUP LLC

David Babasyan

Albert Babayan

MINISTRY OF FCONOMY

Karapet Badalyan

PRUDENCE LEGAL

Sayad Badalyan

CONCERN-DIALOG LAW FIRM

AMBER CAPITAL

Lilit Avenyan

RATTAGAN, MACCHIAVELLO AROCENA

ZANG, BERGEL & VIÑES ABOGADOS

Abraham Viera

MUNICIPAL

Paz Villamil

Saúl Zang

Carlos Zima

ARMENIA

ARMENIA

Anna Abovvan

PWC ARGENTINA

ALFARO ABOGADOS

Victoria Tuculet

Susana Urresti

SUR S.A.

WIENER SOTO CAPARRÓS

ALFARO ABOGADOS

WIENER SOTO CAPARRÓS

Ignacio Questa Etcheberry

Federico, José Reibestein

ZANG, BERGEL & VIÑES ABOGADOS

REIBESTEIN & ASOCIADOS

ESTUDIO BECCAR VARELA

BANCO NACIONAL DE ANGOLA

Ernst & Young Lourdes Caposso Fernandes & Associados

Sika Awoonor Global Choice Angola, Lda

Gilberto Buanga Silva CCBS Advogados Nelson Couto Cabral CCBS Advogados

Alexandre Caldas Menezes

Pedro Calixto PwC Angola

Guilherme Carreira Soares Da Costa Vitor Carvalho

Vitor Carvalho & Associados

Anacleta Cipriano

Miguel Coutinho KPMG Patricia Dias AVM Advogados

Luís Ferreira On Corporate

Pedro José Filipe Mbandango Guiché Único de Empresa

Fátima Freitas Fátima Freitas Advogados

Francisco Goes Pinheiro AVM Advogados

Berta Grilo FBL Advogados

Victor Leonel Ordem dos Arquitectos

Catarina Levy Osório Angola Legal Circle

Guiomar Lopes

Teresinha Lopes FBL Advogados

João Machado PwC ANGOLA

Arlete Maia CFA Firma de Advogados

Guirec Malfait SDV Logistics

Ulanga Gaspar Martins Banco Privado Atlântico

Carlos Martins Lopes KPMG

Arcelio Matias Arcélio Inácio de Almeida Matias - Ardja-Prestação de Serviços e Consultoria, Lda

Nicole Mendes Vitor Carvalho & Associados

Itweva Nogueira CFA Firma de Advogados

Eduardo Paiva PwC Angola

Tiago Pereira Monteiro AVM Advogados

Djamila Pinto de Andrade FBL Advogados

Nair Pitra CFA Firma de Advogados

Luis Filipe Pizarro AG & LP Escritório de Advogados

Helena Prata Angola Legal Circle João Robles F. Castelo Branco & Associados Antonio Sanchez *EDEL-EP* Beatriz Calcida Soares

Catumbela Conservatória do Registro Predial de Luanda (1ª Secção) Cristina Teixeira

PwC Angola N'Zinga Teixeira Jasse AG & LP Escritório de Advogados Kiluange Tiny CFA Firma de Advogados Ludmilo Tiny

NTA - NORONHA TINY ADVOGADOS N'Gunu Tiny CFA FIRMA DE ADVOGADOS Antônio Vicente Marques AVM Apvogados

ANTIGUA AND BARBUDA

Ricki Camacho Antigua & Barbuda Intellectual Property & Commerce Office (ABIPCO) Eleanor R. Clark

CLARKE & CLARKE Neil Coates

PwC Antigua

Terence Dornellas Consolidated Maritime Services

Vernon Edwards Jr. Freight Forwarding & Deconsolidating

John Fuller *John E. Fuller* & Co. Robert Giraldo

CaribTrans Lisa M. John Weste Thomas, John & Co.

номая, јонк & Со. Hugh C. Marshall Marshall & Co.

Jason Peters

ANTIGUA PUBLIC UTILITY AUTHORITY Girvan Pigott ANTIGUA PUBLIC UTILITY AUTHORITY Septimus A. Rhudd

RHUDD & Associates Stacy A. Richards-Anjo Richards & Co.

Steadroy Roach Antigua Public Utility Authority Andrea Roberts

Roberts & Co. Cathrona Samuel

Antigua Public Utility Authority Patricia Simon-Forde Chambers Patricia Simon-Forde

Frederick Southwell Development Control Authority

Arthur Thomas Тномаs, Јонл & Со.

Marsha Thomas

PwC Antigua Charles Walwyn PwC Antigua

Marietta Warren Interfreight Ltd.

Hesketh Williams MINISTRY OF LABOR Oliver Woollard

CARIBBEAN CURRENT

ARGENTINA

Ignacio Acedo Gonzalez & Ferraro Mila Fernando Aguinaga Zang, Bergel & Viñes Abogados

Javier Alegria Estudio Alegria Buey Fernandez Fissore Montemerlo

Lisandro A. Allende Brons & Salas Abogados Marina Altieri De Dios & Goyena Abogados

Consultores Ignacio E. Aramburu

Estudio Moltedo

Luis Arana Tagle Negri, Busso & Fariña

Tomás M. Araya M. & M. Вомсни

Natalia Artmann

Alfaro Abogados Ariadna Artopoulos

M. & M. Вомсніг Alejo Baca Castex

G. Breuer Vanesa Balda

Vitale, Manoff & Feilbogen

Ricardo Balestra M. & M. Вомсні

Néstor J. Belgrano Nicolás Belgrano

Sebastián Bittner JEBSEN & CO.

Ignacio Fernández Borzese Luna Requena & Fernández Borzese Tax Law Firm

Maria Sol Boselli Estudio Alegria Buey Fernandez

Fissore Montemerlo Iván Burín Zang, Bergel & Viñes Abogados

Adriana Paola Caballero Wiener Soto Caparrós

María Soledad Capozzi Quattrini, Laprida & Asociados

Federico Carenzo Leonhardt, Dietl, Graf & von der Fecht

Mariano E. Carricart Badeni, Cantilo, Laplacette & Carricart

Luciano Cativa Luna Requena & Fernández Borzese Tax Law Firm

Pablo L. Cavallaro Estudio Cavallaro Abogados Guadalupe Cores

Quattrini, Laprida & Asociados Roberto H. Crouzel

Estudio Beccar Varela María Amalia Cruz

Zang, Bergel & Viñes Abogados Valeria D'Alessandro

Marval, O'Farrell & Mairal, member of Lex Mundi

Nicolás de Ezcurra Estudio Beccar Varei A

Oscar Alberto del Río Central Bank of Argentina

Andrés Edelstein PwC Argentina

Joaquín Eppens Echague Fiorito Murray & Diaz Cordero

Daniel Escolá Quattrini, Laprida & Asociados Juan M. Espeso

JEBSEN & CO. Pablo Ferraro Mila GONZALEZ & FERRARO MILA Diego M. Fissore G. Breuer

Victoria Funes Martín Gastaldi Estudio Beccar Varela

Juan Jose Glusman

Rosalina Goñi Moreno

PwC Argentina

Sandra S. Guillan

CONSULTORES

Daniel Intile

Martín Jebsen

Bruna Kruger

JEBSEN & CO.

CONSULTORES

Sofía Harilaos

Gabriela Hidalgo

STASZEWSKI & ASSOC

Javier M. Gattó Bicain Candioti Gatto Bicain & Ocantos

Giselle Rita Geuna ALFARO ABOGADOS

QUATTRINI, LAPRIDA & ASOCIADOS

QUATTRINI, LAPRIDA & ASOCIADOS

DANIEL INTILE & ASOC. - MEMBER OF

RUSSELL BEDEORD INTERNATIONAL

DE DIOS & GOYENA ABOGADOS

Federico Hernán Laprida

& PEÑA ROBIROSA ABOGADOS

Bastiana Locurscio

ESTUDIO BECCAR VARELA

Juan Manuel Magadan

María Lucila Marchini

Estudio Beccar Varela

Soledad Matteozzi

Alfaro Abogados

ALFARO ABOGADOS

Candioti Gatto Bicain

Maria Fernanda Mierez

CENTRAL BANK OF ARGENTINA

FIORITO MURRAY & DIAZ CORDERO

Damián Mauricio Najenson

Alfredo Miguel O'Farrell

MEMBER OF LEX MUNDI

Gabriela Orsini

Sentido Común

Paula Oviedo

Inés Poffo

Negri, Busso & Fariña

Alejandro Poletto

ESTUDIO BECCAR VARELA

Gonzalo Oliva Beltran

Marval, O'Farrell & Mairal,

Llerena Amadeo, Dondo & Oliva

ZANG, BERGEL & VIÑES ABOGADOS

Estudio Beccar Varela

José Oscar Mira

Jorge Miranda

Pablo Murray

ESTUDIO SPOTA

BFITRÁN

CLIPPERS S.A

Pedro Mazer

Julian Melis

& OCANTOS

Edesur Electricidad Distribuidora

Dolores Madueño

Lucas Loviscek

JEBSEN & CO.

PWC ARGENTINA

Daniel Martini

SLIR S.A

QUATTRINI, LAPRIDA & ASOCIADOS

RATTAGAN, MACCHIAVELLO AROCENA

DE DIOS & GOYENA ABOGADOS

Armen Baghdasaryan Armadel Consulting

Vardan Bezhanyan Law Faculty, Yerevan State University

Abgar Budaghyan Public Services Regulatory Commission of Armenia

Artyom Chakhalyan Logicon Development LLC

Kristina Dudukchyan *KPMG*

Aikanush Edigaryan Trans-Alliance

Koryun Gevorgyan Ministry of Economy

Levon Gevorgyan Harutiunian & Partners Law Firm

Vahe Ghavalyan Paradigma Armenia CJSC

Arsen Ghazaryan Union of Manufacturers and Businessmen (Employers) of Armenia

Hayk Ghazazyan KPMG

Suren Gomtsyan Concern-Dialog Law Firm

Armenia

Armine Grigoryan The State Committee of the Real Property Cadastre of the Government of the Republic of

Narek Grigoryan The State Committee of the Real Property Cadastre of the Government of the Republic of Armenia

Tigran Grigoryan Ameria Group CJSC

Sargis H. Martirosyan Trans-Alliance

Alla Hakhnazaryan Legelata

Gevorg Hakobyan Concern-Dialog Law Firm

Haik Harutiunian Harutiunian & Partners Law Firm

Davit Harutyunyan PwC Armenia

Artak Hovakimyan Big Energo LLC

Andreas Hovhannisyan FINTECHAUDIT

Hovhannes Hovhannisyan The State Committee of the Real Property Cadastre of the Government of the Republic of Armenia

Isabella Hovhannisyan EBRD Business Support Office

Davit Iskandaryan Converse Bank CJSC

Paruyr Jangulyan Ministry of Economy

Vahram Jotyan Gosselin

Vahe G. Kakoyan Investment Law Group LLC

Arshak Karapetyan Investment Law Group LLC

Andranik Kasaryan Republic of Armenia Yerevan Municipality

Hakob Khachatourian

Karen Khachaturyan The State Committee of the Real Property Cadastre of the Government of the Republic of Apmenia

Marine Khchoyan Logicon Development LLC

Liana Kirakosyan Nelly Kirakosyan Central Bank of Armenia

Suren Kocharyan

Ameria Group CJSC Tigran Kocharyan Compact Real Estate Agency LLC

Arayik Kurdyan Republic of Armenia Yerevan

Municipality Gor Margaryan

Legelata Hovhannes Matevosvan

LEGELATA

Lilit Matevosyan PwC Armenia

Arsen Matikyan CMA CGM

Robin McCone PwC Georgia

Armen Melkumyan Fidelity Consulting CJSC

Eduard Mesropyan

JINJ Ltd. Vahe Movsisyan Investment Law Group LLC

Ashot Musayan The State Committee of the

Real PROPERTY CADASTRE OF THE GOVERNMENT OF THE REPUBLIC OF ARMENIA Narine Nersisyan

PwC Armenia Nerses Nersisyan

PwC Armenia Artur Nikoyan

Trans-Alliance Aram Orbelyan

MINISTRY OF JUSTICE Karen Petrosyan

Investment Law Group LLC Naira Petrosyan

Paradigma Armenia CJSC Vahe Petrosyan

LOGICON DEVELOPMENT LLC Aram Poghosyan

GRANT THORNTON LLP Hayk Pogosyan Arsarqtex LLC

Vahagh Rostomyan The State Committee of the Real Property Cadastre of the Government of the Republic of

Armenia Suren Sahakyan Sahakyanshin CJSC

Ruben Shahmuradyan Comfort R&V

Gayane Shimshiryan Aleksey Sukoyan

Court of First Instance Hakob Tadevosyan

Grant Thornton LLP Arsen Tavadyan

Ter-Tachatyan Legal and Business Consulting

Armen Ter-Tachatyan Ter-Tachatyan Legal and Business Consulting Hovhannes Toroyan Ameria Group CJSC Arman Yesavan

Alfa System Technologies

Liana Yordanyan Ter-Tachatyan Legal and Business Consulting

Aram Zakaryan ACRA Credit Bureau

AUSTRALIA

DLA Piper Treasury of Australia Veda Advantage

Carol Basili Marque Lawyers

Jacinta Bishop Marque Lawyers

Lynda Brumm

PwC Australia David Buda RBHM Commercial Lawyers

Christopher Camillin Holman Webb Lawyers

Greg Channell Department of Lands

Gaibrielle Cleary Gould Ralph Pty Ltd. – member of Russell Bedford International

Mark Dalby Office of State Revenue, NSW Treasury

Chaz Dheer Marque Lawyers

Robert Downing Macpherson + Kelley Lawyers

Karen Evans-Cullen Clayton Utz, member of Lex Mundi

Ian Humphreys Ashurst LLP

Jennifer Ingram CLAYTON UTZ, MEMBER OF LEX MUNDI

John Karantonis Clayton Utz, member of Lex Mundi

Morgan Kelly Ferrier Hodgson Limited

David Larish King & Wood Mallesons

John Lobban Ashurst LLP

Suzy Madar King & Wood Mallesons

John Martin THOMSON PLAYFORD Melody Martin

Ashurst LLP Mitchell Mathas

Norton Rose Fulbright

Nicholas Mavrakis Clayton Utz, member of Lex Mundi

Des Mooney Department of Lands

Patricia Muscat PwC Australia

Claudia Newman-Martin KING & WOOD MALLESONS

Kylie Parker Logicca Chartered Accountants

Meredith Paynter King & Wood Mailesons

Mark Pistilli Clifford Chance Garry Pritchard Emil Ford Lawyers John Reid Office of State Revenue, NSW Treasury Bob Ronai Import-Export Services Pty. Ltd.

Marisha Steinberg

Damian Sturzaker

MARQUE LAWYERS

Owen Thomas

CLIFFORD CHANCE

Rosie Thomas

Simon Truskett

AUSTRIA

KSV 1870

Georg Bahn

SCHOENHERR

PwC Austria

Martin Eckel

Agnes Eigner

Tibor Fabian

Julian Feichtinger

Ferdinand Graf

Andreas Hable

Friedrich Helml

Tina Hausensteiner

GMBH

GмвH

GMBH

Peter Czajkowski

TRANSOCEAN SHIPPING

TAYLOR WESSING ENWC

Rechtsanwälte GmbH

NATLACEN WALDERDORFF CANCOLA

BRANDSTETTER PRITZ & PARTNER

BINDER GRÖSSWANG RECHTSANWÄLTE

CHSH Cerha Hempel Spiegelfeld Hlawati, member of Lex Mundi

GRAF & PITKOWITZ RECHTSANWÄLTE

BINDER GRÖSSWANG RECHTSANWÄLTE

BPV HÜGEL RECHTSANWÄLTE OG

SCWP Schindhelm Austria

RA Dr. Alexander Hofmann, LL.M.

Koehler, Kaindl, Duerr & Partner,

Alexander Hofmann

Armin Immervoll

MINISTRY OF FINANCE

CIVIL LAW NOTARIES

Alexander Klauser

Brauneis Klauser Prändl

Freshfields Bruckhaus Deringer

INTERNATIONAL LOGISTIC GATEWAY

Rechtsanwälte GmbH

Christian Koettl

Rudolf Krickl

PWC ALISTRIA

Peter Madl

Schoenherr

Barbara Luger

Gerald Mitteregger

MINISTRY OF FINANCE

Rudolf Kaindl

Thomas Bareder

Constantin Benes

Georg Brandstetter

KING & WOOD MALLESONS

King & Wood Mallesons

Clemens Baerenthaler

Rechtsanwälte GmbH

DLA PIPER WEISS-TESSBACH

Freshfields Bruckhaus Deringer

OESTERREICHISCHE NATIONAL BANK

Brandstetter Pritz & Partner

Bruno Clemente Palma

CLAYTON UTZ, MEMBER OF LEX MUNDI

Gerhard Muggenhuber BEV - Federal Office of Metrology

BPV HÜGEL RECHTSANWÄLTE OG

FRESHFIELDS BRUCKHAUS DERINGER

Oesterreichische National Bank

CHSH CERHA HEMPEL SPIEGELFELD

Hlawati, member of Lex Mundi

BPV HÜGEL RECHTSANWÄLTE OG

GRAF & PITKOWITZ RECHTSANWÄLTF

& SURVEYING

Elke Napokoj

Felix Neuwirther

Martin Oppitz

Christopher Peitsch

Christian Pöchlinger

Barbara Pogacar

Martina Raczova

Georg Schima

IUS LABORIS

GMRH

GмвН

GMRH

IUS LABORIS

Lukas A Weber Brauneis Klauser Prändl

Jakob Weinrich

GMBH

Rechtsanwälte GmbH

Elisabeth Zehetner

Thomas Zottl

AZERBAIJAN

PwC Azerbaijan

Elnur Aliyev

Sevinj Aliyeva

Jamil Alizada

Ismail Askerov

MGB LAW OFFICES

Iftixar Axundov

MINISTRY OF TAXES

Anar Baghirov

Samir Balayev

Unibank

Esmer Atakishiyeva

Azerbaijan Global Logistic

BHM BAKU LAW CENTRE LLC

MGB LAW OFFICES

Parviz Abdullayev

Aliagha Akhundov

KUNZ SCHIMA WALLENTIN

Stephan Schmalzl

Ernst Schmidt

HALPERN & PRINZ

Günther Sedlacek

Thomas Strassner

Thomas Trettnak

Wolfgang Vanas

Birgit Vogt-Majarek

KUNZ SCHIMA WALLENTIN

RECHTSANWÄLTE OG, MEMBER OF

BINDER GRÖSSWANG RECHTSANWÄLTE

ALISTRIAN CHAMBER OF COMMERCE

FRESHFIELDS BRUCKHAUS DERINGER

BAKER & MCKENZIE - CIS, LIMITED

BAKER & MCKENZIE - CIS, LIMITED

BHM BAKU LAW CENTRE LLC

RECHTSANWÄLTE OG, MEMBER OF

GRAF & PITKOWITZ RECHTSANWÄLTE

OESTERREICHISCHE NATIONAL BANK

Teresa Steininger Graf & Pitkowitz Rechtsanwälte

ORRICK, HERRINGTON & SUTCLIFFE LLP

CHSH CERHA HEMPEL SPIEGELFELD

GRAF & PITKOWITZ RECHTSANWÄLTE

Hlawati, member of Lex Mundi

PwC Austria

GмвH

Johanna Cronin BHM Baku Law Centre LLC

Zaur Fatizadeh Ministry of Taxes

Simuzar Feyzullayeva BAKER & MCKENZIE – CIS, LIMITED Rustam Gasimov

Baker & McKenzie – CIS, Limited Sevil Gasimova

Baker & McKenzie – CIS, Limited Abbas Guliyev Baker & McKenzie – CIS, Limited

Arif Guliyev PwC Azerbayan

Shaban Gurbanov BM Morrison Partners Law Firm

Gulnar Gurbanova BHM Baku Law Centre LLC

Elchin Habibov Central Bank of Azerbaijan

Samir Hadjiyev GRATA Law Firm

Ilkin Hasanov Ministry of Taxes

Gunel Hasanzade GRATA Law Firm

Nijat Huseynov Leale International

Zaur Huseynov OJSC Bakielektrikshebeke

Jeyhun Huseynzada PwC Azerbaijan

Idris Isayev The State Social Protection Fund

Ulvia Jabbarova *DemirBank* Ummi Jalilova

GRATA Law Firm

BAKER & MCKENZIE - CIS, LIMITED Emin Karimov

Fuad Karimov KERMUR Specialized Bureau of Advocates

Gunduz Karimov Baker & McKenzie – CIS, Limited

Ferid Madatli BM Morrison Partners Law Firm

Kamal Mamedzade Dentons

Elshad Mammadov Leale International

Daniel Matthews BAKER & McKENZIE – CIS, LIMITED Rauf Memmedov

States Customs Committee Farhad Mirzayev

BM Morrison Partners Law Firm Ruslan Mukhtarov

BM Morrison Partners Law Firm Movlan Pashavev

PwC Azerbaijan

Leyla Safarova Baker & McKenzie – CIS, Limited

Natig Shirinov MINISTRY OF TAXES

Sona Taghiyeva Dentons

Anar A. Umudov Alibi Professional Legal & Consulting Services

Yagub Zamanov GRATA Law Firm

Ulvia Zeynalova-Bockin Dentons BAHAMAS, THE

Bryan A. Ginton Clinton, Sweeting, O'Brien David F. Allen Bahamas Law Chambers L. Gerard Archer Taylor Industries Ltd.

Natasha Bosfield Lennox Paton

Ricardo Bow Callenders & Co

Llewellyn V. Boyer-Cartwright Callenders & Co Dayrrl Butler Moore Stephens Butler & Taylor Chartered Accountants and Business Advisors

Cheryl D. Cartwright Callenders & Co Clyde Cartwright

CARTY'S ELECTRICAL SERCICES Wayde A. Brenford Christie LORD ELLOR & CO. Craig G. Delancy

MINISTRY OF WORKS & TRANSPORT Amos J. Ferguson Jr. Ferguson Associates & Planners

Michael Forsythe

IMPORT EXPORT BROKERS LTD. Wendy Forsythe

IMPORT EXPORT BROKERS LTD. Vann P. Gaitor

Higgs & Johnson Cathleen Hassan

Johnson-Nassan & Co Colin Higgs Ministry of Works & Transport Lester J. Mortimer Jr. Callenders & Co

Portia Nicholson Higgs & Johnson Andrew G.S. O'Brien II Glinton, Sweeting,O'Brien Law

Lindsy Pinders Pinders Customs Brokerage

Chad D. Roberts CALLENDERS & CO

Sophie Rolle Lennox Paton

Castino D. Sands LENNOX PATON

Rochelle Sealy PwC Ванамаs

Kevin Seymour PwC Bahamas

Jody Wells Lennox Paton

BAHRAIN

Electricity & Water Authority Frnst & Young

Najma Abdul-Redha Hassan Ministry of Municipalities and LIBBAN PLANNING

Talal Al Ayoobi Talal Abu Ghazaleh Legal (TAG-

Legal) Eman Al Haji Talal Abu Ghazaleh Legal (TAG-

Legal) Reem Al Mahroos Charles Russell LLP

Zeenat Al Mansoori Zeenat Al Mansoori & Associates BANGLADESH

Reem Al Rayes ZEENAT AL MANSOORI & ASSOCIATES

HASSAN RADHI & ASSOCIATES

Mohamed Al-Ahmadi

Ebtihal Al-Hashimi

Haider Al-Noaimi

ENGINEERING BUREAU

Michael Durgavich

CHARLES RUSSELL LLP

LEGAL CONSULTANTS

Shaji Alukkal

Simon Green

Oavs H. Zu'hi

Ken Healv

PWC BAHRAIN

Brian Howard

Hessa Hussain

Urban Planning

Essa Jawahery

Ebrahim Karolia

PW/C RAHRAIN

Brian Kelleher

TROWERS & HAMIINS

Omar Manassaki

LEGAL CONSULTANTS

Trowers & Hamlins

Legal Consultants

Hassan Ali Radhi

Naiib F. Saade

Nicolas Mantis

PwC Bahrain

Eman Omar

Saifuddin Mahmood

HASSAN RADHI & ASSOCIATES

711'RI & PARTNERS ATTORNEYS &

Abdul-Hag Mohammed

ZU'BI & PARTNERS ATTORNEYS &

HASSAN RADHI & ASSOCIATES

MINISTRY OF INDUSTRY & COMMERCE

ASAR - AL RUWAYEN & PARTNERS

MOHAMED SALAHUDDIN CONSULTING

ZU'BI & PARTNERS ATTORNEYS &

Hameed Yousif Rahma

Thamer Salahuddin

Engineering Bureau

Hamza Saleem

LEGAL CONSULTANTS

LEGAL CONSULTANTS

LEGAL CONSULTANTS

Baiju Thomas

AGILITY LOGISTICS

Hatim S. Zu'hi

Legal Consultants

Esmond Hugh Stokes

Claus Schmidt

PANALPINA GUILE

Cecile Scaros

Trowers & Hamlins

The Benefit Company

Seema Isa Al-Thawadi

Jawad Habib Jawad

BDO PUBLIC ACCOUNTANTS

Ministry of Municipalities and

ELHAM ALI HASSAN & ASSOCIATES

Urban Planning

BAHRAIN INVESTORS CENTER

Mohamed Abdulla Alahmedi

MINISTRY OF MUNICIPALITIES AND

MINISTRY OF INDUSTRY & COMMERCE

Mohamed Salahuddin Consulting

PANALPINA WORLD TRANSPORT LLP

ASAR - AI RIIWAYEH & PARTNERS

Zu'bi & Partners Attorneys &

Raiu Alagarsamv

Zainul Abedin A. Qasem & Co. Jasim U. Ahmed Rajid Ahmed Doulah & Doulah Advocates Sabbir Ahmed A.S. & Associates K. M. Tanzib Alam Tanjib U. Alam and Associates

Kazi Ershadul Alam Tanjib ul Alam and Associates

M.D. Nurul Amin Development Constructions I to.

Mehedy Amin Development Constructions Ltd.

Saady Amin

Development Constructions Ltd. Mohammed Asaduzzaman

Syed Ishtiaq Ahmed & Associates

Noorul Azhar Azhar & Associates

A.S.A. Bari A.S. & Associates

Anirban Bhowmik Bank of Bangladesh

Md. Zahir Hossain Bhuiyan RP Construction Pvt Ltd.

Gouranga Chakraborty

Bank of Bangladesh Ayub Chowdhury

Ayub Chy & Mahmud Chartered Accountant

Badrud Doulah Doulah & Doulah Advocates

Nasirud Doulah Doulah & Doulah Advocates

Shamsud Doulah Doulah & Doulah Advocates

Dewanl Faisal A.S. & Associates

Moin Ghani Dr. Kamal Hossain & Associates

K. M. A. Halim Upright Textile Supports

Md. Russel Haque Amir & Amir Law Associates, Member of Lex Mundi

Mirza Quamrul Hasan Adviser's Legal Alliance Firm

Syed Afzal Hasan Uddin Syed Ishtiaq Ahmed & Associates

Arif Imtiaz FM Associates

M. Amir-UI Islam Amir & Amir Law Associates, MEMBER OF LEX MUNDI

Md Aminul Islam City Apparei -Tex Co.

Seema Karim Amir & Amir Law Associates, member of Lex Mundi

Sohel Kasem A. Qasem & Co.

Asif Khan А. Qasem & Co.

Farhana Islam Khan Syed Ishtiaq Ahmed & Associates

Jasmine Khan Lex Legal

Rizwan Mannan Amir & Amir Law Associates, MEMBER OF LEX MUNDI Eeshith Monzul Shohiny Amir & Amir Law Associates, member of Lex Mundi

Tasmiah Nuhiya Ahmed Lex Legal

Tanveer Haque Probal Building For Future Ltd. Eva Quasem

MEMBER OF LEX MUNDI

Yadnan Rafique Rossy

Amir & Amir Law Associates, member of Lex Mundi

Al Amin Rahman

FM Associates

Kazi Rahman

FM Associates

Sabrina Zarin

FM Associates

BARBADOS

Alicia Archer

Patricia Boyce

AFB CONSULTING

Louis Christie

PROPERTY OFFICE

Joy-Ann Clarke

Horace Cobham

RBC ROYAL BANK

Andrew Cox

Development

Crane-Scott

Dustin Delany

Adrian M. Elcock

Antonio Elcock

Marcel El-Daher

DAHER & ASSOCIATES

Andrew C. Ferreira

CHANCERY CHAMBERS

YEARWOOD AND BOYCE

Sharalee Gittens

Stanton Gittens

STANGITTS LIMITED

LEX CARIBBEAN

DEVELOPMENT

Anice C.N. Granville

Yolande F. Howard

Ruan C Martinez

BCF ATTORNEYS-AT-LAW

MINISTRY OF LABOR AND SOCIAL

SECURITY AND HUMAN RESOURCE

Keisha N Hyde Porchetta

HARRIDVAL-SODHA & ASSOCIATES

CHANCERY CHAMBERS

Lorenzo Forde

PwC Barbados

Basil A. Giles

AT-LAW

Anthony Brooks

Artemis Law

Ramon Allevne

CLARKE GITTENS FARMER

EVERSON R. ELCOCK & CO. LTD.

TONY BROOKS ARCHITECTS LTD.

CORPORATE AFFAIRS AND INTELLECTUAL

TMR SALES & SERVICE LTD.

LAND REGISTRY DEPARTMENT

MINISTRY OF LABOR AND SOCIAL

Madam Justice Maureen

SUPREME COURT OF BARBADOS

EVERSON R ELCOCK & CO. LTD.

EVERSON R. ELCOCK & CO. LTD.

DELANY & ASSOCIATES ATTORNEYS-

Security and Human Resource

Heather A. Clarke

Andrew F. Brathwaite

AMIR & AMIR LAW ASSOCIATES,

Jennivieve Maynard Inn Chambers

David McCollin Land Registry Department

Percy Murrell Big P. Customs Brokers and Air Sea and Land Transport Inc.

Ricardo Norville Ministry of Labor and Social Security and Human Resource Development

Noel M. Nurse The Booth Steamship Co. Barbados Ltd.

Laurel Odle PwC Barbados

Stephen Worme The Barbados Light and Power Company Ltd.

BELARUS

Alexey Anischenko SORAINEN BELARUS

Aliaksandr Anisovich Promaudit

Dzmitry Barouka Arzinger & Partners International Law Firm

Vladimir G. Biruk CAPITAL GROUP

Arthur Biryukov The Supreme Economic Court of The Republic of Belarus

Ekaterina V. Borovtsova The Supreme Economic Court of The Republic of Belarus

Alexander Botian Borovtsov & Salei Law Offices

Aliaksandr Danilevich Danilevich Law Office

Olga Demidchik Attorneys of JurZnak, Advocates

Andrej Ermolenko Vlasova Mikhel & Partners Evgenija Goriounova

Law Firm Glimstedt Ulyana Evseeva BNT Legal & Tax

Alena Gavdur Arzinger & Partners International Law Firm

Elena Hmeleva Verkhovodko & Partners LLC

Antonina Ivanova Antonina Ivanova Legal Practice

Alina Kalinovskaya

Nataliya Kaliuta Egorov Pugisnky Afanasiev and Partners (EPA&P)

Dmitry Khalimonchyk Attorneys of JurZnak, Advocates Alexandre Khrapoutski

Sysouev, Bondar, Khrapoutski Law Firm.

Sergey Khromov Verkhovodko & Partners LLC

Alexander Kirilenko Agency of Ternaround Technologies

Nina Knyazeva Verkhovodko & Partners LLC

Vladimir Kolotov Business-Advocate

Michael Koltinov Raidla Lejins & Norcous Nadezhda Koroleva Sysouev, Bondar, Khrapoutski Law Firm

Alexander Korsak Arzinger & Partners International Law Firm

Dmitry Kovalchik Stepanovski, Papakul and Partners

Anna Kozlova BNT Legal & Tax

Kristina Kriščiūnaitė PwC Lithuania Olga Kuchinskaya

Vlasova Mikhel & Partners

Anastasiya Kudryakova National Cadastral Agency Dzmitry Loisha

Law Firm Glimstedt Valery Lovtsov Raidla Leiins & Norcous

Andrei Machalou

Peterka & Partners

Sergei Makarchuk CHSH Cerha Hempel Spiegelfeld

Mikalai Markounik

Vlasova Mikhel & Partners Sergey Mashonsky

Arzinger & Partners International Law Firm Tatiana I. Melnik

THE SUPREME ECONOMIC COURT OF THE REPUBLIC OF BELARUS

Konstantin Mikhel Vlasova Mikhel & Partners

Ilya Mogilny *Verkhovodko & Partners LLC* Dmitry Montik

INDIVIDUAL ENTREPRENEUR Helen Mourashko Revera Consulting Group

Inesa Nazarova PwC Belarus

Valentina Neizvestnaya Audit and Consulting Ltd. Belarus

Sergei Odintsov PwC Belarus

Volha Parfenchyk CHSH Cerha Hempel Spiegelfeld Hlawati

Ekaterina Pastukhovich National Bank of the Republic of Bfi arus

Olga Pepenina Capital Dialog

Victor Pleonkin National Bank of the Republic of Belarus

Illia Salei Law Offices of Borovtsov & Salei

Elena Sapego Stepanovski, Papakul and Partners Ltd.

Anna Shalimo Verkhovodko & Partners LLC

Lawyer Yulia Shuba Borovtsov & Salei Law Offices

Kristina Shibeko

Dmitry Skorodulin

Anna Skorodulina Attorneys of JurZnak, Advocates Vyacheslav Slabodnik Univest-M

PwC Belgium Esther De Raymaeker DLA Piper UK LLP Kris De Schutter Loyens & Loeff

Maksim Slepitch Arzinger & Partners International

Arzinger & Partners International

MINISTRY OF TAXES AND DUTIES

VIASOVA MIKHEI & PARTNERS

CHSH CERHA HEMPEL SPIEGELFELD

Dennis Turovets Egorov Pugisnky Afanasiev and

Verkhovodko & Partners LLC

NATIONAL BANK OF THE REPUBLIC OF

Verkhovodko & Partners LLC

Arzinger & Partners International

Arzinger & Partners International

EGOROV PUGISNKY AFANASIEV AND

MINISTRY OF TAXES AND DUITIES

VLASOVA MIKHEL & PARTNERS

VLASOVA MIKHEL & PARTNERS

SIARHEJ ZIKRATSKI LAW AGENCY

Attorneys of JurZnak, Advocates

Attorneys of JurZnak, Advocates

CENTRE ADMINISTRATIF DE LA VILLE DE

NOTARISKANTOOR JAN BAEL - ILSE DE

NOTARISKANTOOR JAN BAEL - ILSE DE

DEMINOR INTERNATIONAL SCRI

Liedekerke Wolters Waelbroeck Kirkpatrick, member of Lex Mundi

Hubert André-Dumont

McGuireWoods LLP

Law Firm

Law Firm

HLAWATI

ATTORNEY

Klim Stashevsky

Alla Sundukova

Nikita Tolkanitsa

Alesia Tsekhanava

PARTNERS (EPA&P)

Natalia Ulasevich

Aleinikov & Partners

Irina Veremeichuk

Oleg Veremeychik

lgor Verkhovodko

Dmitry Viltovsky

Irina Voronchuk

lgor Yatskovsky

PARTNERS (EPA&P)

SORAINEN BELARUS

Irina Zabailovich

Ekaterina Zabello

Olga Zdobnova

Dmitri Zikratski

Siarhej Zikratski

Maxim Znak

Nadva Znak

BELGIUM

Bruxelles

lan Bael

BRAUWERE

RRAUWERE

Erik Bomans

Laura Charlier

Adriaan Dauwe

Koenraad De Bie

STIBBE

Altius

Hakim Boularbah

Herlinde Baert

PETERKA & PARTNERS

Natalia Yurieva

BELARUS

LAW FIRM

Law Firm

Natalia Talai

Didier De Vliegher NautaDutilh Sibylle Vandenberghe PwC Belgium

SPRL

Altius

Tom Vantroyen

Robert Vermetten

Ivan Verougstraete

COUR DE CASSATION

Bart Volders

Katrien Vorlat

Bram Vuylsteke

NOTARY BRAM VUYLSTEKE

Wouters, Van Merode & Co.

- MEMBER OF RUSSELL BEDFORD

Arguelles & Company LLC

Young's Engineering Consultancy

Herbert Bradley Herbert Bradley Custom House

PUBLIC UTILITIES COMMISSION

Velda Flowers Belize Companies and Corporate

INTERNATIONAL FINANCIAL SERVICES

MINISTRY OF NATURAL RESOURCES AND

Ethel Emelisa Gladden

STRUKTURE ARCHITECTS

Christian Willems

LOYENS & LOFFE

Dirk Wouters

INTERNATIONAL

Emil Arguelles

Emory K. Bennett

BELIZE

Ι TD.

BROKERS

Derek Davis

Julius Espat

AFFAIRS REGISTRY

Gian C. Gandhi

Commission

AGRICULTURE

Fred Lumor

FRED LUMOR & CO

Reynaldo Magaña

Samantha Matute

BARROW & WILLIAMS

Kareem D. Musa

Madri Ramdass

REYES RETREAGE LLP

Wilfred Rhaburn

Oscar Sabido S.C.

SABIDO & COMPANY

Saidi Vaccaro

Ivan Williams

Ryan Wrobel

Carlton Young

Lisa Zayden

HORWATH BELIZE LLP

I TD.

W. RHABURN CONSULTING

ARGUELLES & COMPANY LLC

MINISTRY OF EDUCATION AND LABOUR

WROBEL & CO., ATTORNEYS-AT-LAW

Young's Engineering Consultancy

COMMISSION

Aldo Reyes

Musa & Balderamos

AFFAIRS REGISTRY

Tania Moodv

MOORE STEPHENS MAGAÑA LLP

BELIZE COMPANIES AND CORPORATE

INTERNATIONAL FINANCIAL SERVICES

STIRBE

STIBBE

Grégory Vandenbussche

AREN ARCHITECTS AND ENGINEERS

TRANSPORT & PROJECT LOGISTICS

Frank Dierckx PwC Belgium

Vincent Dieudonne Sibelga

Camille Dümm National Bank of Belgium

David DuPont Ashurst I I P

Jürgen Egger Laga

Alain François Eubelius Attorneys

Conny Grenson Eubelius Attorneys

Jean-Luc Hagon

An Jacobs Liedekerke Wolters Waelbroeck Kirkpatrick, member of Lex Mundi Grégoire Jakhian

LOYENS & LOEFF Stéphanie Kervyn de Meerendré

Deminor International SCRL Erika Leenknecht

Eubelius Attorneys Stephan Legein

Federal Public Service Finance

PwC Belgium

Axel Maeterlinck SIMONT BRAUN

Philippe Massart SIBELGA

Glenn Moolenschot Eubelius Attorneys

Pascale Moreau PwC Brigium

Dominique Mougenot Commercial Court Mons

Sabrina Otten PwC Belgium

Leo Peeters Peeters Advocaten-Avocats Frédéric Souchon

PwC Belgium

Timothy Speelman McGuireWoods LLP

Joseph Spinks Altilus

Damien Stas de Richelle DLA PIPER UK LLP Nicolas Stoffels

PwC Belgium

Bernard Thuysbaert DEMINOR INTERNATIONAL SCRL William Timmermans

Altius

Hans Van Bavel Stibbe

Jan Van Celst DLA PIPER UK LLP Gill Van Damme

PwC Belgium Erwin van de Velde

SPF Finances - AGDP

Ruben Van Impe Van Impe Accountancy BVBA

Peter Van Melkebeke *Notaires Berquin* Bart Van Rossum

B.T.V.

RENIN

Ganiou Adechy Etude de Me Ganiou Adechy

A. Abdou Kabir Adoumbou Cabinet Maître Rafikou Alabi

Symphorien Agbessadji RCEAO

Rodolphe Kadoukpe Akoto COMAN S.A.

Sybel Akuesson FIDUCIAIRE CONSEIL ET ASSISTANCE (FCA)

Ahmadou Al Aminou Lo BCEAO

Rafikou Agnila Alabi CABINET MAÎTRE RAFIKOU ALABI

Francoise Amoussou NOUVELLE VISION

Jacques Moïse Atchade CABINET DE MAÎTRE ATCHADE Charles Badou

CABINET D'AVOCATS CHARLES BADOU Is-Dine Bouraima

GUICHET UNIQUE DE FORMALISATION DES ENTREPRISES

Sètondji Pierre Codjia CABINET D'AVOCATS CHARLES BADOU

Alice Codjia-Sohouenou CABINET D'AVOCATS ALICE CODJIA SOHOLIÉNOU

Veronique Akankossi Deguenon Etude Me Veronique Akankossi DEGUENON

Michel Djossouvi OFFICE NOTARIAL OLAGNIKA SALAM

Jean Claude Gnamien PwC Côte d'Ivoire

Noel Kelembho SDV LOGISTICS

Taïrou Mama Société Internationale de Transit Touré

Emmanuella Moulod PwC Côte d'Ivoire

Taoïdi Osseni Société Béninoise d'Energie FLECTRIQUE

Camille Razalison CABINET JOHN W. FFOOKS & CO.

Olagnika Salam OFFICE NOTARIAL OLAGNIKA SALAM

Adegbindin Saliou CABINET DES EXPERTS ASSOCIÉS -CEA SARI

Hermann Senou Entreprise Générale De CONSTRUCTION MACKHO

Nelly Tagnon Gambor FIDUCIAIRE CONSEIL ET ASSISTANCE (FCA)

Dominique Taty PwC Côte d'Ivoire

Antoine Traore RCEAO

Fousséni Traoré PwC Côte d'Ivoire

Bruno Vaupres BV SHIPPING SARL

Père Venance LOGISTIQUE COMMERCIALE D'AFRIQUE (LCA)

Francine Vittin OFFICE NOTARIAL OLAGNIKA SALAM Emmanuel Yehouessi RCEAO

Brignon Zizindohoue

RHIITAN

BHUTAN POWER CORPORATION LTD.

MINISTRY OF FINANCE Thimphu Thromde Bhakta Acharya

Tashi Chenzom MINISTRY OF LABOUR AND HUMAN Resources

Sonam Chophel Royal Monetary Authority of BHUTAN

Eden Dema ROYAL MONETARY AUTHORITY OF RHUTAN

Ugyen Dhendup BHUTAN DEVELOPMENT FINANCE CORPORATION | TD.

Bhim L. Dhungel ZORIG CONSULTANCY Jigme Dorji Thimphu City Corporation

Kencho Dorji

LEKO PACKERS Tashi Dorji KaMaLa Tours & Treks

Ugven Dorii

DRUK INTEGRATED GREEN BUILDINGS Chheku Dukpa CONSTRUCTION ASSOCIATION OF

BHUTAN N. B. Gurung GLOBAL LOGISTICS

Deki Kesang

Shera Lhendup

AND CONSULTANTS

Tashi Pem

Tashi Penjor

ZORIG CONSULTANCY

Govinda Sharma

Sonam Tshering

Deki Wangmo

Karma Yeshey

Tshering Zam

Fernando Aguirre

Ignacio Aguirre

BUFETE AGUIRRE SOC. CIV.

BUFETE AGUIRRE SOC. CIV.

BUFETE AGUIRRE SOC. CIV.

Christian Amestegui

ASESORES LEGALES CE

Eduardo Aramavo

ABOGADOS

PWC BOLIVIA

ELECTROPAZ S.A.

Mauricio Ayala

Carolina Aguirre Urioste

Daniela Aragones Cortez

SANJINÉS & ASOCIADOS SOC. CIV.

Miguel Angel Ardúz Avllón

Johnny Arteaga Chavez

AC CONSULTORES LEGALES

BOLIVIA

MINISTRY OF FINANCE

BHUTAN NATIONAL BANK

MINISTRY OF ECONOMIC AFFAIRS

T. B. Rai

Semon Neeopanev

SPARK ENGINEERING WORKS

MINISTRY OF ECONOMIC AFFAIRS

THIMPHU CITY CORPORATION

Sonam Letho BHUTAN DEVELOPMENT FINANCE CORPORATION | TD.

Primitivo Gutiérrez BHUTAN LAW SERVICES - ATTORNEYS GUEVARA & GUTIÉRREZ S.C.

> Rachel Hardcastle Würth Kim Costa du Rels ABOGADOS SC

Jaime M. Jiménez Alvarez COLEGIO DE INGENIEROS ELECTRICISTAS Y ELECTRÓNICOS LA PAZ

Rigoberto Paredes Ayllón Rigoberto Paredes & Associates

Maria del Carmen Ballivián

C.R. & F. ROJAS, MEMBER OF LEX

BDO BERTHIN AMENGUAL &

Criales, Urcullo & Antezana

Asdruval Columba Jofre

AC CONSULTORES LEGALES

Mauricio Costa du Rels

Würth Kim Costa du Rels Abogados SC

MUNDI

Hugo Berthin

Cristian Bustos

Jose Callau

FEDDEDE ATTODNEVS

Ferrere Attorneys

Dionicio Calle

Cynthia Cortés

Dorian de Rojas

Ferrere Attorneys

Beatriz Espinoza

Isabel Ferrufino

Ferrere Attorneys

RIGOBERTO PAREDES & ASSOCIATES

INDACOCHEA & ASOCIADOS

Dante Flores

Ursula Font

Kattia Galdo

FERRERE ATTORNEYS

Nicolás Grossman

CONSTRUCTORA S.A.

MARTINEZ PAZ EMPRESA

GAVA BOLIVIA

Salomon Eid

PWC BOUVIA

Asociados

Rodrigo Jimenez-Cusicanqui SALAZAR, SALAZAR & ASOCIADOS, Soc. Civ.

Paola Justiniano Arias SANJINÉS & ASOCIADOS SOC. CIV. Abogados

Julio César Landívar Castro GUEVARA & GUITIÉRREZ S.C.

César Lora Moretto PWC BOUVIA

Edith Loza COLLEGE OF ARCHITECTS

Ramiro Martinez Paz MARTINEZ PAZ EMPRESA CONSTRUCTORA S.A.

Iván Monje Castro PRIME TECHNOLOGIES

Pilar Montesinos ABC

Ariel Morales Vasquez C.R. & F. ROJAS, MEMBER OF LEX MUNDI

Ana Carola Muñoz Würth Kim Costa du Rels ABOGADOS SC

Andrea Nemer Würth Kim Costa du Rels

ABOGADOS SC Aleiandro Peláez Kav INDACOCHEA & ASOCIADOS

Orlando Pérez ELECTROPAZ S.A

Carlos Pinto Ferrere Attorneys

Rocio Plata RIGOBERTO PAREDES & ASSOCIATES

Oscar Antonio Plaza Ponte Sosa Entidad de Servicios De INFORMACIÓN ENSERBIC S.A. Guillermo Pou Munt

Julio Quintanilla Quiroga QUINTANILLA, SORIA & NISHIZAWA Soc. Civ

Patricio Rojas C.R. & F. ROJAS, MEMBER OF LEX MUNDI

Mariela Rojas de Hamel Entidad de Šervicios De Información Enserbic S.A.

Sergio Salazar-Machicado SALAZAR, SALAZAR & ASOCIADOS, Soc. Civ.

Fernando Salazar-Paredes Salazar, Salazar & Asociados, Soc. Civ.

Sandra Salinas C.R. & F. ROJAS, MEMBER OF LEX MUNDI

Rodolfo Raúl Sanjinés Elizagoyen SANJINÉS & ASOCIADOS SOC. CIV. Abogados

Jorge Nelson Serrate Würth Kim Costa du Rels Abogados SC

Lindsay Sykes Ferrere Abogados

A. Mauricio Torrico Galindo QUINTANILLA, SORIA & NISHIZAWA SOC CIV

Andrea Urcullo CRIALES, URCULLO & ANTEZANA

Javier Urcullo Criales, Urcullo & Antezana

Ramiro Velasco COLEGIO DE INGENIEROS ELECTRICISTAS Y Electrónicos La Paz

Olga Villarroel Würth Kim Costa du Rels ABOGADOS SC

Karla Würth Würth Kim Costa du Rels Abogados SC

Santiago Zegada AMECOLTDA

Elizabeth Zegarra FZ LOGISTIC

BOSNIA AND HERZEGOVINA

Amar Bajramović Law Office Bajramovic

Edisa Bakovic LAW OFFICE FEMIL CURT (PART OF DLA PIPER GROUP)

Fedja Bicakcic KN Karanović & Nikolić Dario Biščević

DB Schenker

Petar Bosnić USAID TAX AND FISCAL PROJECT IN BIH (TAF)

Mubera Brković PwC Bosnia and Herzegovina

Femil Čurt LAW OFFICE FEMIL CURT (PART OF

DLA PIPER GROUP) Selma Demirović-Hamzić Marić & Co Law Firm

Djordje Dimitrijevic KN Karanović & Nikolić Stevan Dimitrijevic KN Karanović & Nikolić

Slaven Dizdar Marić & Co Law Firm

Višnja Dizdarević Marić & Co Law Firm

Advokatska Kancelarija Spaho

Dina Duraković Morankić

ASSOCIATION WITH WOLF THEISS

LAW OFFICE DURAKOVIC IN

Dulizara Hadzimustafic

BOSNIA AND HERZEGOVINA)

FERK (REGULATORY COMMISSION

FOR ELECTRICITY IN THE FEDERATION OF

CMS REICH-ROHRWIG HAINZ D.O.O.

FERK (REGULATORY COMMISSION

BOSNIA AND HERZEGOVINA)

Arela lusufbasić-Goloman

LAWYERS OFFICE TKALCIC-DULIC.

PREBANIC, RIZVIC & JUSUFBASIC-

FOR ELECTRICITY IN THE FEDERATION OF

Ozren Dolic FEDEX EXPRESS

Anel Droce KEBO & GUZIN Feđa Dupovac

Azer Guzin

KERO & GUZIN

Semir Guzin

KERO & GUIZIN

Belma Hodzic

Ahmet Hukic

Nusmir Huskić

GOLOMAN

Notary

HUSKIC LAW OFFICE

Nedžada Kapidžić

Muhidin Karšić

Miro Kebo

KEBO & GUZIN

Jovana Kojic

Krzysztof Lipka

Branko Marić

MARIĆ & CO LAW FIRM

Davorin Marinkovic

Adnan Mataradžija

Law Office Miliković

Đemaludin Mutapčić

BOSNIA AND HERZEGOVINA)

Ermin Omeragić

Čovjek i Prostor

Đorđe Racković

Alma Ramezić

Faruk Sahinagic

FEDEX EXPRESS

CENTRAL BANK OF BOSNIA AND

PwC Bosnia and Herzegovina

Predrag Radovanović Marić & Co Law Firm

Mehmed Omeragić

FEDEX EXPRESS

Aldina Pita

HERZEGOVINA

NOTARY

Monija Nogulic FERK (Regulatory Commission

FOR ELECTRICITY IN THE FEDERATION OF

Sead Miliković

NOTARY

KN Karanović & Nikolić

MERFI, D.O.O. - CORRESPONDENT OF RUSSELL BEDFORD INTERNATIONAL

PWC SERBIA

KN Karanović & Nikolić

Sejda Kruščica-Fejzić

Elektrodistribucija Sarajevo

JP Elektroprivreda BiH Podružnica

Nedzida Salihović-Whalen CMS REICH-ROHRWIG HAINZ D.O.O. Adina Salkanović

Hasib Salkić Jump Logistics D.O.O.

Adnan Sarajlić Law Office Durakovic in

Association with Wolf Theiss Alma Šečić

Law Office Femil Curt (part of DLA Piper Group) Ariana Selimić

JP Elektroprivreda BiH Podružnica Elektrodistribucija Sarajevo

Nihad Sijerčić KN Karanović & Nikolić

Maja Šimunac Wolf Theiss d.o.o.

Emir Spaho Advokatska Kancelarija Spaho

Mehmed Spaho Advokatska Kancelarija Spaho

Selma Spaho Advokatska Kancelarija Spaho

Bojana Tkalčić-Djulić Lawyers Office Tkalcic-Dulic, Prebanic, Rizvic & Jusufbasic-Goloman

Ivana Vragovic Karanovic & Nikolic Law Office

Edin Zametica DERK (State Electricity Regulatory Соммізѕіон)

BOTSWANA

David Aniku Ministry of Environment, Wildlife and Tourism

Tawana Bodohla Chibanda, Makgalemele & Co.

Jeffrey Bookbinder Bookbinder Business Law

John Carr-Hartley Armstrongs Attorneys

Andrew Chifedi Hoya Removals & Freight

Guri Dobo Dobson and Company, Certified Public Accountants

Tatenda Dumba Armstrongs Attorneys

Edward W. Fasholé-Luke II Luke & Associates

Noreen Jere Chibanda, Makgalemele & Co.

Victor Jimere Inex Electrical Contractors

Akheel Jinabhai Akheel Jinabhai & Associates

Julius Mwaniki Kanja Chibanda, Makgalemele & Co.

Laurence Khupe Collins Newman & Co.

David Lawrence Sharps Electrical (Pty) Ltd.

Bokani Machinya Collins Newman & Co.

Godfrey Madanha Chocholoza Building Construction Pty. Ltd.

Mogabagaba Mailula Collins Newman & Co.

Mercia Bonzo Makgalemele Chibanda, Makgalemele & Co.

Paul Masena Registrar of Companies and Intellectual Property Armstrongs Attorneys Finola McMahon Osei-Ofei Swabi & Co.

Mark Mckee

Neo Thelma Moatlhodi Abel Walter Modimo *Modimo & Associates* Mmatshipi Motsepe

Manica Africa Pty. Ltd. Leonard Muza KPMG

Olivia Muzvidziwa KPMG

Buhle Ncube Lawyer Godfrey N. Nthomiwa Administration of Justice – High Court of Rotswana

Kwadwo Osei-Ofei *Osei-Ofei Swabi & Co.* Chabo Peo

BOOKBINDER BUSINESS LAW Butler Phirie

PwC Botswana Caroline Polder Collins Newman & Co.

Brent Rouse

Samuel Rathedi Ministry of Environment, Wildlife and Tolirism

Claudio Rossi Sharps Electrical (Pty) Ltd.

Elliott Mobility Portia Segomelo Ministry of Environment, Wildlife and Tourism

Moemedi J. Tafa Armstrongs Attorneys

Frederick Webb Armstrongs Attorneys Nilusha Weeraratne

PwC Botswana Sipho Ziga

ARMSTRONGS ATTORNEYS

BRAZIL

Biroex Export Import Ltda Expertness Brazil Freight

Forwarding & Consulting Ltda. Marina Agueda De Luca, Derenusson, Schuttoff e Azevedo Advogados

Antônio Aires Demarest e Almeida Advogados Ana Beatriz Almeida Loboe

Demarest e Almeida Advogados Kleber Altale

Machado Meyer Sendacz e Opice Advogados

Lúcia Aragao Veirano Advogados Mariana Aranha Machado Meyer Sendacz e Opice Advogados

Pedro Vitor Araujo da Costa Vitor Costa Advogados

Bruna Argento Machado Meyer Sendacz e Opice Advogados

Leonardo Ricardo Arvate Alvares Souza, Cescon, Barrieu & Flesch

Advogados Leonardo Azevedo Rayes & Fagundes Advogados

Mundie e Advogados Eduardo Depassier Loeser e Portela Advogados Valter Deperon PwC Brazil

Bruno Balduccini Pinheiro Neto Advogados

Júlio Henrique Batista

GUERRA E BATISTA ADVOGADOS

Demarest e Almeida Advogados

De Vivo, Whitaker, Castro e

RAYES & FAGUNDES ADVOGADOS

Souza, Cescon, Barrieu & Flesch

Souza, Cescon, Barrieu & Flesch

Dominges E Pinho Contadores

Vella Pugliese Buosi Guidoni

Souza, Cescon, Barrieu & Flesch

Souza, Cescon, Barrieu & Flesch

RAYES & FAGUNDES ADVOGADOS

Ricardo E. Vieira Coelho

PINHEIRO NETO ADVOGADOS

Souza, Cescon, Barrieu & Flesch

Vivian Coelho dos Santos Breder

Ulhôa Canto, Rezende e Guerra-

Souza, Cescon, Barrieu & Flesch

Bruno Henrique Coutinho de

RAYES & FAGUNDES ADVOGADOS

Demarest e Almeida Advogados

João Luis Ribeiro de Almeida

Demarest e Almeida Advogados

João Claudio De Luca Junior

De Luca, Derenusson, Schuttoff e

Beatriz Gross Bueno de Moraes

De Vivo, Whitaker, Castro e

DE VIVO, WHITAKER, CASTRO E

Nádia Demoliner Lacerda da

GONCALVES ADVOGADOS

GONCALVES ADVOGADOS

Marília de Paula

Gisela da Silva Freire

Porto Advogados

Adriana Daiuto

Rafael De Conti

DE CONTI LAW OFFICE

AZEVEDO ADVOGADOS

Visnevski

Silva

GONÇALVES ADVOGADOS

Souza, Cescon, Barrieu & Flesch

Sarah Barbassa

Gilberto Belleza

Adriano Borges

Vanessa Boulos

Alexandre Brack

Carlos Braga

Advogados

Advogados

Danilo Breve

ODEBRECHT PROPERTIES

João Henrique Brum

Frederico Buosi

Érika Carvalho

Paulo Carvalho

Ramon Castilho

Veridiana Celestino

Veirano Advogados

Eduardo Chaves

Isabela Coelho

ADVOGADOS

ADVOGADOS

PWC BRAZII

ADVOGADOS

Aguiar

Jarbas Contin

Adriana Correa

Advogados

ADVOGADOS

PP&C

Camila Biral

ADVOGADOS

Claudia Derenusson Riedel De Luca, Derenusson, Schuttoff e Azevedo Advogados

José Ricardo dos Santos Luz Júnior Duarte Garcia, Caselli Guimarães e

Duarte Garcia, Caselli Guimarães i Terra Advogados

Andre Drighetti Lazzarini Moretti e Moraes Advogados

Brigida Melo e Cruz Gama Filho PINHEIRO NETO ADVOGADOS

Ingrid E.T. Schwarz de Mendonça Noronha Advogados

João Paulo F.A. Fagundes Rayes & Fagundes Advogados

Beatriz Felitte Souza, Cescon, Barrieu & Flesch Advogados

Iara Ferfoglia Gomes Dias Machado Meyer Sendacz e Opice Advogados

Alexsander Fernandes de Andrade Duarte Garcia, Caselli Guimarães e

Terra Advogados Isabelle Ferrarini Bueno

Veirano Advogados Glaucia Ferreira

Demarest e Almeida Advogados

Marilia Ferreira de Miranda Oficial de Registro Civil das Pessoas Naturais e de Interdições e Tutelas da Sede da Comarca de Brotas-SP

José Fidalgo De Luca, Derenusson, Schuttoff e Azevedo Advogados

Clarissa Figueiredo Machado Meyer Sendacz e Opice Advogados

Rafael Figueiredo Souza, Cescon, Barrieu & Flesch Advogados

Guilherme Filardi De Luca, Derenusson, Schuttoff e Azevedo Advogados

Silvia Fiszman Machado Meyer Sendacz e Opice Advogados

Paulo Roberto Fogarolli Filho Duarte Garcia, Caselli Guimarães e Terra Advogados

Fernanda Frezarin Mundie e Advogados

Rafael Frota Vitor Costa Advogados

Henrique Funk Lo Sardo Lazzarini Moretti e Moraes Advogados

Renato G.R. Maggio Machado Meyer Sendacz e Opice Advogados

Rafael Gagliardi Demarest e Almeida Advogados

Thiago Giantomassi Medeiros Demarest e Almeida Advogados

Rodrigo Gomes Maia Noronha Advogados

Diógenes Gonçalves Pinheiro Neto Ádvogados

Eduardo Ferraz Guerra Guerra e Batista Advogados

Enrique Hadad Loeser e Portela Advogados André Hernandes Souza, Cescon, Barrieu & Flesch Advogados

Ricardo Higashitani KLA-Koury Lopes Advogados Carlos Alberto Iacia

PwC Brazil

Marcelo Inglez de Souza Demarest e Almeida Advogados

Rogério Jorge AES Eletropaulo Gabriela Krieck

Souza, Cescon, Barrieu & Flesch Advogados

Everaldo Lacerda Cartorio Maritimo Thomás Lampster

Rodrigo Lara

Advogados

ADVOGADOS

Advogados

José Augusto Leal

Alexandre Leite

Fernando Loeser

Ricardo Loureiro

Marina Maccabelli

Camila Mansur

Advogados

Αργοσαρος

Advogados

Advogados

Advogados

ADVOGADOS

ApexBrash

Gustavo Morel

Renata Morelli

Marcio Moura

Giorgia Nagalli

Cássio S. Namur

Advogados

Advogados

VEIRANO ADVOGADOS

SERASA S.A.

Bronzatti

PINHEIRO NETO ADVOGADOS

RAYES & FAGUNDES ADVOGADOS

Iuliano Lazzarini Moretti

LAZZARINI MORETTI E MORAES

CASTRO, BARROS, SOBRAL, GOMES

Souza, Cescon, Barrieu & Flesch

Maury Lobo de Athayde

CAMPOS MELLO ADVOGADOS

LOESER E PORTELA ADVOGADOS

Eduardo Luise Gonzalez

PINHEIRO GUIMARÃES ADVOGADOS

Demarest e Almeida Advogados

MACHADO MEYER SENDACZ E OPICE

SOUZA, CESCON, BARRIEU & FLESCH

PINHEIRO GUIMARÃES ADVOGADOS

PINHEIRO GUIMARÃES ADVOGADOS

Aloysio Meirelles de Miranda

Ulhôa Canto, Rezende e Guerra-

Souza, Cescon, Barrieu & Flesch

Marianne Mendes Webber

Renata Moreira Lima

LAZZARINI MORETTI E MORAES

RAYES & FAGUNDES ADVOGADOS

Thaís Moretz Sohn Fernandes

Demarest e Almeida Advogados

Souza, Cescon, Barrieu & Flesch

SOUZA, CESCON, BARRIEU & FLESCH

Lazzarini Moretti e Moraes

Glaucia Mara Coelho

Deborah Marques

Laura Massetto Meyer

Eduardo Augusto Mattar

Diogo Nebias Souza, Cescon, Barrieu & Flesch Advogados

Jorge Nemr Leite, Tosto e Barros

Walter Nimir De Vivo, Whitaker, Castro e GONCALVES ADVOGADOS

Michael O'Connor GUERRA E BATISTA ADVOGADOS

Daniel Oliveira Souza, Cescon, Barrieu & Flesch Advogados

Evany Oliveira PWC BRAZII

João Otávio Pinheiro Olivério DLA PIPER US LLP

Eduardo Ono Terashima Demarest e Almeida Advogados

Andréa Oricchio Kirsh CUNHA ORICCHIO RICCA LOPES Advogados

Gyedre Palma Carneiro de Oliveira Souza, Cescon, Barrieu & Flesch

Advogados Franco Parente Souza, Cescon, Barrieu & Flesch Advogados

Rogerio Rabelo Peixoto BANCO CENTRAL DO BRASIL

Luciana Pereira Costa Ulhôa Canto, Rezende e Guerra-Advogados

Luanda Pinto Backheuser De Luca, Derenusson, Schuttoff e Azevedo Advogados

Antonio Claudio Pinto da Fonseca Construtora MG Ltda.

Raphael Polito RAYES & FAGUNDES ADVOGADOS

Durval Portela Loeser e Portela Advogados

José Ribeiro do Prado Junior MACHADO MEYER SENDACZ E OPICE Advogados

Aline Prado Silva DE CONTI LAW OFFICE

Daniela Prieto VEIRANO ADVOGADOS Dario Rabay

Souza, Cescon, Barrieu & Flesch Αργοσαρος

Ronaldo Rayes RAYES & FAGUNDES ADVOGADOS

Andreza Ribeiro Souza, Cescon, Barrieu & Flesch Advogados

Eliane Ribeiro Gago Duarte Garcia, Caselli Guimarães e Terra Advogados

Laura Ribeiro Vissotto 1º Cartório de Notas de São José DOS CAMPOS

Thiago Rodovalho LAWYER

Mariana Rodrigues Souza, Cescon, Barrieu & Flesch Advogados

Viviane Rodrigues Souza, Cescon, Barrieu & Flesch ADVOGADOS

Ana Carolina Rua Rodriguez Rochedo Noronha Advogados

Cezar Roedel HALLEY DO BRASIL l ia Roston Rayes & Fagundes Advogados Luis Augusto Roux Azevedo DE LUCA, DERENUSSON, SCHUTTOFF E

Azevedo Advogados Marcelo Saciotto RAYES & FAGUNDES ADVOGADOS

José Samurai Saiani MACHADO MEYER SENDACZ E OPICE

Δονοσλοος Anelise Maria Jircik Sasson

AES FLETROPAULO Sabine Schuttoff

De Luca, Derenusson, Schuttoff e AZEVEDO ADVOGADOS

Gabriel Seijo Souza, Cescon, Barrieu & Flesch Advogados

Sydney Simonaggio AES ELETROPAULO Beatriz Souza Souza, Cescon, Barrieu & Flesch

Advogados Walter Stuber WALTER STUBER CONSULTORIA

LURÍDICA Rodrigo Takano

MACHADO MEYER SENDACZ E OPICE Advogados

Milena Tesser RAYES & FAGUNDES ADVOGADOS

Marcos Tiraboschi De Luca, Derenusson, Schuttoff e Azevedo Advogados

Priscila Trevisan RAYES & FAGUNDES ADVOGADOS

Gisele Trindade Vella Pugliese Buosi Guidoni

Oswaldo Cesar Trunci de Oliveira MACHADO MEYER SENDACZ E OPICE Advogados

Suslei Tufaniuk AES ELETROPAULO Luciana Macedo V.G. da Silva

Souza, Cescon, Barrieu & Flesch

Ana Luísa Valentim Pereira Noronha Advogados

Juliana Vasconcelos APEXBRASI

Ronaldo C. Veirano VEIRANO ADVOGADOS

Rafael Vitelli Depieri 1º Cartório de Notas de São José DOS CAMPOS

Karina Vlahos

De Luca, Derenusson, Schuttoff e Azevedo Advogados

Eduardo Guimarães Wanderlev VEIRANO ADVOGADOS

Leticia Wanderley Demarest e Almeida Advogados

Thiago Wscieklica Souza, Cescon, Barrieu & Flesch Advogados

Karin Yamauti Hatanaka Souza, Cescon, Barrieu & Flesch Αργοσάρος Carolina Zanolo

MACHADO MEYER SENDACZ E OPICE Advogados

Alessandra Zequi Salybe de Moura Souza, Cescon, Barrieu & Flesch Advogados

Dobrev, Kinkin & Lyutskanov Spas Georgiev VIBO 71 LTD.

Tereza Enicharova

Iva Georgieva Tsvetkova, Bebov and Partners DEPARTMENT OF ELECTRICAL SERVICES

BRUNELDARUSSALAM

CHEOK ADVOCATES & SOLICITORS

CHEOK ADVOCATES & SOLICITORS

BRUNEI TRANSPORTING COMPANY

Lee Corporatehouse Associates

WIDDOWS KONG & ASSOCIATES

Kin Chee Lee Lee Corporatehouse Associates

Christina Lim CHEOK ADVOCATES & SOLICITORS

Colin Ong Dr. Colin Ong Legal Services

BRUNEI TRANSPORTING COMPANY

Karthigeyan Srinivasan

Autoriti Monetari Brunei

Martin Sinnung Jr.

RIDZLAN LIM ADVOCATES & SOLICITORS

Autoriti Monetari Brunei

FRNST & YOUNG

Robin Cheok

Danny Chua

Roaizan Johari

Zuleana Kassim

Cynthia Kong

Lennon Lee

Kelvin I im

Darussalam

KPMG

Shazali Sulaiman

Ting Tiu Pheng

Arkitek Ting

Cecilia Wong

BULGARIA

PwC Bulgaria

SCHOENHERR

& VELICHKOV

Ganka Belcheva

llian Beslemeshki

Plamen Borissov

PENEV LLP

I AM/ FIRM

BORISSOV & PARTNERS

Maria Danailova

Kostadinka Deleva

George Dimitrov

SCHOENHERR

Silvia Dulevska

Ivo Emanuilov

PENEV LLP

GUGUSHEV & PARTNERS

Dimitrov, Petrov & Co.

Alexandra Doytchinova

BULGARIAN NATIONAL BANK

Christopher Christov

DANAILOVA, TODOROV AND PARTNERS

Anton Andreev

Stefan Angelov

V CONSULTING BULGARIA

Rusalena Angelova

Djingov, Gouginski, Kyutchukov

BELCHEVA & KARADJOVA LLP

GEORGIEV, TODOROV & CO.

TRICOR (B) SON BHD

Svetlin Adrianov

Ekaterina Aleksova

Penkov, Markov & Partners

PWC SINGAPORE

Darussalam

Jonathan Cheok

Dimitar Gochev DANAILOVA, TODOROV AND PARTNERS I AW FIRM

Ralitsa Gougleva Djingov, Gouginski, Kyutchukov & VELICHKOV

Kristina Gouneva Dobrev, Kinkin & Lyutskanov

Katerina Gramatikova Dobrev, Kinkin & Lyutskanov

Mariya Grigorova DINOVA RUSEV & PARTNERS

Stefan Gugushev GUGUSHEV & PARTNERS

Ivan Gyurovski CEZ DISTRIBUTION BUILGARIA AD MEMBER OF CEZ GROUP

Tatyana Hristova LEGALEX LAW OFFICE

Velvana Hristova PENKOV, MARKOV & PARTNERS

lliya lliev PRIMORSKA AUDIT COMPANY MEMBER OF RUSSELL BEDFORD International

Ginka Iskrova PWC BUIGARIA

Vesela Kabatliyska DINOVA RUSEV & PARTNERS

Angel Kalaidjiev KALAIDJIEV & GEORGIEV

Yavor Kambourov KAMBOUROV & PARTNERS

Mina Kapsazova PWC BUIGARIA

Rositsa Kebedjieva PENKOV, MARKOV & PARTNERS

Hristina Kirilova Kambourov & Partners

Donko Kolev RAIFFEISEN REAL ESTATE LTD.

Nikolav Kolev BOYANOV & CO.

Ilva Komarevski TSVETKOVA, BEBOV AND PARTNERS

Tsvetan Krumov SCHOENHERR

Stephan Kyutchukov Djingov, Gouginski, Kyutchukov & VELICHKOV

Dessislava Lukarova Arsov Natchev Ganeva

Jordan Manahilov BULGARIAN NATIONAL BANK

Ilivana Mavrodieva KALAIDIIEV & GEORGIEV

Dimitrinka Metodieva

GUGUSHEV & PARTNERS Slavi Mikinski

LEGALEX LAW OFFICE

Blagomir Minov TSVETKOVA, BEBOV AND PARTNERS

Tzvetoslav Mitev Georgiev, Todorov & Co. Vladimir Natchev

Arsov Natchev Ganeva Yordan Navdenov

BOYANOV & CO. Maria Pashalieva

Penkov, Markov & Partners

Lilia Pencheva Experian Bulgaria EAD

Sergey Penev PENEV LLP

Daniela Petkova Dobrev, Kinkin & Lyutskanov

ACKNOWLEDGMENTS

257

Irena Petkova KAMBOUROV & PARTNERS

Gergana Popova Georgiev, Todorov & Co.

Dobrev, Kinkin & Lyutskanov

GYUROV & RIZOV I AW OFFICE

DINOVA RUSEV & PARTNERS

Nikolav Radev

Stefan Radev

Milen Rusev

Elizabeth Sidi

PwC Bulgaria

Julian Spassov

Krum Stanchev

Mihail Stankov

. McGregor & Partners

Konstantin Stoyanov

GUGUSHEV & PARTNERS

Margarita Stoyanova

KAMBOUROV & PARTNERS

V CONSULTING BULGARIA

ARSOV NATCHEV GANEVA

GUGUSHEV & PARTNERS

Kalovan Todorov

Svilen Todorov

Todor Todorov

Georgi Tzvetkov

Rossitsa Valeva

Miroslav Varnaliev

Katya Yurukova

Daniela Zandova

BURKINA FASO

Pierre Abadie

BCEAO

BCEAO

Seydou Balama

Babou Bavili

Burkina Faso

SONAREI

ZOURE

Serge Damiba

Denis Dawende

Archi Consult

Aimé Bonkoungou

BOLLORÉ AFRICA LOGISTICS

Symphorien Agbessadji

Ahmadou Al Aminou Lo

Etude Maître Balama Seydou

LABORATOIRE NATIONAL DU BÂTIMENT

ET DES TRAVAUX PUBLICS (LNBTP)

OFFICE NOTARIAL ME JEAN CELESTIN

CARINET PIERRE ARADIE

ATREND FOOD

UNIMASTERS LOGISTICS PLC.

Penkov, Markov & Partners

PWC BUIGARIA

I AW FIRM

TOVETON

& VELICHKOV

Aleksandrina Terziyska

DANAILOVA, TODOROV AND PARTNERS

TODOROV & DOYKOVA LAW FIRM

Djingov, Gouginski, Kyutchukov

Yordan Terziev

Dobrev, Kinkin & Lyutskanov

Roman Stoyanov Penkov, Markov & Partners

Vessela Tcherneva-Yankova

VIRTUS

Konstantin Rizov

Svetoslav Shterev

MULTIBRANDS

Seydou Diarra Jean Claude Gnamien PwC Côte d'Ivoire

Karim Ilboudo CEFAC

Olé Alain Kam DEMBS ASSOCIATES SARL

Césaire Kambou CABINET D'ARCHITECTURE AGORA

Issaka Kargougou Maison de l'Entreprise du Burkina Faso

Gilbert Kibtonré CEFAC

Alain Gilbert Koala Ordre des Architectes du Burkina

Frédéric O. Lompo Etude Maître Lompo Adeline Messou

PwC Côte d'Ivoire Emmanuella Moulod

PwC Côte d'Ivoire

Hamadé Ouedraogo RÂTIR S A R I

Oumarou Ouedraogo CABINET OUEDRAOGO

Roger Omer Ouédraogo Association Professionnelle des Transitaires & Commissionnaires en Douane Agrées

Alain Serge Paré CABINET YAGUIBOU & YANOGO

Linda Rakotonavalona CABINET JOHN W. FFOOKS & CO.

Bénéwendé S. Sankara CABINET MAÎTRE SANKARA Hermann Lambert Sanon

GROUPE HAGE Moussa Ousmane Sawadogo

DIRECTION GÉNÉRALE DES IMPÔTS

Abdoul Aziz Son CABINET PIERRE ABADIE

Dominique Taty PwC Côte d'Ivoire

Antoine Traore BCEAO

Moussa Traore DIRECTION GÉNÉRALE DES IMPÔTS

Moussa Traore MAISON DE L'ENTREPRISE DU BURKINA Faso

Fousséni Traoré PwC Côte d'Ivoire

Yacouba Traoré Commune de Ouagadougou

Bouba Yaguibou SCPA YAGUIBOU & YANOGO

Emmanuel Yehouessi BCEAO

Dieudonne Zongo NAVITRANS

BURUNDI

Joseph Bahizi BANQUE DE LA RÉPUBLIQUE DU BURUNDI

Cyprien Bigirimana Tribunal de Grande Instance de GITEGA

Adolphe Birehanisenge Agence de Promotion des INVESTISSEMENTS

Ida Djuma RUBEYA & CO - ADVOCATES

Jean Bosco Habumuremyi Guichet Unique de Burundi

Nahimana Ildephonse BANOUE DE LA RÉPUBLIQUE DU Burundi René-Claude Madebari

Chanmalise Bun

PwC Cambodia

Phanin Cheam

Rithy Chey

BNG LEGAL

HBSLAW

Piseth Chun

Chea Dina

MUNICIPALITY OF PHNOM PENH

BUREAU OF URBAN AFFAIRS

Oknha Seng Chhay Our

SENG ENTERPRISES CO., LTD

ELECTRICITÉ DU CAMBODGE (EDC)

Chea Chhaynora

Susanna Coghlan

AAA CAMBODIA LTD.

BUN & Associates

Antoine Fontaine

Bradley J. Gordon

GORDON & ASSOCIATES

Hour Naryth Hem

CBD PARTNER & CONSULTANCY

ELECTRICITÉ DU CAMBODGE (EDC)

ELECTRICITÉ DU CAMBODGE (EDC)

DFDL MEKONG (CAMBODIA) CO.,

Arbitration Council Foundation

Sira Intarakumthornchai

Chhorpornpisey Keo Acleda Bank Plc.

BNG LEGAL

Phalla Im

Prorseth Ing

Sophealeak Ing

BUN & ASSOCIATES

PwC Cambodia

Ke Kimsoeun

Chan Kosal

Alex Larkin

Y Manou

BNG LEGAL

HRSLAW

VDB Loi

Piseth Path

Thea Pheng

BNG LEGAL

BNG LEGAL

Peter Mewes

Clint O'Connell

LTD.

Acleda Bank Plc.

ACLEDA BANK PLC.

Sopoirvichny Ly

Visal Iv

BUN & ASSOCIATES

ENSAFRICA BURUNDI LIMITED Stanislas Makoroka Université du Burundi

Kelly Mategeko LE GÉNIE CIVIL SPRL

Anatole Miburo CABINET ANATOLE MIBURO Patrick Ndayishimiye

Albert Ndereyimana GETRA

Gregoire Nduwimana SDV LOGISTICS Claver Nigarura

RUBEYA & CO - ADVOCATES

Lambert Nigarura MKONO & CO ADVOCATES Charles Nihangaza

Alice Niiimbere

MKONO & CO ADVOCATES Gustave Nijimbere

MKONO & CO ADVOCATES Consolate Ningarukiye

RUBEYA & CO - ADVOCATES Jean-Marie Niyubahwe

Sénat du Burundi Amissi Ntangibingura Guichet Unique de Burundi

Jocelyne Ntibangana Cabinet de Maître Ntibangana

Antoine Ntisigana SODETRA LTD.

Happy Hervé Ntwari MKONO & CO ADVOCATES Francois Nyamoya

AVOCAT À LA COUR Gilbert L.P. Nyatanyi ENSAFRICA BURUNDI LIMITED

Déogratias Nzemba Avocat à la Cour

Prosper Ringuyeneza LE GÉNIE CIVIL SPRL

Willy Rubeya RUBEYA & CO - ADVOCATES

Isaac Rwankineza ENTREPRISE BTCE

Fabien Segatwa

Audace Sunzu

CAMBODIA

GORDON & ASSOCIATES

LINEHAUL EXPRESS (CAMBODIA)

TROIS S (CAMBODGE) LOGISTICS

Maya Ballard-Downs

Vincent Martin Bidez

MORISON KAK & ASSOCIÉS

RED EURNESSE CO LTD

REGIDESO

CO LTD

SON & HENG

SOLUTION

HBS LAW

Ltd.

ETUDE ME SEGATWA

Martin Sindabizera

Thierry Rujerwaka LABORATOIRE NATIONAL DU BÂTIMENT ET DES TRAVAUX PUBLICS (LNBTP) BURUNDI

Sotheaphal Pho BASSAC LAW OFFICE

Allen Prak P&A Asia Law Firm

Borapyn Py DFDL MEKONG (CAMBODIA) CO., LTD.

Kry Rattanak ROYAL ACADEMY FOR JUDICIAL Professions

Matthew Rendall SCIARONI & ASSOCIATES

Chhim Sam Ol VINICK & ASSOCIATES Samroul San

BNG LEGAL Bun Huy Seng DFDL MEKONG (CAMBODIA) CO.,

P&A Asia Law Firm Sophea Sin

BNG LEGAL

Vannarith Siv BNG LEGAL

Lor Sok Arbitration Council Foundation Ponlok Sok

Etienne Donfack

Laurent Dongmo

Abdoullahi Faouzi

COMMERCE EXTERIEUR-GIE

Oréol Marcel Fetue

NIMBA CONSEIL SARL

Isabelle Fomukong

Atsishi Fon Ndikum

Philippe Fouda Fouda BEAC CAMEROON

Fankam Gaelle Laure

Bertrand Gieangnitchoke

Samuel lyug lyug GROUPEMENT DES ENTREPRISES DE

Cabinet Maître Marie Andrée

Eugène Romeo Kengne Sikadi NIMBA CONSEIL SARL

Jean Aime Kounga Cabinet d'Avocats Abeng Roland

Merlin Arsene Kouogang

Jean Michel Mbock Biumla

Augustin Yves Mbock Keked

Martial Mbongue Mpallawoh

THE ABENG LAW FIRM

LEGAL POWER LAW FIRM

Constantin Medou

VANTURE CONSULTING

THE ABENG LAW FIRM

COMMERCE EXTERIEUR-GIE

Etude de Notaire Wo'o

Marie Agathe Ndeme

André François Ndjami

COMMERCE EXTERIEUR-GIE

Marcelin Yoyo Ndoum

Etude de Notaire Wo'o

Laurence Idelette Mouafo

SCP NGASSAM NJIKE & ASSOCIES

GUICHET UNIQUE DES OPERATIONS DU

Patrick Menyeng Manga

GUICHET UNIQUE DES OPERATIONS DU

CABINET MEDOU

Ivan Mélachéo

Rémi Milol

Jules Minamo

KARVAN FINANCE

A D. Monkam

Dieutchou

CADIRE

M&N Law Firm

CADIRE

Frêt et Messagerie du Cameroun

Georges Fopa

FIDUCIAIRE RATIO

Nicaise Ibohn

(GEFMCAM)

JING & PARTNERS

Serge Jokung

Michel Kangmeni

CABINET AUDITEC-FOIRIER

Julienne Kengue Piam Nimba Conseil SARL

NGWE

Paul T. Jing

The Abeng Law Firm

GIFA

GIFA

CABINET D'AVOCATS FOMUKONG

ACHU AND FON-NDIKUM LAW FIRM

Lucas Florent Essomba

CABINET ESSOMBA & ASSOCIÉS

Hyacinthe Clément Fansi

SCP NGASSAM NJIKE & ASSOCIES

GUICHET UNIQUE DES OPERATIONS DU

JING & PARTNERS

Ngamou

GIEA

BNG LEGAL

Sum Sokhamphou ROYAL ACADEMY FOR JUDICIAL Professions

Pheang Sokvirak PwC Cambodia

Nop Sophea ELECTRICITÉ DU CAMBODGE (EDC)

Vannaroth Sovann BNG LEGAL

Phin Sovath BUN & Associates

Ousaphea Suos ACLEDA BANK PLC.

Michael Tan RAF INTERNATIONAL FORWARDING (CAMBODIA) INC

Rathvisal Thara BNG LEGAL

Heng Thy PwC Cambodia

Janvibol Tip TIP & PARTNERS

Seng Vantha SENG ENTERPRISES CO., LTD

Garry Wood CREDIT BUREAU (CAMBODIA) CO. LTD.

Bun Youdy BUN & ASSOCIATES

Potim Yun VDB Loi

Sophal Yun Arbitration Council Foundation

CAMEROON

Roland Abeng THE ABENG LAW FIRM

Rosine Pauline Amboa Legal Power Law Firm

Abel Epse Piskopani Armelle Silvana MOJUFISC Monde Juridique et Fiscal

Armand Atono AES SONEL

Gilbert Awah Bongam ACHU AND FON-NDIKUM LAW FIRM

Thomas Didier Remy Batoumbouck CADIRE

Pierre Bertin Simbafo BICEC

Isidore Biyiha GUICHET UNIQUE DES OPERATIONS DU COMMERCE EXTERIEUR-GIE

Hiol Bonheur FIDUCIAIRE RATIO

Miafo Bonny Bonn BONNY BONN ENTERPRISES

Anne Marie Diboundje Njocke CABINET DIBOUNDJE NJOCKE & Associés

Paul Marie Diamen Mobile Telephone Networks CAMEROON (MTN)

Tognia Djanko CABINET TOGNIA ET ASSOCIES

Joseph Djeuga

I_AFARGE

Aurélien Djengue Kotte CABINET EKOBO

CHILE

Redlines Group

Alberto Alcalde

Fernando Alzate

Felipe Aracena

Luis Avello

Angeles Barría

Sandra Benedetto

PwC Chille

PwC Chile

Urrutia & Cía

URRUTIA & CÍA

CONSTRUCCIÓN

ALESSANDRI

BESALCO S.A.

Mario Bezanilla

Leticia Acosta Aguirre

PUGA ORTIZ ABOGADOS

NOTARÍA ANTONIETA MENDOZA

Alejandra Anguita Avaria

SUPERINTENDENCIA DE QUIEBRAS

Josefina Montenegro Araneda

SUPERINTENDENCIA DE OUIEBRAS

Philippi, Yrarrazaval, Pulido &

BRUNNER, ABOGADOS LTDA.

Enrique Benitez Urrutia

Jorge Benitez Urrutia

Manuel Brunet Bofill

CÁMARA CHILENA DE LA

Francisco Cabezas

Raimundo Camus Yrarrázaval, Ruiz-Tagle,

GOLDENBERG, LAGOS & SILVA

SUPERINTENDENCIA DE BANCOS Y

INSTITUCIONES FINANCIERAS CHILE

PHILIPPI, YRARRAZAVAL, PULIDO &

Núñez Muñoz & Cía Ltda.

BRUNNER, ABOGADOS LTDA.

Núñez Muñoz & Cía Ltda.

CHIRGWIN LARRETA PEÑAFIEL

Yrarrázaval, Ruiz-Tagle,

GOLDENBERG, LAGOS & SILVA

Luis Alberto Cruchaga

BOFILL MIR & ALVAREZ HINZPETER

Urenda, Rencoret, Orrego y Dörr

Francisco della Maggiora

Andrés Dighero

Oscar Douglas

Fernando Echeverria

CÁMARA CHILENA DE LA

BAHAMONDEZ, ALVAREZ & ZEGERS

ALESSANDRI

PWC CHILF

Construcciói

Ernesto Eckholt

Alejandro Eliash

Construcción

CÁMARA CHILENA DE LA

Claudia Paz Escobar

CHIRGWIN LARRETA PEÑAFIEL

Maria Teresa Fernandez

Benjamín Ferrada Guerrero, Olivos, Novoa &

FRRÁZURIZ ABOGADOS

BAHAMONDEZ, ALVAREZ & ZEGERS

María Alejandra Corvalán

Juan Luis Castellon

Andrés Chirgwin

Miguel Capo Valdes

Héctor Carrasco

Javier Carrasco

Paola Casorzo

ABOGADOS

ABOGADOS

IANA

Alcaíno Rodríguez Abogados

CHIRGWIN LARRETA PEÑAFIEL

Simon Pierre Nemba Cabinet Maître Marie Andrée Ngwe

Virgile Ngassam Njiké SCP Ngassam Njike & Associes

Dorothée Marie Ngo Yomb III NIMBA CONSEIL SARL

Julius Ngu Tabe Achu Асни and Fon-Ndikum Law Firm

Marie-Andrée Ngwe Cabinet Maître Marie Andrée Ngwe

Moliki Nitua Tabot Legal Power Law Firm

Mosely Njebayi CSE

Olivier Priso Ville de Douala Communauté Urbaine de Douala

Camille Razalison CABINET JOHN W. FFOOKS & CO.

Willy Ndie Tadmi Legal Power Law Firm

Magloire Tchande PricewaterhouseCoopers Tax & Legal SARL

Pierre Morgant Tchuikwa CADIRE

Nadine Tinen Tchadgoum PwC Cameroun

Tamfu Ngarka Tristel Richard Legal Power Law Firm

Eliane Yomsi Karvan Finance

Philippe Zouna PwC Cameroun

CANADA

First Canadian Title Osler, Hoskin & Harcourt LLP

Toronto Hydro

Torys LLP

TransUnion Canada

Jon A. Levin Fasken Martineau DuMoulin LLP Bekhzod Abdurazzakov

Borden Ladner Gervais LLP Saad Ahmad

Blakes, Cassels & Graydon LLP, member of Lex Mundi

David Bish Torys LLP

Ann Borooah Toronto City Hall

Colin L. Campbell Superior Court of Justice of Ontario

Adrian Cochrane BLAKES, CASSELS & GRAYDON LLP, MEMBER OF LEX MUNDI

John Craig Heenan Blaikie LLP, member of Ius Laboris

Ralph Cuervo-Lorens BLANEY MCMURTRY, LLP

James Farley McCarthy Tetrault LLP

Isabelle Foley Corporations Canada

Paul Gasparatto Ontario Energy Board Jennifer Gaudet

Borden Ladner Gervais LLP Anne Glover

Blakes, Cassels & Graydon LLP, member of Lex Mundi Pamela S. Hughes Blakes, Cassels & Graydon LLP, member of Lex Mundi

Simon Jason Kestenberg Rabinowicz Partners LLP - member of Russell Bedford International

Andrew Kent McMillan LLP

Gloria Kim *PwC Canada* Joshua Kochath

Сомаде Container Lines Christopher Kong

PwC Canada May Luong

Borden Ladner Gervais LLP Alena Makavets

PwC Canada Terry McCann

MLG ENTERPRISES LTD.

William McCarthy First Canadian Title

Patricia Meehan

PwC CANADA William Northcote

Shibley Righton LLP Alfred Page

Borden Ladner Gervais LLP Eric Paton

PwC Canada Nikita Poplavsky Blakes, Cassels & Graydon LLP, MEMBER of LEX MUNDI

Andrew Robertson BLAKES, CASSELS & GRAYDON LLP, MEMBER OF LEX MUNDI

Tony Rodrigues Gaynor Roger Shibley Righton LLP

Paul Schabas Blakes, Cassels & Graydon LLP, member of Lex Mundi

Lincoln Schreiner PwC Canada

Adam Shipowick Borden Ladner Gervais LLP Shane Todd Heenan Blaikie LLP, member of Ius

Sharon Vogel

Borden Ladner Gervais LLP George Waggot

McMillan LLP Andrea White Shibley Righton LLP

1 ARORIS

CAPE VERDE

BANCO CENTRAL DE CABO VERDE EMPRESA DE ELECTRICIDADE E AGUA (ELECTRA) José Manuel Andrade Núcleo Operacional da Sociedade De INFORMAÇÃO Joana Andrade Correia

Raposo Bernardo & Associados Luisa Borges

SF&LB, sociedade de advogados, RL Susana Caetano

PwC Portugal Vasco Carvalho Oliveira Ramos ENGIC Engenheiros Associados

I DA

Manuel de Pina SAMP - Sociedades de Advogados Jorge Lima Delgado Lopes Núcleo Operacional da Sociedade de Informação

Sofia Ferreira Enriquez RAPOSO BERNARDO & ASSOCIADOS Florentino Jorge Fonseca Jesus ENGINEER

Solange Furtado Sanches SF&LB, sociedade de advogados, RL João Gomes

D. Hopffer Almada & Associados Joana Gomes Rosa

Advocacia - Consultoria Teresa Livramento Monteiro

Dulce Lopes, Solange Lisboa Ramos, Teresa Livramento Monteiro-Sociedade de Advogados

Julio Martins Junior Raposo Bernardo & Associados

João Pereira FPS Arlindo Pereira Tavares

Arlindo Tavares Advogados Rita Ramos Land Registry

Nelson Raposo Bernardo Raposo Bernardo & Associados

José Rui de Sena Agência de Despacho aduaneiro Ferreira e Sena Lda

Tito Lívio Santos Oliveira Ramos ENGIC ENGENHEIROS ASSOCIADOS LDA

Henrique Semedo Borges Law Firm Semedo Borges

Arnaldo Silva Arnaldo Silva & Associados Luís Filipe Sousa

PwC Portugal

José Spinola FPS

Frantz Tavares INOVE - Consultores Empresariais

Salvador Varela MJM Advogados Liza Helena Vaz

PwC Portugal Leendert Verschoor PwC Portugal

CENTRAL AFRICAN REPUBLIC

Jean Christophe Bakossa L'ordre Centrafricaine des Architectes

Jean-Noël Bangue Cour de Cassation de Bangui

Blaise Banguitoumba ENERCA (ENERGIE CENTRAFRICAINE)

Maurice Dibert- Dollet Ministère de la Justice

Emile Doraz-Serefessenet Cabinet Notaire Doraz-Serefessenet

Philippe Fouda Fouda

BEAC Cameroon Dolly Gotilogue

Avocate à la Cour Cyr Gregbanda

BAMELEC

CENTRAFRICAINE

Marious Guibaut Metongo TRANSIMEX CENTRAFRIQUE

ENERCA (ENERGIE CENTRAFRICAINE) Serge Médard Missamou CLUB OHADA RÉPUBLIQUE

Patedjore Zoukalne Ministère de l'Urbanisme, de l'Habitat, des Affaires Foncières et des Domaines

Mauricette Monthe-Psimhis CABINET D'AVOCATS & JURISTES Associés Jacob Ngava

Ministère des Finances - Direction Générale des Impôts et des Domaines

Oesimbola Randriamampianina Савилет Јони W. Frooks & Co. Venant Paul Sadam

Ghislain Samba Mokamanede

CABINET D'AVOCATS & JURISTES

Bandiba Max Symphorien CLUB OHADA RÉPUBLIQUE

CABINET JOHN W. FFOOKS & CO.

Benga Nomen Christopher Express Cargo

L'HABITAT, DES AFFAIRES FONCIÈRES ET

Oscar d'Estaing Deffosso

Thomas Dingamgoto

N'Doningar Djimasna

Germain Djomian

BEAC CAMEROON

Innocent

d'Ingenierie

PRICEWATERHOUSECOOPERS TAX &

Cabinet Thomas Dingamgoto

Mahamat Ousman Djidda

Faculté de Droit, Université de

Etude Me Djomian Germain

SOCIETE AFRICAINE D'ARCHITECTURE ET

Philippe Fouda Fouda

Delphine K. Djiraibe

Francis Kadjilembaye Cabinet Thomas Dingamgoto

Avocate à la Cour

Gérard Leclaire

Architectural

Béchir Madet

OFFICE NOTARIAL

Hayatte N'Djiaye

Profession Libérale

Jean Paul Maradas Nado

Ministère de l'Urbanisme

Jean Paul Nendigui

Nissaouabé Passang

Amos D. Tatoloum Onde

Nadine Tinen Tchadgoum

Societe Africaine d'Architecture et

ETUDE ME PASSANG

Ahmat Senoussi

Architectural

D'INGENIERIE

PwC CAMEROUN

Sobdibé Zoua

Abdoulaye Yacouba

Mairie de N'Djamena

CABINET SOBDIBE ZOUA

N CONSULTING

Adoum Daoud Adoum Haroun

Associés

RAMELEC

CHAD

Centrafricaine

S.C.G.A.D.A. ET FILS

Abdelkerim Ahmat

SDV LOGISTICS

Wandi Dassidi Ministère de l'Urbanisme, de

DES DOMAINES

LEGAL SARL

Architectural

N'DIAMENA

Pamela Flores PwC CHILE

Cristian Garcia-Huidobro Boletín de Informaciones Comerciales

Gianfranco Gazzana Guerrero, Olivos, Novoa & Frrázuriz Abogados

Raúl Gómez Yáñez Urenda, Rencoret, Orrego y Dörr

Carolina Gonzalez PwC CHILE

José Gutiérrez PwC Chile

Sofía Haupt Alessandri

Cristian Hermansen Rebolledo ACTIC Consultores

Manuel Hinojosa Núñez Muñoz & Cía Ltda. Abogados

Jorge Hirmas Albagli Zaliasnik Abogados

Javier Hurtado Cámara Chilena de la Construcción

Fernando Jamarne Alessandri

José Ignacio Jiménez Guerrero, Olivos, Novoa & Frrázuriz Abogados

Ignacio Larraín Philippi, Yrarrazaval, Pulido & Brunner, Abogados Ltda.

Andrés Laymuns Urenda, Rencoret, Orrego y Dörr

Jose Luis Letelier Cariola Diez Perez-Copatos & Cia

Andrés Lira Urenda, Rencoret, Orrego y Dörr Santiago Lopez

PwC Chile

María Esther López Di Rubba Fiscalía Banco de Chile

Gianfranco Lotito CLARO & CÍA., MEMBER OF LEX MUNDI Nicole Lüer

Urenda, Rencoret, Orrego y Dörr

Luis Maldonado Croquevielle Conservador de Bienes Raíces y Comercio de Santiago

Marcelo Mardones Núñez Muñoz & Cía Ltda. Abogados

Juan Ignacio Marín Guerrero, Olivos, Novoa & Errázuriz Abogados

Carolina Masihy Carey y Cía Ltda.

Consuelo Maze Núñez Muñoz & Cía Ltda. Abogados

Ignacio Mehech Núñez Muñoz & Cía Ltda. Abogados

Pablo Menchaca Cariola Diez Perez-Copatos & Cia

Nicholas Mocarquer Urenda, Rencoret, Orrego y Dörr Enrique Munita

PHILIPPI, YRARRAZAVAL, PULIDO & BRUNNER, ABOGADOS LTDA.

Rodrigo Muñoz Núñez Muñoz & Cía Ltda. Abogados

Raúl Muñoz Prieto Russell Bedford Chile - member of Russell Bedford International Cristian Olavarria PHILIPP, YRARRAZAVAL, PULIDO & BRUNNER, ABOGADOS LTDA. Sergio Orrego URENDA, RENCORET, ORREGO Y DÖRR Felipe Ossa CLARO & CíA., MEMBER OF LEX MUNDI

Gerardo Ovalle Mahns Yrarrázaval, Ruiz-Tagle,

Goldenberg, Lagos & Silva Luis Parada Hoyl

BAHAMONDEZ, ALVAREZ & ZEGERS Gonzalo Paredes NÚÑEZ MUÑOZ & CÍA LTDA.

Abogados Carmen Paz Cruz Lozano

Alberto Pulido A. Philippi, Yrarrazaval, Pulido & Brunner, Abogados Ltda.

Gonzalo Rencoret Urenda, Rencoret, Orrego y Dörr

Alfonso Reymond Larrain Reymond & Fleischmann Abogados

Ricardo Riesco Philippi, Yrarrazaval, Pulido & Brunner, Abogados Ltda.

Constanza Rodriguez Philippi, Yrarrazaval, Pulido &

BRUNNER, ABOGADOS LTDA. Edmundo Rojas García Conservador de Bienes Raíces y Comercio de Santiago

Alvaro Rosenblut Albagli Zaliasnik Abogados

Hugo Salinas PwC CHILE Andrés Sanfuentes

Philippi, Yrarrazaval, Pulido & Brunner, Abogados Ltda.

Francisco Selamé PwC Chile

Marcela Silva Philippi, Yrarrazaval, Pulido & Brunner, Abogados Ltda.

Luis Fernando Silva Ibañez Yrarrázaval, Ruiz-Tagle, Goldenberg, Lagos & Silva

Alan Smith Smith y Cía

Consuelo Tarud URENDA, RENCORET, ORREGO Y DÖRR Ricardo Tisi L. CARIOLA DIEZ PEREZ-COPATOS & CIA Carlos Torres

Redlines Group Juan Camilo Uribe Philippi, Yrarrazaval, Pulido &

Brunner, Abogados Ltda. Sebastián Valdivieso Yrarrázaval, Ruiz-Tagle,

Goldenberg, Lagos & Silva Víctor Hugo Valenzuela Millán

Matías Varas Yrarrázaval, Ruiz-Tagle, Goldenberg, Lagos & Silva

Nicolás Velasco Jenschke Superintendencia de Quiebras

Luis Felipe Vergara Conservador de Bienes Raíces y Comercio de Santiago

Nicolas Vial Bahamondez, Alvarez & Zegers

Kenneth Werner Agencia de Aduana Jorge Vio y Cía Ltda.

Arturo Yrarrázaval Covarrubias Yrarrázaval, Ruiz-Tagle, GOLDENBERG, LAGOS & SILVA Matías Zegers BAHAMONDEZ, ALVAREZ & ZEGERS Rony Zimerman M. BORIL MIR & ALVAREZ HINZPETER JANA

CHINA

Allen & Overy LLP DLA Piper Shanghai Hai Cheng Economy &

TRADE DEVELOPMENT CO., LTD. Bjarne Bauer Soeia Group

Russell Brown

LенмаnBrown Raymond Cai

Mayer Brown JSM Elliott Youchun Chen

Jun Ze Jun Law Offices Jie Chen

Jun He Law Office, member of Lex Mundi

Mingqing Chen Mayer Brown JSM

Michael Diaz Jr. Diaz, Reus & Targ, LLP

Zhitong Ding Credit Reference Center of People's Bank of China

Chenmin Dong Noronha Advogados

Ella Y-Axis International Trading Co.

Helen Feng Angela Wang & Co.

Wei Gao Beijing Zhongyin Law Firm

Joanna Guo Zнong Lun Law Firm

Yong Hai Baker & McKenzie

Shuquan He Shanghai Univesity

Wenmin He Zhong Lun Law Firm

Huizhong Hu Beijing Huanzhong & Partners

Jinquan Hu King & Wood Mallesons Lawyers

Tony Jian Mayer Brown JSM

lan Lewis Mayer Brown JSM

Audry Li Zhong Lun Law Firm

Qing Li Jun He Law Office, member of Lex Mundi

Jane Liang King & Wood Mailesons Lawyers

Haiyan Liao

Mayer Brown JSM Grace Liu

Hua-Andre CPAs - member of Russell Bedford International Rui Liu Jun He Law Office, member of Lex Mundi Zhiqiang Liu King & Wood Mallesons Lawyers Lucy Lu King & Wood Mallesons Lawyers

Hongli Ma Jun He Law Office, member of Lex Mundi Jonathan Mok Angela Wang & Co. Matthew Mui Notaría 41 de Bogotá

Experian - Datacrédito

CÁRDENAS & CÁRDENAS

Lorena Arambula

Octavio Arango

Posse Herrera Ruiz

Alvaro Armenta

Cesar Barajas

SΑ

CARIBBSA

Lex Mundi

Aurora Barroso

Martha Bonett

CAVELIER ABOGADOS

Carolina Camacho

Posse Herrera Ruiz

Claudia Camargo

PwC Colombia

Camilo Cantor

Darío Cárdenas

Carlos Carvaial

MINISTRY OF FINANCE

Ouk Chittra

Lorena Diaz

PWC COLOMBIA

SUMINISTROS I TDA

Jairo Flechas

GENELEC LTDA

Asociados

Lex Mundi

S.A.

Posse Herrera Ruiz

Catalina Garcia

Natalia García

Juan Eslava

Feline Cuberos

PRIETO & CARRIZOSA S.A.

Maria Cristina Cuestas

DHL GLOBAL FORWARDING

Jose Lloreda Camacho & Co.

María Helena Díaz Méndez

Colombiana de Ingeniera y

María Fernanda Florez

GALLO MEDINA ABOGADOS

Luis Hernando Gallo Medina

BRIGARD & URRUTIA, MEMBER OF

Jose Lloreda Camacho & Co.

GÓMEZ-PINZÓN ZULETA ABOGADOS

Parra, Rodríguez & Cavelier SAS

Alejandro Garcia Botero

Francisco González

CÁRDENAS & CÁRDENAS

IOSE LIOREDA CAMACHO & CO

Mauricio Carvajal Cordoba

ELECTRICITÉ DU CAMBODGE (EDC)

SΑ

SIAP S.A.

Jose Lloreda Camacho & Co.

Jaime Mauricio Angulo Sanchez

Alexandra Arbeláez Cardona

OF RUSSELL BEDFORD INTERNATIONAL

María Aleiandra Arboleda

Armenta Chavarro S A S

Patricia Arrázola-Bustillo

Luis Alfonso Barón Caro

Luis Alfredo Barragán

BRIGARD & URRUTIA, MEMBER OF

PARRA, RODRÍGUEZ & CAVELIER SAS

Leonardo Calderón Perdomo

Instrumentos Públicos de Colombia

Gómez-Pinzón Zuleta Abogados

Colegio de Registradores de

GÓMEZ-PINZÓN ZULETA ABOGADOS

PARRA, RODRÍGUEZ & CAVELIER SAS

RUSSELL BEDFORD COLOMBIA - MEMBER

Enrique Alvarez

PwC CHINA Matthew Murphy MMLC GROUP

Lei Niu Zhong Lun Law Firm

Giovanni Pisacane GWA Greatway Advisory

Andrea Ren Mayer Brown JSM

Tina Shi

Mayer Brown JSM Joe Tam

Mayer Brown JSM Jessie Tang Michael Tso

Shekou Law Firm

MAYER BROWN JSM

Rico W.K. Chan

Celia Wang

Eileen Wang

Kevin Wang

Thomas Wang

Xiaolei Wang

BANK OF CHINA

Kent Woo

Tony Wu

Liu Yan

Flora Yang

Natalie Yu

Xuehua Wang

GUANGDA LAW FIRM

JOINWAY LAWFIRM

MAYER BROWN JSM

BAKER & MCKENZIE

Tian Yongsheng

Shu Jin Law Firm

Xia Yu MMLC Group

Jianan Yuan

MUNDI

Mundi

Bing Zhai

Yi Zhang

Alina Zhu

Roy Zhu

Roy Zou Hogan Lovells

COLOMBIA

CODENSA S.A. ESP

LEWIN & WILLS, ABOGADOS

Xingjian Zhao

DIAZ, REUS & TARG, LLP

ZHONG LUN LAW FIRM

ZHONG LUN LAW FIRM

Vincent Wu

JOINWAY LAWFIRM

ALI BRIGHT LAW OFFICE

MAYER BROWN JSM

Guoqi Wang Hua-Ander CPAs - member of

RUSSELL BEDFORD INTERNATIONAL

Credit Reference Center of People's

BEIJING HUANZHONG & PARTNERS

Y-Axis International Trading Co.

Y-Axis International Trading Co.

JUN HE LAW OFFICE, MEMBER OF LEX

JUN HE LAW OFFICE, MEMBER OF LEX

King & Wood Mallesons Lawyers

PwC China

BAKER & MCKENZIE

Terence Tung

Santiago Gutierrez Jose Lloreda Camacho & Co.

Mónica Hernández Prieto & Carrizosa S.A.

Andrés Hidalgo Jose Lloreda Camacho & Co. Juan José Huertas

Posse Herrera Ruiz

Jhovanna Jiménez Brigard & Urrutia, member of Lex Mundi

Leydi Yurany Joya Florez Russell Bedford Colombia - member of Russell Bedford International

Carlos Mario Lafaurie Escorce PwC COLOMBIA

Jorge Lara-Urbaneja Lara Consultores

Alejandro Linares-Cantillo Gómez-Pinzón Zuleta Abogados S.A.

Ernesto López Cárdenas & Cárdenas

Victoria Maria del Socorro Savince Ltda

Luis Mendoza Jose Lloreda Самасно & Co.

Catalina Menjura Posse Herrera Ruiz

Ricardo Molano

Posse Herrera Ruiz

Juan Carlos Moreno Peralta Rodríguez, Retamoso & Asociados SAS

Francisco Javier Morón López Parra, Rodríguez & Cavelier SAS

Adriana Motta Cavelier Abogados

María Neira Tobón Holguín, Neira & Pombo Abogados

Jorge Osuna Díaz Gestión Integral Eléctrica - GIE

Alvaro Parra Parra, Rodríguez & Cavelier SAS

Natalia Ponce de León Parra, Rodríguez & Cavelier SAS

Carolina Posada Posse Herrera Ruiz

Raul Quevedo Jose Lloreda Camacho & Co.

María Margarita Reyes Uribe Lawyer

Irma Isabel Rivera Brigard & Urrutia, member of Lex Mundi

Luis Carlos Robayo Higuera Russell Bedford Colombia - member of Russell Bedford International

Bernardo Rodriguez Parra, Rodríguez & Cavelier SAS

Maria Isabel Rodriguez Posse Herrera Ruiz

Jaime Alberto Rodríguez Cuestas Notaría 13 de Bogotá

Liliana Maria Rodriguez Retamoso Rodríguez, Retamoso & Asociados SAS

Sonia Elizabeth Rojas Izaquita Gallo Medina Abogados Asociados

Paula Samper Salazar Gómez-Pinzón Zuleta Abogados S.A. María Carolina Sarmiento Posse Herrera Ruiz

Carlos Silva Cavelier Abogados

Alexandra Silveira Jose Lloreda Самасно & Co. Cristina Stiefken

Lewin & Wills, Abogados Raúl Alberto Suárez Arcila

Diana Talero Superintendency of Corporation

Gustavo Tamayo Arango Jose LLOREDA CAMACHO & CO. Olga Viviana Tapias Garcia RusseLL BEDFORD COLOMBIA - MEMBER or RUSSELL BEDFORD INTERNATIONAL Paola Tapiero

Trade Leader Jose Alejandro Torres

Posse Herrera Ruiz Julia Elena Uribe Eastman Jose Lloreda Camacho & Co.

Angela Vaca PwC Colombia

Diana Vaughan

Lewin & Wills, Abogados Frank Velandia

Teclogic Ltda Daniela Vergel

Cárdenas & Cárdenas

Adriana Zapata Cavelier Abogados Alberto Zuleta

Cárdenas & Cárdenas Diana Zuleta

Parra, Rodríguez & Cavelier SAS

COMOROS

UCCIA - UNION DES CHAMBRES DE COMMERCE, D'INDUSTRIE, ET D'AGRICULTURE DES COMORES Chabani Abdallah Halifa GROUPE HASSANATI SOILIHI - GROUPE HASOIL Said Ahmed Aboudou TOPING HIIMY Aboudsaid COMORES CARGO INTERNATIONAL Abdillahe Ahamed Ahamada DIRECTION DE I 'ENERGIE

Bahassani Ahmed Cabinet d'Avocat Bahassani

Mbaraka Al Ibrahim Service de l' Urbanisme Comoros Omar Said Allaoui

E.C.D.I. Mouzaoui Amroine

Organisation Patronale des Comores

Said Ali Said Athouman Union of the Chamber of Commerce

Fahmi Said Ibrahim Cabinet Fahmi Said Ibrahim

Youssouf Ismael Direction Générale des Impôts Nomane Mohamed Mkavavo

ANPI Invest in Comoros

Abdoulbastoi Moudjahidi CLUB OHADA COMORES

Farahati Moussa Organisation Patronale des Comores Said Mohamed Nassur Energie Comoros

Meznoudi Nizar ANPI Invest in Comoros

Nasser Radjabou Direction Générale des routes et transport routiers

Daoud Saidali Toihiri ANPI Invest in Comoros

CONGO, DEM. REP.

CABINET D'ARCHITECTE MARC Perazzone Société Nationale d'Electricité (SNFL) Romain Battajon CARINET BATTAION Prince Bintene CABINET MASAMBA Jean Adolphe Bitenu ANAPI Guillaume Bononge Litobaka ROCAT SPRI Nicaise Chikuru Munyiogwarha CHIKURU & Associés Edmond Cibamba Diata CABINET EMERY MUKENDI WAFWANA

& Associés Jean-Paul Dambana Socodam Ltd

Daniel Dede PwC

Prosper Djuma Bilali Cabinet Masamba

Edouard D'Oreye PwC

Holly Embonga Tomboli *Chikuru & Associés*

Irénée Falanka Cabinet Irénée Falanka

Lydie Isengingo Luanzo Barreau de Kinshasa/Matete Edgar Kalonji

Vincent Kangulumba Mbambi André & Vincent Avocats Associés

Robert Katambu Cabinet Lubala & associés

> Dolores Sonia Kimpwene Etude Kabinda - Cabinet d'Avocats

Phistian Kubangusu Makiese

Cabinet Masamba Emmanuel Le Bras

PwC Jean-Délphin Lokonde

PwC

Mvulukunda Cabinet Masamba Jean-Ambroise Longo Lunga

Cabinet Irénée Falanka Serge Mwankana Lulu

Avocat Vital Lwanga Bizanbila Cabinet Vital Lwanga

Aubin Mabanza Кlam & Partners Avocats

Munir Malik Pacific Trading SPRL

Noel Mangala Cabinet Certac

Jean Claude Mbaki Siluzaku Савілет Мвакі ет Associés

Tanayi Mbuy-Mbiye CABINET MBUY-MBIYE & Associés

Junior Mosei Mbongo Cabinet Masamba Louman Mpoy Mpoy Louman & Associés

Freddy Mulamba Senene Cabinet Munkindji

Hilaire Mumvudi Mulangi Ministère de l'Urbanisme et de l'Habitat ACKNOWLEDGMENTS

L'URBANISME ET HABITAT

Jean Petro

Francis Sassa

COSTA RICA

Mariana Alfaro

Federico Altamura

Gloriana Alvarado

ANDRE TINOCO ABOGADOS

Luis Diego Barahona

Alejandro Bettoni Traube

Eduardo Calderón-Odio

SOLEY, SABORIO & ASOCIADOS

Graciela Fuentes Brealey

Miguel Golcher Valverde

Mecánicos e Industriales

Roy Guzman Ramirez

Mecánicos e Industriales

Ernesto Hütt Crespo

Randall Zamora Hidalgo

Facio & Cañas, member of Lex

Elvis Eduardo Jiménez Gutiérrez

SUPERINTENDENCIA GENERAL DE

Margarita Libby Hernandez

MARGARITA LIBBY Y ASOCIADOS S.A.

MINISTERIO DE COMERCIO EXTERIOR

ENTIDADES FINANCIERAS

Carlos Marin Castro

Jorge Hernández

COSTA RICA ABC

Vivian Jiménez

Oller Abogados

Compañía Nacional de Fuerza

CENTRAL LAW - QUIROS ABOGADOS

Colegio de Ingenieros Electricistas,

Colegio de Ingenieros Electricistas,

Doninelli & Doninelli - Asesores

CENTRAL LAW - QUIROS ABOGADOS

Aisha Acuña

LEXINCORF

JD CANO

ΡΑCHECO COTO

Arnoldo André

Carlos Araya

PwC Costa Rica

PwC Costa Rica

Carlos Barrantes

LURÍDICOS ASOCIADOS

Michael Bruce

Oswald Bruce

BLP ABOGADOS

Maria Campos

Oller Abogados

Adriana Castro

BLP ABOGADOS

Silvia Chacon

Roberto Esquivel

Oller Abogados

Freddy Fachler

PACHECO COTO

Neftali Garro

BLP Abogados

Y 1 117

MUNDI

ACZALAW

ACZALAW

PwC

Alpha Zinga Moko

Regina Nicole Okandza Yoka

DIRECTION GÉNÉRALE DES IMPÔTS

CABINET D'AVOCATS JEAN PETRO

Cabinet d'Avocats Jean Petro

CORDERO & CORDERO ABOGADOS

CARINET ANDRE FRANCOIS OLIENLIM

Andre Francois Ouenum

261

Benoit Mutambayi Kanyuka Cabinet Irénée Falanka

Victorine Bibiche Nsimba Kilembe

Barreau de Kinshasa/Matete Jean-Bienvenu Ntwali Byavulwa

Etude Kabinda - Cabinet d'Avocats Leon Nzimbi

PwC Congo (Democratic Republic of)

Destin Pelete Christie Madudu Sulubika CABINET MADUDU SULUBIKA

Sylvie Tshilanda Kabongo Cabinet Madudu Sulubika

Toto Wa Kinkela Toto & Associés Cabinet d'Avocats Nadine Mundala Walo

CABINET JOHN W FEOOKS & CO

SAGA CONGO - GROUPE BOLLORÉ

CABINET MADUDU SULUBIKA

CONGO, REP.

Cynthia Adoua

Prosper Bizitou

CAP Architects

Claude Coelho

Mathias Essereke

CABINET D'AVOCATS MATHIAS

Philippe Fouda Fouda

Joe Pépin Foundoux

ATELIER D'ARCHITECTURE ET

Maria Eduarda de Lemos

Miranda Correia Amendoeira

& Associados - Sociedade de

BEAC CAMEROON

Gaston Gapo

D'URBANISME

Godinho

PwC

PwC

SOCAR

CENTRALE

Advogados RL

Moise Kokolo

Pascal Kouo

Sogeco - ETDE Congo

Emmanuel Le Bras

Zahour Mbemba

Robert Ngabou

CAP Architects

François Ngaka

Prospèr K. Nzengue

BUSINESS LAWYER AND INTERPRETER

Jean Paul Moliso Samba

BANOUE DES ETATS DE L'AFRIQUE

Ministère de la Construction, de

Morin Boris

TRANSPORTER

ESSEREKE

PwC

PwC

CENTRALE

PwC

FRANCK EXPORT CONGO

Jean Roger Bakoulou

Antoine Bokolo Joue

BANOUE DES ETATS DE L'AFRIQUE

CABINET D'AVOCATS CLAUDE COELHO

Ivannia Méndez Rodríguez Oller Abogados

Andres Mercado Oller Abogados

Gabriela Miranda Oller Abogados

Mario Miranda Gestoría de Desarrollo Inmobiliario GDI, S.A.

Jaime Molina PROYECTOS ICC S.A.

Jorge Montenegro SCGMT ARQUITECTURA Y DISEÑO

Eduardo Montoya Solano SUPERINTENDENCIA GENERAL DE ENTIDADES EINANCIERAS

Cecilia Naranio LEX COUNSEL

Pedro Oller OLLER ABOGADOS

Ramón Ortega PWC FL SALVADOR

Diana Pál-Hegedüs Pál-Hegedüs & Ortega Abogados

Marianne Pál-Hegedüs Ortega PÁL-HEGEDÜS & ORTEGA ABOGADOS

Fernando Pereira Compañía Nacional de Fuerza y Luz

Sergio Pérez

Alvaro Quesada Loría Aguilar Castillo Love

Mauricio Quiros CENTRAL LAW - QUIROS ABOGADOS

Ana Quiros Vaglio TRANSUNION

Ricardo Rodriguez Central Law - Quiros Abogados

Néstor Rodríguez Compañía Nacional de Fuerza Y LUZ

Karla Rojas GESTORÍA DE DESARROLLO INMOBILIARIO GDI, S.A.

Manrique Rojas LEXINCORP

Miguel Ruiz Herrera LEX COUNSEL

Jose Luis Salinas GRUPO INMOBILIARIO DEL PAROUE

Luis Sánchez Facio & Cañas, member of Lex MUNDI

Fernando Sánchez Castillo RUSSELL BEDFORD COSTA RICA / ABBQ CONSULTORES, S.A. - MEMBER OF RUSSELL BEDFORD INTERNATIONAL

Ronny Michel Valverde Mena Extrusiones de Aluminio S.A.

Alonso Vargas Lexincori

Daniela Vargas PwC Costa Rica

Ismael Vargas PwC Costa Rica

Marianela Vargas PwC Costa Rica

Khalid Williams Compañía Nacional de Fuerza y Luz

Rodrigo Zapata Gestoría de Desarrollo Inmobiliario GDLSA

Jafet Zúñiga Salas Superintendencia General de ENTIDADES FINANCIERAS

CÔTE D'IVOIRE

CABINET JOHN W. FFOOKS & CO. CABINET KOUASSI ET ASSOCIÉS Symphorien Agbessadii

BCEAO Ahmadou Al Aminou Lo BCEAO

Claude Aman BOLLORÉ AFRICA LOGISTICS

Ika Raymond Any-Gbayere ANYRAY & PARTNERS

Michel Kizito Brizoua-Bi BILE-AKA, BRIZOUA-BI & ASSOCIÉS Lassiney Kathann Camara CLK Avocats

Asman César CABINET N'GOAN, ASMAN & ASSOCIÉS Aly Djiohou

IJF Conseils Juridioues Junior Doukoure ANYRAY & PARTNERS

Bamba Douty

SID Hippolyte Ebagnitchie Autorité Nationale de Régulation DU SECTEUR DE L'ELECTRICITÉ Stéphane Eholie SIMAT

Liadé Vaudy Gbetibouo CLK Avocats

Koupo Gnoleba MINISTÈRE DE LA CONSTRUCTION

Claude-Andrée Groga CABINET JEAN-FRANÇOIS CHAUVEAU Nanette Kaba Ackah

BOLLORÉ AFRICA LOGISTICS Barnabe Kabore

NOVELEC SARI

Cabinet Noël Y. Koffi

Dramane Kouakou

BOLLORÉ AFRICA LOGISTICS

Fatoumata Konate Toure-B.

Noël Koffi

Fatoumata

Belinda Čačić

Vlatka Cikac

Etude de Me Konate Toure-B.

Kiyobien Kone Société Civile Professionnelle D'AVOCATS (SCPA) LE PARACLET

N'Dri Marielle-Ange Kouakou Juraj Fabijanic

Arsène Dablé Kouassi SCPA Dogué-Abbé Yao & Associés

Dominique Kouvate BOLLORÉ ÁFRICA LOGISTICS

Tape Likane CABINET N'GOAN, ASMAN & ASSOCIÉS

Etude de Maître Mangoua

Etude de Maître Mangoua

PwC Côte d'Ivoire Georges N'Goan

Patricia N'guessan

Jacques Otro Conseil National de l'Ordre des

Athanase Raux

Stephane Samba NOVELEC SARL

CLK AVOCATS

Clarck Limbin

Charlotte-Yolande Mangoua

Adeline Messou

CABINET N'GOAN, ASMAN & ASSOCIÉS

CABINET JEAN-FRANCOIS CHAUVEAU

Architectes

CABINET RAUX, AMIEN & ASSOCIÉS

BILE-AKA, BRIZOUA-BI & ASSOCIÉS

Simon Dognima Silué

Antoine Traore BCEAO

Kotokou Kouakou Urbain ATK Emmanuel Yehouessi

Sanja Jurković PwC Croatia

AND DEVELOPMENT

BABIĆ & PARTNERS

Čačić & Partners

Anita Krizmanić

Andrea Lončar

Marko Lovrić

Josip Lusetic

Miran Macesic

Miroljub Mačešić

Ivana Manovelo

Josip Martinić

VIDAN ATTORNEYS-AT-LAW

MATIJEVICH LAW OFFICE

TIN MATIĆ LAW OFFICE

Domagoj Matica

Čačić & Partners

Zeliana Muslim

HITRO.HR

Ana Padjen

Tomislav Pedišić

Marija Petrović

Miroslav Plašćar

Žurić i Partneri

Anđa Redžić

PwC Croatia

TAX ADMINISTRATION

Gordan Rotkvić

Davor Rukonić

Boris Šavorić

Ana Sihtar

Šavorić & Partners

Irena Šribar Radić

Marko Stilinović

Čačić & Partners

Ognjeslav Sutic

LUCA-SPED D.O.O.

Ingrid Stefan

DIVJAK, TOPIĆ & BAHTIJAREVIĆ

SIHTAR ATTORNEYS-AT-LAW

GJURGJAN & ŠRIBAR RADIĆ LAW FIRM

VUKMIR & ASOCIATES

DIVJAK, TOPIĆ & BAHTIJAREVIĆ

Hrvoje Radić Gjurgjan & Šribar Radić Law Firm

Andrej Matijevich

MATIJEVICH LAW OFFICE

Igor Mirosevic Divjak, Topić & Bahtijarević

FINANCIAL AGENCY - CENTER FOR

Mačešić & Partners, Odvjetnicko

WOLF THEISS

Iva Masten

Petra Matas

Tin Matić

DRUSTVO

DRUSTVO

DRUSTVO

Glinska & Mišković Ltd.

DIVJAK, TOPIĆ & BAHTIJAREVIĆ

CUSTOMS ADMINISTRATION OF CROATIA

Mačešić & Partners, Odvjetnicko

Mačešić & Partners, Odvjetnicko

Mačešić & Partners, Odvjetnicko

Dina Kalaš

Branko Kirin

Ozren Kobsa

Petra Jurković Mutabžija

DIVJAK, TOPIĆ & BAHTIJAREVIĆ

Mačešić & Partners, Odvjetnicko

Croatian Bank for Reconstruction

Marin Svić Praljak & Svić

Zoran Tasić

Branka Tutek

Lana Vdović

WOLF THEISS

Hrvoje Vidan

Željko Vrban

Zrinka Vrtarić

Marin Vuković

Suzana Vulin

AND DEVELOPMENT

lelena Ziacic

DRUSTVO

CYPRUS

INTERNATIONAL

I TD

Olga Adamidou

Achilleas Amvrosiou

Andreas Andreou

CYPRUS GLOBAL LOGISTICS

GANTONI GENERAL ENTERPRISES

ARISTODEMOU LOIZIDES YIOLITIS LLC

George Antoniades

Pavlos Aristodemou

Anita Boyadjian

INFO CREDIT GROUI

PwC Cyprus

PwC Cyprus

Eleni Droussioti

11C

AGENCY

I TD.

Elena Frixou

AGENCY

Amanda Cacoyanni

CHRYSSES DEMETRIADES & CO.

Harry S. Charalambous KPMG

Antonis Christodoulides

Alexia Christodoulou

Thomas Christodoulou

Chrysses Demetriades & Co.

Kypros Chrysostomides

Andrea Chrysostomou

Achilleas Demetriades

Alexandros Economou

Lefteris S. Eleftheriou

Zenonas G. Achillides

CYPRUS STOCK EXCHANGE

CHRYSSES DEMETRIADES & CO.

CYPRUS INVESTMENT PROMOTION

ARTEMIS BANK INFORMATION SYSTEMS

Dr. K. Chrysostomides & Co. LLC

Lellos P. Demetriades Law Office

DR K CHRYSOSTOMIDES & CO. LLC

CYPRUS INVESTMENT PROMOTION

CMS LEGAL

LTD.

Juric & Vrbanovic, Ltd.

Sutvid Uglesic Divjak, Topić & Bahtijarević

VIDAN ATTORNEYS-AT-LAW

DIVJAK, TOPIĆ & BAHTIJAREVIĆ

Petar Živković Divjak, Topić & Bahtijarević

CROATIAN BANK FOR RECONSTRUCTION

MAČEŠIĆ & PARTNERS, ODVJETNICKO

ELECTRICITY AUTHORITY OF CYPRUS

ANTIS TRIANTAFYLLIDES & SONS LLC

ARTEMIS BANK INFORMATION SYSTEMS

P.G. Economides & Co Limited

- MEMBER OF RUSSELL BEDFORD

HEP DISTRIBUTION SYSTEM OPERATOR

CMS LEGAL

BCEAO

CROATIA

Ernst & Young Boris Andreiaš

BABIĆ & PARTNERS Hrvoje Bardek

CMS LEGAL Marija Beher VIDAN ATTORNEYS-AT-LAW Ivo Bijelić PwC Croatia

Natko Bilić STUDIO ЗГНО

Iva Bjelinski GLINSKA & MIŠKOVIĆ LTD.

Karmen Boban Glinska & Mišković Ltd.

Zoran Bohaček

CROATIAN BANKING ASSOCIATION Marko Borsky

Divjak, Topić & Bahtijarević Marijana Božić

Odvjetnički ured Božić Law Office

Iva Božović CROATIAN BANK FOR RECONSTRUCTION AND DEVELOPMENT

Linda Brčić Divjak, Topić & Bahtijarević

Lana Brlek PWC CROATIA

Nana Bulat Čačić & Partners

Čačić & Partners

LAW OFFICE CIKAC

lvan Ćuk Vukmir & Asociates

Saša Divjak DIVJAK, TOPIĆ & BAHTIJAREVIĆ

Renata Duka MINISTRY OF JUSTICE

DIVJAK, TOPIĆ & BAHTIJAREVIĆ

Ronald Given

WOLF THEISS

Tonka Gjoić

Ivan Gjurgjan

Tom Hadzija

Lidija Hanžek

HROK D.O.O.

Romana Ilić

STUDIO 31HD

Irina Jelčić

Ivica Jelovcic

Saša lovičić

WOLF THEISS

Дамсо

Branimir Iveković

IVEKOVIĆ I AW OFFICE

MEMBER OF LEX MUNDI

HANŽEKOVIĆ & PARTNERS LTD.,

Krešimir Golubić

Željko Franjić CUSTOMS ADMINISTRATION OF CROATIA

Glinska & Mišković Ltd.

Gjurgjan & Šribar Radić Law Firm

Korper & Partneri Law Firm

Sisse Riis-Hansen

GORRISSEN FEDERSPIEL

Kim Seiberg

Terry A. Selzer

HUSEN ADVOKATER

Henrik Thuesen

Anders Worsøe

MAGNUSSON

DIIBOUTI

(ODPIC)

Jens Zilstorff

PLESNER LAWEIRM

Ouloufa Ismail Abdo

Nima Ali Warsama

Lubna Bawazir

Wabat Daoud

AVOCATÀ LA COUR

ATELIER D'ARCHITECTURE

Hassan Mohamed Egue

CONTENTIEUX DE LA DIRECTIONS DES

BANQUE CENTRALE DE DJIBOUTI

Mohamed Ali Houssein

DIRECTION DE L'HABITAT ET DE

BANK OF AFRICA MER ROUGE

CARINET D'AVOCATS MARTINET &

Ibrahim Mohamed Omar

Abdallah Mohammed Kamil

Ftude Maître Mohammed Kamii

DIRECTION LEGISLATION &

Daniel Dubois

Mourad Farah

Malik Garad

L'URBANISME

Vincent Istasse

Alain Martinet

CABINET CECA

PIL DJIBOUTI

Ayman Said

CABINET CECA

DOMINICA

Joelle A.V. Harris

Wilmot Alexander

Dominica Employers' Federation

WATERFRONT AND ALIED WORKERS

HARRIS & HARRIS

DEV TRADING LTD.

Joseph Archille

Michael Astaphan

MARINOR ENTERPRIZES

Kertist Augustus

UNION

Abdou Ali Moussa

WABAT DAOUD LAW FIRM

Aicha Youssouf Abdi

MARTINET

Ismael Mahamoud

Universite de Diibouti

Ali Dini

Impots

BANQUE POUR LE COMMERCE ET

BANK OF AFRICA MER ROUGE

WARAT DAOLID LAW FIRM

L'INDUSTRIE - MER ROUGE (BCI MR)

Office Diboutien de la Propriété Industrielle et Commerciale

Line Seyffert

MUNDI

Mundi

Kromann Reumert, member of Lex

Michael Schebye Larsen

Experian Northern Europe

Louise Krarup Simonsen

KROMANN REUMERT, MEMBER OF LEX

Elvira Georgiou Antis Triantafyllides & Sons LLC

Marios Hadjigavriel Antis Triantafyllides & Sons LLC

Christodoulos Hadjiodysseos Scientific Technical Chamber of Cyprus (ETEK)

lacovos Hadjivarnavas Famagusta Chamber of Commerce and Industry

Marina Ierokipiotou Antis Triantafyllides & Sons LLC

Christina Ioannidou Ioannides Demetriou LLC

Georgios Karrotsakis Department of Registrar of Companies and Official Receiver

Spyros G. Kokkinos Department of Registrar of Companies and Official Receiver

Christina Kotsapa Antis Triantafyllides & Sons LLC

Theodoros Kringou First Cyprus Credit Bureau

Nicholas Ktenas Andreas Neocleous & Co. Legal Consultants

Olga Lambrou Mouaimis & Mouaimis Advocates

Margarita Liasi KPMG

Antonis Loizou Antonis Loizou & Associates

George V. Markides KPMG

Pieris M. Markou Deloitte LLP

Christos Mavrellis Chrysses Demetriades & Co.

Demosthenes Mavrellis Chrysses Demetriades & Co.

Costas Mavrocordatos PwC Cyprus

Antigoni Milikouri Cyprus Stock Exchange

Panayotis Mouaimis Mouaimis & Mouaimis Advocates

Demetris Nicolaou Arıstodemou Loizides Yiolitis LLC

Varnavas Nicolaou PwC Cyprus

Stella Papadopoulou Ministry of Interior

Christina Papakyriakou Hasikou Antis Triantafyllides & Sons LLC

Christakis Paroutis ELECTRICITY AUTHORITY OF CYPRUS

Marilou Pavlou Antis Triantafyllides & Sons LLC

Chrysilios Pelekanos PwC Cyprus

Marios Pelekanos Mesaritis Pelekanos Architects -Fingineers

Ioanna Petrou PwC Cyprus

Maria Petsa Cyprus Stock Exchange

Yiannos Pipis Nice Day Developers

Ioanna Sapidou Dr. K. Chrysostomides & Co. LLC

Kritonas Savvides Nice Day Developers

Lambros Soteriou Michael Kyprianou & Co. LLC Anna Stylianou Artemis Bank Information Systems Ltd. Stelios Triantafyllides Antis Triantafyllides & Sons LLC

Irene Tziakouri PwC Cyprus Amalia Vassiliadou

PwC Cyprus Christiana Vassiliou Miliou Antis Triantafyllides & Sons LLC Xenios Xenopoulos

CZECH REPUBLIC

LAWYER

ALLEN & OVERY (CZECH REPUBLIC) LLP, ORGANIZAČNÍ SLOŽKA Vladimír Ambruz Ambruz & DARK, Advokáti, s.r.o. Michaela Baranyková EURO-TREND, S.R.O. - MEMBER OF RUSSELL BEDFORD INTERNATIONAL Libor Bas

Baker & McKenzie Stanislav Bednár Peterka & Partners

Tomáš Běhounek BNT - Pravda & Partner, s.r.o.

Stanislav Beran Peterka & Partners

Martin Bohuslav Ambruz & Dark, advokáti, s.r.o. Jiří Černý

Peterka & Partners Ivan Chalupa Squire Sanders v.o.s. advokátní kancei ář

KANCELAR Peter Chrenko PwC Czech Republic

Jakub Cisar DLA Piper Prague LLP

Martin Dančišin GLATZOVÁ & Co. Matěj Daněk

PRK Partners s.r.o. advokátní kancelář, member of Lex Mundi

Anna Diblikova Wolf Theiss Advokáti s.r.o.

Svatava Dokoupilova Czech Office for Surveying, Mapping and Cadastre

Robert Elefant РwС Сzесн Republic Tereza Erényi

PRK Partners s.r.o. advokátní kancelář, member of Lex Mundi Michal Forýtek

Kinstellar Michal Hanko Bubnik, Myslil & Partners

Vít Horáček Glatzová & Co. Pavel Jakab

Peterka & Partners Marketa Penazova Jancurova

Ambruz & Dark, advokáti, s.r.o. Lenka Katolicka

Ambruz & Dark, advokáti, s.r.o. Jakub Krabec

Baker & McKenzie Adela Krbcová

Peterka & Partners

Martin Krechler GLATZOVÁ & CO.

Aleš Kubáč Ambruz & Dark, advokáti, s.r.o. Petr Kucera CRIF - Czech Credit Bureau, A.S. 7deněk Kučera BAKER & MCKENZIE Petr Kuhn White & Case Bohumil Kunc Notary Chamber, Czech Republic Lukas Lejcek BDP-WAKESTONE S.R.O. Zuzana Luklová Ambruz & Dark, advokáti, s.r.o. Ondrej Lukas Machala ATTORNEY Pavel Mark DLA PIPER PRAGUE LLP Jiří Markvart

Ambruz & Dark, advokáti, s.r.o. Peter Maysenhölder

BNT - Pravda & Partner, s.r.o. Simon Mesrobyanme

Peterka & Partners

Petr Měšťánek *Kinstellar*

Vojtech Mlynar White & Case

Miroslava Mojžišová Ambruz & Dark, advokáti, s.r.o.

David Musil PwC Czech Republic

Jarmila Musilova Czech National Bank

Lenka Navrátilová Ambruz & Dark, advokáti, s.r.o.

Lenka Nemcova Ambruz & Dark, advokáti, s.r.o. Michal Pravda

Wolf Theiss Advokáti s.r.o.

Ambruz & Dark, advokáti, s.r.o. Zdenek Rosicky

Squire Sanders v.o.s. advokátní kancelář

Kamila Rychtarova White & Case Dana Sládečková

Czech National Bank David Šmejdíř

PRK Partners s.r.o. advokátní kancelář, member of Lex Mundi Ladislav Smejkal

White & Case Pavel Srb

Wolf Theiss Advokáti s.r.o. Martin Štěpaník Peterka & Partners

Marek Švehlík Švehlí & Mikuláš advokáti s r.o.

Stanislav Travnicek Energy Regulator Office Czech

Republic Růžena Trojánková Kinsteli ar

Daniel Vitouš Ambruz & Dark, advokáti, s.r.o.

Jiri Vlastnik

Vejmelka & Wünsch, s.r.o. Tomáš Volejník

BNT - Pravda & Partner, s.r.o.

Ludek Vrána Vrána & Pelikán

Vaclav Zaloudek White & Case

Radka Zemanová White & Case DENMARK

CENTER FOR CONSTRUCTION Elsebeth Aaes-Jørgensen Norrbom Vinding, member of lus Lardris

Nima Baharlooie Bruun & Hjejle

Niels Bang Gorrissen Federspiel

Peter Bang Plesner

Thomas Bang

GORRISSEN FEDERSPIEL

LETT LAW FIRM

PLESNER

Merry Hansen

Finn Hasselriis

Husen Advokater

Annette Hastrup

Heidi Hoelgaard

Mette Højberg

BECH-BRUUN LAW FIRM

Hans-Peter Jørgensen Gorrissen Federspiel

BECH-BRUUN LAW FIRM

Christian Th. Kjølbye

Mikkel Stig Larsen

Kromann Reumert, member of Lex

Kromann Reumert, member of Lex

Susanne Schjølin Larsen

Jesper Avnborg Lentz

Jesper Lindell Gotfredsen

Morten Bang Mikkelsen

Michael Vilhelm Nielsen

Advokataktieselskabet Horten

Accura Advokatpartnerselskab

Lars Lindencrone Petersen

Kromann Reumert, member of Lex

Anders Ørskov Melballe

Lita Misozi Hansen

Andreas Nielsen

ACCURA ADVOKATPARTNERSELSKAB

GORRISSEN FEDERSPIEL

PWC DENMARK

PWC DENMARK

Bruun & Hjejle

PLESNER LAWEIRM

PwC Denmark

Jim Øksnebjerg

Carsten Pedersen

BECH-BRUUN LAW FIRM

BECH-BRUUN LAW FIRM

Marianne Philip

MUNDI

Susanne Nørgaard

Jens Steen Jensen

Experian Northern Europe

Kromann Reumert, member of Lex

MAGNILISSON

Mundi

Fva Kava

Lars Kiaer

Mundi

MUNDI

Advokatgruppen

PLESNER LAWFIRM

Frants Dalgaard-Knudsen PLESNER

Frederik Jacob Estrup KROMANN REUMERT, MEMBER OF LEX MUNDI Anne Birgitte Gammeljord

Anne Louise Haack Andersen

Gerald D. Burton Gerald D. Burton's Chambers

Rene Akobi Butcher Isidore & Associates LLP

Jo-Anne Commodore Supreme Court Registry

Lisa de Freitas de Freitas de Freitas and Johnson

Marvlyn Estrado Stephen K.M. Isidore

Isidore & Associates LLP Sandra Julien

Companies and Intellectual Property Office

Noelize N. Knight Gerald D. Burton's Chambers

Richard Peterkin PwC St. Lucia

Joan K.R. Prevost Prevost & Roberts

Eugene G. Royer Eugene G. Royer Chartered Architect

Anya Trim PwC St. Lucia

Barbara Wallace Dominica Association for Industry & Commerce Kevin Williams Attorney-at-Law

Dawn Yearwood Yearwood Chambers

DOMINICAN REPUBLIC

TRANSUNION DOMINICAN REPUBLIC

Rhadys Abreu de Polanco Union Internacional del Notariado Latino

Maria Teresa Acta Headrick Rizik Alvarez & Fernández

Juan Alcalde OMG

Merielin Almonte Merielin Almonte Estudio Legal Joan Carolina Arbaje Berges Jiménez Cruz Peña

Lissette Balbuena Stewart Title Dominicana, S.A.

Jennifer Beauchamps Jiménez Cruz Peña

Laura Bobea Medina & Rizek, Abogados

Ana Isabel Caceres Troncoso y Caceres

Giselle Castillo Superintendencia de Bancos

Ramon Ceballos Ceballos & Sánchez, Ingeniería y Energía, C. por A.

Leandro Corral Estrella & Tupete

Mariano Corral Danna Consulting Solano Corral

Danna Consulting José Cruz Campillo

Jiménez Cruz Peña Marcos de León

Superintendencia de Bancos Sarah de León Perelló

Headrick Rizik Alvarez & Fernández

Juan Carlos De Moya González & Coiscou Rosa Díaz *Jiménez Cruz Peña* Rafael Dickson Morales

Dickson Morales - Abogados | Consultores Alejandro Fernández de Castro

PwC Dominican Republic

Mary Fernández Rodríguez Headrick Rizik Alvarez & Fernániez

Milagros Figuereo

INTERNATIONAL

Gloria Gassó

Melissa Gilbert

Iiménez Cruz Peña

GONZÁLEZ & COISCOU

Guzmán-Ariza

RUSSIN & VECCHI

Nelson Jáquez

Luis J. Jiménez

FERNÁNDEZ

Alcántara

Fabiola Medina

Laura Medina

Jiménez Cruz Peña

GONZÁLEZ & COISCOU

Elisabetta Pedersini

Carolina Pichardo

BIAGGI & MESSIN

BIAGGI & MESSINA

Julio Pinedo

Maria Portes

CASTILLO Y CASTILLO

Arturo Ramirez

Katherine Rosa

Carolina Silié

Fernández

CONSULTORES

Juan Teieda

Jiménez Cruz Peña

Ana Gisselle Valerio

Vilma Veras Terrero

TRONCOSO Y CACERES

Jiménez Cruz Peña

IIMÉNEZ CRUZ PEÑA

AARON SUERO & PEDERSINI

Edward Piña Fernandez

PwC Dominican Republic

AARON SLIERO & PEDERSINI

HEADRICK RIZIK ALVAREZ &

AARON SUERO & PEDERSINI

PwC Dominican Republic

Gisselle Valera Florencio

DICKSON MORALES - ABOGADOS

Juan Manuel Suero

Gilbert Suero Abreu

Doris Miranda

Ramón Ortega

PWC FL SALVADOR

Carlos Marte

IIMÉNEZ CRUZ PEÑA

Fernando Marranzini

HEADRICK RIZIK ALVAREZ &

Jesús Geraldo Martínez

SUPERINTENDENCIA DE BANCOS

MEDINA & RIZEK, ABOGADOS

Agencia de Comercio Exterior CM

Pablo Gonzalez Tapia

Fabio Guzmán-Ariza

Luis Heredia Bonetti

González & Coiscou

OMG

JOB, BÁEZ, SOTO & ASOCIADOS - MEMBER OF RUSSELL BEDFORD

lose Ernesto Garcia A

TRANSGLOBAL LOGISTIC

ECUADOR

PwC Ecuador

INTERNATIONAL

Monica Villafaña

RUSSIN & VECCHI

Chery Zacarías

DLL LAW OFFICE MZ SISTEMAS ELECTRICOS Y ELECTRONICOS

Jeannerette Vergez Soto

JOB, BÁEZ, SOTO & ASOCIADOS

- MEMBER OF RUSSELL BEDFORD

MEDINA & RIZEK, ABOGADOS

PANALPINA WORLD TRANSPORT LLP Pablo Aguirre

Maria Isabel Aillon Pérez, Bustamante y Ponce, member of Lex Mundu

Natalia Almeida-Oleas Pérez, Bustamante y Ponce, member of Lex Mundu

Jorge Aymar Equifax Ecuador Buró de Información Crediticia C.A.

Diego Cabezas-Klaere Cabezas & Cabezas-Klaere

Pablo Chiriboga Dechiara Puente Reyes & Galarza Attorneys-at-Law Cia. Ltda.

Fernando Coral Panalpina World Transport LLP

Lucía Cordero Ledergerber Falconi Puig Abogados

Renato Coronel Pinto & Garcés Asoc. Cía Ltda. - member of Russell Bedford International

José Luis Cuesta Ribadeneira LEXIM Abogados

Gonzalo Diez P. Gonzalo Diez Arquitectos

Miguel Falconi-Puig Falconi Puig Abogados

Martín Galarza Lanas Puente Reyes & Galarza Attorneys-at-Law Cia. Ltda.

Leopoldo González R. Paz Horowitz Robalino Garcés Abogados

Jaime Gordillo PwC Ecuador

Maria Emilia Granja Romero LEXIM Abogados

Arturo Griffin Pérez, Bustamante y Ponce, member of Lex Mundi

Vanessa Izquierdo D. LEXIM Abogados

Vanessa Izquierdo Duncan LEXIM Abogados

Raul Izurieta Izurieta Mora Bowen Law

Veronica Jaramillo Panalpina World Transport LLP

Alvaro Jarrín Superintendencia de Bancos y Seguros

Rubby Lucero Cabezas & Cabezas-Klaere

María Isabel Machado

Carlos Alberto Maldonado Terneus

Empresa Eléctrica Quito SA

Juan Manuel Marchán Pérez, Bustamante y Ponce, member of Lex Mundi Luis Marin-Tobar Pérez, Bustamante y Ponce, member of Lex Mundi Mostafa Abdel Rahim

Ahmed Abdel Warith

AAW CONSULTING ENGINEERS

Adel Saved Abdelfattah

CONSULTANCIES GROUP FOR

Architecture and Decor

Egyptian Electric Utility and

CONSUMER PROTECTION REGULATORY

Omar Abdelsalam

Sherine Abdulla

Amr Abo Elfetouh

Ahmed Abou Ali

Gamal Abou Ali

Alliance Law Firm

Maged Ackad

Ackad Law Office

Mohamed Reda Afifi

Suzan Saad Ahmed

Hazem Ahmed Fathi

HASSOUNA & ABOU ALI

CENTRAL BANK OF FGYPT

ABD EL WAHAB SONS

AAW CONSULTING ENGINFERS

Abd El Wahab Aly Ibrahim

SHALAKANY LAW OFFICE MEMBER OF

Hussein Al Shafi

CAIRO MUNICIPALITY

Mohamed Ali

Mamdoh Aly

Ahmed Amin

Sarah Ammar

Sayed Ammar

Khaled Balbaa

Wagih Barakat

Karim Dabbous

Sherif Dabbous

BEDFORD INTERNATIONAL

REDEORD INTERNATIONAL

Mohamed Darwish

Amal Afifi Dawood

Amany El Bagoury

Ahmed El Gammal

Hassan El Maraashly

Amr El Monayer

PwC Egypt

AAW CONSULTING ENGINEERS

AM Law Firm

LEX MUNDI

DENTONS

AAW CONSULTING ENGINEERS

Sherif Dabbous - member of Russell

SHERIF DABBOUS - MEMBER OF RUSSELL

Sameh Dahroug Ibrachy & Dermarkar Law Firm

COBBETTS INTERNATIONAL CAIRO

SHALAKANY LAW OFFICE, MEMBER OF

THE EGYPTIAN CREDIT BUREAU I-SCORE

Mohamed Refaat El Houshi

KPMG

AL KAMEL LAW OFFICE

AL KAMEL LAW OFFICE

Lex Mundi

LEGAL)

MINISTRY OF INVESTMENT

HASSOUNA & ABOU ALI

Hassouna & Abou Ali

Ashraf Abou Elkheir

Deema Abu Zulaikha

TALAL ABU GHAZALEH LEGAL (TAG-

ENGINEERING CONSULTANCIES OFFICE

AL-SAAD FOR ENGINEERING DESIGNS

TELELAWS

AGENCY

AL KAMEL LAW OFFICE

Favez Abdelaziz

CAIRO MUNICIPALITY

Javier Mori Cockburn Equifax Peru S.A. Francisco Javier Naranjo Grijalva Paz Horowitz Robalino Garcés

Abogados María Dolores Orbe

Vivanco & Vivanco Andrea Pavon

Vicsan Logistics SA Rodrigo Pesantez Pérez, Bustamante y Ponce, member

PEREZ, BUSTAMANTE Y PONCE, MEMBER OF LEX MUNDI

Bruno Pineda-Cordero Pérez, Bustamante y Ponce, member of Lex Mundi

Daniel Pino Arroba Coronel y Pérez

Ramiro Pinto Pinto & Garcés Asoc. Cía Ltda. - MEMBER OF RUSSELL BEDFORD

Patricia Ponce Arteta Bustamante & Bustamante

Martin Portilla Vivanco & Vivanco

Juan Carlos Proaño Panalpina World Transport LLP

Angel Alfonso Puente Reyes Puente Reyes & Galarza Attorneys-at-Law Cia, Ltda,

Juan José Puente Reyes Puente Reyes & Galarza Attorneys-at-Law Cia. Ltda.

Manuel Ramos PwC Ecuador

Sandra Reed-Serrano Pérez, Bustamante y Ponce, member of Lex Mundi

Amparo Romero Romero Arteta Ponce

Diego Romero Romero Arteta Ponce

Gustavo Romero Romero Arteta Ponce

Manuel Rueda Empresa Eléctrica Quito SA

Montserrat Sánchez Coronel y Pérez

Leonardo Sempértegui Sempértegui Ontaneda

Esmeralda Tipán Empresa Eléctrica Quito SA

Ruth Urbano Sempértegui Ontaneda

EGYPT, ARAB REP.

Talal Abu Ghazaleh Legal (TAG-Legal)

Abdel Aal Aly Afifi World Transport Alexandria

Naguib Abadir Nacita Corporation

Mostafa Abd El Rahim Al Kamel Law Office

Mohamed Abd El-Sadek International Center for Law, Intellectual Property and Arbitration (ICLIPA)

Ghada Abdel Aziz Ibrachy & Dermarkar Law Firm

Ibrahim Mustafa Ibrahim Abdel Khalek

General Authority for Investment GAFI

Fessahaie Habte

CONSULTANT

Ali Reza

GROUP

CONTRACTOR

ESTONIA

Ott Aava

METAPRINT I TO

Angela Agur

Risto Agur

Sigrid Aljas

Katrin Altmets

Kedli Anvelt

Maria Beljajeva

Aet Bergmann

Advokaadibüroo

Ülleke Eerik

Heili Haabu

VARUL

I AWIN

Hedi Hepner

Triinu Hiob

Annika Jaanson

ESTONIAN LAND BOARD

Andres Juss

Marko Kairjak

Frica Kaldre

Kadri Kallas

Kristo Kallas

(DISTRIBUTION GRID)

Katre Kasepold

Triin Kaurson

lgor Kostjuk

Villu Kõve

Jevgeni Kazutkin

Andreas Kotsjuba

ESTONIAN SUPREME COURT

Ksenia Kravtshenko Law Office Vares & Partnerid

Helerin Kaldvee

Varui

I AWIN

RAIDLA LEJINS & NORCOUS

BNT KLAUBERG KRAUKLIS

ESTONIAN LAND BOARD

Kadriann Habakukk

Pirkko-Liis Harkmaa

RAIDLA LEJINS & NORCOUS

ATTORNEYS-AT-LAW BORENIUS

HOUGH, HUTT & PARTNERS OU

Advokaadibüroo SORAINEN AS

MAQS Law Firm Estonia Tallinn

Meelis Kaps Eesti Energia Jaotusvõrk OÜ

ESTONIAN LOGISTICS AND FREIGHT

MAQS Law Firm Estonia Tallinn

HOUGH, HUTT & PARTNERS OLI

HOUGH, HUTT & PARTNERS OU

ATTORNEYS-AT-LAW BORENIUS

FORWARDING ASSOCIATION

RAIDLA LEJINS & NORCOUS

ATTORNEYS-AT-LAW BORENIUS

VARUI

Berhane Woldu

Ghetahun Yohannes

ATTORNEY-AT-LAW AND LEGAL

Mebrahtom Habtemariam

Elmi Olindo & Co. PLC - General

SERVICE EFFECTIVENESS RESEARCH

Advocate & Counselor at Law

ATTORNEYS-AT-LAW BORENIUS

MAQS Law Firm Estonia Tallinn

ADVOKAADIBÜROO SORAINEN AS

Advokaadibüroo SORAINEN AS

Advokaadibüroo SORAINEN AS

Farah El Nahas Shalakany Law Office, member of Lex Mundi

Khaled El Shalakany Shalakany Law Office, member of Lex Mundi

Aly El Shalakany Shalakany Law Office, member of Lex Mundu

Passant El Tabei PwC Egypt

Salma ElAmir TELELAWS

Amr Eleish General Authority for Investment GAFI

Ashraf Elibrachy Ibrachy & Partners

Mostafa Elshafei Ibrachy & Partners

Abd-Allah El-Shazly Egyptian Public Prosecution

Yara Elshennawy Shalakany Law Office, member of Lex Mundi

Adham El-Shetehy Arab Academy for Science, Technology and Maritime Transport (AASTMT)

Karim Emam PwC Egypt

Mariam Fahmy Shalakany Law Office, member of Lex Mundi

Shehab Fawzy Ibrachy & Partners

Tarek Gadallah Ibrachy & Partners

Ahmed Hantera EGYPTIAN PUBLIC PROSECUTION

Nafisa Mahmoud Hashem Ministry of Housing and Urban Communities

Mohamed Hashish TELELAWS

Maha Hassan Afifi World Transport Alexandria

Tarek Hassib Al Kamel Law Office

Mohamed Hazzaa Sharkawy & Sarhan Law Firm Omneia Helmy

Egyptian Center for Economic Studies

Mohamed Hisham Hassan MINISTRY OF INVESTMENT

Ramy Hussein Ministry of Investment

Mohamed Kamal Shalakany Law Office, member of Lex Mundi

Salma Kamal Shalakany Law Office, member of Lex Mundi

Ahmed Kamel PwC Egypt

Mohamed Kamel AL KAMEL LAW OFFICE Mohanad Khaled

BDO, KHALED & Co Taha Khaled

BDO, Khaled & Co

Lobna Magdy Shalakany Law Office, member of Lex Mundi

Mustafa Makram BDO, Кнагед & Co Hassan Fahmy Mohamed General Authority for Investment GAFI

> Alia Monieb Ibrachy & Partners Mostafa Mostafa

AL KAMEL LAW OFFICE Mostafa Mohamed Mostafa AL KAMEL LAW OFFICE

Vivan Nabil TELELAWS

Marwa Omara TELELAWS

Ingy Rasekh Mena Associates, member of Amereller Rechtsanwälte

Menha Samy Івгасну & Dermarkar Law Firm

Mohamed Serry Serry Law Office Wael Shaker

Island Group Abdallah Shalash Abdallah Shalash & Co.

Ramy Shalash Abdallah Shalash & Co.

Abdelrahman Sherif Mena Associates, member of Amereller Rechtsanwälte

Omar Sherif Shalakany Law Office, member of Lex Mundi

Sharif Shihata Shalakany Law Office, member of Lex Mundi

Shaimaa Solaiman Challenge Law Firm

Amira Thabet Sherif Dabbous - member of Russell Bedford International

Randa Tharwat Nacita Corporation

Ehab Yehia Egyptian Public Prosecution

Nabil A.B. Yehia Cairo University

Fady Youssef Tarek Zahran AL KAMEL LAW OFFICE

Mona Zobaa Ministry of Investment

EL SALVADOR

AES El Salvador Romero Pineda & Asociados, member of Lex Mundi

Miguel Angel Ale Cargo S.A. de C.V.

Giancarlo Angelucci Lexincorp

Francisco Armando Arias Rivera Arias & Muñoz

Irene Arrieta de Díaz Nuila Arrieta Bustamante

Carlos Baez Nassar Abogados Francisco José Barrientos

FRANCISCO JOSE BARRIENTOS, S.A. DE C.V. Hazel Alexandra Cabezas

Hazel Alexandra Cabezas Aguilar Castillo Love Ana Marcela Caniura

Arrieta Bustamante Carlos Roberto Alfaro Castillo

Carlos Roberto Alfaro Ca Aguilar Castillo Love Ricardo Cevallos Consortium Centro América Abogados Walter Chávez

Gold Service Celina Cruz La Oficina de Planificación del Área Metropolitana de San Salvador (OPAMSS)

Porfirio Diaz Fuentes DLM, Abogados, Notarios & Consultores

Lorena Dueñas Superintendencia del Sistema Financiero

Ericka Elias PwC El Salvador

> David Ernesto Claros Flores García & Bodán

Enrique Escobar Lexincorp

> Alejandra María Escobar Aguilar ACZALAW

Roberta Gallardo de Cromeyer Arias & Muñoz

America Hernandez Ale Cargo S.A. de C.V.

Luis Lievano Instituto Salvadoreño de la Construcción - ISC

Thelma Dinora Lizama de Osorio

Superintendencia del Sistema Financiero

Mario Lozano Arias & Muñoz

> Luis Alfredo Cornejo Martínez Cornejo & Umaña, Ltda. de C.V. - a member firm of Russell Bedford International

Astrud María Meléndez Asociación Protectora de Créditos de El Salvador (PROCREDITO) Miriam Eleana Mixco Reyna

Miriam Eleana Mixco Reyna Gold Service Jocelyn Mónico

Francisco Jose Barrientos, S.A. de C.V.

Fernando Montano Arias & Muñoz

Mario Moran M. Representaciones

Jose Navas All World Cargo, SA de CV

Mauricio Orellana PwC EL SALVADOR

Iris Palma OEA

Andrea Paniagua PwC Dominican Republic

Carlos Pastrana Restauro Elettricità è Costruzioni

Mónica Pineda Machuca ACZALAW

Jose Polanco

Ana Patricia Portillo Reyes Guandique Segovia Quintanilla

Hector Rios Consortium Centro América

Abogados Flor de Maria Rodriguez

Arias & Muñoz Otto Rodríguez

Benjamín Valdez & Asociados

Kelly Beatriz Romero Nassar Abogados Jaime Salinas García & Bodán

> Alonso V. Saravia Asociación Salvadoreña de Ingenieros y Arquitectos (ASIA) Benjamín M. Valdez Tamayo Benjamín Valdez & Asociados

Manuel Telles Suvillaga

María Alejandra Tulipano

Consortium Centro América

Mauricio Antonio Urrutia

SUPERINTENDENCIA DEL SISTEMA

Oscar Torres

ABOGADOS

FINANCIERO

LEXINCORE

Arogados

COURT

Julio Vargas

García & Bodán

A. Vargas Mora

Rene Velasquez

Luis Mario Villalta

GUINEA ECUATORIAL)

Gabriel Amugu

Interactivos GE

CENTURION LLP

Raphaël Beilvert

PWC EQUATORIAL GUINEA

Francisco Campos Braz

Philippe Fouda Fouda BEAC CAMEROON

PwC Equatorial Guinea

PwC Equatorial Guinea

Eddy Garrigo

Javier lñiguez

Marcel Juetson

Sébastien Lechêne

Angel Mba Abeso

Paulino Mbo Obama

Gustavo Ndong Edu

OFICINA DE ESTUDIEOS - ATEG

Maria Luz Ndjondjo Andrada

Antonio-Pascual Oko Ebobo

BERHANE GILA-MICHAEL LAW FIRM

Berhane Gila-Michael Law Firm

CENTURION LLP

CENTURION LLP

AFRI LOGISTICS

Pierre Ngon

SDV LOGISTICS

ATTORNEY-AT-LAW

Jacinto Ona

FRITRFA

CENTURION LLP

Senai Andemariam

Biniam Fessehazion

Berhane Gila-Michael

Ghebremichael

ERITREAN AIRLINES

PwC Eouatorial Guinea

Angel-Francisco Ela Ngomo

IUZGADO DE INSTRUCCIÓN DE BATA

N.J. Ayuk

Solege

Nchama

CONSORTIUM CENTRO AMÉRICA

EQUATORIAL GUINEA

EQUATORIAL GUINEA CONSTITUTIONAL

SEGESA (SOCIEDAD DE ELECTRICIDAD DE

Arias & Muñoz

García & Bodán

Tanja Kriisa PwC Estonia

Anu Maria Kütimaa Advokaadibüroo SORAINEN AS

Peeter Kutman Attorneys-at-Law BORENIUS

Kaia Kuusler Advokaadibüroo SORAINEN AS Erik Lepik

LAWIN

Kerstin Linnart Raidla Lejins & Norcous Liina Linsi

LAWIN

Karin Madisson Advokaadıbüroo SORAINEN AS

Mart Maidla Eesti Energia Jaotusvõrk OÜ (Distribution Grid)

Tiina Maldre Konkurentsiamet Estonian Competition Authority

Marko Mehilane LAWIN

Veiko Meos Krediidiinfo AS

Sandra Metsamärt Advokaadibüroo SORAINEN AS

Jaanus Mody Attorneys-at-Law BORENIUS

Margus Mugu Attorneys-at-Law BORENIUS

Jaana Nõgisto Law Office Nordeus

Airi Noor Konkurentsiamet Estonian Competition Authority

Irina Nossova Varul

Arne Ots Raidla Lejins & Norcous

Karina Paatsi Attorneys-at-Law BORENIUS

Sven Papp Raidla Lejins & Norcous

Kirsti Pent Law Office Nordeus

Sigrid Polli Deloitte Advisory AS

Sirje Rogova Centre of Registers & Information Systems

Tuuli Saarits bnt Klauberg Krauklis Advokaadibüroo

Piret Saartee Ministry of Justice

Katrin Sarap MAQS Law Firm Estonia Tallinn

Kristjan Tamm Advokaadibüroo SORAINEN AS

Aivar Taro Attorneys-at-Law BORENIUS

Tarvi Thomberg Eesti Energia Jaotusvõrk OÜ (Distribution Grid)

Villi Tõntson PwC Estonia

Veikko Toomere MAQS Law Firm Estonia Tallinn

Maris Tudre Centre of Registers & Information Systems

Karolina Ullman MAQS Law Firm Estonia Tallinn Neve Uudelt Raidla Leiins & Norcous Erle Uus KPMG Baltics OÜ Ingmar Vali

Registrate Ja Infosusteemide Keskus Ivo Vanasaun Deloitte Advisory AS Aleksander Vares Law Office Vares & Partnerid Paul Varul Varul Peeter Viirsalu Varul Varul

Ago Vilu *PwC Estonia* Vesse Võhma Urmas Volens Advokaadibüroo SORAINEN AS

ETHIOPIA

Siraj Ahmed Packford International Fikadu Asfaw

Fikadu Asfaw Law Office Wubetu Assefa

Bunna International Bank Adamseled Belav

Zemen Bank Teshome Gabre-Mariam Bokan Teshome Gabre-Mariam Bokan

Law Firm Semere Wolde Bonge

National Bank of Ethiopia Kumlachew Dagne

Berhane Ghebray Berhane Ghebray & Associates Yodit Gurji

FIKADU ASFAW LAW OFFICE Getu Jemaneh

HST Consulting Yosef Kebede

Dashen Bank S.C.

Belay Kebede Alemu Ethiopian Insurance Corporation

Tamrat Assefa Liban Tamrat Assefa Liban Law Offices

Misrak Mengehsa Packford International

Mahlet Mesganaw Mahlet Mesganaw Legal Advisory Office

Mathewos Shamo INDEPENDENT CONSULTANT

Menelik Solomon Dashen Bank S C

Mesfin Tafesse Mesfin Tafese Law Office

Eyasu Tequame

Jehoiachin Techno Pvt. Ltd. Co. Dagnachew Tesfaye Dagnachew Tesfaye Law Office

Michael Teshome Teshome Gabre-Mariam Bokan

Law Firm Amsalah Tsehaye

Amsale Tsehaye & Associates Law Office Roman Woldekidn

Tekleyohannes BW International Business PLC

FIJI

David Aidney Williams & Gosling Ltd. Caroll Sela Ali CROMPTONS SOLICITORS Eddielin Almonte PWC FIJI

Jon Apted Munro Leys

Lisa Apted KPMG

Nehla Basawaiya

Munro Leys Rishi Deo Fui Customs Delores Elliott Data Bureau (Fui) Limited Isireli Fa The Fui Law Society / FA & Company Barristers & Solicitors Lawrence Fung Munro Leys Dilip Jamnadas

Jamnadas and Associates Jerome Kado

РwC Fiji Viren Kapadia Sherani & Co.

Releshni Karan Mishra Prakash & Associates

Intiyaz Khan Fiji Department of Energy

Emily King *Munro Leys* Besant Kumar

Fiji Electricity Authority

Roneel Lal WILLIAMS & GOSLING LTD.

Brenda Nanius Siwatibau & Sloan

Jon Orton Orton Architects

Pradeep Patel

BDO Nilesh Prasad

MITCHELL, KEIL & Associates Ramesh Prasad Lal

Carpenters Shipping Rahul Ral

Carpenters Shipping Abhi Ram Companies Registrar

Ronlyn Sahib

Siwatibau & Sloan Varun Shandil

Munro Leys Om Dutt Sharma

Fiji Electricity Authority

Jagindar Singh Carpenters Shipping

Ronal Singh Munro Leys

Shelvin Singh Parshotam & Co

Atunaisa Siwatibau Siwatibau & Sioan

James Sloan Siwatibau & Sloan

Narotam Solanki PwC Fiji

Shayne Sorby Munro Leys

Eparama Tawake Fiji Electricity Authority

Vulisere Tukama Suva City Council

Chirk Yam PwC Fiл Eddie Yuen Williams & Gosling Ltd.

Manne Airaksinen

Joona Haapamäki

Roschier Attorneys Ltd.

Johanna Haltia-Tapio

Hannes Snellman LLC

Tuija Hartikainen

Joni Hatanmaa

HEDMAN PARTNERS

DITTMAR & INDRENIUS

Leenamaija Heinonen

ROSCHIER ATTORNEYS | TD.

Roschier Attorneys Ltd.

Lauri Jääskeläinen

THE CITY OF HELSINKI

Pekka Jaatinen

Juuso Jokela

Tanja Jussila

WASELIUS & WIST

Mika Karpinnen

HANNES SNELLMAN LLC

Aki Kauppinen Roschier Attorneys Ltd.

National Board of Patents &

Sakari Kauppinen

DITTMAR & INDRENIUS

HANNES SNELLMAN LLC

HANNES SNELLMAN LLC

Tuomas Lukkarinen

Krogerus Attorneys Ltd.

Feva-Leena Niemelä

Ulrika Nirkkonen

Maria Parker

PwC Finland

PwC Finland

Ltd.

Elina Pesonen

Mikko Reinikainen

ROSCHIER ATTORNEYS I TO

Roschier Attorneys Ltd.

Juha-Pekka Nuutinen

Castrén & Snellman Attorneys

Kimmo Mettälä

LINDFORS & CO, ATTORNEYS-AT-

NATIONAL LAND SURVEY OF FINLAND

REGISTRATION

Suvi Knaapila

Tiina Komppa

Mika Lahtinen

Patrik Lindfors

PwC FINLAND

Jan Lilius

LAW LTD.

CASTRÉN & SNELLMAN ATTORNEYS

Building Control Department of

CASTRÉN & SNELLMAN ATTORNEYS

SUOMEN ASIAKASTIETO OY

Seppo Havia

Eeva Impiö

Nina Isokorpi

Ι τd.

I TO

PwC FINLAND

NATIONAL LAND SURVEY OF FINLAND

Timo Airisto

White & Case

Esa Halmari

HEDMAN PARTNERS

Pekka Halme

Roschier Attorneys Ltd.

FINLAND

Ville Ahtola Castrén & Snellman Attorneys Ltd. Aino Saarilahti Attorneys-at-Law Juridia Ltd.

Petri Seppälä

Miria Sikander

Petri Taivalkoski

Seija Vartiainen

PWC FINLAND

Marko Vuori

PWC FINLAND

Matti Sanaksenaho

SANAKSENAHO ARKKITEHDIT

KROGERUS ATTORNEYS LTD.

ROSCHIER ATTORNEYS LTD.

Krogerus Attorneys Ltd.

Gunnar Westerlund

Samuli Woolston

Allen & Overy LLP

Brémond & Associés

Centre de Formalités des

CHAMBER OF COMMERCE

ALA ARCHITECTS

FRANCE

ENTREPRISES

CIC BANK

MAIRIE DE PARIS

Société Générale

Bruno Amigues

Yves Ardaillou

Nicolas Barberis

Hervé Beloeuvre

CARINET RELOEUVRE

Thomas Binet

Andrew Booth

PAUL HASTINGS

CAPSTAN

Dominique Borde

Guillaume Bordier

Franck Buffaud

Delsol Avocats

Audrey Calvas

Michel Combe

CHERON

L'ENERGIE

Lex Mundi

Landwell & Associés

Christian Courivaud

Patricia de Suzzoni

lean-Marc Desaché

Marie-Noelle Dompe

Segolene Dufetel

Jean-Marc Dufour

Benoit Fauvelet

BANOUE DE FRANCE

MAYER BROWN

COMMISSION DE RÉGULATION DE

GIDE LOYRETTE NOUEL, MEMBER OF

DARROIS VILLEY MAILLOT & BROCHIER

FRANCE ECOMMERCE INTERNATIONAL

Isabelle-Victoria Carbuccia

Frédérique Chifflot Bourgeois

SCP COURIVAUD - MORANGE - LORIOT

LAWYER AT THE BAR OF PARIS

MAYER BROWN

IVCH PARIS

LEX MUNDI

Bruno Berger-Perrin

GIDE LOYRETTE NOUEL, MEMBER OF

ANDREW BOOTH ARCHITECT

BERSAY ASSOCIES

ASHURST LLP

Fidai

AMIGUES AUBERTY JOUARY POMMIER

Roschier Attorneys Ltd.

Ingrid Fauvelière Gide Loyrette Nouel, member of Lex Mundi

Jean-Gabriel Flandrois Gide Loyrette Nouel, member of Lex Mundi

Sidonie Fraiche-Dupeyrat LEFÈVRE PELLETIER & Associés

Nassim Ghalimi Veil Jourde

Thierry Gomot Banque de France

Régine Goury Mayer Brown

Kevin Grossmann Cabinet Kevin Grossmann

Beatrice Guernan Salin

Philippe Guibert

Aurelien Hamelle Metzner Associes

Marc Jobert Jobert & Associés

Philippe Jouary Amigues Auberty Jouary Pommier

Didier Laffaille Commission de Régulation de L'Energie

Daniel Arthur Laprès Avocat à la Cour d'Appel de Paris

Charlotte Lavedrine Bouygues Immobilier

Julien Maire du Poset Smith Violet

Pauline Malaplate Conseil Supérieur du Notariat (Paris)

Wladimir Mangel Mayer Brown

Nathalie Morel Mayer Brown

Wye-Peygn Morter Mayer Brown

Jerome Orsel DB Schenker

Cynthia Oussadon Arnaud Pelpel PELPEL AVOCATS

Pierre Petit Pas

Thomas Philippe Mayer Brown

Etienne Pichat Allez & Associés

Nicolas Rontchevsky Lawyer & Professor

Philippe Roussel-Galle Université Paris Descartes

Hugues Roux Banque de France

Jennifer Sachetat Ashurst LLP

Pierre-Nicolas Sanzey Herbert Smith Freehills Paris LLP

Charles Sarrazin Ministère de l'Économie des Finances

Emmanuel Schulte Bersay Associes

Isabelle Smith Monnerville SMITH VIOLET

Camille Sparfel Capstan Lionel Spizzichino PAUL HASTINGS

Marlène-Johanne Suberville Delsol Avocats Jean Svasta

Mayer Brown Sophie Tavergnier Gide Loyrette Nouel, member of

Lex Mundi Jean-Marc Valot Beylouni Carbasse Guény Valot

VERNET Martin Vergier

Commission de Régulation de l'Energie

Philippe Xavier-Bender Gide Loyrette Nouel, member of Lex Mundi

Claire Zuliani Transparence - member of Russell Bedford International

GABON

Cabinet John W. Ffooks & Co.

Etude Maître Gey Bekale Ministère de la Justice, Garde des Sceaux

Municipalité de Libreville Panalpina World Transport

Y.A. Adetona

CABINET FIDEXCE Marcellin Massila Akendengue Société d'Energie et d'Eau du GABON (SEEG) Gianni Ardizzone

SATRAM Madeleine Berre Deloitte Juridique et Fiscal

Benoît Boulikou Société d'Energie et d'Eau du Gabon (SEEG)

Jean-Pierre Bozec Project Law Firm

Daniel Chevallon

MATELEC

Philippe Fouda Fouda

BEAC CAMEROON

Maria Eduarda de Lemos Godinho Miranda Correia Amendoeira & Associados - Sociedade de

Advogados RL Michael Jeannot

Pélagie Massamba Mouckocko PricewaterhouseCoopers Tax & Legal SA

Jean-Joel Mebaley Destiny Executives Architects -Agence du Bord de Mer

Ruben Mindonga Ndongo Thierry Ngomo

ARCHI Pro International

François Nguema Ebane *CABINET ATELIER 5A* Lubin Ntoutoume

CABINET SCP NTOUTOUME ET MEZHER Josette Cadie Olendo

César Apollinaire Ondo Mve Mettre Cour de Cassation du Gabon

Laurent Pommera PricewaterhouseCoopers Tax & Legal SA Christophe A. Relongoué PricewaterhouseCoopers Tax & Legal SA

GAMBIA, THE

Gideon Ayi-Owoo PwC Ghana

Alpha Amadou Barry DT Associates, Independent Correspondence Firm of Deloitte Touche Tohmatsu Limited Abdul Aziz Bensouda

Аміе Bensouda & Co. Amie N.D. Bensouda

Amie Bensouda & Co.

Lamin B.S. Camara Dandimayo Cambers Roy Chalkley

Nana Ama Dodoo PwC Ghana

Jon Goldy Amie Bensouda & Co.

Badgie Ismaila Cherno Alieu Jallow DT Associates, Independent Correspondence Firm of Deloitte Touche Tohmatsu Limiteo

Edrissa Jarjue National Water and Electricity Company I td.

Lamin S. Jatta DT Associates, Independent Correspondence Firm of Deloitte Touche Tohmatsu Limited

Sulayman M. Joof

Sophie Kayemba Mutebi PwC Ghana

Lamin Keita Msıta Enterprise

> George Kwatia РwС Gнама

Omar Njie

Law Firm Omar Njie Mary Abdoulie Samba-

Christensen Legal Practitioner

Hawa Sisay-Sabally Lawyer

Darcy White PwC Gнала

GEORGIA

Irakli Adeishvili Nino Bakakuri

Nodia, Urumashvili & Partners Nino Begalishvili

Colibri Law Firm Giorgi Begiashvili

Begiashvili & Co. Limited Law Offices

Lily Begiashvili Georgia Revenue Service Nino Berianidze

Revaz Beridze Eristavi Law Group

Temur Bolotashvili USAID Economic Prosperity Initiative

Giorgi Chichinadze Zviad Chkhartishvili

APM TERMINALS POTI Ketevan Chokhonelidze THE BANK OF GEORGIA Kakha Damenia Gutidze Damenia Chantladze Solutions ACKNOWLEDGMENTS

The Union of Human Rights and

Nodia, Urumashvili & Partners

GEORGIAN LEGAL PARTNERSHIP

Nodar Mtvarelidze

LAW SUPREMACY DEFENSE

Kakhaber Nariashvili

Lasha Nodia

Maia Okruashvili

Tamta Otiashvili

Manzoor Shah

Joseph Salukvadze

TBILISI STATE UNIVERSITY

GLOBALINK LOGISTICS GROUP

GUTIDZE DAMENIA CHANTLADZE

Manana Shurghulaia

COMPETITION AND STATE

PROCUREMENT AGENCY

Eka Siradze

Irakli Siradze

SOLUTIONS

SOLUTIONS

DELOITTE LLP

BGLLEGA

Colibri Law Firm

Rusudan Sreseli Gutidze Damenia Chantiadze

Giorgi Tavartkiladze

Levan Tektumanidze

Tamara Tevdoradze

David Tomadze

Nino Tsaturova

Samson Uridia

TELAS

Zviad Voshakidze

Maka Zhorzholiani

Ketevan Zukakishvili

Alliance Group Capital

ERISTAVI LAW GROUM

GERMANY

PWC GERMANY

Allen & Overy LLP

Arenth Alexander

Friedhold E. Andreas

Markus Beaumart

DLA PIPER UK LLP

Henning Berger

WHITE & CASE

Jennifer Bierly

DIA PIPER LIK I I P

Jan Bunnemann

DLA PIPER UK LLP

Thomas Büssow

Vanessa Miriam Carlow

PWC GERMANY

COBE BERLIN

Lorenz Czajka

GRAF VON WESTPHALEN

PricewaterhouseCoopers

LEGAL AKTIENGESELLSCHAFT

RECHTSANWALTSGESELLSCHAFT

Helge Dammann

RECHTSANWÄLTE PARTNERSCHAFT

Simeon-Tobias Bolz

Simon Boll

HEUSSEN

Freiling, Andreas & Partner

GSK STOCKMANN + KOLLEGEN

Rechtsanwaltsgesellschaft mbH

LPA LLC Law Firm

Besik Tsimakuridze

Vakhtang Tsintsadze

GEORGIA REVENUE SERVICE

ANDREAS SOFOCLEOUS & CO.

267

Olga Gejadze Georgian Bar Association

Rusudan Gergauli LPA LLC Law Firm

Ilia Giorgadze ARCI Architecture & Development

Lasha Gogiberidze *BGI LEGAL* Tsira Gogichaishvili

Georgian Bar Association

Alexander Gomiashvili

JSC Credit Info Georgia

Mamuka Gordeziani

ITM GLOBAL LOGISTICS

Nana Gurgenidze

LPA LLC LAW FIRM

Izabela Gutidze

Batu Gvasalia

Rusudan Gvazava

New Economic School

Alliance Group Holding

Salome Janelidze

David Javakhadze

Revaz Javelidze

Colibri Law Firm

David Kakabadze

Grigol Kakauridze

Irakli Kandashvili

Tamar Katamadze

NATIONAL AGENCY OF PUBLIC REGISTRY

Mari Khardziani

Anastasia Kipiani

Sergi Kobakhidze

Tamar Kovziashvili

GEORGIAN BAR ASSOCIATION

Alliance Group Holding

Mirab-Dmitry Lomadze

BEGIASHVILI & CO. LIMITED LAW

Law Office Migriauli & Partners

NATIONAL AGENCY OF PUBLIC REGISTRY

Roin Migriauli Law Office Migriauli & Partners

Eteri Mamukelashvili

Jaba Mamulashvili

Irakli Matkava

Robin McCone

Elene Mebonia

Mava Meskhia

I PA LLC LAW FIRM

Ekaterina Meskhidze

Manana Meskhishvili

ERISTAVI LAW GROUP

Nino Mirtskhulava

APM Terminals Poti

PWC GEORGIA

OFFICES

PwC Georgia

PwC Georgia

Aieti Kukava

Tamar Lakerbaia

FRISTAVI LAW GROUP

Salome lobidze

Gia Jandieri

SOLUTIONS

BGI LEGAL

GUTIDZE DAMENIA CHANTLADZE

NATIONAL AGENCY OF PUBLIC REGISTRY

Lali Gogoberidze

268 DOING BUSINESS 2014

Andreas Eckhardt PricewaterhouseCoopers Legal Aktiengesellschaft Rechtsanwaltsgesellschaft

Dieter Endres PwC Germany

Sigrun Erber-Faller Notare Erber-Faller und Voran

Alexander Freiherr von Aretin Graf von Westphalen Rechtsanwälte Partnerschaft

Armineh Gharibian Mayer Brown

Kirsten Girnth DLA PIPER UK LLP

Markus J. Goetzmann C·B·H Rechtsanwälte

Andrea Gruss Merget + Partner

Klaus Günther Oppenhoff & Partner

Marc Alexander Häger Oppenhoff & Partner

Götz-Sebastian Hök Dr. Hök Stieglmeier & Partner

Peter Holzhäuser PricewaterhouseCoopers Legal Aktiengesellschaft Rechtsanwaltsgesellschaft

Ralph Hummel Avocado Law

Helmuth Jordan Jordan & Wagner Rechtsanwaltsgesellschaft mBH

Christof Kautzsch Dentons

Michael Kern Cleary Gottlieb Steen & Hamilton

Henrik Kirchhoff GSK Stockmann + Kollegen

Jens Kirchner DLA Piper UK LLP

Britta Klatte SCHUFA Holding AG

Dirk Kohlenberg PricewaterhouseCoopers Legal Aktiengesellschaft Rechtsanwaltsgesellschaft

Thorsten Korder Logwin Air & Ocean Deutschland GmbH

Jörg Kraffel White & Case

Ernst-Otto Kuchenbrandt Deutsche Bundesbank

Peter Limmer Notare Dr. Limmer & Dr. Friederich

Roland Maaß Latham & Watkins LLP

Sabine Malik SCHUFA Holding AG

Jan Geert Meents DLA PIPER UK LLP

Werner Meier Cleary Gottlieb Steen & Hamilton LLP

Daniel Meier-Greve PricewaterhouseCoopers Legal Aktiengesellschaft Rechtsanwaltsgesellschaft

Sven Müller SCHUFA Holding AG

Eike Najork C·B·H Rechtsanwälte

Ethel Nanaeva Noerr LLP, member of Lex Mundi Michael Neuhausen PricewaterhouseCoopers Legal Aktiengesellschaft Rechtsanwaltsgesellschaft Thomas Winkler

Stefan Wirsch

BEDFORD INTERNATIONAL

LATHAM & WATKINS LLP

Gerlind Wisskirchen

PricewaterhouseCoopers

LEGAL AKTIENGESELLSCHAFT

GRAF VON WESTPHALEN

Christian Zeissler

C·B·H RECHTSANWÄLTE

George K. Acquah

Law Trust Company

COMMISSION OF GHANA

Benjamin Agbotse

XDSDATA GHANA LTD.

Cecilia Akyeampong

TOWN AND COUNTRY PLANNING

Nana Akonu G. P. Amartey Andah and Andah Chartered

Sam Okudzeto & Associates

Andah and Andah Chartered

Wilfred Kwabena Anim-Odame

Kennedy Paschal Anaba

George Ahiafor

DEPARTMENT

Accountants

Accountants

LANDS COMMISSION

Charles Antwi

BEYUO & COMPANY

BANK OF GHANA

Addo Atuah

PWC GHANA

Kwadwo Baafi

Samuel Baddoo

BLAY & ASSOCIATES

Ellen Bannerman

Associates

Associates

Bruce-Lyle Bannerman &

Reginald Bannerman

Stella Bentsi-Enchill

LEXCONSULT AND COMPANY

BRUCE-LYLE BANNERMAN &

Addo Atuah & Co.

Gideon Ayi-Owoo

Ellis Arthur

Angelina Asabea Anno

LARYEA LARYEA & CO. P.C.

Adwoa S. Asamoah-Addo

Fred Asiamah-Koranteng

BOLLORE AFRICA LOGISTICS GHANA

NANA AKLIOKU SARPONG & PARTNERS

ELECTRICITY COMPANY OF GHANA

Nene Amegatcher

LAWFIELDS CONSULTING

Kweku Brebu Andah

Public Utilities Regulatory

H & G Architects and Consultants

Stephen N. Adu

RADAR CONSULT

Larry Adjetey

RECHTSANWAITSGESELLSCHAFT

RECHTSANWÄLTE PARTNERSCHAFT

CMS HASCHE SIGLE

Uwe Witt

Elorian Wolff

GHANA

Domus AG - MEMBER OF RUSSELL

Martin Ostermann Magma Architecture Dirk Otto

Gobbers & Denk Oliver Otto

DLA PIPER UK LLP Laura Pfirrmann CLEARY GOTTLIEB STEEN & HAMILTON LLP

Marlena Polic PricewaterhouseCoopers Legal Aktiengesellschaft Rechtsanwaltsgesellschaft

Thomas Poss Latham & Watkins LLP

Sebastian Prügel White & Case

Julia Pullen C·B·H Rechtsanwälte

Wilhelm Reinhardt

Lатнам & Watkins LLP Sebastian Reinsch

Janke Könnecke Naujok Carl Renner

DLA PIPER UK LLP Alexander Reus DIAZ REUS & TARG LLP

Jan Rudolph Linklaters LLP

Philipp Ruehland PricewaterhouseCoopers Legal Aktiengesellschaft Rechtsanwaltsgesellschaft

Sönke Schröder SALGER Rechtsanwälte

Dietmar Schulz DLA PIPER UK LLP Thomas Schulz

Noerr LLP, member of Lex Mundi Eva-Maria Schünemann

DLA PIPER UK LLP

Frank Schwem DLA PIPER UK LLP Ingrid Seitz

Deutsche Bundesbank Michael Sörgel

DLA PIPER UK LLP Dirk Stiller

PwC Germany Thomas Strassner Orrick, Herrington & Sutcliffe LLP

Tobias Taetzner PwC Germany

Nora Thies Graf von Westphalen Rechtsanwälte Partnerschaft

Arne Vogel PricewaterhouseCoopers Legal Aktiengesellschaft Rechtsanwaltsgesellschaft

Heiko Vogt Panalpina Welttransport GmbH

Katharina von Rosenstiel Orrick Hölters & Elsing

Raimund E. Walch Wendler Tremml Rechtsanwälte Torsten Wehrhahn

Torsten Wehrhahn Kizito Beyuo Deutsche Annington Immobilien SE Beruo & Company Hartmut Wicke Joe Biney

Notare Rudolf Spoerer & Dr. Hartmut Wicke Baj Freight & Logistics Thomas Blankson XDSDATA Ghana Ltd. Stephen Boakye PwC Ghana

Isabel Boaten AB & David

William Callaghan Andah and Andah Chartered Accountants

Diana Asonaba Dapaah Sam Okudzeto & Associates Ras Afful Davis

CLIMATE SHIPPING & TRADING Anthony Doku

Ghana Revenue Authority Saviour Dzuali

BOLLORE AFRICA LOGISTICS GHANA

Clifford Gershon Fiadjoe Andah and Andah Chartered Accountants

Emmanuel Fiati Public Utilities Regulatory Commission of Ghana

Anna Fordjour AB & David

Frank Fugar College of Architecture and PLANNING

Vivor Gershon Marlet Public Utilities Regulatory Commission of Ghana

Roland Horsoo CROWN AGENTS | TD.

Daniel Imadi Bentsi-Enchill, Letsa & Ankomah, member of Lex Mundi

Adam Imoru Ayarna Cadesmee International

Dorothy Kingsley Nyinah Commercial Division, High Court

Emmanuel Kissi-Boateng Public Utilities Regulatory Commission of Ghana

Edem Kofi Penty Law Trust Company

Rosa Kudoadzi Bentsi-Enchill, Letsa & Ankomah, member of Lex Mundi

George Kwatia PwC Ghana

Gloria Laryea Bentsi-Enchill, Letsa & Ankomah, member of Lex Mundi

Stanley Mawuli Sallah Electricity Company of Ghana

Eric Nii Yarboi Mensah Sam Okudzeto & Associates

Jackson Kwaku Obeng Berko Ghana Revenue Authority

Wordsworth Odame Larbi INDEPENDENT CONSULTANT GHANA N.O. Odotei

David Ofosu-Dorte

AB & David Sam Okudzeto Sam Okudzeto & Associates Stella Olerkwor Ackwerh

Land Title Registry Kofi Opong Kora Electrical Services

Rexford Oppong

Mike Oppong Adusah Bank of Ghana

Daniel Osei-Kufuor Osei-Kufuor, Sohne & Partners

Awudu Osman Ghana Revenue Authority Humphrey Otu Ghana Revenue Authority

Jemima Oware The Registrar General

AB & DAVID

Jacob Saah

Felix Tetteh

DEPARTMENT

Doris Tettey

DEPARTMENT

Darcy White

PwC Ghana

GREECE

LABORIS

SAAH & CO.

Cynthia Rockson

LAWFIELDS CONSULTING

Bernard Owusu-Twumasi Оак House

Nana Esi Quansah-Soderberg Ghana Ports and Harbours Authority Wilhelmina Quist-Therson

TOWN AND COUNTRY PLANNING

TOWN AND COUNTRY PLANNING

Dorothy Sena Woanya

LARYEA, LARYEA & CO. P.C.

Ioanna Alexopoulou

Sophia Ampoulidou

Maria Balatsou

Amalia Balla

POTAMITIS-VEKRIS

Ira Charisiadou

ENGINEER

Council

Systems

CHARISIADOU LAW OFFICE

IKRP ROKAS & PARTNERS

Sotiris Constantinou

Theodora D. Karagiorgou

KYRIAKIDES GEORGOPOULOS &

DANIOLOS ISSAIAS LAW FIRM

Dionyssia I. Gamvrakis

Dionysios Gayounelis

Dimitra Georgaraki

member of Lex Mundi

Antigoni Gkarla

Antonios Gkiokas

Katerina Grivaki

ELECTRICAL ENGINEER

Dimitris V. Hatzihristidis

PwC Greece

PwC Greece

PwC Greece

Antonis Giannakodimos

ZEPOS & YANNOPOULOS LAW FIRM,

TEIRESIAS S.A.- BANK INFORMATION

C. PAPACOSTOPOLILOS & ASSOCIATES

GRANT THORNTON LLP

Koutalidis Law Firm

Eleni Dikonimaki

Anastasia Dritsa

Katerina Filippatou

SARANTITIS LAW FIRM

John Gavanozis

K | P Law Firm

TAXEXPERTS

J.G. TECH

Leda Condoyanni

Alkistis Marina Christofilou

HELLENIC CORPORATE GOLIVERNANCE

Euthimiios Chrisis

Koutalidis Law Firm

Drakopoulos Law Firm

KREMALIS LAW FIRM, MEMBER OF IUS

Monica Ordoñez

de Guatemala

Carlos Ortega

Roberto Ozaeta

PwC GUATEMALA

CONSTRUCCIÓN

Claudia Pereira Mayora & Mayora, S.C.

Francisco Pilona

Mélida Pineda

Andres Rivera

Aceros Arquitectónicos

CONSORTIUM - RACSA

Glendy Salguero

PWC GUATEMALA

Saravia & Muño.

SARAVIA & MUÑOZ

Arias & Muñoz

Elmer Vargas

ACZALAW

GUINEA

FRNST & YOUNG

Camara Aly Badara

Mohamed Baldé

Mamadou Barry

L'URBANISME ET HABITAT

Mody Oumar Barry

Privés

SOGUEIRET

Jean Delahaye

Ahmadou Diallo

CHAMBRE DES NOTAIRES

Electricité de Guinée

Christophe Grenier

Soukeina Fofana

(BCRG)

GUINEA

Mohamed Kadialiou Diallo

BANQUE CENTRALE DE GUINÉE

AMA (AFRICAN MARITIME AGENCIES)

PWC GUINEA

Klamcy Solorzano City Hall of Guatemaia City

Mendoza

Alfredo Rodríguez Mahuad

Salvador A. Saravia Castillo

Salvador Augusto Saravia

SUPERINTENDENCIA DE BANCOS

José Augusto Toledo Cruz

Arelis Yariza Torres de Alfaro

MINISTÈRE DE LA CONSTRUCTION, DE

Mamadou Sanoussy Barry

CABINET D'AVOCATS BAO & FILS

CABINET D'AVOCATS BAO & FILS

PROMOTION DES INVESTISSEMENTS

Mouhamed Lamine Bayo

APIP GUINÉE - AGENCE DE

Ibrahima Kalil Berete

BOLLORÉ AFRICA LOGISTICS

SUPERINTENDENCIA DE BANCOS

Ramón Benjamín Tobar Morales

I AW

CARRILLO & ASOCIADOS

REGISTRO GENERAL DE LA PROPRIEDAD

Hugo Rafael Oroxóm Mérida

SUPERINTENDENCIA DE BANCOS

MAYORA & MAYORA, S.C.

Marco Antonio Palacios

Maria Jose Pepio Pensabene

Cámara Guatemalteca de la

CITY HALL OF GUATEMALA CITY

Carla Beatriz Ramirez Cabrera

DÍAZ-DURÁN & ASOCIADOS CENTRAL

PALACIOS & ASOCIADOS

Peter Kapasouris Teiresias S.A.- Bank Information Systems

Evangelos Karaindros Evangelos Karaindros Law Firm Artemis Karathanassi

PwC Greece Catherine M. Karatzas Karatzas & Partners

Rita Katsoula Potamitis-Vekris

Nikolas Kazatzidis Topographer

Anastasia Kelveridou Kyriakides Georgopoulos & Daniolos Issaias Law Firm

Constantinos Klissouras K | P Law Firm

Ioanna Kombou Elias Paraskevas Attorneys 1933

Nicholas Kontizas Zepos & Yannopoulos Law Firm, member of Lex Mundi

Lena Kontogeorgou Notary

Panos Koromantzos Bahas, Gramatidis & Partners

Olga Koromilia PwC Greece

Dimitrios Kremalis Kremalis Law Firm, member of lus Laboris

K. Krisilas BDO

Dimitris Kyparissis TT Helenic Postbank

Ilias S. Kyriakopoulos S.K. Aegis

Tom Kyriakopoulos Kelemenis & Co.

Angela Iliadis KPMG

Konstantinos Logaras Zepos & Yannopoulos Law Firm, member of Lex Mundi

Maragou Lori Elias Paraskevas Attorneys 1933

Christos Makris Emmanuel Mastromanolis

Zepos & Yannopoulos Law Firm, member of Lex Mundi John Mazarakos

Elias Paraskevas Attorneys 1933 Alexandros N. Metaxas

Sarantitis Law Firm

Theodora G. Monochartzi Sarantitis Law Firm

Efi Moucha Militzer & Münch

Konstantinos Nanopoulos TaxExperts Anthony Narlis

CALBERSON SA

George D. Naskaris Koutalidis Law Firm

Marianna Niavi Kelemenis & Co.

Nikos Panagiotopoulos Ektelonistiki

Antonis Pantazis PwC Greece

Dionysios Pantazis Pantazis & Associates

Christina Papachristopoulou K | P Law Firm Elena Papachristou Zepos & Yannopoulos Law Firm, member of Lex Mundi

Konstantinos Papadiamantis Potamitis-Vekris

Alexios Papastavrou *Potamitis-Vekris* Dimitris E. Paraskevas

Elias Paraskevas Attorneys 1933 Michalis Pattakos

Zepos & Yannopoulos Law Firm, member of Lex Mundi Margarita Peristeraki

Mayer Brown Spiros Pilios

PHOENIX Stathis Potamitis POTAMITIS-VEKRIS

Ioanna Poulakou

ZEPOS & YANNOPOULOS LAW FIRM, MEMBER OF LEX MUNDI Maria Preka

Logica Vicky Psaltaki

Sarantitis Law Firm Vicky Psaltis

Potamitis-Vekris

Mary Psylla *PwC Greece* Terina Raptis

Sarantitis Law Firm

Smaragda Rigakou IKRP Roкas & Partners

Vasiliki Salaka Karatzas & Partners Aikaterini Savvaidou

PwC GREECE Konstantinos Siakoulis

Geniko Emboriko Mitroo - G.E.M.I. Sirigos Sotiris Logica

Anastasia Stamou Athens Exchange SA Natassa Stamou Hellenic Exchanges S.A.

Nikolaos Stasinopoulos Notary

Nehtarios Stefanidis OINOKTIMA

Alexia Stratou Kremalis Law Firm, member of Ius Laboris Ligeri Tamvakou Engineer

John Tripidakis John Tripidakis & Associates Law Firm

Panagiota D. Tsitsa Spyros Valvis

PwC Greece Anna Vamialis Kelemenis & Co.

Vasiliki Vasilopoulou K | P Law Firm

Kalliopi Vlachopoulou Kelemenis & Co.

Sofia Xanthoulea

John Tripidakis & Associates Law Firm Amalia Xeini

KREMALIS LAW FIRM, MEMBER OF IUS LABORIS Vicky Xourafa Kyriakides Georgopoulos &

Daniolos Issaias Law Firm

Fredy Yatracou PwC Greece

GRENADA

W.R. Agostini W. R. Agostini & Co. Raymond Anthony RAYMOND ANTHONY & Co. James Bristol HENRY, HENRY & BRISTOL Maria del Pilar Bonilla

Rodrigo Callejas Aquino

Carrillo & Asociados

Gelder Carranza

AGUILAR CASTILLO LOVE

AGUILAR CASTILLO LOVE

FEDECOCAGUA

de Guatemala

CPS LOGISTICS

Luis Diaz

Karla de Mata

PwC GUATEMALA

I AW

BARRIOS

Bonilla, Montano, Toriello &

Juan Pablo Cardenas Villamar

Juan Pablo Carrasco de Groote

Díaz-Durán & Asociados Central

Francisco José Castillo Chacón

Juan Carlos Castillo Chacón

REGISTRO GENERAL DE LA PROPRIEDAD

Gerardo Alberto de León

Anabella de León Ruiz

TRANSUNION GUATEMALA

CONSORTIUM - RACSA

Fanny Estrada

EXPORTADORES

Héctor Flores

Rodolfo Fuentes

FLÉCTRICA

PRECON

lose Gonzalez

Erick Gordillo

Ana Sofia Escriba Barnova

Asociación Guatemalteca de

CITY HALL OF GUATEMALA CITY

PROTECTORA DE CRÈDITO COMERCIAL

Comisión Nacional de Energía

José Estuardo Golóm City Hall of Guatemala City

CITY HALL OF GUATEMALA CITY

Miguel Angel Gualim City Hall of Guatemala City

Carlos Guillermo Herrera

Raúl Stuardo Juárez Leal

SUPERINTENDENCIA DE BANCOS

Asociación Nacional del Café

CITY HALL OF GUATEMALA CITY

OUIÑONES, IBARGÜEN, LUJÁN &

Marco Antonio Martinez

Eduardo Mayora Alvarado Mayora & Mayora, S.C.

Christian Michelangeli

REGISTRO GENERAL DE LA PROPRIEDAD

CARRILLO & ASOCIADOS

María Isabel Luján Zilbermann

Registro General de la Propriedad

Andrés Hernández

CARRILLO & ASOCIADOS

DE GUATEMAI A

Nils Leporowski

Eva Lima

MATA SC

CPS LOGISTICS

Edgar Mendoza

PwC GUATEMALA

Edgar Montes

de Guatemala

LEXINCORP

Edvin Montoya

Anajoyce Oliva

María José Nájera

Carrillo & Asociados

CITY HALL OF GUATEMALA CITY

Antonio Roberto Garcia Escobar

CITY HALL OF GUATEMALA CITY

Gregory Delsol Ministry of Agriculture, Lands, Forestry, Fisheries and the Environment

Carlyle Felix Customs

Cyrus Griffith Labour Department

Madonna Harford Grenada Trade Union Council

Keith Hosten Hosten's (Electrical Services) Ltd.

Winston Hosten Hosten's (Electrical Services) Ltd. Henry Joseph

PKF International

Psyche Julien St. Louis Service

Danile Lewis Ministry of Agriculture, Lands, Forestry, Fisheries and the Environment

Sterl Lyons Bank of Nova Scotia- Grenada

Niel Noel Henry Hudson - Phillips & Co.

Ambrose Phillip

Grenada Port Authority Valentino Sawney

TRADSHIP INTERNATIONAL David R. Sinclair

Sinclair Enterprises Limited

Trevor St. Bernard Lewis & Renwick

Lisa Telesford Supreme Court Registry

Shireen Wilkinson Wilkinson, Wilkinson & Wilkinson

Selwyn Woodroffe Consulting Engineers Partnership

TD

GUATEMALA

DHL GLOBAL FORWARDING ERNST & YOUNG Rafael Alvarado-Riedel

Consortium - RACSA

Pedro Aragón Aragón & Aragón

Mario R. Archila Cruz Consortium - RACSA

Elías Arriaza Sáenz

Consortium - RACSA Roberto Avila

García & Bodán María de los Angeles Barillas

Buchhalter Saravia & Muñoz

Amaury Barrera City Hall of Guatemala City

Jorge Rolando Barrios Bonilla, Montano, Toriello & Barrios

Alejandra Bermúdez

Consortium - RACSA

Yannick Gui ANYRAY & PARTNERS GUINÉE (ARP Guinée)

Jean Baptiste Jocamey CABINET KOÛMY

Amadou Thidiane Kaba Avocat au Barreau de Guinée

Lansana Kaba CARIG

Louis Marie Kakdeu NIMBA CONSEIL SARL

Joseph Koundouno MINISTÈRE DE LA CONSTRUCTION, DE L'URBANISME ET HABITAT

Nounké Kourouma Administration et Contrôl e des GRANDS PROJETS

Mohamed Lahlou PwC Guinea

Fofana Naby Moussa BANQUE CENTRALE DE GUINÉE (BCRG)

Philippe Niamkey BOLLORÉ AFRICA LOGISTICS

Guy Piam NIMBA CONSEIL SARL

Mamadou Saliou Baldé MINISTÈRE DE LA CONSTRUCTION, DE I'URBANISME ET HABITAT

Satouma Yari Sounah FTUDE YANSANE

Assiatou Sow Ministère de la Construction, de l'Urbanisme et Habitat

Paul Tchagna PWC GLIINEA

Abouhacar Salimatou Toure NTM AREEBA GUINEE S.A.

Fatoumata Yari Soumah Yansane OFFICE NOTARIAL

GUINEA-BISSAU

ELECTRICIDADE E AGUAS DA GUINE-BISSAU Ministério da Economia e

Integração Regional Ministério da Justiça

Symphorien Agbessadji RCEAO

Ahmadou Al Aminou Lo BCEAO

Humiliano Alves Cardoso GABINETE ADVOCACIA

Adelaida Mesa D'Almeida JURISCONTA SRL

Octávio Lopes GB LEGAL - MIRANDA ALLIANCE

Jorge Mandinga MANDINGA EMPREITEROS SA

Miguel Mango AUDI - CONTA LDA

Vitor Marques da Cruz MC&A - Sociedade de Advogados, RI

Francisco Mendes MINISTRY OF FOREIGN AFFAIRS

Teresa Pala Schwalbach MC&A - Sociedade de Advogados, R.L.

Eduardo Pimentel Centro de Formalização de EMPRESAS

Armando Procel República da Guiné-Bissau Rogério Reis ROGÉRIO REIS DESPACHANTE

A. Ussumane So Losser LDA BUSINESS DEVELOPMENT CONSULTANTS

Fernando Tavares TRANSMAR SERVICES Antoine Traore BCEAO

> Djunco Suleiman Ture MUNICIPALITY OF BISSAU

Carlos Vamain Gomes & VAMAIN Associados Emmanuel Yehouessi

GUYANA

BCEAO

Dela Britton Britton, Hamilton & Adams Ashton Chase

LAW OFFICE OF ASHTON CHASE Associates

Lucia Desir-John D & I SHIPPING SERVICES Marlon Gonsalves

Rodrigues Architects Ltd. Orin Hinds

ORIN HINDS & ASSOCIATES ARCH. LTD. Renford Homer

GUYANA POWER & LIGHT INC.

Teni Houstv FRASER, HOUSTY & YEARWOOD ATTORNEYS-AT-LAW

Rexford Jackson Singh, Doodnauth Law Firm Cliffton Mortimer Llewelyn John

ATTORNEY-AT-LAW Kalam Azad Juman-Yassin

GUYANA OLYMPIC ASSOCIATION Kashir Khan

Rakesh Latchana RAM & MCRAE CHARTERED ACCOUNTANTS

Alexis Monize GUYANA OFFICE FOR INVESTMENT Manzoor Nadir DIGICOM

Harry Noel Narine PKF INTERNATIONAL

Alvin Parag PAS Cargo Guyana Inc (PAS CARGO GROUP) R.N. Poonai

Poonai & Poonai Christopher Ram RAM & MCRAE CHARTERED

ACCOUNTANTS Vishwamint Ramnarine

Albert Rodrigues

Leslie Sobers

OFFICE OF THE PRIME MINISTER

NATIONAL SHIPPING CORPORATION LTD. Allyson West

Tonika Wilson

Roger Yearwood BRITTON, HAMILTON & ADAMS

HAITI

Architectes et Urbanistes Associés Theodore Achille III UNDP

Lesly Alphonse NOTARY

Mark Kinson Antoine ADEKO ENTERPRISES

Ronald Augustin Le Cabinet Augustin Theodore Avhille III

UNOPS Jean-Batiste Brown

BROWN LEGAL GROUP Martin Camille Cangé FLECTRICITÉ D'HAÏTI

Jean-Henry Céant Notaire Public, Membre de Lasnop Conseiller General de L'Union Internationale du Notariat

Monique César Guillaume PAGS - CABINET D'EXPERTS COMPTABLES

Diacaman Charles CABINET GASSANT

Karine Chenet Diggan d'Adesky

D'ADESKY IMPORT EXPORT S.A.

Philocles Desir ATCAC HOPE CENTER

Jean Baden Dubois

BANQUE DE LA RÉPUBLIQUE D'HAITI Fritz Duroseau

BANQUE DE LA RÉPUBLIQUE D'HAÏTI

Paul Valmy Eugene Ministère de l'Économie et des FINANCES

Camille Fièvre JURISEXCEL CABINET D'AVOCAT

Lucien Fresnel CABINET GASSANT

Frédéric Fritz LE CARINET ALIGUSTIN

Enerlio Gassant

CABINET GASSANT Bernard Honorat Gousse

PASQUET GOUSSE & ASSOCIÉS Carlo Hubert Janvier

Banque de la République d'Haïti

Georgette Jean-Louis BANQUE DE LA RÉPUBLIQUE D'HAITI

Anne-Gernide Joint Unibank

Nadyne M. Joseph UNIRANK

Jean-Marie Lafontant Registre des Sûretés Mobilières Robert Laforest

. Ministère des Travaux Publics

CABINET PATRICK LAURENT & ASSOCIÉS

Patrick D. Frantz Laurent

Camille Leblanc

Patricia Lebrun

Wilhem Lemke

Garry Lhérisson

Garry Lherissson

Louis Gary Lissade

D'URBANISME

CARINET LISSADE

Roberson Louis

CABINET GASSANT

ATELIER D'ARCHITECTURE ET

ENMARCOLDA SA

LEBALANC & ASSOCIÉS

CABINET VIEUX & ASSOCIÉS

MINISTÈRE DES TRAVAUX PUBLICS,

TRANSPORTS ET COMMUNICATIONS

CABINET LAFOREST Ronald Laraque

PFK Barcellos, Narine & Co

RODRIGUES ARCHITECTS LTD.

Shaundell Stephenson

Gidel Thomside

PwC

PwC

Benjamin-Jadotte, Ingénieurs,

Daphne Louissaint

Denia Escalon

PwC Honduras

Jessica Handal

Arias & Muñoz

Maria Irias

ARIAS & MUÑOZ

ACZALAW

Asociados

Δεοσιληρος

Asociados

ABOGADO

Claribel Medina

Andrea Idiáquez

AGUILAR CASTILIO LOVE

Evangelina Lardizábal

Carlos Lopez Contreras ACZALAW

IRÍAS & ASOCIADOS - CORRESPONDENT

Armida María López de Arguello

CENTRAL LAW MEDINA, ROSENTHAL &

CENTRAL LAW MEDINA, ROSENTHAL &

Jesús Humberto Medina-Alva

Juan Carlos Meiía Cotto

Iván Alfredo Vigíl Molina

INSTITUTO DE LA PROPIEDAD

Ricardo Montes Belot

Arias & Muñoz

PWC HONDURAS

Vanessa Oquelí

García & Bodán

Ramón Ortega

PWC EL SALVADOR

McCormick

GRUPO MCCOS

Danna Paredes

PwC Honduras

ABOGADOS

Asociados

Dino Rietti

Arquitecnic

Milton Rivera

PwC Honduras

René Serrano

Arias & Muñoz

Aguilar Castillo Love

Cristian Stefan Handal

Roberto Manuel Zacarías

Zacarías & Asociados

Mario Rubén Zelaya

ENERGÍA INTEGRAL S. DE R.L. DE C.V.

IRÍAS & ASOCIADOS - CORRESPONDENT

OF RUSSELL BEDFORD INTERNATIONAL

Gabriela Zelaya

Carlos Zúniga

AC7ALAW

Advocatus Law Firm

Hilsy Villalobos

GARCÍA & BODÁN

Armida Villela

ACZALAW

Urrutia

José Ramón Paz

CONSORTIUM CENTRO AMÉRICA

Marco Ponce Central Law Medina, Rosenthal &

Enrique Rodriguez Burchard

Jose Conrado Osorio

Ramón F. Morales

Central Law Medina, Rosenthal &

Guadalupe Martinez Casas

OF RUSSELL BEDFORD INTERNATIONAL

Oscar Armando Girón

Asociación Hondureña de

NAVIEROS (AHCORENA)

Compañías y Representantes

Kathia Magloire CABINET GASSANT Dieuphète Maloir

Jean Yves Noel

Joseph Paillant

Micosky Pompilus

Georges Andy Rene

Jean Louis Richard

Jean Frederic Sales

Margarette Sanon

Jean Luvien St. Louis

Conservation Foncière

Paul Edouard Ternier

Sibylle Theard Mevs

THEARD & ASSOCIES

VANDAL & VANDAL

Serge Henri Vieux

CABINET VIEUX & ASSOCIÉS

CNBS - COMISION NACIONAL DE

Gustavo Argüello Agüero

CONSORTIUM CENTRO AMÉRICA

CONSORTIUM CENTRO AMÉRICA

CONSORTIUM CENTRO AMÉRICA

Víctor Manuel Cuadra Burlero

Francisco Guillermo Durón

Juan José Alcerro Milla

Aguilar Castillo Love

Jose Miguel Alvarez

José Simón Azcona

Adrián Burgos

Fredy Castillo

García & Bodán

Carlos Chavarria

Inmobiliaria Alianza SA

Francois Serant

Michel Succar

CABINET LISSADE

Salim Succar

CABINET LISSADE

CABINET SALES

Jean Vandal

Antwan Zele

Hotteenmusic

HONDURAS

BANCOS Y SEGUROS

Mario Aguero

Arias & Muñoz

ACZALAW

Abogados

Abogados

AROGADOS

Graciela Cruz

García & Bodán

Ricardo Duarte

García & Bodán

BUFETE DURÓN

Lopez

CONSTRUCTORA URBE

FINANCES

Erol Saint-Louis

CABINET SALES

INVESTISSEMENTS

BUCOFISC

CENTRE DE FACILITATION DES

BUCOFISC

SAM CONSTRUCTION

Alexandrine Nelson

CHATELAIN CARGO SERVICES SA

Noel, Cabinet d'Expert-Comptables

CABINET CHALMERS AND CHALMERS

Banque de la République d'Haïti

BANQUE DE LA RÉPUBLIQUE D'HAITI

Ministère de l'Économie et des

Jolly Abraham

DESAL & DIWANI

Lzafeer Ahmad

Fraser Alexander

P. V. Balasubramaniam

TRILEGAL

TRILEGAL

JURIS CORP

BFS LEGAL

JURIS COR

Juris Corf

Ashish Banga

Sumitava Basu

Neeraj Bhagat

M.L Bhakta

KANGA & CO.

Sushil Bhasin

Rachita Bhat

PwC India

LURIS CORP

Rewati Bobde

Nidhi Bothra

Leena Chacko

I TD

ADVOCATE

SOLICITORS

COMPANY SECRETARIES

NEERAJ BHAGAT & CO.

Pradeep Bhandari

BHASIN INTERNATIONAL

SURESH A. SHROFF & CO.

Saurav Bhattacharya

Intuit Management Consultancy

Amarchand & Mangaldas &

VINOD KOTHARI & CO. PRACTICING

Amarchand & Mangaldas &

CREDIT INFORMATION BUREAU (INDIA)

SINGH & ASSOCIATES, ADVOCATES AND

Sachin Chugh Singhi Chugh & Kumar, Chartered

SURESH A. SHROFF & CO.

Harshala Chandorkar

LEGASIS SERVICES PVT. LTD.

Prashant Chauhan

Jvoti Chaudhari

Daizv Chawla

Manjula Chawla

Poorvi Chothani

PHOENIX LEGAL

Accountants

Ketan Dalal

Amrita Decruz

Vishwang Desai

Prashant Dharia

ANANT INDUSTRIES

Manish Dhingra

Farida Dholkawala

DESAL & DIWANI

Thambi Durai

T. DURAI & CO.

BFS LEGAL

TRILEGAL

Ritika Ganiu

PHOENIX LEGAL

Rahul Garg

PwC India

DHINGRA & SINGH - ATTORNEYS-

Ferdinand Duraimanickam

Prithwijit Gangopadhyay

Deepak Deshmukh

DESAI & DIWANJ

PwC India

TRILEGAL

LURIS COR

AT-LAW

Mahima Ahluwalia

HONG KONG SAR, CHINA

DLA PIPER

Y H Tsang & Co. Duncan Abate

Mayer Brown JSM

Albert P.C. Chan The Hong Kong Polytechnic University

Kenneth Chan Hong Kong Economic & Trade Office

Leonard Chan JLA-Asia

Nick Chan Souire Sanders

Vashi Chandiramani Excellence International

Winnie Cheung The Land Registry of Hong Kong

Robert Chu Economic Analysis and Business Facilitation Unit

Jimmy Chung James Ngai & Partners CPA Limited - member of Russell Bedford Intrenational

Nicholas Cook Mayer Brown JSM

Jeremy Cunningham Mayer Brown JSM

Dominic Gregory Ashurst LLP

Keith Man Kei Ho Wilkinson & Grist

Basil Hwang Dechert

Salina Ko APL Hong Kong

KK Kwan Customs and Excise Department

Peter Kwon Ashurst LLP

Anita Lam Mayer Brown JSM

Billy Lam Mayer Brown JSM

Christie Lam Hong Kong Financial Secretary

Cindy Lam The Land Registry of Hong Kong

Andas Lau The Land Registry of Hong Kong Dong Ho Lee

ORRICK, HERRINGTON & SUTCLIFFE LLP

Juliana Lee Mayer Brown JSM

John Lees JLA-Asia

Rita Leung Squire Sanders

Shung Chi Leung Customs and Excise Department

Gabrielle Liu Mayer Brown JSM

Terry LK Kan SHINEWING Specialist Advisory Servivces Limited

Dickson Lo Maunsell AECOM Group Jonathan Luk

Mayer Brown JSM Psyche S.F. Luk

Fairbairn Catley Low & Kong

Kay McArdle Mayer Brown JSM

Kok Leong Ngan CLP Power Hong Kong Limited

Kenneth Poon The Land Registry of Hong Kong

Martinal Quan Metopro Associates Limited Matthias Schemuth

Mat Ng JLA-Asia

Ashurst LLP Holden Slutsky

Pacific Chambers Ted Tang Mayer Brown JSM

Thomas Tang Maunsell AECOM Group

Charles To

Squire Sanders Hong Tran

Mayer Brown JSM

Anita Tsang PwC Hong Kong

Derek Tsang

Mayer Brown JSM Laurence Tsong TransUnion Hong Kong

Cliff Tsui II A-Asia

Paul Tsui Hong Kong Association of Freight Forwarding & Logistics Ltd (HAFFA) Leung Wan

INLAND REVENUE DEPARTMENT, HKSAR

Christopher Whiteley Ashurst LLP

Agnes Wong Companies Registry, HKSAR

Charlton Wong Maunsell AECOM Group

Fergus Wong PwC Hong Kong

Patrick Wong Mayer Brown JSM

Peter Yu PwC Hong Kong

HUNGARY

Allen & Overy LLP Cargo-Partner Mark Balastyai Futureal Group

Diana Balazs PwC Hungary

Péter Bárdos Law Firm Dr. Péter and Rita Bárdos

Sándor Békési Partos & Noblet Hogan Lovells

Erika Berdi Cseri & Partners Law Offices

Péter Berethalmi Nagy és Trócsányi Law Office, member of Lex Mundi

MEMBER OF LEX MUNDI Hedi Bozsonyik Szecskay Attorneys-at-Law

Zsuzsanna Cseri Cseri & Partners Law Offices

Gábor Dohány Partos & Noblet Hogan Lovells

András Elekes Immobilia Real Estate Development kft

Tamás Esze ^{BPV} | ÁDI NÉMETH ATTORNEYS-AT-LAW Gábor Felsen Felsen Katona

Veronika Francis-Hegedűs bpv | Jádi Németh Attorneysat-Law Ásta Guðrún Beck

Karen Bragadóttir

Þórður Ólafur Búason

Eymundur Einarsson

Reykjavik Municipal Building

Endurskoðun og ráðgjöf ehf

- MEMBER OF RUSSELL BEDFORD

LOGOS, MEMBER OF LEX MUNDI

Skuli Th. Fjeldsted Fjeldsted, Blöndal & Fjeldsted

LOGOS, MEMBER OF LEX MUNDI

Guðrún Guðmundsdóttir

Sigríður H. Kristjánsdóttir

Hörður Davíð Harðarson

Margrét Hauksdóttir

Jón Ingi Ingibergsson

Aðalsteinn E. Jónasson

Erlingur E. Jónasson

Tollstjóri - Directorate of Customs

PRICEWATERHOUSECOOPERS LEGAL EHF

Jóhann Magnús Jóhannsson

LOGOS MEMBER OF LEX MUNDI

Helga Melkorka Óttarsdóttir

LOGOS, MEMBER OF LEX MUNDI

Olafur Arinbjorn Sigurdsson LOGOS, MEMBER OF LEX MUNDI

LOGOS, MEMBER OF LEX MUNDI

DISTRIBUTION-ELECTRICAL SYSTEM

Rúnar Svavar Svavarsson

Orkuveita Reykjavíkur,

Stefán A. Svensson

Helgi Þór Þorsteinsson

Steinþór Þorsteinsson

Tollstjóri - Directorate of Customs

JURIS LAW OFFICE

I FX I AW OFFICES

G. D. INTERNATIONAL

Shri Sai Exports

INDIA

LOGOS, MEMBER OF LEX MUNDI

Tollstjóri - Directorate of Customs

Registers Iceland

CONTROL OFFICE

INTERNATIONAL

Ólafur Eiríksson

REGISTERS ICEI AND

Erlendur Gíslason

JÓNAR TRANSPORT

Reynir Haraldsson

JÓNAR TRANSPORT

REGISTERS ICELAND

LEX LAW OFFICES

Thora Jónsdóttir

Einar Malmberg

Benedetto Nardini

Dagbjört Oddsdóttir

Kristján Pálsson

Ásgeir Á. Ragnarsson

Fridgeir Sigurdsson

Eyvindur Sólnes

CATO LÖGMENN

CREDITINFO ICELAND

Gunnar Sturluson

Jóhannes Stephensen

JÓNAR TRANSPORT

LANDSBANKINN

BRA LEGAL

BBA *I* EGAL

BRA LEGAL

PWC ICELAND

JURIS LAW OFFICE

ISTAK

Sigríður Anna Ellerup

Ernő Garamvölgyi Budapest IX District Municipality Éva Gargya

Nagy és Trócsányi Law Office, member of Lex Mundi

Anna Gáspár Build-Econ Ltd.

Csaba Attila Hajdu BNT SZABÓ TOM BURMEISTER ÜGYVÉDI IRODA

Tamas Robert Halmos Partos & Noblet Hogan Lovells

Dóra Horváth Reti, Antall and Partners Law Firm Norbert Izer

PwC Hungary

Andrea Jádi Németh BPV | JÁDI NÉMETH ATTORNEYS-AT-LAW

Ferenc Kása BPV | JÁDI NÉMETH ATTORNEYS-AT-LAW

Adrienn Keszei BISZ Central Credit Information (PLC)

Dorottya Kovacsics Partos & Noblet Hogan Lovells

Petra Lencs Cseri & Partners Law Offices

Dóra Máthé PwC Hungary

László Mohai Монаі Law Office

András Multas Partos & Noblet Hogan Lovells

Robert Nagy BISZ Central Credit Information (PLC)

Sándor Németh Szecskay Attorneys-at-Law

Christopher Noblet Partos & Noblet Hogan Lovells

István Sándor Kelemen, Meszaros, Sandor & Partners

Gergely Szabó Reti, Antall and Partners Law Firm

Ágnes Szent-Ivány Sándor Szegedi Szent-Ivány Komáromi Eversheds

Viktória Szilágyi Nagy és Trócsányi Law Office, member of Lex Mundi

Angéla Szőke BDO Hungary

Adrienn Tar Szecskay Attorneys-at-Law

Ágnes Tigelmann BPV | JÁDI NÉMETH ATTORNEYS-AT-LAW

Ádám Tóth Dr. Tóth Ádám Közjegyzői Iroda

Ásta Sólveig Andrésdóttir

Heiðar Ásberg Atlason

LOGOS, MEMBER OF LEX MUNDI

ICELAND

REGISTERS ICEI AND

Adri Árnason

LURIS LAW OFFICE

272 DOING BUSINESS 2014

Lorraine George SGSL SHIPPING & LOGISTICS PVT. LTD.

Oommen George SGSL Shipping & Logistics Pvt. Ltd. Veena Gopalakrishnan

NISHITH DESAI ASSOCIATES

Sameer Guha *Trilegal* Atul Gupta

Trilegal Deepak Gupta

PwC India

Ruchira Gupta The Juris Sociis

Sandeep Gupta KNM & Partners, Law Offices

Akil Hirani Majmudar & Partners

Anil Jagtiani Santa Fe Moving Services Pvt Ltd Vipin Jain

Shree Bhikshu Marble and Granites

Jayant Jape Separation Techniques

Yogesh Jare Suhasini Impex

H. Jayesh

Rajat Joneja

KNM & Partners, Law Offices Sumeet Kachwaha

Kachwaha & Partners

Jayesh Karandikar Косннаг & Со.

Rajas Kasbekar Little & Co.

Kripi Kathuria Phoenix Legal

Anuj Kaul Legasis Services Pvt. Ltd.

Charandeep Kaur Trilegal

Mitalee Kaushal KNM & Partners, Law Offices

Anshul Khosla Khaitan & Co.

Bhavna Kohli PwC India

Ravinder Komaragiri The Tata Power Company Limited

Jayanthi Konar PwC India

Anuraag Kothari Trilegal

Vinod Kothari Vinod Kothari & Co. Practicing Company Secretaries

Harsh Kumar Singhi Chugh & Kumar, Chartered Accountants

Mrinal Kumar Amarchand & Mangaldas & Suresh A. Shroff & Co.

Mrityunjay Kumar Dhingra & Singh - Attorneysat-Law

Mukesh Kumar KNM & Partners, Law Offices

Vikram Kumar Supply Source India

Manoj Kumar Singh Singh & Associates, Advocates and Solicitors

Vijay Kumar Singh Singh & Associates, Advocates and Solicitors Sougata Kundu Vaish Associates Advocates Shreedhar T. Kunte Sharp and Tannan - member of Russell Bedrord International

Chandni Lochan T_{RILEGAL} Minhaz Lokhandwala

Desai & Diwanji Sarika Malhotra

PwC INDIA Vipender Mann

KNM & Partners, Law Offices Avadesh Marthur

Harsh Impex Gajendra Mehta Nimbus Corporation

Isha Mehta Kesar Dass B & Associates Jitesh Mehta Source India Preeti G. Mehta

Kanga & Co. Vikas Mehta Pradeep Traders

Aathira Menon Majmudar & Partners

Dhiraj Mhetre Desai & Diwanji

Sharad Mishra Neo Multimedian

Shivani Mishra Neo Multimedian

Saurabh Misra Saurabh Misra & Associates, Advocates Atul Mittal

PwC India Rajesh Modani

Manu Mohan Mayer Brown

Moiz Motiwala Sharp and Tannan - member of Russell Bedford International

Shyamal Mukherjee PwC India

Deepa Murthy Fox Mandal & Co. Vaidehi Naik

Рноеміх Legal Vidya Nashimath TOBOC

Dharmesh Panchal PwC India

Madhav Pande Janak Pandya

Nishith Desai Associates Swagateeka Patel

Kesar Dass B & Associates Sanjay Patil

BDH Industries Limited Dhruv Paul

Trilegal Bhadrinath Madhusudan Pogul

Kalki International Madhusudan Venkatesh Pogul Renga Match

Avinash Poojari Nishith Desai Associates

Nitin Potdar J. Sagar Associates, Advocates & Solicitors M. Prabhakaran Consulta Juris Ajay Raghavan Trilegal

Ravishankar Raghavan Majmudar & Partners Rajat Vohra

Hufriz Wadia

Ankita Wagle Косннаг & Со.

Sonam Wangmo

NEERAJ BHAGAT & CO.

ABR COUNSELOR AT LAW

Jakarta Province's Building

Ali Budiardjo, Nugroho,

SUPERVISION & ADMINISTRATION

Reksodiputro, member of Lex Mundi

Deni Agustinus Damayanto

BRIGITTA I. RAHAYOE & PARTNERS

Wulan Anggiet Purnamasari

SIMBOLON & PARTNERS LAW FIRM

Trilegal

JURIS CORF

JURIS CORP

Manoj Yadav

INDONESIA

Nafis Adwani

Irina Anindita

Almer Apon

MAKARIM & TAIRA S.

Hamud M. Balfas

Benny Bernarto

Ita Budhi

PwC Indonesia

Prianto Budi

International

Juni Dani

Tony Budidjaja

Natasha Djamin

Sani Eka Duta

BANK INDONESIA

Donny Fadilah

BAHAR & PARTNERS

OENTOENG SURIA & PARTNERS

Widigdya Sukma Gitaya WSG Tax Advisor

Hadiputranto, Hadinoto &

Alexander Augustinus Hutauruk

Hadiputranto, Hadinoto &

Brigitta Imam Rahayoe

Adiwidya Imam Rahayu

Darrell R. Johnson

KarimSyah Law Firm

Makarim & Taira S.

Galinar R. Kartakusuma

BRIGITTA I. RAHAYOF & PARTNERS

BRIGITTA I. RAHAYOE & PARTNERS

SOEWITO SUHARDIMAN EDDYMURTHY

Dedet Hardiansvah

BUDIMAN AND PARTNERS

Erwandi Hendarta

PARTNERS

PARTNERS

KARDONO

Mirza Karim

Eddy Hendra

Hendra - Soenardi

Joseph Hendrik

MAKARIM & TAIRA S.

MAKARIM & TAIRA S.

IWA LOGISTICS (INDONESIA)

Ali Budiardio, Nugroho, Reksodiputro, member of Lex Mundi

Fabian Buddy Pascoal Hanafiah Ponggawa & Partners

PT Pratama Indomitra Konsultan

BUDIDIAJA & ASSOCIATES LAW OFFICES

BUDIDIAIA & ASSOCIATES I AW OFFICES

MEMBER OF RUSSELL BEDFORD

DI A PIPER

OFFICE

Theo Kumaat Indonesian Logistics and

Forwarders Association

Ali Budiardio, Nugroho,

Reksodiputro, member of Lex Mundi

SIMBOLON & PARTNERS LAW FIRM

Ali Budiardio, Nugroho, Reksodiputro, member of Lex Mundi

PT PLN (Persero) Indonesia State

HANAFIAH PONGGAWA & PARTNERS

SOEWITO SUHARDIMAN EDDYMURTHY

OENTOENG SURIA & PARTNERS

HADIPUTRANTO, HADINOTO &

Brigitta I. Rahayoe & Partners

Betty Panggabean Simbolon & Partners Law Firm

Herry N. Kurniawan

Winita E. Kusnandar

Diana Kusumasari

Arno F. Rizaldi Kwok

KUSNANDAR & CO.

KUSNANDAR & CO.

Ferry P. Madian

Benny Marbun

Heru Mardijarto

Angela Maryska

HENDRA - SOENARDI

Ella Melany

Noor Meurling

Nico Mooduto

Dimas Nanda

Mia Noni Yuniar

Soenardi Pardi

Ivor Pasaribu

Ay Tjhing Phan

Denny Rahmansyah

Sophia Rengganis

PwC Indonesi

Adrio Rivadi

KUSNANDAR & CO

Gatot Sanyoto

KUSNANDAR & CO.

BANK INDONESIA

PARTNERS

Kardono

KARDONO

Arie Setiawan

Indra Setiawan

Taii M. Sianturi

TAJI & REKAN

Mahardikha K. Sardjana

HADIPUTRANTO, HADINOTO &

Nur Asyura Anggini Sari

Nova Ismayanti Saroso

Marinza Savanthy

WIDYAWAN & PARTNERS

SOEWITO SUHARDIMAN EDDYMURTHY

Natasha A. Sebayang Soewito Suhardiman Eddymurthy

Reksodiputro, member of Lex Mundi

Bernard Sihombing Budidjaja & Associates Law Offices

RICARDO SIMANJUNTAK & PARTNERS

PT SAHABAT I ITAMA INDONESIA

Ali Budiardjo, Nugroho,

Ricardo Simanjuntak

SOEWITO SUHARDIMAN EDDYMURTHY

PwC Indonesia

Leks & Co.

KARDONO

Hendra - Soenardi

KARDONO

PARTNERS

Makarim & Taira S

ELECTRICITY CORPORATION

Eddy M. Leks

LEKS & CO

Mohan Rajasekharan Phoenix Legal

Smrithi Ramesh BFS LEGAL

Ashok Ramgir

Harsh Impex

Harsh Ramgir Harsh Impex

Neha Ranjit *Khaitan & Co*.

Abhishek A. Rastogi

PwC India S.B. Sawant

S.B. Sawant and Associates Aayushi Sehgal

Khaitan & Co

Rajesh Sehgal Fox Mandal & Co.

Ramani Seshadri DPAS GROUPS

Parag Shah Parag G Shah and Associates

Tapaswani Shah

Avnish Sharma Amarchand & Mangaldas & Suresh A. Shroff & Co.

Rupali Sharma Косннаг & Со.

K.M. Aasim Shehzad

Vikram Shroff Nishith Desai Associates

Easha Singh PwC India

Kartikeya Singh Phoenix Legal

Ravinder Pal Singh International Surgical Inds.

Mukesh Singhal KNM & Partners, Law Offices

Arvind Sinha RCS Pvt. Ltd. Business Advisors Group

Rajat Ratan Sinha RCS Pvt. Ltd. Business Advisors

Vinay Sirohia Axon Partners LLP

Anubha Sital *Trilegal*

> Veena Sivaramakrishnan Juris Corp

P.N. Swaroop Modern Cargo Services Pvt. Ltd.

Rajesh Tayal KNM & Partners, Law Offices

Chetan Thakkar

Kanga & Co. Shruti Thampi

Juris Corp Piyush Thareja Neeraj Bhagat & Co.

Suhas Tuljapurkar Legasis Services Pvt. Ltd.

Kesar Dass B & Associates

Sameep Vijayvergiya Dhingra & Singh - Attorneys-

Kanisshka Tyagi

AT-LAW

Yudianta Medio N. Simbolon SIMBOLON & PARTNERS LAW FIRM

Atik Susanto OENTOENG SURIA & PARTNERS

Teuku Anggra Syahreza ALI BUDIARDIO, NUGROHO, Reksodiputro, member of Lex Mundi

Offy Syofiah KarimSyah Law Firm

Calma Taher WIDYAWAN & PARTNERS

Febiriyansa Tandjung LEKS & CO.

S.H. Anggra Syah Reza Tengku ALI BUDIARDJO, NUGROHO, Reksodiputro, member of Lex Mundi

Yuliana Tihai BAHAR & PARTNERS

Hanum Ariana Tobing BUDIDIAIA & ASSOCIATES LAW OFFICES

Gatot Triprasetio WIDYAWAN & PARTNERS

Wahyu Tunggono Aramex International (Indonesia)

Runi Tusita PwC Indonesia

Yukiko Lyla Usman BANK INDONESIA

Ilham Wahyu ALI BUDIARDJO, NUGROHO, Reksodiputro, member of Lex Mundi

Adhie Wicaksono BANK INDONESIA

Aditya Kesha Wijayanto WIDYAWAN & PARTNERS

IRAN, ISLAMIC REP.

Camellia Abdolsamad INTERNATIONAL LAW OFFICE OF DR. BEHROOZ AKHLAGHI & ASSOCIATES

Morteza Adab REGISTRATION COMPANIES OFFICE

Hamid Reza Adabi STATE ORGANIZATION FOR REGISTRATION OF DEEDS & PROPERTIES of Islamic Republic of Iran

Nazem Ahmadian Nasrabadi STATE ORGANIZATION FOR REGISTRATION OF DEEDS & PROPERTIES OF ISLAMIC REPUBLIC OF IRAN

Hamede Akhavan SECURITIES AND EXCHANGE ORGANIZATION OF IRAN

Behrooz Akhlaghi International Law Office of Dr. BEHROOZ AKHLAGHI & ASSOCIATES

Mehrdad Asadpour ORGANIZATION FOR INVESTMENT, ECONOMIC & TECHNICAL ASSISTANCE OF IRAN

Gholam Ali Asghari GREAT TEHRAN ELECTRICITY DISTRIBUTION COMPANY (GTEDC)

Hassan Badamchi HAMI LEGAL SERVICES

Mohammad Badamchi HAMI LEGAL SERVICES

Rambod Barandoust CONSULTANT

Hamid Berenjkar OFFICE OF HAMID BERENJKAR

Golsa Daghighi INTERNATIONAL LAW OFFICE OF DR. Behrooz Akhlaghi & Associates

Morteza Dezfoulian Morteza

Mahmoud Ebadi Tabrizi Law Offices M. Ebadi Tabrizi & Associates Attorneys-at-Law

Maryam Ebrahimi TEHRAN STOCK EXCHANGE (TSE) Mona Ebrahimi IMIDRO

Ahmad Ehtesham Tavakoli & Shahabi

Shirzad Eslami OWJ LAW OFFICE

Hossein Fahimi SECURITIES AND EXCHANGE ORGANIZATION OF IRAN

Zahra Farzaliyan STATE ORGANIZATION FOR REGISTRATION OF DEEDS & PROPERTIES of Islamic Republic of Iran

Hengameh Fazeli Daie Zangi STATE ORGANIZATION FOR REGISTRATION OF DEEDS & PROPERTIES OF ISLAMIC REPUBLIC OF IRAN

Behazin Hasibi INTERNATIONAL LAW OFFICE OF DR. BEHROOZ AKHLAGHI & ASSOCIATES

Bahareh Hedayat International Law Office of Dr. Behrooz Akhlaghi & Associates S. Hamid Hosseini

Meraat International Group Morad Iranzadi

Nassim Jahanbani GREAT TEHRAN ELECTRICITY DISTRIBUTION COMPANY (GTEDC) Mohammad Jalili

Seyed Hamid Jelveh Tabaei REGISTRATION COMPANIES OFFICE Farid Kani

ATIEN ASSOCIATES Behnam Khatami

IRAN CREDIT SCORING

Atieh Associates Amir Kheirollahv HT CO I TD

Isar Khodadadi Behin Moshaveran

Majid Mahallati Mahallati & Co. Chartered ACCOUNTANTS

Shahrzad Majdameli INTERNATIONAL LAW OFFICE OF DR. Behrooz Akhlaghi & Associates

Gholam Reza Malekshoar CENTRAL BANK OF THE ISLAMIC REPUBLIC OF TRAN

Seyed Ali Mirshafiei TEHRAN CHAMBER OF COMMERCE. INDUSTRIES AND MINES

Fatemeh Sadat Mirsharifi MINISTRY OF COMMERCE

SADID BAR INT TRANSPOR

Stephan Jäger Seyedeh Fatemeh Moghimi Amereller Rechtsanwälte

Seyed Iman Mohamadian International Law Office of Dr. AND CONSULTANCY LLC Behrooz Akhlaghi & Associates

Mozaffar Mohammadian TEEMA BAR INTERNATIONAL TRANSPORT

Shahram Moradi Moradi Lawyer Company Farmand Pourkarim

Tehran Municipality - Fanavaran SHAHR CO.

Shahla Pournazeri LAW OFFICES OF SHAHLA POURNAZERI & Associates Mohamad Rezavi Mazrae

Akram Roozbeh Tavakoli & Shahabi

Amin Setavesh STATE ORGANIZATION FOR REGISTRATION OF DEEDS & PROPERTIES OF ISLAMIC REPUBLIC OF IRAN

Encyeh Seyed Sadr INTERNATIONAL LAW OFFICE OF DR. BEHROOZ AKHLAGHL& ASSOCIATES

Ahmad Shabanifard BARID SAMANEH NOVIN

Samaneh Shafiee Ali Shahabi

INTERNATIONAL LAW OFFICE OF DR. BEHROOZ AKHLAGHI & ASSOCIATES

Narges Shariati INTERNATIONAL LAW OFFICE OF DR. Behrooz Akhlaghi & Associates

Farzan Shirvanbeigi Tehran Municipality - Fanavaran SHAHR CO.

Rajat Ratan Sinha RCS PVT. LTD. BUSINESS ADVISORS GROUP

Mohammad Soltani Securities and Exchange ORGANIZATION OF IRAN Sahar Sotoodehnia

INTERNATIONAL LAW OFFICE OF DR. Behrooz Akhlaghi & Associates

Abbas Taghipour CENTRAL BANK OF THE ISLAMIC REPUBLIC OF IRAN

Mazvar Tataie TAVAKOLI & SHAHABI

Ebrahim Tavakoli Tavakoli & Shahabi

Meghdad Torabi TAVAKOLI & SHAHABI

IRAO

FRNST & YOUNG Riyadh Adnan Al-Haidary USAID-Tarabot

Marie Antoinette Airut AIRLIT LAW OFFICES

Ahmed Al-Jannahi MENA ASSOCIATES, MEMBER OF Amereller Rechtsanwälte

Florian Amereller Amereiler Rechtsanwälte

Munther B. Hamoudi AL ATTAR REAL ESTATE OFFICE

Majed Butrous Thomas David PANALPINA GULF

Ahmed Dawood

BAYT AL-HIKMAH FOR LEGAL SERVICES AND CONSULTANCY LLC Jabar Hamza Lateef

Rasha Nadeem BAYT AL-HIKMAH FOR LEGAL SERVICES

Ammar Naii CONFLUENT LAW GROUP

Omar Salih Talal Abu Ghazaleh Legal (TAG-LEGAL)

Ahmed Salih Al-Janabi MENA ASSOCIATES, MEMBER OF

AMERELLER RECHTSANWÄLTE Claus Schmidt

PANALPINA GULF Abdelrahman Sherif MENA ASSOCIATES, MEMBER OF AMERELLER RECHTSANWÄLTE Stephan Stephan

PwC Jordan Khaled Yaseen ACKNOWLEDGMENTS

Robert O'Shea

Maurice Phelan

Sinead Power

Jilian Pringle

Kevin Quinn

PwC Ireland

John Ruddy

MATHESON

MATHESON

Irish Credit Bureau

OLM CONSULTANCY

Brendan Sharkey

Caroline Sommers

Lorcan Tiernan

DILLON FUSTACE

Mark Traynor

A&L GOODBODY

Joe Tynan

PwC IRELAND

Barry Walsh

Colm Walsh

ASSOCIATION

Maeve Walsh

REDDY CHARLTON

Patrick Walshe

Tadhg Whelan

Moshe Balter

Yuval Bar-Gil

Ofer Bar-On

YIGAL ARNON & CO.

YAGUR, LAW OFFICES

Jacob Ben-Chitrit

YIGAL ARNON & CO.

Jeremy Benjamin

GOLDFARB SELIGMAN & CO.

Ron Ben-Menachem

Herzog, Fox & Neeman

PUBLIC UTILITY AUTHORITY-

Rona Bergman Naveh

HALEVY, GREENBERG & CO.

GROSS, KLEINHENDLER, HODAK,

FISCHER BEHAR CHEN WELL ORION

RAVEH, RAVID & CO CPAS - MEMBER

OF RUSSELL BEDFORD INTERNATIONAL

ERDINAST BEN NATHAN & CO.

GOLDFARB SELIGMAN & CO.

FROINAST BEN NATHAN & CO

Marina Benvenisti

Moshe Ben-Yair

RUTH CARGO

ELECTRICITY

Nohar Bresler

AND CO

Roy Caner

ADVOCATES

DELOITTE LLP

Doron Cohen

Rona Cohen

Danny Dilbary

ADVOCATES

Yitzchak Chikorel

Mason Hayes & Curran

A. Moskovits & Sons Ltd.

Hilman & Co. CPAs (Isr.)

SHAVIT BAR-ON GAL-ON TZIN

BALTER, GUTH, ALONI LLP

PHILIP LEE

ISRAEL

Mason Hayes & Curran

IRISH INTERNATIONAL FREIGHT

DANIEL MURPHY SOLICITORS

REDDY CHARLTON

Gavin Simons

MASON HAYES & CURRAN

MATHESON

273

AL-SAQER ADVISERS & LEGAL SERVICES Dahlia Zamel Mena Associates, member of

Amereller Rechtsanwälte Haythem Zayed

PwC Jordan Ilza Zwein

AIRUT I AW OFFICES

IRELAND

PwC Ireland Sarah Berkerv

DILLON EUSTACE Alan Browning LK Shields Solicitors, member of IUS LABORIS

John Comerford COONEY CAREY - MEMBER OF RUSSELL BEDFORD INTERNATIONAL

Áine Connor Philip Lee

Amanda Dalv

William Darmody

Emma Doherty

Gavin Doherty

Eoghan Doyle

Philip Lee

John Doyle

Ray Duffy

AUTHORITY

MATHESON

Brvan Dunne

Jamie Ensor

DILLON EUSTACE

Frank Flanagan

Aileen Gittens

Thomas Johnson

William Johnston

Georgina Kabemba

MATHESON

PHILIP LEE

Jonathan Kelly

Maeve Larkin

Jamie McGee

Kevin Meehan

Shane Neville

IUS LABORIS

MATHESON

COMPASS MARITIME LTD.

Michael O'Connor

Deirdre O'Mahony

Mary Liz Mahony

Mason Hayes & Curran

Arthur Cox, member of Lex Mundi

IRISH BUILDING CONTROL INSTITUTE

Arthur Cox, member of Lex Mundi

LK Shields Solicitors, member of

ARTHUR COX, MEMBER OF LEX MUNDI

DILLON EUSTACE

MATHESON

IUS LABORIS

Matheson

Richard Curran I K SHIELDS SOLICITORS, MEMBER OF IUS LABORIS

LK Shields Solicitors, MEMBER OF

EUGENE F. COLLINS SOLICITORS

THE PROPERTY REGISTRATION

Jacob Enoch M. Firon & Co.

Ran Feldman S. Horowitz & Co., MEMBER OF Lex MUNDI

Israel Fischer Fischer Behar Chen Well Orion and Co

Keren Freund Goldfarb Seligman & Co.

Shmulik Fried Goldfarb Seligman & Co.

Eliran Furman Yıgal Arnon & Co.

Viva Gayer Erdinast Ben Nathan & Co. Advocates

Tuvia Geffen Naschitz, Brandes & Co.

Orna Golan The Israel Electric Corporation Ltd.- Dan district

Ido Gonen Goldfarb Seligman & Co.

Ruth Grant-Porat The Israel Electric Corporation Ltd.- Dan district

Amos Hacmun Heskia-Hacmun Law Firm

Liron HaCohen Yigal Arnon & Co.

Aharon Havdala The Israel Electric Corporation Ltd.- Dan district

Yael Hershkovitz Gross, Kleinhendler, Hodak, Halevy, Greenberg & Co.

Yossi Katsav Ruth Cargo

Zeev Katz PwC Israel

Vered Kirshner PwC Israel

Orna Kornreich-Cohen Shavit Bar-On Gal-On Tzin Yagur, Law Offices

Meira Kowalsky Efrat-Kowalsky Architects

Ezra Izy Levy Haim Nathaniel Ltd

Michal Liberman S. Horowitz & Co., member of Lex Mundi

Danielle Loewenstein S. Horowitz & Co., MEMBER OF LEX MUNDI

Amnon Lorch Yigal Arnon & Co.

Michael Mograbi Peitransport

Rotem Muntner Ruth Cargo

Doron Nathaniel Haim Nathaniel Ltd

Aviv Neter Haim Nathaniel Ltd

Gil Oren YIGAL ARNON & CO. Yuval Peled

Deloitte LLP Yoay Razin

Naschitz, Brandes & Co. Mirit Reif

Hacohen Wolf Law Offices Nimrod Rosenblum

Epstein Rosenblum Maoz (ERM)

Eyal Rosovsky ZELLERMAYER, PELOSSOF, ROSOVSKY, TSAFRIR, TOLEDANO & CO. Doron Sadan PwC IsraeL Eyal Shaltieli HERZOG, FOX & NEEMAN

Amir Shani Amit (Panalpina)

Daniel Singerman Business Data Israel + Personal Check

Eran Taussig Balter, Guth, Aloni LLP

Eylam Weiss Weiss-Porat & Co.

Zeev Weiss Weiss-Porat & Co. Dave Wolf

Hacohen Wolf Law Offices

ITALY

Marco Sebastiano Accorrà PwC - Tax AND LEGAL SERVICES Fabrizio Acerbis PwC ITALY Giuseppe Alemani ALEMANIE ASSOCIATI

Mario Altavilla

UNIONCAMERE Federico Antich Studio Dell'Avvocato Antich

Stefano Aprile Penal Court of Rome

Roberto Argeri Cleary Gottlieb Steen & Hamilton I I P

Gaetano Arnò PwC - Tax and Legal Services

Romina Ballanca PwC - Tax and Legal Services

Paola Barazzetta PwC - Tax and Legal Services

Gianluigi Baroni PwC - Tax and Legal Services

Giuseppe Battaglia Portolano Cavallo Studio Legale

Alvise Becker PwC - Tax and Legal Services

Vlad Beffa Studio Savoia Susanna Beltramo

STUDIO LEGALE BELTRAMO

Gianluca Borghetto Nunziante Magrone Giampaolo Botta

Spediporto - Associazione Spedizionieri Corrieri e Trasportatori di Genova

Carmine Bruno Studio Legale associato ad Ashurst LLP

Claudio Burello PwC - Tax and Legal Services

Sergio Calderara Almaviva S.p.A. - Direzione Affari Legali

Gianluca Cambareri Tonucci & Partners, in alliance with Mayer Brown LLP

Stefano Cancarini PwC - Tax and Legal Services

Alessandro Cardia Grieco e Associati

Carlo Pozzi Aprile S.p.A. Cecilia Carrara Legance - Studio Legale Associato Paolo Carta Acea S.p.A. Fausto Caruso NCTM - Studio Legale Associato

Gennaro Cassiani

GC Architecture Buro Maria Castiglione Minischetti

PwC - Tax and Legal Services Lucia Ceccarelli Portolano Cavallo Studio Legale

Giorgio Cherubini

PIROLA PENNUTO ZEI & Associati Stefano Colla

PwC - Tax and Legal Services Fabrizio Colonna

LCA - LEGA COLUCCI E ASSOCIATI Mattia Colonnelli de Gasperis COLONNELLI DE GASPERIS STUDIO

Legale Barbara Corsetti Portolano Cavallo Studio Legale

Filippo Corsini Chiomenti Studio Legalf

Barbara Cortesi

Studio Legale Guasti

Catherine Costaggiu Cleary Gottlieb Steen & Hamilton LLP

Domenica Cotroneo PwC - Tax and Legal Services

Massimo Cremona Pirola Pennuto Zei & Associati

Salvatore Cuzzocrea PwC - Tax and Legal Services

Antonio De Martinis Spasaro De Martinis Law Firm

Raffaella De Martinis Spasaro De Martinis Law Firm

Francesca De Paolis Tarter Krinsky Drogin LLP

Rosa Del Sindaco Abbatescianni Studio Legale e Tributario

Claudio Di Falco Cleary Gottlieb Steen & Hamilton 11 P

Antonella Di Maria M&M Associati

Maria Di Noia Bank of Italy

Emanuele Ferrari Studio Notarile Ferrari

Maddalena Ferrari Studio Notarile Ferrari

Guiseppe Ferrelli Studio Legale Sinatra

Barbara Mirta Ferri PwC - Tax and Legal Services Gianclaudio Fischetti

PwC - Tax and Legal Services Giulia Minetti Floccari

Studio Legale associato ad Ashurst LLP

Paola Flora Studio Legale associato ad Ashurst LLP

Pier Andrea Fré Torelli Massini Carabba & Partners

Paolo Gallarati NCTM - Studio Legale Associato

Andrea Gangemi Portolano Cavallo Studio Legale

Daniele Geronzi Legance - Studio Legale Associato Carlo Ghia Ghia Law Firm

GHIA LAW FIRM

del Lavoro

Enrica Maria Ghia Ghia Law Firm Lucio Ghia

Andrea Grappelli

Antonio Grieco

GRIECO E ASSOCIATI

Valentino Guarini

Federico Guasti

Francesco lodice

Giovanni Izzo

Ignazio la Candia

Alessandra Livreri

Cesare Lombrassa

Riccardo Lonardi

Paolo Lucarini

PwC Italy

JONES DAY

Studio Legale Lombrassa

WITH MAYER BROWN LLP

Stefano Macchi di Cellere

Portolano Cavallo Studio Legale

Studio Legale Associato Tommasini

Portolano Cavallo Studio Legale

LCA - LEGA COLUCCI E ASSOCIATI

PwC - Tax and Legal Services

TONUCCI & PARTNERS, IN ALLIANCE

Portolano Cavallo Studio Legale

Toffoletto e Soci Law Firm, member

MILAN CHAMBER OF ARBITRATION

Marco Monaco Sorge

WITH MAYER BROWN LLP

Studio Associato Giannessi Milan

Matteo Magistrelli

Giorgio Marcolongo

Studio Legale Beltramo

Donatella Martinelli

Sorefisa S.p.A.

E MARTINELLI

Pietro Masi

Laura Mellone

Priscilla Merlino

Andrea Messuti

Stefano Miniati

Luisa Monti

Micael Montinari

Daniela Morante

Valeria Morosini

OF LUS LABORIS

CRIF S.P.A.

NUNZIANTE MAGRONE

BANK OF ITALY

Luca Milan

Fabrizio Mariotti

PWC - TAX AND LEGAL SERVICES

Artemisia Lorusso Tonucci & Partners, in alliance

Laura Liguori

Associati

Enrico Lodi

CRIESPA

Tributario

LLP

STUDIO LEGALE GUASTI

WITH MAYER BROWN LLP

Vincenzo Fabrizio Giglio

GIGLIO & SCOFFERI STUDIO LEGALE

TONUCCI & PARTNERS, IN ALLIANCE

PwC - Tax and Legal Services

CLEARY GOTTLIEB STEEN & HAMILTON

Abbatescianni Studio Legale e

Pirola Pennuto Zei & Associati

Orsingher Ortu - Avvocati

A. HARTRODT ITALIANA SRL

Serena Nasuti Jones Day

Davide Neirotti

PwC - Tax and Legal Services

Torino Court of First Instance

CLEARY GOTTLIEB STEEN & HAMILTON

Abbatescianni Studio Legale e

PORTOLANO CAVALLO STUDIO LEGALE

PORTOLANO CAVALLO STUDIO LEGAI F

Angelo Piraino Civil Court of Termini Imerese

PwC - TAX AND LEGAL SERVICES

CLEARY GOTTLIEB STEEN & HAMILTON

PORTOLANO CAVALLO STUDIO LEGALE

Gianmatteo Nunziante

NUNZIANTE MAGRONE

Francesco Nuzzolo

PWC ITALY

Aldo Olivo

IIP

Om Architetti

Luciano Panzani

Sara Parmiggiani

Giovanni Patti

Yan Pecoraro

Davide Petris

(PALERMO)

IIP

Andrea Pivanti

Ghia Law Firm

Maria Progida

Laura Prosperetti

Giulia Quatrini

Laura Ratto

Sharon Reilly

Fabrizio Revelli

Arnaldo Righetti

1877 STEIN SRL

Consuelo Rigo

Marianna Ristuccia

RISTUCCIA & TUFARELLI

Filippo Maria Riva

Carlo Umberto Rossi

Rossi & Rossi Law Firm

Davide Rossini

Michele Salemo

Francesca Salerno

Mike Salerno

Filippo Savoia

Mario Scofferi

DEL LAVORO

Alice Scotti

Susanna Servi

Carlo Sinatra

APRILE S.P.A.

Lamberto Schiona

STUDIO LEGALE SCHIONA

STUDIO I EGALE GUASTI

CARABBA & PARTNERS

Massimiliano Silvetti

Nunziante Magrone

STUDIO LEGALE SINATRA

Luca Spallarossa

GIGLIO & SCOFFERI STUDIO LEGALE

Legance - Studio Legale Associato

APL SRL

KRCOM

KRCOM

PWC - TAX AND LEGAL SERVICES

CRIESPA

LABLAW STUDIO LEGALE

API SRI

I AWYER

TRIBLITARIO

Annalisa Stirpe Abbatescianni Studio Legale e Tributario

Elisa Sulcis STUDIO LEGALE SINATRA

Andrea Tedioli Studio legale Tedioli

Francesca Tironi PwC - Tax and Legal Services

Giacinto Tommasini Studio Legale Associato Tommasini e Martinelli Luca Tufarelli

RISTUCCIA & TUFARELLI

Laura Tumolo NCTM - Studio Legale Associato Simona Urciuoli PWC - TAX AND LEGAL SERVICES

Rachele Vacca de Dominicis GRIECO E ASSOCIATI

Mario Valentini Pirola Pennuto Zei & Associati

Vito Vittore NUNZIANTE MAGRONE

Giovanni Vivarelli ACEA S.P.A.

Bruno Benvenuto Zerbini Studio Legale Beltramo

Filippo Zucchinelli PwC - Tax and Legal Services

JAMAICA

THE SHIPPING ASSOCIATION OF Jamaica

Martin Addington Interplan

Frances Blair NATIONAL ENVIRONMENT & PLANNING AGENCY

Christopher Bovell DUNNCox

Mitzie W. Gordon Burke-Green JAMAICA TRADING SERVICES LTD.

Leon Campbell . Lannaman and Morris Group I IMITED

Errington Case JAMAICA PUBLIC SERVICE COMPANY I imited

Carl Chen CARL CHEN & ASSOCIATES

Colleen Coleman-Wright LEX CARIBBEAN

Joseph Cooper

Terrence Cooper CRIF-NM CREDIT ASSURE LTD.

Eric Crawford PwC Jamaica

Jemelia Davis THE SUPREME COURT OF JAMAICA

Megan Deane CREDITINFO JAMAICA LIMITED

Natalie Farrell-Ross Myers, Fletcher & Gordon, member of Lex Mundi

Nicole Foga FOGA DALEY

Rivi Gardener Rivi Gardener & Associate Ltd.

Hugh Gordon NATIONAL ENVIRONMENT & PLANNING AGENCY

Herbert Winston Grant GRANT, STEWART, PHILLIPS & CO.

Lissa L. Grant Pride Jamaica

Carla-Anne Harris Roper MINISTRY OF LABOUR AND SOCIAL SECURITY Meris Haughton

Tax Administration Jamaica Wilbert Hoo

JAMAICA MECHANICAL & ELECTRICAL ENGINEERING Donovan Jackson

NUNES, SCHOLEFIELD DELEON & CO. Christine Johnston JAMAICA FREIGHT AND SHIPPING CO.

I IMITED Peter Knight NATIONAL ENVIRONMENT & PLANNING

AGENCY Joan Lawla Manager, Academician

Grace Lindo NUNES, SCHOLEFIELD DELEON & CO. Noelle Llewellyn Heron

Tax Administration Services DEPARTMENT

Melinda Lloyd JAMAICA PUBLIC SERVICE COMPANY I IMITED

Denise Lyn Fatt

BARE NUTRITION LIMITED

Karen McHugh

Andrine McI aren

KINGSTON AND ST. ANDREW

LEGIS-ALTON E. MORGAN & CO.

COMPANIES OFFICE OF JAMAICA

Judith Ramlogan Companies Office of Jamaica

RATTRAY PATTERSON RATTRAY

MYERS, FLETCHER & GORDON, MEMBER

Myers, Fletcher & Gordon, member

MARITIME AND TRANSPORT LIMITED

Stephanie Sterling Myers, Fletcher & Gordon, member

Arturo Stewart GRANT, STEWART, PHILLIPS & CO.

JAMAICA PROMOTIONS CORPORATION

STIEBEL & COMPANY LIMITED

TAYLOR CONSTRUCTION LTD.

Lorraine Thomas-Harris

Vivienne Thompson

LTN LOGISTICS INTERNATIONAL CO.

INTERNATIONAL SHIPPING LIMITED

KINGSTON AND ST. ANDREW

Nardia Pessoa-White

Gina Phillipps Black

Andrea E. Rattray

PwC JAMAICA

CORPORATION

Alton Morgan

ATTORNEYS-AT-LAW

Viveen Morrison

Wilford Morrison

PwC. Jamaica

PRIDE JAMAICA

OF LEX MUNDI

Hilary Reid

OF LEX MUNDI

Andre Rochester

Norman Shand

CORPORATION

OF LEX MUNDI

Douglas Stiebel

Marjorie Straw

Humprey Taylor

(JAMPRO)

I тр.

Naoaki Eguchi Baker & McKenzie FREIGHT HANDLERS LIMITED

Zaila McCalla THE SUPREME COURT OF JAMAICA Mark McConnell

Miho Eujita Adachi, Henderson, Miyatake & Fuiita

Loxley Tulloch

Debra Wahlberg

PRIDE JAMAICA

Junior Waugh

Coleen Weise

Donovan Wignal

Sophia Williams

Maia Wilson

I FX CARIBBEAN

LIMITED

JAPAN

PWC JAPAN

Marie Eguchi

Atsumi & Sakai

Toyoki Emoto

Atsumi & Sakai

NATIONAL LAND AGENCY

Limited

BROKERS

I TD

GATEWAY SHIPPING INTERNATIONAL

JAMAICA SOCIETY OF CUSTOMS

MAIRTRANS INTERNATIONAL LOGISTICS

Angelean Young-Daley Jamaica Public Service Company

TOKYO ELECTRIC POWER COMPANY INC.

Tatsuya Fukui Atsumi & Sakai Shinnosuke Fukuoka NISHIMURA & ASAHI

Mika Haga Davis & Таканазні Yuichi Hasegawa Adachi, Henderson, Miyatake &

FLUITA Akiko Hiraoka ATSUMI & SAKAI

> Katsuo Hosovama AZABLI AIWA & CO

Tomomi Kagawa Credit Information Center Corp.

Chie Kasahara Atsumi & Sakai Takahiro Kato

Nishimura & Asahi Kohei Kawamura NISHIMURA & ASAHI

Hayato Kimura

Atsumi & Sakai

Reiko Koizumi Atsumi & Sakai

Kenichi Kojima USHIJIMA & PARTNERS

Yasuyuki Kuribayashi CITY-YUWA PARTNERS

Yukie Kurosawa O'MELVENY & MYERS LLP

Yoji Maeda O'MELVENY & MYERS LLP Takafumi Masukata

NIPPON EXPRESS CO., LTD. Nobuaki Matsuoka

Osaka International Law Offices Ryoya Megumi

Nishimura & Asahi Toshio Miyatake

Adachi, Henderson, Miyatake & FLUITA Michihiro Mori

NISHIMURA & ASAHI

Hirosato Nabika CITY-YUWA PARTNERS

Haruka Onishi Nishimura & Asahi

Takashi Saito CITY-YUWA PARTNERS

Yuka Sakai CITY-YUWA PARTNERS

Rieko Sasaki Atsumi & Sakai

Takefumi Sato Anderson Mori & Tomotsune

Yoshihito Shibata BINGHAM MCCUTCHEN MURASE,

SAKAI MIMURA AIZAWA - FOREIGN LAW JOINT ENTERPRISE

Tomoko Shimomukai Nishimura & Asahi

Hiroaki Shinomiya Davis & Takahashi

Kentaro Shoii O'MELVENY & MYERS LLP

Sachiko Sugawara Atsumi & Sakai

Yuri Suzuki Atsumi & Sakai

Hiroaki Takahashi Davis & Takahashi

Mikio Tasaka NITTSU RESEARCH INSTITUTE AND CONSULTING, INC.

Junichi Tobimatsu Mori Hamada & Matsumoto

Yoshito Tsuji OBAYASHI CORPORATION

Kenji Utsumi Nagashima Ohno & Tsunematsu

Jun Yamada Anderson Mori & Tomotsune

Michi Yamagami Anderson Mori & Tomotsune

JORDAN

ERNST & YOUNG

Hassan Abdullah The Jordanian Electric Power Co. LTD. (JEPCO)

Mazen Abu Alghanam Hayja'a Abu AlHayja'a TALAL ABU GHAZALEH LEGAL (TAG-LEGAL)

Navef Abu Alim PREMIER LAW FIRM LLP

Basel Abu Ghazaleh PwC Jordan

Deema Abu Zulaikha Talal Abu Ghazaleh Legal (TAG-LEGAL)

Ibrahim Abunameh Abunameh & Partners Law Firm

Maha Al Abdallat CENTRAL BANK OF JORDAN

Mohammad Al Smadi INTERNATIONAL BUSINESS LEGAL Associates

Eman M Al-Dabbas INTERNATIONAL BUSINESS LEGAL Associates

Razan Al-Hosban Ali Sharif Zu'bi, Advocates & Legal CONSULTANTS, MEMBER OF LEX MUNDI

Gehad Ali Arab Bank

Omar Aljazy Aljazy & Co. Advocates & Legal CONSULTANTS

ACKNOWLEDGMENTS 275

Mohammad Al-Said

Ali Sharif Zu'bi, Advocates & Legal

CONSULTANTS, MEMBER OF LEX MUNDI

Aqaba Container Terminal Co.

AGARA CONTAINER TERMINAL CO

THE JORDANIAN ELECTRIC POWER CO.

Ali Sharif Zu'bi, Advocates & Legal

CONSULTANTS, MEMBER OF LEX MUNDI

HAZBOUN & CO. FOR INTERNATIONAL

HAZBOUN & CO. FOR INTERNATIONAL LEGAL BUSINESS CONSULTATIONS

Ali Sharif Zu'bi, Advocates & Legal

CONSULTANTS, MEMBER OF LEX MUNDI

Ali Sharif Zu'bi, Advocates & Legal Consultants, member of Lex Mundi

HAZBOUN & CO. FOR INTERNATIONAL

NATIONAL CONSTRUCTION COMPANY

ALJAZY & CO. ADVOCATES & LEGAL

KHALIFEH & PARTNERS LAWYERS

NSAIR & PARTNERS - LAWYERS

NSAIR & PARTNERS - LAWYERS

KHALIFEH & PARTNERS LAWYERS

THE JORDANIAN ELECTRIC POWER CO.

Ali Sharif Zu'bi, Advocates & Legal

Consultants, member of Lex Mundi

LAW GATE ATTORNEYS & LEGAL

Khalifeh & Partners Lawyers

Mohammed Tarawneh

Zalloum & Laswi Law Firm

LEGAL BUSINESS CONSULTATIONS

LAW GATE ATTORNEYS & LEGAL

LEGAL BUSINESS CONSULTATIONS

Khaled Asfour

Michael T. Dabit MICHAEL T. DABIT & ASSOCIATES

Richard Davidsen

Anwar Elliyan

LTD. (JEPCO)

Lubna Hawamdeh

George Hazboun

Reem Hazboun

Tayseer Ismail

EAST ECHO CO.

Emad Karkar

PwC Jordan

Walid Khalifeh

Hussein Kofahy

Rasha Laswi

Firas Malhas INTERNATIONAL BUSINESS LEGAL

Daniah Murad

Nizar Musleh

Omar B. Naim

Ridha Nasair

Laith Nasrawin

Khaldoun Nazer

Mutasem Nsair

Ahmad Quandour

Osama Y. Sabbagh

LTD. (JEPCO)

Fouad Shaban

Stephan Stephan

PwC Jordan

Dima Taan

COUNSELORS

Samir Talhouni

Mahmoud Wafa

Azzam Zalloum

COUNSFLORS

CONSULTANTS

Main Nsair

Associates

CENTRAL BANK OF JORDAN

ZALLOUM & LASWI LAW FIRM

Alaa Bjan

(ACT)

(ACT)

Salma Zibdeh Ali Sharif Zu'bi, Advocates & Legal Consultants, member of Lex Mundi

Malek Zreiqat Ali Sharif Zu'bi, Advocates & Legal Consultants, member of Lex Mundi

KAZAKHSTAN

Askar Abubakirov Aequitas Law Firm

Zulfiya Akchurina GRATA Law Firm

Duman Akhmetov Integrites Kazakhstan LLP

Ildus Bariev GLOBALINK LOGISTICS GROUP

Amir Begdesenov Sayat Zholshy & Partners

Aigerim Bektenova GRATA LAW FIRM

Arman Berdalin Sayat Zholshy & Partners

Talgat Bidaybekov Olympex Advisers

Aidyn Bikebayev Sayat Zholshy & Partners

Richard Bregonje PwC Kazakhstan

Yelena Bychkova Aequitas Law Firm

Irina Chen M&M Logistics

Dana Chernyakova Aequitas Law Firm

Dmitriy Chumakov Sayat Zholshy & Partners

Dina Daumova GRATA Law Firm

Ardak Dyussembayeva Aequitas Law Firm

Shestakov Gennady Kazakhstan Logistics Service

Alexandr Giros Aristan Project Management Group (APMG)

Tatyana Gustap Aequitas Law Firm

Aliya Ibrayeva PwC Kazakhstan

Ardak Idayatova Aequitas Law Firm

Semion Issyk Aequitas Law Firm

Kamil Jambakiyev Norton Rose Fulbright

Thomas Johnson SNR Denton Kazakhstan Limited

Mariyash Kabikenova Rehabilitation Manager

Elena Kaeva PwC Kazakhstan

Elvira Khairoullina Integrites Kazakhstan LLP

Yekaterina Khamidullina Aequitas Law Firm

Marina Kolesnikova GRATA Law Firm

Yerbol Konarbayev SNR Denton Kazakhstan Limited

Askar Konysbayev GRATA Law Firm

Anna Kravchenko GRATA Law Firm

Natalya Kulagina M&M Logistics Alina Larina Legal M&M Logistics UNDI Marzhan Mardenova PwC Kazakhstan

> Vsevolod Markov BMF Group LLP

> > Yessen Massalin *OLYMPEX ADVISERS* Bolat Miyatov

GRATA Law FIRM Toregali Muhamedzhanov

Rehabilitation Manager Daniyar Mussakhan Norton Rose Fulbright

Assel Mussina SNR Denton Kazakhstan Limited

Ruslan Omarov First Credit Bureau

Aliya Ospanova Ministry of Finance

Yuliya V. Petrenko BMF Group LLP

Yerlan Serikbayev Michael Wilson & Partners Ltd.

Ruslan Serkebulanov Rehabilitation Manager

Svetlana Shtopol Integrites Kazakhstan LLP

Alzhan Stamkulov Synergy Partners Law Firm

Nurzhan Stamkulov Synergy Partners Law Firm Kurmangazy Talzhanov

Integrites Kazakhstan LLP Almas Tleupov Integrites Kazakhstan LI P

Yerzhan Toktarov Sayat Zholshy & Partners

Bakhyt Tukulov GRATA Law Firm

Yekaterina V. Kim Michael Wilson & Partners Ltd.

Marla Valdez SNR Denton Kazakhstan Limited

Vitaliy Vodolazkin Sayat Zholshy & Partners

Arlan Yerzhanov GRATA Law FIRM Yerzhan Yessimkhanov

GRATA Law Firm Dubek Zhabykenov

BA OILFIELD SERVICES Serik Zhamanbalin

Olympex Advisers Kogarshin Zhamikanova Rehabilitation Manager

Anton Zinoviev Booz Allen Hamilton

Zarina Ziyayeva Integrites Kazakhstan LLP

KENYA

METROPOL CORPORATION LTD. Mohammed A. Bhatti BHATTI ELECTRICAL LIMITED Oliver Fowler KAPLAN & STRATTON Peter Gachuhi KAPLAN & STRATTON William Ikutha Maema

Iseme, Kamau & Maema Advocates Milly Jalega Iseme, Kamau & Maema Advocates Kenneth Kamaitha Kapi an & Stratton Hamish Keith Daly & Figgis Advocates Peter Kiara

Architect Owen Koimburi KOKA Koimburi & Co., member of MAZARS

Caroline Kyalo B.M. Musau & Co. Advocates

David Lekerai *Iseme, Kamau & Maema Advocates* Jean M.Onyinkwa

B.M. Musau & Co. Advocates Robert Maina

KOKA Koimburi & Co., member of MAZARS

Victor Majani Crowe Horwath EA, member Crowe Horwath International

Ravinder Matharu Coronation Electrical Ltd.

Rosemary Mburu Institute of Trade Development

James Mburu Kamau Iseme, Kamau & Maema Advocates

Mansoor A. Mohamed Ruman Ship Contractors Limited

George Muchiri

Daly & Figgis Advocates John Muoria

Waruhiu K'owade & Ng'ang'a Advocates

Murigu Murithi ARCS Africa

> Benjamin Musau B.M. Musau & Co. Advocates

Patrick Musyoka KOKA Koimburi & Co., member of MAZARS

Kennedy Mutiso B.M. Musau & Co. Advocates

Angela Namwakira Chunga Associates

> Wachira Ndege Credit Reference Bureau Africa Ltd.

Killian Ngala Mediterranean Shipping Company (MSC), Oceanfreight (E.A.) Ltd.

Raphael Ngalatu B.M. Musau & Co. Advocates

Mbage Ng'ang'a Waruhiu K'owade & Ng'ang'a Advocates

Joseph Ng'ang'ira Daly & Figgis Advocates

James Ngomeli The Kenya Power and Lighting Company Ltd.

Kenneth Njuguna PwC Kenya

Conrad Nyukuri Chunga Associates

Richard Omwela Hamilton Harrison & Mathews Law Firm

Denis Augustine Onyango FRONTIER DESIGNS

Cephas Osoro Crowe Horwath EA, member Crowe Horwath International

Don Priestman The Kenya Power and Lighting Company Ltd.

Deepen Shah Walker Kontos Advocates Rajesh Shah PwC Kenya

Harpreet Ubhi

Aleem Visram

Peter Wahome

Nicholas Wambua

Angela Waweru

KAPLAN & STRATTON

B.M. MUSAU & CO. ADVOCATES

MINISTRY OF ENVIRONMENT, LANDS

& Agriculture Development

PUBLIC LITUTIES BOARD

Kibae Akaaka

Mary Amanu

Amoro Amten

Neiran Areta

AND COOPERATIVES

Kenneth Barden

ATTORNEY-AT-LAW

Rengaua Bauro

Taake Cama

MINISTRY OF FINANCE

MINISTRY OF FINANCE

Tomitiana Eritama

Resources Development

AngoAngo Fakaua

AND COOPERATIVES

Anthony Frazier

AND COOPERATIVES

Pesega laribwebwe

Willie Karakaua Maen

Moel Trading Co Ltd

Seri Kautuntamoa

Ministry of Labour & Human

MINISTRY OF COMMERCE, INDUSTRY

MINISTRY OF COMMERCE, INDUSTRY

BUSINESS & COMPANIES REGULATORY

DIVISION, BUSINESS REGULATORY

INDUSTRY & COOPERATIVES

MOEL TRADING CO LTD

Terengauea Maio

AND COOPERATIVES

Tetoka Tionatan

KOREA, REP.

Jae Beom Ahn

Won-Mo Ahn

AHN & CHANG

DAHAM BROKER

SHIN & KIM

Sung-Soo Choi

KIM & CHANG

Ahnse Law Offices

Jong-Hyun Baek

Korea Credit Bureau

Kyoung Soo Chang

Jennifer Min-Sook Chae

DI A PIPER

Kiribati Provident Fund

Mary Kum Kee

CENTRE, MINISTRY OF COMMERCE,

Kiribati Trades Union Congress

MINISTRY OF COMMERCE, INDUSTRY

Kinateao Rokonimwane

MINISTRY OF FINANCE

MOEL TRADING CO LTD

ANZ BANK (KIRIBATI) LTD.

MINISTRY OF COMMERCE, INDUSTRY

PWC KENYA

KIRIBATI

(MELAD)

Joseph Taracha Central Bank of Kenya

Daly & Figgis Advocates

DALY & FIGGIS ADVOCATES

Han-Jun Chon Samil PricewaterhouseCoopers

Won-Wook Hong Samil PricewaterhouseCoopers

Samil PricewaterhouseCoopers

Eui Jong Chung Bae, Kim & Lee LLC

Jun-Seok Heo

SOLONG PARTNERS

Jin-Young Hwang

C.W. Hyun

KIM & CHANG

Min-Sik Jun

Bo Moon Jung

KIM & CHANG

James I.S. Jeon

Sojong Partners

KOREA CUSTOMS SERVICE

Goo-Chun Jung Korea Customs Service

Ji Eun Jung Ahnse Law Offices

Bong-Cherl Kang

Association

Young-Ju Kang

SOLONG PARTNERS

Eun-Kyung Kim Korea Credit Bureau

AHNSE LAW OFFICES

Stephan Kim

Sung Jin Kim

HANARO TNS

Wonhyung Kim

YOON & YANG LLC

Yong-Seong Kim

Joong Hoon Kwak

Ann Seung-Eun Lee

SOJONG PARTNERS

Lee & Ko

KIM & CHANG

Heeryoung Lee

SOLONG PARTNERS

Hee-Ryoung Lee

SOJONG PARTNERS

Hongyou Lee

Kwon H. Lee

Kyu Wha Lee

Sang-don Lee

Seung Yoon Lee

SHIN & KIM

KIM & CHANG

Chul Kee Lim

Yon Kyun Oh

KIM & CHANG

Stephen Pak

Soo-Hwan Park

Yong Seok Park

SHIN & KIM

Samil PricewaterhouseCoopers

Yuichon

Korea Credit Bureau

Cheol-Kyu Maeng

KOREA CLISTOMS SERVICE

LEE & KO

Hye Jeong Lee

Ahnse Law Offices

HANJIN SHIPPING CO. LTD.

YULCHON

SOLONG PARTNERS

Mike (Yeontaek) Kim

Sung Won (David) Kim

KOREA CUSTOMS SERVICE

Sang Wook Kang Korean Electrical Contractors

Inthapanya Khieovongphachanh

PRICEWATERHOUSECOOPERS (LAO) LTD.

Vongphacnanh Onepaseuth

Khamphaeng Phochanthilath

Bounthanong Phonethipasa

Lao Law & Consultancy Group

LAO LAW & CONSULTANCY GROUP

R&T KHOUN MUANG LAO CO., LTD.

Sivath Sengdouangchanh

Senesakoune Sihanouvong

DFDL MEKONG LAW GROUP

Phatthana Simmalavong

Phonexay Southiphong

DESIGN GROUP CO LTD.

COLLIERS INTERNATIONAL

Skudra & Udris Law Offices

ATTORNEYS-AT-LAW BORENIUS

RAIDLA LEJINS & NORCOUS

SOCIETE MIXTE DE TRANSPORT (SMT)

DFDL MEKONG LAW GROUP

VNA LEGAL SOLE CO. LTD.

VNA LEGAL SOLE CO. LTD.

Khamsene Sayavong

Prachith Sayavong

Siri Sayavong

GAUPA LAO

ΙΔΤΥΙΔ

BAITIC LEGAL

Ilze Abika

ESTMA I TO

Eva Berlaus

SORAINEN

PwC. LATVIA

Andis Čonka

I ATVIJAS BANKA

Ainis Dabols

Valters Diure

Edvīns Draba

Zane Džule

PwC LATVIA

SORAINEN

Elina Girne

ESTMA LTD.

Janis Irbe

LEXTAL

Zinta Jansons

Andris Jekabsons

Sandis Jermuts

Irina Kostina

Zanda Frišfelde

Andris Ignatenko

BUNKUS LAW FIRM

ADVISERS

LATVIAN ASSOCIATION OF TAX

LAWIN, MEMBER OF LEX MUNDI

ATTORNEYS-AT-LAW BORENIUS

Zlata Elksniņa-Zaščirinska

LAW FIRM GIRNE & PARTNERS

LATVENERGO AS, SADALES TIKLS

LAWIN, MEMBER OF LEX MUNDI

PUBLIC UTILITIES COMMISSION LATVIA

LAWIN, MEMBER OF LEX MUNDI

Martins Aljens

Svetlana Beitane

Marija Berdova

Kristine Bumbure

MINISTRY OF JUSTICE

Intong Oudom

SENEOUDOM CO., LTD

SENGVASANG CO. ITD

Isabelle Robineau

Anongsack Manilak

Jeong Seo Kim & Chang

Mi Jin Shin Кім & Снала

Philippe Shin Shin & Kim

Tony Moon-Bae Sohn Korea Credit Bureau

Bong Woo Song Hanjin Shipping Co. Ltd. Jin-Ho Song

Kim & Chang

Jiwon Suh Ministry of Strategy and Finance

Kiwon Suh Cheon Ji Accounting Corporation - member of Russell Bedford International

KOSOVO

Tax Administration of Kosovo

Shaqir Behrami N.P.SH Томі Еleкtro

Hajzer Bublaku Kosovo Cadastral Agency

Ardiana Bunjaku Society of Certified Accountants AND Auditors of Kosovo (SCAAK)

Shyqiri Bytyqi VALA Consulting

Muzafer Çaka Kosovo Cadastral Agency

Sokol Elmazaj Boga & Associates Tirana

Mirjeta Emini Boga & Associates

Lorena Gega PwC Albania

Klinti Golemi PwC

Valon Hasani Interlex Associates LLC

Hekuran Haxhimusa SCLR Partners

Rrahim Hoxha ISARS

Naim Huruglica Kosovo Сизтомs

Virtyt Ibrahimaga Avoкатига I.O.T.

Albert Islami Albert Islami & Partners

Besarta Kllokoqi Boga & Associates Sabina Lalaj

Boga & Associates Valdrin Lluka

IPAK

Florim Maxharraj Central Bank of the Republic of Kosovo

Ilir Murseli Murseli Architects & Partners

Delvina Nallbani Boga & Associates

Bernard Nikaj Ministry of Trade and Industry

Gazmend Nushi Kalo & Associates

Valdet Osmani Architect Association of Kosovo Loreta Peci

PwC Albania Denis Pitarka

Kosovo Cadastral Agency

Mehdi Pllashniku Kosovo Business Registartion Agency

Blerim Prestreshi SCLR Partners Vigan Rogova

Етнем Rogova Law Firm Ariana Rozhaja

VALA Consulting Valentina Salihu

VALA Consulting Iliriana Osmani Serreqi Avokatura I.O.T.

Dardan Shala SCLR Partners

Lea Shllaku IPAK

Kreshnik Thaqi IPAK

Gëzim Xharavina Architectural, Design and Engineering

Ruzhdi Zenelaj PwC

Leke Zogaj 2M Consulting

Shaha Zylfiu Central Bank of the Republic of Kosovo

KUWAIT

Freight Excel Logistics Talal Abu Ghazaleh Legal (TAG-Legal) Labeed Abdal The Law Firm of Labeed Abdal

Lina A.K. Adlouni KIPCO Asset Management Company KSC

Hussein Mohammed Hassan Ahmed Авдицан Кн. Ал-Ауоив &

Associates, member of Lex Mundi Bader, Al Abduliader

Russell Bedford International

Ali Al Faqan International Counsel Bureau

Abdullah Musfir Al Hayyan Kuwait University

Faten Al Naqeeb Ali & Partners

Fahad Al Zumai Gust University

Aiman Alaraj KEO International Consultants

Abdullah Al-Ayoub Abdullah Kh. Al-Ayoub &

Associates, member of Lex Mundi Omar Hamad Yousuf Al-Essa The Law Office of Al-Essa & Partners

Nada F. A. Al-Fahad GEC DAR GULF ENGINEERS CONSULTANTS

Mishari M. Al-Ghazali The Law Offices of Mishari Al-Ghazali and Rawan Mishari Al-Ghazali

Rawan M. Al-Ghazali The Law Offices of Mishari Al-Ghazali and Rawan Mishari Al-Ghazali Reema Ali

ALI & PARTNERS Abdullah AlKharafi International Counsel Bureau Nada Bourahmah The Law Offices of Mishari Al-Ghazali and Rawan Mishari Al-Ghazali

Kevin J. Burke The Law Office of Bader Saud AL-Bader & Partners Fouad Douglas

PricewaterhouseCoopers Al-Shatti & Co.

Charbel Fadel ASAR – AL RUWAYEH & PARTNERS

Dany Labaky The Law Office of AL-Essa & Partners

Medhat Mubarak The Law Offices of Mishari Al-Ghazali and Rawan Mishari Al-Ghazali Mai Nakli

THE LAW OFFICE OF BADER SAUD AL-BADER & PARTNERS

Mohammed Ramadan Al Markaz Law Firm

Hanaa Razzouqi Credit Information Network

Ibrahim Sattout ASAR – AL RUWAYEH & PARTNERS

Afrah Shabeeb The Law Offices of Mishari Al-Ghazali and Rawan Mishari Al-Ghazali

Sherif Shawki Abdel Fattah PricewaterhouseCoopers Al-Shatti & Co.

Afrah Shbeeb The Law Offices of Mishari Al-Ghazali and Rawan Mishari Al-Ghazali

Prateek Shete ABDULLAH KH. AL-AYOUB & Associates, MEMBER of Lex MUNDI Fatma Waizani

Credit Information Network

KYRGYZ REPUBLIC

Yulia Abdumanapova Baker Tilly Bishkek LLC

Alexander Ahn Kalikova & Associates Law Firm

Myrzagul Aidaralieva Lorenz International Law Firm

Shuhrat Akhmatakhunov Kalikova & Associates Law Firm

Gulnara Akhmatova International Business Council

Nurzhan Albanov

Aizhan T. Albanova Niyazbek Aldashev

Lorenz International Law Firm Daria Bulatova

LORENZ INTERNATIONAL LAW FIRM

Bakytbek Djusupbekov Department of Cadastre and Registration of Rights on Immovable Property

Samara Dumanaeva Lorenz International Law Firm

Akjoltoi Elebesova Credit Information Bureau Ishenim

Kymbat Ibakova Lorenz International Law Firm

Nurbek Ismankulov M&M Transport Logistic Services

Merim Kachkynbaeva Kalikova & Associates Law Firm Gulnara Kalikova Bella Kazakbaeva Law Firm Lex

Galina Kucheryavaya

Miras Kurmangaliyev

Chinara Moldobaeva

Asel Momoshova

Umtul Murat kyzy

Almas Nakipov

PwC Kazakhstan

PARTNER LAW FIRM

Aidar Oruzhaev

Nurbek Sabirov

GRATA Law Firm

Emil Sarvazhiev

Kanat Seidaliev

GRATA LAW FIRM

PwC Kazakhstan

Darya Shevtsova

PwĊ Kazakhstan

PARTNER LAW FIRM

Ulan Tilenbaev

Mirgul Smanalieva

Ruslan Sulaimanov

Aktilek Tungatarov

Daniyar Ubyshev

Gulnara Uskenbaeva

Malikam Usmanova

Gnoykham Aphayalath

Sithong Chanthasouk

Brennan Coleman

Aristotle David

BANK OF LAO PDR

BANK OF LAO PDR

Lasonexay Chanthavong DFDL MEKONG LAW GROUP

DFDL MEKONG LAW GROUP

VNA LEGAL SOLE CO. LTD.

Sornpheth Douangdy

DFDL MEKONG LAW GROUP

Phetlamphone Khanophet

Sisomephieng Khanthalivanh

PricewaterhouseCoopers (Lao) Ltd.

Duangkamol Ingkapattanakul

PARTNER LAW FIRM

Azim Usmanov

Colibri Law Firm

PARTNER I AW FIRM

LAO PDR

AUDIT PULIS

Kalikova & Associates I aw Firm

Kalikova & Associates Law Firm

INTERNATIONAL BUSINESS COUNCIL

Tatyana Shapovalova

Saken Shayakhmetov

Dmitry No

PwC Kazakhstan

Marina Lim

Amanbek Kebekov Department of Cadastre and Registration of Rights on Immovable Property

Evgeny Kim Lorenz International Law Firm

DEMIR KYRGYZ INTERNATIONAL BANK

Kalikova & Associates Law Firm

Kalikova & Associates Law Firm

LORENZ INTERNATIONAL LAW FIRM

LORENZ INTERNATIONAL LAW FIRM

Kalikova & Associates Law Firm

Credit Information Bureau Ishenim

Karlvgash Ospankulova

Aisanat Safarbek kyzy

Dainis Leons Sadales tīkls AS

Indriķis Liepa Attorneys-at-Law BORENIUS

Linda Matisane STATE LABOUR INSPECTORATE

Alexev Melsitov MTA Maritime Transport & AGENCIES

Baiba Orbidane LAWIN, MEMBER OF LEX MUNDI Zane Paeglite

SORAINEN

Kristine Parsonse ECB SIA - CORRESPONDENT OF RUSSELL BEDEORD INTERNATIONAL Kristine Patmalniece

RAIDIA LEUNS & NORCOUS Galina Pitulina

ECB SIA - CORRESPONDENT OF RUSSELL BEDFORD INTERNATIONAL

Jevgenijs Salims RAIDLA LEJINS & NORCOUS Māris Simulis

ATTORNEYS-AT-LAW BORENIUS Mihails Špika

ISC DZINTARS

Sarmis Spilbergs LAWIN, MEMBER OF LEX MUNDI Zane Štālberga-Markvarte

Markvarte Lexchange Law Office Ruta Teresko AZ SERVICE LTD.

Ziedonis Udris SKUDRA & UDRIS LAW OFFICES

Baiba Vevere LATVIJAS BANKA

Daiga Zivtina LAŴIN, MEMBER OF LEX MUNDI

I FRANON

Electricité du Liban ERNST & YOUNG

Nadim Abboud LAW OFFICE OF A. ABBOUD & Δεςοριάτες

Nada Abdelsater-Abusamra RAPHAËL & ASSOCIÉS

Wadih Abou Nasr PWC LEBANON

Alina Achy PwC. LEBANON

Nadim Arej Saade BAROUDI & ASSOCIATES

Karen Baroud PwC. LEBANON

lean Baroudi BAROLIDI & ASSOCIATES

Tarek Baz Нуам G. Mallat Law Firm

Rami Bou Raad RAPHAËL & Associés

Navla Chemaly MENA CITY LAWYERS

Naiib Choucair CENTRAL BANK OF LEBANON Sanaa Daakour

MENA CITY LAWYERS

Hadi Diab SMAYRA LAW OFFICE

Michel Doueihy BADRI AND SALIM EL MEOUCHI LAW FIRM, MEMBER OF INTERLEGES

Hanadi El Hajj MENA CITY LAWYERS Amanda El Madani MENA CITY LAWYERS Nada ElSaved

PWC LEBANON Abdallah Hayek HAYEK GROUE

Daniel Havek HAYEK GROUP

Walid Honein BADRI AND SALIM EL MEOUCHI LAW FIRM, MEMBER OF INTERLEGES

Fady Jamaleddine MENA CITY LAWYERS

Mohammad Joumaa PwC. I FRANON

Elie Kachouh ELC TRANSPORT SERVICES SAL Georges Kadige

KADIGE & KADIGE LAW FIRM Michel Kadige Kadige & Kadige Law Firm

Lea Kai MENA CITY LAWYERS

Naiib Khattar KHATTAR ASSOCIATES

Lena Maalouf SMAYRA LAW OFFICE

Jeanette Makhoul BADRI AND SALIM EL MEOUCHI LAW FIRM, MEMBER OF INTERLEGES

Georges Mallat HYAM G. MALLAT LAW FIRM Nabil Mallat HYAM G. MALLAT LAW FIRM

Mirvat Mostafa MENA CITY LAWYERS Andre Nader

NADER I AW OFFICE Rana Nader

NADER LAW OFFICE Toufic Nehme LAW OFFICES OF ALBERT LAHAM

Hala Raphael-Abillama RAPHAËL & Associés

Mireille Richa Tyan & Zgheib Law Firm

Jihan Rizk Khattar KHATTAR ASSOCIATES

CONSULTANT

Jihad Rizkallah BADRI AND SALIM EL MEOUCHI LAW FIRM MEMBER OF INTERLEGES

Rached Sarkis

Antoine Sfeir BADRI AND SALIM EL MEOUCHI LAW FIRM, MEMBER OF INTERLEGES

Mona Sfeir HYAM G. MALLAT LAW FIRM

Rami Smayra SMAYRA LAW OFFICE

George Tannous BEIRUT INTERNATIONAL MOVERS Bassel Tohme

MENA CITY LAWYERS Nady Tyan

TYAN & ZGHEIB LAW FIRM Rania Yazbeck Tyan & Zgheib Law Firm

Georges Zakhour BADRI AND SALIM EL MEOUCHI LAW FIRM. MEMBER OF INTERLEGES

LESOTHO

ARCHIPLAN STUDIO HARLEY & MORRIS

Thakane Chimombe NALEDI CHAMBERS INC.

Manandi Hoohlo HIGH COURT

Sean Johnson LAND ADMINISTRATION AUTHORITY J. Johnny Momoh Sherman & Sherman

CENTER FOR NATIONAL DOCUMENTS &

CENTER FOR NATIONAL DOCUMENTS &

MINISTRY OF STATE FOR PRESIDENTIAL

Records (National Archives)

COOPER & TOGBAH LAW OFFICE

Records (National Archives)

NATIONAL CUSTOM BROKERS

COOPER & TOGBAH LAW OFFICE

CENTER FOR NATIONAL DOCUMENTS &

RECORDS (NATIONAL ARCHIVES)

MINISTRY OF LABOUR & SOCIAL

COMPASS INC., CLEARING AND

Names of contributors for

Libya are not being disclosed.

Doing Business website lists the number of Libya experts

The contributors section of the

Lina Aleknaite - Van der Molen

Association of Liberia

Benjamin M. Togbah

TUAN WREH LAW FIRM

Mustapha Wesseh

Philomena Bloh Sayeh

Barnabas Norris

Sylvester Rennie

Amos Siebo

Justin Tengbeh

Nyenati Tuan

Darcy White

Phillip Williams

Melvin Yates

Forwarding

LIBYA

by topic.

I ITHUANIA

BANK OF LITHUANIA

EVERSHEDS SALADZIUS

Loreta Andziulyte

Pavel Balbatunov

BILIRAS

GUMSTEDT

Petras Baltusevičius

DSV TRANSPORT UAB

Šarūnas Basijokas

Vilius Bernatonis

VILNIUS OFFICE

Mundi

TARK GRUNTE SUTKIENE

Renata Beržanskienė

Andrius Bogdanovičius

JSC CREDITINFO LIETUVA

Giedre Cerniauske

Giedre Dailidenaite

Renata Damanskyte

TARK GRUNTE SUTKIENE

Giedre Domkute

Evaldas Dūdonis

Rimante Gentvilaite

VII NILIS OFFICE

Law Firm

Donatas Baranauskas

VILNIAUS MIESTO 14 - ASIS NOTARU

Law Firm SORAINEN & Partners

LAW FIRM LAWIN, MEMBER OF LEX

LAW OFFICE VARUL AND PARTNERS

AAA BALTIC SERVICE COMPANY -

LAW FIRM SORAINEN & PARTNERS

LAW OFFICE VARUL AND PARTNERS

Proventuslaw LT UAB

FRNST & YOUNG

PwC Ghana

SECURITY

AFFAIRS

Yvonne Goldammer

Arturas Gutauskas

Frank Heemann

Indrė Jonaitytė-Gricė

PROVENTUSLAW LT UAB

Ionas Kiauleikis

Anatolijus Kisielis

Jurgita Kiškiūnaitė

Kristina Kriščiūnaitė

Ronaldas Kubilius

Egidijus Kundelis

Žilvinas Kvietkus

Lina Lemenožaitė

VILNILIS OFFICE

Vilnius office

Linas Margevicius

Vilius Martišius

Rūta Matonienė

I AW FIRM

RAIDLA LEJINS & NORCOUS

Law Firm SORAINEN & Partners

Gytis Malinauskas Law Firm SORAINEN & Partners

LEGAL BUREAU OF LINAS MARGEVICIUS

LAW FIRM OF REDA ZABOLIENE

VILNIUS CITY MUNICIPALITY

Vaidotas Melynavicius

Tomas Mieliauskas

Bronislovas Mikūta

LAW FIRM YVES

VILNIUS OFFICE

Jurgita Nikita

VILNIUS OFFICE

Rytis Paukste

VILNIUS OFFICE

VII NIUS OFFICE

Aidas Petrosius

Mantas Petkevičius

Angelija Petrauskienė

VILNIUS CITY MUNICIPALITY

MUNDI

Jurate Misionyte

Tark Grunte Sutkiene

Žygimantas Pacevičius

AAA BALTIC SERVICE COMPANY -

STATE ENTERPRISE CENTRE OF REGISTERS

Eugenijus Miliukas Law Firm SORAINEN & Partners

Law Firm SORAINEN & Partners

ATTORNEYS-AT-LAW BORENIUS

LAW FIRM LAWIN, MEMBER OF LEX

Algirdas Pekšys Law Firm SORAINEN & Partners

Law Firm SORAINEN & Partners

STATE ENTERPRISE CENTRE OF REGISTERS

PwC LITHUANIA

Gediminas Kuncevicius

INTERMODAL CONTAINER SERVICE

PwC LITHUANIA

PwC LITHUANIA

PARTNERS

JSC CREDITINFO LIETUVA

APB

APB

MUNDI

leva Kairytė

PwC. LITHUANIA

BNT HEEMANN KLAUBERG KRAUKLIS

LAW OFFICE VARUL AND PARTNERS

BNT HEEMANN KLAUBERG KRAUKLIS

LAW FIRM LAWIN, MEMBER OF LEX

Inga Karulaityte-Kvainauskiene

Romualdas Kasperavičius State Enterprise Centre of Registers

Attorneys-at-Law BORENIUS

Law FIRM ZABIELA, ZABIELAITE &

Qhalehang Letsika Mei & Mei Attorneys Inc. Thakane Makume LESOTHO ELECTRICITY COMPANY

(PTY) I TD Andrew Marumo

Sheeran & Associates M.R. Mokhethi

MASERU CITY COUNCIL

Denis Molyneaux WEBBER NEWDIGATE

> Phillip Mophethe PHILLIPS CLEARING & FORWARDING AGENT (PTY) LTD.

Bulane None FLECTRO TECHNO SERVICES

Duduzile Seamatha SHEERAN & ASSOCIATES

Tiisetso Sello-Mafatle Sello-MAFATLE ATTORNEYS

Lindiwe Sephomolo L. SEPHOMOLO CHAMBERS

Marorisang Thekiso Sheeran & Associates

Phoka Thene Sechaba Thibeli Triangle Freight

LIBERIA

AFP CONSULTANTS INC Amos P. Andrews

Ecobank

Gideon Ayi-Owoo PwC Ghana

Khalil Azar

BEEVER COMPANY Henry Reed Cooper

COOPER & TOGBAH LAW OFFICE

Frank Musah Dean DEAN & ASSOCIATES

Fonsia Donzo CENTRAL BANK OF LIBERIA

Uzoma Ebeku COOPER & TOGBAH LAW OFFICE

Christine Sonpon Freeman COOPER & TOGBAH LAW OFFICE

Jerry Gwenconde LIBERIA ELECTRICITY CORPORATION

Winleta Henries Reeves DEAN & ASSOCIATES Anthony Henry

CUTTINGTON UNIVERSITY GRADUATE SCHOOL

Yahaya Jalingo FITRACOL

David A.B. Jallah THE DAVID A.B. JALLAH LAW FIRM

Cyril Jones Jones & Jones Mohamedu E. Jones

Abu Kamara MINISTRY OF COMMERCE & INDUSTRY

PwC Ghana

Sophie Kayemba Mutebi PWC GHANA

Samuel T. K. Kortimai COOPER & TOGBAH LAW OFFICE George Kwatia

Dragan Trajkovski

MUNICIPALITY OF GAZI BABA - SKOPJE

Natasha Trpenoska Trenchevska

AGENCY FOR REAL ESTATE CADASTRE

Toni Trajkovski

EVN MACEDONIA

LAW FIRM TRPENOSKI

Vladimir Vasilevski

Slavce Trspeski

BETASPED D.O.O.

Metodija Velkov

POLENAK LAW FIRM

Tome Velkovski

Jane Vojceski

MINISTRY OF ECONOMY

Law Office Nikolovski

Marija Zekmanovska

MADAGASCAR

Serge Andretseheno

CABINET AS ARCHITECTE

MADAGASCAR

RAFAJLOVSKI KONSALTING D.O.O.

BANQUE CENTRALE DE MADAGASCAR

CABINET JOHN W. FFOOKS & CO.

Eric Robson Andriamihaja

Tsiry Andriamisamanana

ECONOMIC DEVELOPMENT BOARD OF

MADAGASCAR CONSEIL INTERNATIONAL

Madagascar Conseil International

JIRO SY RANO MALAGASY (JIRAMA)

Serge Lucien Rajoelina JIRO SY RANO MALAGASY (JIRAMA)

Pascaline R. Rasamoeliarisoa

Andriamanalina Andrianjaka

OFFICE NOTARIAL DE TAMATAVE

Yves Duchateau

Raphaël Jakoba

Hanna Keyserlingk

DEITA AUDIT DEI OITTE

Sahondra Rahenarivo

MADAGASCAR LAW OFFICES

Pierrette Raiaonarisoa

Heritiana Rakotosalama

Mamisoa Rakotosalama

LEGISLINK CONSULTING

LEGISLINK CONSULTING

Lanto Tiana Ralison

Gérard Ramarijaona

Roland Ramarijaona

Laingo Ramarimbahoaka

Heritiana Rambeloson

Tsiry Ramiadanarivelo

William Randrianarivelo

MADAGASCAR INTERNATIONAL

Mahery Ratsimandresy

CONTAINER TERMINAL SERVICES LTD.

Sahondra Rasoarisoa

Delta Audit Deloitte

Michael Ratrimo

PRIME LEX

GROWIN' MADAGASCAR

PWC MADAGASCAR

MADAGASCAR CONSEIL INTERNATIONAL

JIRO SY RANO MALAGASY (JIRAMA)

Delta Audit Deloitte

PwC Madagascar

Prime Lex

SDV LOGISTICS

Ravelojaona Marie Albert

CABINET HK JURIFISC

SDV LOGISTICS

Stefan Trost

FITER

Justina Rakauskaitė GLIMSTEDT

Lina Ramanauskaite Liudas Ramanauskas

Law Firm SORAINEN & Partners VILNIUS OFFICE

Marius Rindinas Law Firm Zabiela, Zabielaite & Partners

Laura Ryzgelytė Law Firm SORAINEN & Partners Vilnius office

Auste Saliamoraite Law Firm LAWIN, member of Lex Mundi

Andrius Šidlauskas Artorneys-at-Law BORENIUS

Justinas Sileika BNT Heemann Klauberg Krauklis APB

Mingailė Šilkūnaitė GLIMSTEDT

Rimantas Simaitis Raidla Lejins & Norcous

Simonas Skukauskas Attorneys-at-Law BORENIUS

Tomas Soltanovičius Attorneys-at-Law BORENIUS

Alius Stamkauskas UAB Elmonta

Jonas Stamkauskas UAB Elmonta

Simona Stančiukaitė Law Firm SORAINEN & Partners VILNIUS OFFICE

Marius Stračkaitis Lithuanian Notary Chamber

Vygantas Vaitkus National Control Commission for Prices and Energy

Vilija Vaitkutė Pavan Law Firm LAWIN, member of Lex Mundi

Darius Zabiela Law Firm Zabiela, Zabielaite & Partners

Agnietė Žukauskaitė Law Firm SORAINEN & Partners Vilnius office

Audrius Žvybas Glimstedt

LUXEMBOURG

Allen & Overy Luxembourg

Thielen et Associés

Yusen Logistics Luxembourg Louis Berns

Arendt & Medernach Sabrina Bodson

Arendt & Medernach

Eleonora Broman Loyens & Loeff

Guy Castegnaro Ius Laboris Luxembourg, Castegnaro

Serguei Chevtchenko Loyens & Loeff

Ariane Claverie Ius Laboris Luxembourg, Castegnaro

Gérard Eischen Chamber of Commerce of the Grand-Duchy of Luxembourg Alain Grosjean Bonn & Schmitt

Andreas Heinzmann Волл & Scнмітт

Vincent Hieff Chamber of Commerce of the Grand-Duchy of Luxembourg

Véronique Hoffeld

LOYENS & LOEFF

Tom Loesch

STUDY LOESCH

François Kremer

Nathalie Mangen

Arendt & Medernach

Stéphanie Musialski

Judith Raiimakers

LOYENS & LOFFE

Alex Schmitt

BONN & SCHMITT

Police des Bâtisses

Frank Thihatmar

DOM - DIZAIN

Macedonia

MACEDONIA

I INKLATERS

Service de l'Urbanisme

Alessandro Sorcinelli

MACEDONIA, FYR

IKRP ROKAS & PARTNERS

Apostolska & Aleksandrovski

CENTRAL REGISTRY OF THE REPUBLIC OF

NATIONAL BANK OF THE REPUBLIC OF

Apostolska & Aleksandrovski

lgor Aleksandrovski

Liubinka Andonovska

Zoran Andonovski

Natasha Andreeva

POLENAK LAW FIRM

Zlatko Antevski

LAWYERS ANTEVSKI

Emilija Apostolska

Rubin Atanasoski

Benita Beleshkova

Vladimir Bocevski

Slavica Bogoeva

Skopje

CAKMAKOVA ADVOCATES

Macedonian Credit Bureau AD

Jela Boskovic Ognjanoska

DEBARLIEV, DAMESKI & KELESOSKA

IKRP Rokas & Partners

Ljupco Cubrinovski

Energo Dizajn

Andrej Dameski

Dragan Dameski

Attorneys at Law

Aleksandar Dimić

Bojan Dimitrovski

POLENAK LAW FIRM

POLENAK LAW FIRM

PwC MACEDONIA

Dragan Blažev

TIMELPROJECT ENGINEERING

IKRP ROKAS & PARTNERS

TIMEI PROJECT ENGINEERING

RUSSELL BEDFORD INTERNATIONAL

CHAMBER OF COMMERCE OF THE

GRAND-DUCHY OF LUXEMBOURG

Roger Schintgen Paul Wurth S.A. Société anonyme

BONN & SCHMITT

Paul Mousel

ARENDT & MEDERNACH

Boro Gadjovski Sтидіо R

Ana Georgievska DIMA Forwarders

Dimche Georgievski DIMA Forwarders

Elena Dimova

Ilina Dimovska

POLENAK LAW FIRM

ATTORNEYS-AT-LAW

Nikodinovska Elena

Debarliev, Dameski & Kelesoska

CAKMAKOVA ADVOCATES

Katarina Ginoska Georgi Dimitrov Attorneys

Marijana Gjoreska Central Registry of the Republic of Macedonia

Verica Hadzi Vasileva-Markovska AAG - ANALYSIS AND ADVISORY GROUP

Werner Hengst EVN Macedonia

Biljana Ickovska Law Office Nikolovski Aleksandar Ickovski

Jasmina Ilieva Jovanovikj Debarliev, Dameski & Kelesoska Attorneys-at-Law

Dimitar Ivanovski IKRP Roкas & Partners

Maja Jakimovska Cakmakova Advocates

Dragana Jasevic

Law Office Nikolovski Biljana Joanidis Law & Patent Office Ioanidis

Svetlana Jovanoska Municipality of Gazi Baba - Skopje

Aneta Jovanoska Trajanovska Lawyers Antevski

Lenche Karpuzovska EVN Macedonia

Aleksandar Kcev Polenak Law Firm

> Emilija Kelesoska Sholjakovska Debarljev, Dameski & Kelesoska Attorneys-at-Law Dejan Knezović

Law Office Knezovic & Associates Zlatko T. Kolevski

Kolevski Law Office

Vancho Kostadinovski Central Registry of the Republic of Macedonia

George Kostov TP Gjorge Kostov – Skopje

Aleksandar Krsteski Cakmakova Advocates

Ivana Lekic PwC Macedonia

Natasa Ljubeckji Angjelic Macedonian Consulting Group

Katerina Makreska Law Firm Trpenoski

Miroslav Marchev PwC Macedonia

Antonije Marinoski *Ohridska Banka SG*

Elena Miceva Debarliev, Dameski & Kelesoska Attorneys-at-Law

Oliver Mirchevski EVN Macedonia Irena Mitkovska Lawyers Antevski

Jovana Mitrovska Law Firm Trpenoski

Biljana Mladenovska Dimitrova Lawyers Antevski Martin Monevski

Monevski Law Firm Valerjan Monevski Monevski Law Firm

Elena Muceva National Bank of the Republic of Macedonia

Vladimir Naumovski

Central Registry of the Republic of Macedonia

Svetlana Neceva Law Office Pepeljugoski Ilija Nedelkoski

Cakmakova Advocates Elena Nikodinovska

DDK Attorneys at Law Marina Nikoloska

Cakmakova Advocates Marija Nikolova

Law Office Knezovic & Associates

Vesna Nikolovska Law Office Nikolovski

Goran Nikolovski Law Office Nikolovski

Martin Odzaklieski Ministry of Transport and Communications

Vasil Pavloski Ministry of Economy

Kristijan Polenak Polenak Law Firm

Nenad Radjenovic Studio R

Radovan Radjenovic Studio R

Jasmina Rafajlovska Rafailovski Konsalting d.o.o.

Goran Rafajlovski

RAFAJLOVSKI KONSALTING D.O.O. Viktor Ristovski

Carmakova Advocates

Ljubica Ruben Mens Legis Law Firm

Lidija Sarafimova Danevska National Bank of the Republic of Macedonia

Milica Shutova Cakmakova Advocates

Silvana Simic Tutunska Banka

Alexander Sipek EVN Macedonia

Tatjana Siskovska Polenak Law Firm

Vasko Sotkaroski Polenak Law Firm

Dime Spasov Agency for Real Estate Cadastre

Biljana Stepanuleska *Tutunska Banka*

Ivan Stojanov Rafajlovski Konsalting d.o.o.

Blagoj Stojevski EVN Macedonia Suzana Stojkoska

Dragica Tasevska

Macedonia

CAKMAKOVA ADVOCATES

NATIONAL BANK OF THE REPUBLIC OF

Théodore Raveloarison JARY - BUREAU D'ÉTUDES Architecture Ingénierie

Andriamisa Ravelomanana PWC MADAGASCAR

Jean Marcel Razafimahenina Delta Audit Deloitte

Louis Sagot CABINET D'AVOCAT LOUIS SAGOT Ida Soamiliarimana

MADAGASCAR CONSEIL INTERNATIONAL

MALAWI

MALAWI REVENUE AUTHORITY MANICA AFRICA PTY. LTD. Dino Amritlal Raval Wilson & Morgan William Chagona PwC Malawi

Richard Chakana Vincent Chikaonda

SAVJANI & CO. Brian Chikho

CITY BUILDING CONTRACTORS

Alan Chinula WILLIAM FAULKNER

Gautoni D. Kainja Kainja & Dzonzi

Frank Edgar Kapanda HIGH COURT OF MALAWI

Enoch Kasambara Kas Freight Limited

Shabir Latif SACRANIE, GOW & CO.

Alfred Majamanda MBENDERA & NKHONO ASSOCIATES

Joseph Malingamoyo QUANT CONSULT ASSOCIATES

James Masumbu Темвени, Маѕимви & Со.

Raphael Mhone RACANE ASSOCIATES

Vyamala Aggriel Moyo PWC MALAWI

Arthur Alick Msowoya WILSON & MORGAN

Hutch Mthinda STRUCTURAL CONSULTANCY SERVICES I тр.

Charles Mvula DUMA ELECTRICS - CONTROL SYSTEMS AND ENERGY MANAGEMENT

Nanariwa Nanguwo BLANTYRE CITY COUNCIL

Remmie Ng'omba WILSON & MORGAN

Grant Nyirongo **ELEMECH DESIGNS**

Krishna Savjani SAVJANI & CO.

Duncan Singano SAVJANI & CO.

MALAYSIA

BANK NEGARA MALAYSIA ERNST & YOUNG

INTEGRATED LOGISTICS SOLUTIONS SON BHD

PORT KLANG AUTHORITIES

Shamsuddin Ab Rahman ESB MTO INTEGRATED SDN BHD Halimi Abd Manaf

MINISTRY OF HOUSING AND LOCAL GOVERNMENT

Nor Azimah Abdul Aziz COMPANIES COMMISSION OF MALAYSIA Mohammad Rohaimy Abdul

Rahim MINISTRY OF INTERNATIONAL TRADE and Industry

Sonia Abraham Azman, Davidson & Co.

Wilfred Abraham ZUL RAFIQUE & PARTNERS, ADVOCATE & SOLICITORS

Anita Balakrishnan SHEARN DELAMORE & CO.

Shamsuddin Bardan MALAYSIAN EMPLOYERS FEDERATION Lizawati Basri

MALAYSIA DEPARTMENT OF INSOLVENCY Datuk Arpah Binti Abdul Razak MINISTRY OF HOUSING AND LOCAL

GOVERNMENT Hong Yun Chang

TAY & PARTNERS Tze Keong Chung CTOS DATA SYSTEMS SDN BHD

Walter Culas AIR FREIGHT FORWARDERS ASSOCIATION OF MALAYSIA (AFAM)

Mohd Naim Daruwish COMPANIES COMMISSION OF MALAYSIA

Nadesh Ganabaskaran Zul Rafique & Partners, Advocate

& SOLICITORS

Tiew Hai San MINISTRY OF FEDERAL TERRITORIES AND Urban Wellbeing Ramli Hazra Izadi LKMD Architecture

Hung Hoong SHEARN DELAMORE & CO.

Mohamed Zanyuin Ismail COMPANIES COMMISSION OF MALAYSIA Rohani Ismail

SELANGOR MEDIATION CENTRE Norhaiza Jemon

COMPANIES COMMISSION OF MALAYSIA Kumar Kanagasingam

Lee HISHAMMUDDIN ALLEN & GELDHILL

Kesavan Karuppiah MINISTRY OF HUMAN RESOURCES Azemi Kasim

DEPARTMENT OF DIRECTOR GENERAL OF LAND & MINES

Mohd. Fauzi Abdul Kayum Edaran IT Services Sdn Bhd LOH Kok Leong Russell Bedford LC & Company

MEMBER OF RUSSELL BEDFORD INTERNATIONAL

Jeremy Koo WESTPORTS MALAYSIA SDN BHD

Suresh Kumar North Port (Malaysia) Bhd. Christopher Lee

CHRISTOPHER LEE & CO. Koon Huan Lim Skrine, member of Lex Mundi

San Peen Lim PWC MALAVSIA Ir. Bashir Ahamed Maideen

NADI CONSULT ERA SDN BHD Alias Marioh

KUALA LUMPUR CITY HALL Zuhaidi Mohd Shahari AZMI & ASSOCIATES

Chew Yin Mok BDO

Marina Nathan COMPANIES COMMISSION OF MALAYSIA Oy Moon Ng CTOS Data Systems Sdn Bhd

Swee Kee Ng Shearn Delamore & Co.

Allison Ong Azman, Davidson & Co.

Hock An Ong KPMG

Aminah BT Abd. Rahman MINISTRY OF HOUSING AND LOCAL Government

Nirmala Ramadass COMPANIES COMMISSION OF MALAYSIA

Himahlini Ramalingam Lee Hishammuddin Allen & Geldhill Sakaya Johns Rani

Sugumar Saminathan MALAYSIA PRODUCTIVITY CORPORATION

Shaleni Sangaran Skrine, member of Lex Mundi Tan Lai Seng Ministry of Housing and Local

GOVERNMENT Andy Seo

Fiona Seguerah CHRISTOPHER LEE & CO.

PwC Mai aysu

Su Sieng Mee TOP GLOVE SDN. BHD.

Chan Kum Siew MALAYSIA PRODUCTIVITY CORPORATION

Hadiman Bin Simin MINISTRY OF HOUSING AND LOCAL GOVERNMENT

Jagdev Singh PWC MALAYSIA

Rishwant Singh Zul Rafique & Partners, Advocate & SOLICITORS

David Soong RASIAN - LOONG

Adeline Thor Sue Lyn Russell Bedford LC & Company - MEMBER OF RUSSELL BEDFORD Internationa

Nor Fajariah Sulaiman KUALA LUMPUR CITY HALL

Kenneth Tiong THE ASSOCIATED CHINESE CHAMBERS OF COMMERCE AND INDUSTRY OF MALAYSIA (ACCCIM)

Sugumaran Vairavappillai Tenaga Nasional Berhad

Heng Choon Wan PwC MALAYSIA

Chee Lin Wong Skrine, member of Lex Mundi

Clifford Eng Hong Yap PWC MALAYSIA

Muhammad Azizul Bin Zahidin Westports Malaysia Sdn Bhd Norina Zainol Abidin

MALAYSIA DEPARTMENT OF INSOLVENCY

MALDIVES

AIMA CONSTRUCTION COMPANY PVT LTD. ERNST & YOUNG Mohamed Shahdy Anwar Suood Anwar & Co - Attorneys-AT-LAW

Jatindra Bhattrav PwC MALDIVES

Asma Chan-Rahim Shah, Hussain & Co. Barristers & Attorneys

Aishath Haifa Shah, Hussain & Co. Barristers & , Attorneys

Gaoussou A. G. Konaté Cabinet d'Architecture - Etudes

CABINET BERTH - KONE - AVOCATS

CABINET D'AVOCATS SEYDOU IBRAHIM

Mairie de la Commune, Direction Nationale de l'Urbanisme

Technioues

Associés

MAIGA

Damco

Bamary Kone

Jean-Guy Kouvahe

Amadou Maiga

Adeline Messou

PWC CÔTE D'IVOIRE

JURIFIS CONSULT

Djibril Semega

Dominique Taty

PwC Côte d'Ivoire

Lasseni Touré

Antoine Traore

Alassane Traoré

Fousséni Traoré

PwC Côte d'Ivoire

Emmanuel Yehouessi

Christabelle Agius

CSB Advocates

Matthew Attard

Richard Bernard

Leonard Bonello

GANADO ADVOCATES

MINISTRY OF FINANCE DEPARTMENT

Kris Borg Dr Kris Borg & Associates -

INLAND REVENUE DEPARTMENT

MINISTRY OF FINANCE DEPARTMENT

Johann Buttigieg Malta Environment & Planning

Scerri & Bonello Advocates

MALTA ENVIRONMENT & PLANNING AUTHORITY (MEPA)

MALDIVES MONETARY AUTHORITY

Mario Raymond Borg

Nicolai Borg Sant

CSB ADVOCATES

Paul Bonello

OF CUSTOMS

Advocates

PWC MALTA

OF CLISTOMS

Mario Brincat

Ann M. Bugeja

CSB Advocates

AUTHORITY (MEPA)

Jeanelle Cachia

Simon Camilleri

Fazleena Fakir

David Felice

Perit Vincent Cassar

Architecture Project

CreditInfo

GANADO ADVOCATES

MALTA FINANCIAL SERVICES AUTHORITY

BCEAO

ICON SARI

BCEAO

MALTA

(MESA)

Notary

Bérenger Y. Meuke

Alassane T. Sangaré

CABINET SEAG CONSEIL

Etude Gaoussou Haidara

Abdoul Karim Kone

Mohamed Hameed ANTRAC PVT. LTD.

Dheena Hussain Shah, Hussain & Co. Barristers & Attorneys

Abdul Rasheed Ibrahim CUSTOMS SERVICE

MAZLAN & MURAD LAW ASSOCIATES

Association of Construction

MALDIVES CUSTOMS SERVICE

Shah, Hussain & Co. Barristers &

Shah, Hussain & Co. Barristers & Attorneys

Laila Manik ATTORNEY Prasanta Misra

PWC MAIDIVES

Ahmed Murad

Ibrahim Muthalib

Ismail Nashid

Hussein Nazeer

Shuaib M. Shah

Mizna Shareef

Eathimath Sodhaf

CARINET LURI-PARTNER

Symphorien Agbessadji

Ahmadou Al Aminou Lo

MALDIVES CUSTOMS SERVICE

CABINET JOHN W. FFOOKS & CO.

Etude de Maître Ahmadou Toure

Maître Abdourhamane B. Maiga

CABINET D'AVOCATS SEYDOU IBRAHIM

OTIUM GROUP

ATTORNEYS

MALI

BCEAO

BCEAO

Maiga

Oumar Bane

JURIFIS CONSULT

O&B CONSULTING

Amadou Camara

SCP CAMARA TRAORÉ

Céline Camara Sib

Mahamane I. Cisse

CABINET LEXIS CONSEILS

Boubacar Coulibaly

PwC Côte d'Ivoire

Sekou Dembele

Matrans

Elvis Danon

Abou Diallo

Djibril Guindo

JURIFIS CONSULT

Mansour Haidara

Gaoussou Haîdara

Etude Gaoussou Haidara

Seydou Ibrahim Maiga

CABINET D'AVOCATS SEYDOU IBRAHIM

API MALI

ΔΡΙΛΛ

Maiga

Awa Kane

Matrans

ETUDE ME CELINE CAMARA SIB

Etude Maître Sekou Dembele

Nadia Biouele-Camara

INDUSTRY

Guillermo Escamilla Notary Public 243 Mexico City

Luis Esparza GONZALEZ CALVILLO, S.C.

Miguel Espitia

ENRIQUEZ, S.C.

Lucía Fernández

Julio Flores Luna

Manuel Galicia

Hans Goebel

PWC MEXICO

PwC MEXICO

PwC Mexico

COMAD, S.C.

PwC Mexico

Angélica Huacuja

Mauricio Hurtado

RITCH MUELLER, S.C.

Jorge Jimenez

Jorge Jiménez

Josue Lee

PwC Mexico

COMAD, S.C.

Jorge Madrid

Ismael Gonzalez

Patricia Gonzalez

Eugenia González

Luis Enrique Graham

CHADBOURNE & PARKE LLP

Mario Alberto Gutiérrez

Yves Havaux-du-Tilly

NADER, HAYAUX & GOEBEL

CHADBOURNE & PARKE LLP

María Concepción Isoard Viesca

LOPEZ VELARDE, HEFTYE Y SORIA, S.C.

RUSSELL BEDFORD MÉXICO - MEMBER

OF RUSSELL BEDFORD INTERNATIONAL

Colegio de Ingenieros Mecánicos y Electricistas (CIME)

SÁNCHEZ DEVANNY ESEVERRI, S.C.

RUSSELL BEDFORD MÉXICO - MEMBER

OF RUSSELL BEDFORD INTERNATIONAL

Esteban Maqueo Barnetche

José Antonio Marquez González

INAKI ECHEVERRIA ARQUITECTOS

Diego López Vargas

Fabián López Xochipa

MAQUEO ABOGADOS, S.C.

Daniel Maldonado

Gabriel Manrique

GALICIA ABOGADOS, S.C.

MAQUEO ABOGADOS, S.C.

Edgar Francisco Martínez

Debby McKey Duran

Carla E. Mendoza Pérez

BAKER & MCKENZIE

Goodrich, Riquelme y Asociados

SÁNCHEZ DEVANNY ESEVERRI, S.C.

Lucía Manzo

NOTARY PUBLIC 2

Herrasti

Julio Luna Castillo

Roberto Hernandez Garcia

GOODRICH, RIQUELME Y ASOCIADOS

GONZALEZ CALVILLO, S.C.

GALICIA ABOGADOS, S.C.

Mauricio Garza Bulnes

Nader, Hayaux & Goebel

Mauricio Gamboa

BUFFTE INTERNACIONAL

Samira Esquiliano

CREEL, GARCÍA-CUÉLLAR, AIZA Y

Goodrich, Riquelme y Asociados

TRANSUNION DE MEXICO SA SIC

J.A. TREVIÑO ABOGADOS S.A. DE C.V.

Stephen Ferrito MALTA ENVIRONMENT & PLANNING AUTHORITY (MEPA)

Neville Gatt PWC MAITA

Christabelle Gauci CSB Advocates

Keith German LAND REGISTRY

Joseph Ghio FENECH & FENECH ADVOCATES Steve Gingell

PWC MALTA Karl Grech Orr

GANADO ADVOCATES

Peter Grima ENEMALTA CORPORATION

Kurt Hvzler CSB ADVOCATES

Kevin Loughborough COBRA INSTALLATIONS

Doran Magri Demajo CSB Advocates

Nicola Mallia FENECH & FENECH ADVOCATES

Allan Micallef ENEMALTA CORPORATION

Henri Mizzi CAMILLERI PREZIOSI

John Paris CreditInfo

Joseph Scicluna Scicluna & Associates

Noel Vella DEPARTMENT OF INDUSTRIAL AND EMPLOYMENT RELATIONS

Simone Vella Lenicker Architecture Project

Mark Wirth PWC MALTA

Quentin Zahra EUROFREIGHT

Andrew J. Zammit CSB Advocates

MARSHALL ISLANDS

MARSHALL ISLANDS REGISTRY MARSHALLS ENERGY COMPANY

Kenneth Barden ATTORNEY-AT-LAW

Wilfredo Candilas TOBOLAR COPRA PROCESSING AUTHORITY

Tatyana E. Cerullo MARSHALL ISLANDS LAWYERS

Raquel De Leon MARSHALL ISLANDS SOCIAL SECURITY ADMINISTRATION

Donna Lacuesta Robert Reimers Enterprises, Inc.

Philip A. Oknev LAW OFFICE OF PHILIP A. OKNEY

Steve Philip CHAMBER OF COMMERCE

Michael Slinger CHAMBER OF COMMERCE

Scott H. Stege LAW OFFICES OF SCOTT STEGE

David M. Strauss CHAMBER OF COMMERCE

Itibo Tofinga MARSHALL ISLANDS TAX AUTHORITY

Anthony Tomlinson BECA INTERNATIONAL CONSULTANTS 1 TD

Bori Ysawa MAJURO MARINE

MAURITANIA

Sid'Ahmed Abeidna SOGECO MAURITANIA Esteit Mohamedou Amane

ETUDES RECHERCHES ET MAINTENANCE Moussa Aw

BSD & Associés Tidiane Bal BSD & Associés

Mohamed Cheikh Abdallahi AFACOR - AUDIT FINANCE Assistance Comptable Organisation SARI

Hamoud Ismail SMPN

Cheikany Jules CHEIKHANY JULES LAW OFFICE Mohamed Lemine Salem Ould **Béchir** Exaco Abdou M'Bodj

Communauté Urbaine de Nouakchott Wedou Mohamed

MAURIHANDLING Mine Ould Abdoullah

CABINET D'AVOCAT OULD ABDOULLAH

Ahmed Salem Ould Bouhoubeyni CABINET BOUHOUBEYNI Abdellahi Ould Charrouck

ATELIER ARCHITECTURE ET DESIGN Brahim Ould Ebety

I AWYER Abdallahi Ould Gah Etude Gah

Ahmed Ould Radhi BANQUE CENTRALE DE MAURITANIE

Abdel Fettah Ould Sidi Mohamed Société Mauritanienne d'Electricité (SOMELEC)

ASSURIM CONSULTING

Aicha Coura Samake BSD & Associés Aissetou Sy BSD & Associés

MAURITIUS

Aliou Sall

Kursline Bégué CFR

Mohamed Igbal Belath BANK OF MAURITIUS

Rishi Bhovroo GEROUDISGLOVER GHURBURRUN

Latasha Bissessur Jugroo Banymandhub Boolell Chambers

Vanesha Babooa Bissonauth DE COMARMOND & KOENIG

Jean-François Boisvenu BIC CHAMBERS Urmila Boolell

BANYMANDHUB BOOLELL CHAMBERS Jagwantsing Chetlall Gamma

Jaimie Chiniah BANYMANDHUB BOOLELL CHAMBERS

D.P. Chinien REGISTRAR OF COMPANIES AND BUSINESSES, OFFICE OF THE REGISTRAR OF COMPANIES

Sandy Chuong GeroudisGlover Ghurburrun

Roland Constantin ETUDE CONSTANTIN Zulfi I. Currimiee

ZAC Associates Ltd.

Marc Daruty de Grandpre DARUTY DE GRANDPRE & PARTNERS (Architects) Ltd

Martine de Fleuriot de la Colinière De Comarmond & Koenig

Catherine de Rosnay LEGIS & PARTNERS

Sufyaan Dosemahamed PwC MAURITIUS

Shalinee Dreepaul-Halkhoree IURISTAX I TO

Sapna Dwarka BANYMANDHUB BOOLELL CHAMBERS

Yannick Fok GEROLIDISGLOVER GHURBURRUN

Poonam Geemul BANYMANDHUB BOOLELL CHAMBERS

Gavin Glover GEROUDISGLOVER GHURBURRUN

J. Gilbert Gnany The Mauritius Commercial Bank Limited

Darmalingum Goorriah Etude Me Darmalingum Goorriah

Arvin Halkhoree NS MANAGEMENT LTD.

Marc Hein JURISTAX LTD. Feroz Hematally

PwC Mauritius

Elodie Hermelin LEGIS & PARTNERS

Reshma Hurday Kross Border Trust Services LTD. - MEMBER OF RUSSELL BEDFORD INTERNATIONAL

Nitish Hurnaum GEROUDISGLOVER GHURBURRUN

Poornima Kisto PwC Mauritius

Thierry Koenig DE COMARMOND & KOENIG

Anthony Leung Shing PwC Mauritius

Jayram Luximon CEB

Sindhia M.Potayya DE COMARMOND & KOENIG

Ally Meeajun GEROUDISGLOVER GHURBURRUN

Malcolm Moller APPI FBY

Ramdas Mootanah ARCHITECTURE & DESIGN LTD.

Loganayagan Munian Artisco International

Mushtaq Namdarkhan **BLC CHAMBERS**

Siv Potayya WORTELS LEXUS

Dheerend Puholoo PWC MAURITHIS Iqbal Rajahbalee

BLC CHAMBERS Vivekanand Ramburun

MAURITIUS REVENUE AUTHORITY André Robert ATTORNEY-AT-LAW

Geetanjali Seewoosurrun CFR

CITY COUNCIL OF PORT LOUIS

Deviantee Sobarun

Sentokee

Development

INTERNATIONAL

Oudesh Suddul

Avinash Teeluck

Parikshat Teeluck

Vikash Thakoor

BANK OF MAURITIUS

JURISTAX LTD.

MEXICO

UTEEM CHAMBERS

BAKER & MCKENZIE

CONCURSOS MERCANTILES

GONZALEZ CALVILLO, S.C.

Carlos Cano

PwC Mexico

PWC MEXICO

Pedro Carreon

María Casas López

Ana Casasús Trejo Lerdo

COMISIÓN FEDERAL DE FLECTRICIDAD

INTERCONTINENTAL NETWORK SERVICES

BAKER & MCKENZIE

RITCH MUELLER, S.C.

Hermilo Ceja

Carlos Chávez

Ernesto Chávez

Rodrigo Conesa

RITCH MUELLER, S.C.

PEREZ-CORREA, S.C.

Julio César Cristiani

Miguel de la Fuente

NADER, HAYAUX & GOEBEL

Fernando De la Garza

LITTLER DE LA VEGA Y CONDE, S.C.

Tracy Delgadillo Miranda

Carlos Ramon Diaz Sordo

GONZALEZ CALVILLO, S.C.

Carlos Diez Garcia

Dolores Enriquez

PwC Mexico

GONZALEZ CALVILLO, S.C.

BASHAM, RINGE Y CORREA, MEMBER OF

LA TREVIÑO ABOGADOS SA DE CV

LOPEZ VELARDE, HEFTYE Y SORIA, S.C.

Carlos Diaz de Leon Sanchez

BRYAN, GONZÁLEZ BAZ

Oscar de La Vega

Jorge de Presno

IUS LABORIS

MIRANDA & ESTAVILLO, S.C.

Jose Covarrubias-Azuela

Solorzano, Carvajal, Gonzalez y

GALICIA ABOGADOS, S.C.

CEB

Shiam Krisht Thannoo

Natasha Towokul-Jiagoo

Muhammad R.C. Uteem

Gustavo I. Alarcón Caballero

Juan Antonio Araujo Garrido

Jaime Alejandro Gutiérrez Vidal

Instituto Federal de Especialistas de

LEGIS & PARTNERS

Gilbert Seeyave DCDM FINANCIAL SERVICES LTD.

Ministry of Finance & Economic

KROSS BORDER TRUST SERVICES

Damco Logistics (Mauritius)

Ltd. - member of Russell Bedford

Carlos E. Montemayor PwC MEXICO Mario Morales

Comisión Federal de Electricidad

Oscar Moreno Silva GONZALEZ CALVILLO, S.C.

laime Israel Moreno Treviño Sánchez DeVanny Eseverri, S.C. Enrique Muñoz

GONZALEZ CALVILLO, S.C. Juan Nájera

NDA

María Isabel Nuñez Vargas GONZALEZ CALVILLO, S.C.

Juan Manuel Ochoa RIVADENEYRA, TREVINO & DE CAMPO, SC

Juan Manuel Ortiz PwC MEXICO

Arturo Perdomo GALICIA ABOGADOS, S.C.

Gerardo Perez Monter Colegio de Ingenieros Mecánicos y Electricistas (CIME)

Pablo Perezalonso Eguía RITCH MUELLER, S.C.

Fernando Perez-Correa Solorzano, Carvajal, Gonzalez y PEREZ-CORREA, S.C.

Guillermo Piecarchic PMC & Asociados

José Piecarchic Cohen PMC & Asociados

Gizeh Polo Ballinas Creel, García-Cuéllar, Aiza y Enriquez, S.C.

Jose Antonio Postigo-Uribe Sánchez DeVanny Eseverri, S.C.

Alvaro Quintana Alvaro Quintana SC

Brindisi Reyes Delgado RITCH MUELLER, S.C.

Eduardo Reves Díaz-Leal BUFFETE INTERNACIONAL

Claudia Ríos PwC Mexico

Fernando Rivadeneyra RIVADENEYRA, TREVINO & DE CAMPO, S. C.

Cecilia Rojas GALICIA ABOGADOS, S.C.

Ivonne M. Rojas Rangel PMC & Asociados

Raúl Sahagun BUFETE INTERNACIONAL

Jorge Sanchez GOODRICH, RIQUELME Y ASOCIADOS

Rodrigo Sanchez Mejorada ez-Mejorada, Velasco y Ribé

Cristina Sanchez Vebber SÁNCHEZ DEVANNY ESEVERRI, S.C Cristina Sánchez-Urtiz

MIRANDA & ESTAVILLO, S.C.

Alonso Sandoval GOODRICH, RIOUELME Y ASOCIADOS

Francisco Santoyo Comisión Federal de Electricidad

Monica Schiaffino Pérez LITTLER DE LA VEGA Y CONDE, S.C

Ernesto Silvas SÁNCHEZ DEVANNY ESEVERRI, S.C.

Yazbek Taja RIVADENEYRA, TREVINO & DE CAMPO, S.C.

TURCAN CAZAC Ana Galus TURCAN CAZAC

Juan Francisco Torres Landa BARRERA, SIQUEIROS Y TORRES

Jaime A. Treviño J.A. Treviño Abogados

Ruffo

LANDA, S.C.

Maribel Trigo Aja GOODRICH, RIQUELME Y ASOCIADOS Rafael Vallejo

GONZALEZ CALVILLO, S.C. Alberto Vázquez

Comisión Federal de Electricidad Claudio Villavicencio

Galaz, Yamazaki, Ruiz Urquiza, S.C., member of Deloitte Touche TOHMATSU LIMITED

Judith A. Wilson BRYAN, GONZÁLEZ BAZ David Zavala Herrera Sánchez DeVanny Eseverri, S.C.

MICRONESIA, FED. STS.

FSM DEVELOPMENT BANK POHNPEI TRANSFER & STORAGE, INC.

Shiro Akinaga Apsco Construction Co.

MICRONESIA REGISTRATION ADVISORS,

Kenneth Barden

ATTORNEY-AT-LAW

Mark Heath

Albert Johnny

Charles Lohn

PROTECTION AGENCY

Sisananto Loyola

PROTECTION AGENCY

Anna H. Mendiola

Ronald Pangelinan

A&P ENTERPRISES, INC.

Kevin Pelep

CORPORATIONS

CORPORATION

Nora Sigrah

MOLDOVA

Oxana Anre

Gabrielle Bulgari

Octavian Cazac

GLADEI & PARTNERS

GLADEI & PARTNERS

Sergiu Dumitrasco

TURCAN CAZAC

Vitalie Ciofu

PwC Moldova

PWC MOLDOVA

Iulia Furtuna

Salomon Saimon

FSM DEVELOPMENT BANK

OFFICE OF THE REGISTRAR OF

MICRONESIAN LEGAL SERVICES

FSM DEVELOPMENT BANK

NATIONAL ENERGY REGULATORY

Vernon David & Associates

Anastasia Dereveanchina

Viorica Diminet-Bejan

Agency of the Republic of Moldova

Mesenieng Credit Union

Stevenson A. Joseph

FSM DEVELOPMENT BANK

POHNPEI STATE ENVIRONMENTAL

POHNPEL STATE ENVIRONMENTAL

Inc.

Lam Dang Congress of the FSM

Aelita Orhei GLADEI & PARTNERS

> Vladimir Palamarciuc TURCAN CAZAC

OFFICERS

Roger Gladei Gladei & Partners

Silvia Grosu

PwC Moldova

SCHOENHERR

Diana Ichim

TURCAN CAZAC

Schoenherr

Roman Ivanov

Valentin Kiba

Vasile Lipcan

Cristina Martin

Elena Mocanu

Oxana Novicov

PUBLIC NOTARY

ACI PARTNERS LAW OFFICE

Alexandru Munteanu

NATIONAL UNION OF JUDICIAI

INTREPRINDEREA CU CAPITAL STRAIN

PRICEWATERHOUSECOOPERS LEGAL SRL

ORIZONT LSC

Insigma-Lux

Vladimir lurkovski

Vernon David & Associates

Andrian Guzun

Ilona Panurco INTREPRINDEREA CU CAPITAL STRAIN PRICEWATERHOUSECOOPERS LEGAL SRL

Carolina Parcalab ACI PARTNERS LAW OFFICE

Vladimir Plehov MARITIMTRANS

Dimitru Popescu INTREPRINDEREA CU CAPITAL STRAIN PricewaterhouseCoopers Legal SRL

Olga Saveliev TURCAN CAZAC

Alexander Savva TURCAN CAZAC

Foca Silviu Biroul de Credit - Moldova Ionut Simion

PwC Romania

Mariana Stratan TURCAN CAZAC

Elena Talmazan SC CONTABIL PRINCIPAL SRL

Alexander Tuceac Turcan Cazac

Tatiana Vasiliu Vernon David & Associates Corina Voda

GLADEI & PARTNERS

MONGOLIA

DEVELOPMENT SOLUTIONS NGO GTs Advocates LLC

PwC Mongolia

Altanzul MONIOGISTICS WORLDWIDE LLC

Odgerel Amgalan Monlogistics Worldwide LLC

Telenged Baast Monlogistics Worldwide LLC

Bayarmaa Badarch GLOBAL INVESTMENT AND EQUITY Advisory Partners LLC

Bolortsogoo Baldandorj ULAANBAATAR ELECTRICITY DISTRIBUTION NETWORK COMPANY Buyantogos Baljinnyam ANDERSON AND ANDERSON LLP

Turtuvshin Bat-Erdene ANDERSON AND ANDERSON LLP Anastasiia Zherbakhanova

ANDERSON AND ANDERSON LLP

ARLEX CONSULTING SERVICES

Michelle Zorig

MONTENEGRO

Ania Abramovic

Prelević Law Firm

Bojana Bošković

Jelena Bovan

Sebek Branislav

Dragan Ćorac

Vladimir Dasić

Stojan Denkic

Savo Djurović

Dragan Draca

Božidar Gogić

Mile Grujić

Darko Globarević

MONTECCO INC D.O.O.

NORMAL COMPANY

Milorad Janiević

Maja Jokanović

lelena lovetic

MINISTRY OF ECONOMY

MINISTRY OF FINANCE

Milena Knezevic

Darko Konjević

Ana Krsmanović

Krzysztof Lipka

PwC Serbia

MINISTRY OF FINANCE

Dragana Ljumovic

Nikola Martinović

Vesna Milojević

ARCVS

Ivan Nikolic

Goran Nikolić

Nenad Pavličić

PAVLIČIĆ LAW OFFICE

MONTECCO INC D.O.O.

Predrag Pavličić

Milorad Peković

Nikola Perović

Luka Popovic

PWC SERRIA

Ana Radivojević

Radmila Radoičić

LAW OFFICE VUJAČIĆ

Bojović Dašić Kojović

FINANCEPILIS

PLANTAŽE

MINISTRY OF ECONOMY

TOTAL SPED

Bojović Dašić Kojović

Advokatska Kancelarija

CEED

Radoš-Lolo Kastratović

CENTRAL BANK OF MONTENEGRO

Advokatska Kancelarija

LAW OFFICE VIJIAČIĆ

PWC SERRIA

ZETATRANS

PWC SERBIA

Montinspekt d.o.o

Law Office Vujačić

Goran Darmanović

Bojović Dašić Kojović

Adriatic Marinas d.o.o.

Čelebić

ČEI ERIC

MINISTRY OF FINANCE

Aleksandar Adamovic

PACORINI MONTENEGRO

Naranchanga Battulga Nomin Construction LLC

Sammy Beedan MAHONEY LIOTTA LLC

Eboné Bishop MAHONEY LIOTTA LLC

Batzaya Bodikhuu Anand & Batzaya Advocates Law Firm

Peter Burnie PwC Kazakhstan

David C. Buxbaum Anderson and Anderson LLP

Otgonbaatar Chuluun Anand & Batzaya Advocates I aw Firm

Khatanbat Dashdariaa ARIEX CONSULTING SERVICES Uyanga del Sol

Onchinsuren Dendevsambuu

DELOITTE LLP Emma Enkhriimaa TUUSHIN COMPANY LTD.

Tulga G. Tulga Project LLC

Ganzaya Ganbaatar Most Learing LLC

Selenge Gantulga MAHONEY LIOTTA LLC

Baigalmaa Geleg WAGNER ASIA EQUIPMENT

Darin Hoffman MAHONEY LIOTTA LLC

Tuvshin Javkhlant GLOBAL INVESTMENT AND EQUITY Advisory Partners LLC

Batbayar Jigmedsuren **UB TRANS LLC**

Unurbayar Khurelbaatar TUUSHIN COMPANY I TD.

Rat-Ulzii Lkhaasuren MONSARIIC

Zolbayar Luvsansharav Tsets

Daniel Mahoney MAHONEY LIOTTA LLC Khulangoo Mendsaikhan

Anand & Batzaya Advocates Law Firm

Enkhtsetseg Nergui ANAND & BATZAYA ADVOCATES Law Firm

Sarantsatsral Ochirpurev URKH COMPANY

Sara K. Phillips ANDERSON AND ANDERSON LLP

Jargalan Purev ARLEX CONSULTING SERVICES

Norovtseren Sanjmyatav ARLEX CONSULTING SERVICES

Bayarjargal Sodbaatar ANAND & BATZAYA ADVOCATES Law Firm

Nestor Umbac DELOITTE LLP Arslaa Urjin

D. Zaya

ULAANBAATAR ELECTRICITY

TUUSHIN COMPANY LTD.

DISTRIBUTION NETWORK COMPANY

Ivan Radulović Ministry of Finance

Vesna Radunović R&P Auditing

Tijana Saveljic Prelević Law Firm

Itana Scekic Harrisons Solicitors

Miljan Sestovic Association of Freight Forwarders

Igor V. Stijović Igor Stijović Law Office

Velimir Strugar EPCG AD Nıkšıć

Renata Todorović Law Office Vujačić

Vladislav Tomic Picard Kentz & Rowe LLP

Saša Vujačić Law Office Vujačić

Jelena Vujisić Law Office Vujačić

Lana Vukmirovic-Misic Harrisons Solicitors

Sandra Zdravkovic Montecco INC d.o.o.

MOROCCO

Sidimohamed Abouchikhi Experian

Samir Agoumi Dar Alkhibra

Hanane Ait Addi Bassamat & Associée

Adnane Bahija Dar Alkhibra

Fassi-Fihri Bassamat Bassamat & Associée

Hamid Ben Elfadil Centre Régional d'Investissement

Imane Benchekroun Etude de Notariat Moderne

Azel-arab Benjelloun Agence d'Architecture d'Urbanisme et de Decoration

Mohamed Benkhalid Caisse Nationale de Sécurité Sociale

Karim Benkirane Espace Transit

Mohamed Benkirane Espace Transit

Rachid Boubakry Audit Concept

Es-Said Boujida Etude de Notaire Boujida

Khalid Boumichi Tecnomar

Mahat Chraibi PwC Advisory Maroc Driss Debbagh

Kettani Associés

Youssef El Falah ABA Rule of Law Initiative-Morocco

Najat El Khayat Notaire à Casablanca

Mohssin El Makoudi Dar Alkhibra

Driss Ettaki Administration des Douanes et Impots Indirects

Youssef Fassi Fihri Fyba Lawyers Fatima Zahrae Gouttaya Etude de Notariat Moderne Karima Hadrya

Caisse Nationale de Sécurité Sociale Djamila Hamel

Oulamine Law Group Nouza Hassani Senoussi

Notary Bahya Ibn Khaldoun

Université M.V. Souissi Rabat, MAROC Ali Kettani Kettani Associés

Mehdi Kettani Kettani Associés

Nadia Kettani Kettani Law Firm

Rita Kettani Kettani Associés

Nabyl Lakhdar Administration des Douanes et Impots Indirects Béatrice Larrègle Experian

Amine Mahfoud Amine Mahfoud Notaire

Anis Mahfoud Abouakil, Benjelloun & Mahfoud Avocats

Noureddine Marzouk PwC Advisory Maroc Abdelkhalek Merzouki Administration des Douanes et

Imports Indirects

Etude de Notariat Moderne Mahboub Mohamed Etude de Me Mahboub

Said Mouhcine Impact Architecture, Morocco

Hicham Oughza Dar Al KHIBRA

Réda Oulamine

Oulamine Law Group Nesrine Roudane

Nero Boutique Law Firm Ghalia Sebti

Ait Manos Houcine Sefrioui Etude de Notariat Moderne

Khalil Yassir Yassir Khalil Studio

MOZAMBIQUE

AVM Advogados Mozambique Electricidade de Moçambique E.P. Calú Abubacar Electrovisão Ltda

Miguel-Angelo Almeida Sal & Caldeira Advogados, Lda

Lino Antonio Ferreira Rocha & Advogados

Francisco Avillez SCAN, Advogados e Consultores

Carolina Balate РwC Моzамвique

Ebrahim Bhikha *PwC Mozambique* José Manuel Caldeira

SAL & CALDEIRA ADVOGADOS, LDA Eduardo Calú

Sal & Caldeira Advogados, Lda Adélia Canda Silva Garcia Advogados Henrique Castro Amaro Arquitectos e Associados Lda

Natércio Chambule Maputo City Court (Commercial Chamber)

Izidro Chibique SCAN, Advogados e Consultores

Simeai Cuamba Cuamba Advogado

Simeão Cuamba Simeão Cuamba Advogados

Avelar da Silva Intertek International Ltd.

Carla de Sousa Fernanda Lopes & Associados Advogados

Elisio De Sousa

Fernanda Lopes & Associados Advogados Fulgêncio Dimande

Manica Freight Services S.A.R.L Rita Donato

CGA - Couto, Graça e Associados, Sociedade de Advogados

Paula Duarte Rocha Mozambique Legal Circle

Telmo Ferreira CGA - Couto, Graça e Associados, Sociedade de Advogados

Maria Fatima Fonseca Maputo City Court (Commercial Chamber)

Pinto Fulane Banco de Moçambique

Amália Garrine Fernanda Lopes & Associados

Xiluva Gonçalves Nogueira da Costa

Sal & Caldeira Advogados, Lda Jorge Graça

CGA - COUTO, GRAÇA E ASSOCIADOS, SOCIEDADE DE ADVOGADOS

Victoria Gundanhane SDV Moçambique SA Valdir Jethá

BCI

Rui Loforte CGA - Couto, Graça e Associados, Sociedade de Advogados

Fernanda Lopes Fernanda Lopes & Associados Advogados

Rufino Lucas TEC Ténicos Construtores Lda

Gimina Luís Mahumana Sal & Caldeira Advogados, Lda

Marla Mandlate Sai & Caldeira Advogados I da

Enio Manjate Silva Garcia

> Crescêncio Maposse Arcus Consultores, Ltda

Vítor Marques da Cruz FCB&A in association with Law & Mark Advogados e Consultores Lda

João Martins PwC Mozambique

Teresa Pala Schwalbach MC&A - Sociedade de Advogados, R.L.

António de Vasconcelos Porto Vasconcelos Porto & Associados Diana Ramalho

Sal & Caldeira Advogados, Lda

Malaika Ribeiro PwC Mozambique ACKNOWLEDGMENTS

Ezer Hosea Angula LorentzAngula Incorporated,

NAMIBIAN STOCK EXCHANGE

CITY OF WINDHOEK ELECTRICITY

MAYER CONSULTING ENGINEERS

Department of Infrastructure, Water & Waste Management

BDO SPENCER STEWARD (NAMIBIA)

Stauch+Partners Architects

LORENTZANGULA INCORPORATED,

CITY OF WINDHOEK ELECTRICITY

TRANSWORLD CARGO TRANSWORLD

ATTORNEYS

Robert Araeb

KPMG Namibia

Tiaan Bazuin

Adeline Beukes

KPMG Namibia

Ronnie Beukes

DEPARTMENT

Benita Blume

H.D. Bossau & Co.

Christian Bohlke

Hanno D. Bossau

HD BOSSAU & CO

Ferdi Brinkman

Elvsia Brits

BANK WINDHOEK

Lorna Celliers

Andy Chase

Ruth Chun

ATTORNEYS

Carla da Silva

Anton de Wit

BANK WINDHOEK

DEPARTMENT

Ferdinand Diener

Luziem Diergaardt

CARGO (PTY.) LTD.

Marcha Erni

Johann Espag

Ulrich Etzold

CLARKE ARCHITECTS

FTZOLD-DUVENHAGE FIRM

Chantell Husselmann

BUSINESS AND INTELLECTUAL PROPERTY

Dagmar Honsbein

AUTHORITY (BIPA)

Stefan Hugo

PwC Namibia

PwC Namibia

Denis Hyman

Gert Kandinda

BANK WINDHOFK ITD.

Edward Kawesha

CITY OF WINDHOFK FLECTRICITY

G.F. KÖPPLINGER LEGAL PRACTITIONERS

G.F. KÖPPLINGER LEGAL PRACTITIONERS

TRANSWORLD CARGO TRANSWORLD

PWC NAMIRIA

DEPARTMENT

Mignon Klein

Frank Köpplinger

Norbert Liebich

CARGO (PTY.) LTD.

John D. Mandy

Marie Mandy

Henk Mayer

lan McLaren

MMM CONSULTANCY

NAMIBIAN STOCK EXCHANGE

MAYER CONSULTING ENGINEERS

INVESTMENT TRUST COMPANY

TRANSUNION

BANK WINDHOEK LTD.

283

Ana Filipa Russo de Sá SILVA GARCIA Bilal Ismail Seedat

B'ILM CONSULTING

Mario Ussene

Ricardo Veloso

MYANMAR

CP World Ltd.

MANAGEMENT

CO. I TD.

Committee

Thida Aye

BOARDS

NTG CONSTRUCTION

CB BANK

VMP - VELOSO, MENDES, PATO

AGX LOGISTICS MYANMAR CO. LTD.

DIRECTORATE OF INVESTMENT AND

MYANMAR ADVANTAGE CO. LTD.

PRICEWATERHOUSECOOPERS MYANMAR

PRO MYANMAR SERVICES CO. LTD.

YANGON CITY ELECTRICITY SUPPLY

WIN CONSULTING LIMITED

YANGON CITY DEVELOPMENT

DFDL MEKONG LAW GROUP

Khin Leinmar Ban Aye

KEIVIN CHIA YANGON I TO

KELVIN CHIA YANGON LTD.

Henri-Frédéric Hibon

Nyein Kyaw Rajah & Tann NK Legal

Zin Maung Maung Kelvin Chia Yangon Ltd.

U Maung Maung (Arthur)

San San Susan Myint Wai

UNIVERSITY OF YANGON. DEPARTMENT

MYANMAR LEGAL SERVICES LIMITED

DFDL MEKONG LAW GROUP

Cheah Swee Gim

Vimaljit Kaur

Khin Cho Kyi

Cho Cho Mvint

Mvint

LS HORIZON

LS HORIZON

OF LAW

Daw Than Nwe

Sa Sa Nyunt

Thethan Soe

Kvaw Soe Min

MYANMA APEX BANK

VDB Loi Myanmar

NAMIBIA

FRNST & YOUNG

Joos Agenbach

KOEP & PARTNERS

Edwin Vanderbruggen

Woker Freight Services

INTERACTIVE CO, I TD.

POLASTRI WINT & PARTNERS

Alessio Polastri

Interactive Ćo. Ltd.

RAIAH & TANN I I P

K&W CONSTRUCTION AND

COMPANY ADMINISTRATION (DICA)

e Associados, Sociedade de Advogados RL

CARE FREIGHT SERVICES LTD.

CACM

Harold Mouton Bank Windhoek Ltd.

Johan Nel PwC Nамівіа

Brigitte Nependa H.D. Bossau & Co.

Mari-Nelia Nieuwoudt PwC Namibia

Tim Parkhouse Namibian Employer's Federation

Johny M. Smith WALVIS BAY CORRIDOR GROUP Axel Stritter

Engling, Stritter & Partners

Andre Swanepoel Dr. Weder, Kauta & Hoveka Inc

Erentia Tromp Institute of Chartered Accountants of Namibia

Kotie Tromp JIMMEY CONSTRUCTION

Andreas Vaatz Andreas Vaatz & Partners Hugo Van den Berg Koep & Partners

NEPAL

Anil Chandra Adhikari Credit Information Bureau Ltd. Nepal

Sulakshan Adhikari Shangri-La Freight Pvt. Ltd.

Lalit Aryal LA & Associates Chartered Accountants

Narayan Bajaj Narayan Bajaj & Associates

Tulasi Bhatta Unity Law Firm & Consultancy

Poojan Bhattarai CSC & Co. Tankahari Dahal

Niraula Law Chamber & Co. BM Dhungana

B&B Associates - Russell Bedford International

Shirshak Ghimire Pradhan & Associates

Sunil Gupta Gupta Counsel

Gourish K. Kharel KTO Inc.

Edward Koos Amir Maharjan SAFE Consulting Architects & Engineers Pvt. Ltd.

Lumb Mahat CSC & Co.

Bikash Malla Thakuri Unity Law Firm & Consultancy

Ashok Man Kapali Shangri-La Freight Pvt. Ltd. Purna Man Napit

NIC BANK Anjan Neupane

Neupane Law Associates Balkrishna Neupane

Neupane Law Associates Matrika Niraula

Niraula Law Chamber & Co.

Rajan Niraula Niraula Law Chamber & Co.

Arun Pant Design Cell I to

Sewa Pathak Sewa Pathak & Associates Devendra Pradhan PRADHAN & ASSOCIATES Purnachitra Pradhan KARIA SUCHANA KENDRA LTD. (CIB) Deepak K. Shrestha NEPAL INVESTMENT BANK P. L. Shrestha EVERGREEN CARGO SERVICES PVT. LTD. Rup Narayan Shrestha AVENUE LAW FIRM Suman Lal Shrestha

H.R. Logistic Pvt Ltd. Baburam Subedi Nepal Electricity Authority

Ram Chandra Subedi Apex Law Chamber Krishna Suwal Pradhan & Associates

Mahesh Kumar Thapa Sinha Verma Law Concern Hariraj Wagle

WAGLE ELECTRIC FIRM

NETHERLANDS

Damco Netherlands Municipality of Amsterdam -South District Office

Joost Achterberg Kennedy Van der Laan

Jan Biemans De Brauw Blackstone Westbroek Karin W.M. Bodewes Baker & McKenzie Amsterdam N.V.

Jurrien Boon Allard Architecture Sytso Boonstra

PwC NETHERLANDS Roland Brandsma

PwC Netherlands Martin Brink Van Benthem & Keulen NV

VAN BENTHEM & KEULEN IN V Joey Clark STIRRE

Margriet de Boer De Brauw Blackstone Westbroek Taco de Lange

Lexence Petra de Rooy

DLA PIPER NEDERLAND N.V. Robert de Vries Bosselaar & Strengers Advocaten

J.C. Dekkers Houthoff Buruma Wilfrank Driesprong

Stichting Bureau Krediet Registratie Andy Furr

De Brauw Blackstone Westbroek

Ingrid Greveling NautaDutilh Attorneys Ruud Hermans

De Brauw Blackstone Westbroek Bas Jongtien

Bosselaar & Strengers Advocaten Marcel Kettenis

PwC Netherlands Edwin M.A.J. Kleefstra Kab West - member of Russell Bedford International

Christian Koedam PwC Netherlands

Andrej Kwitowski

Akadis BV Stefan Leening PwC Netherlands n Peter Plug OFFICE OF ENERGY REGULATION Peter Radema NK Peter Radema NK MERZARIO BV Mark G. Rebergen DE BRAUW BLACKSTONE WESTBROEK tha Jeske Remmers VAN DOORNE N.V. A Hugo Reumkens VAN DOORNE N.V. Maayke Rooijendijk THORITY DE BRAUW BLACKSTONE WESTBROEK di Jan Willem Schenk VAN DOORNE N.V.

Hans Londonck Sluijk TES HOUTHOFF BURUMA Napa Michiel Stoové

ern Bosselaar & Strengers Advocaten Natusia Szeliga Baker & McKenzie Amsterdam N.V.

> Fedor Tanke Baker & McKenzie Amsterdam N.V.

Matthias Noorlander Office of Energy Regulation

Maarten Tinnemans De Brauw Blackstone Westbroek

Jaap Jan Trommel NautaDutuu Attorneys

Annet van Balen Bosselaar & Strengers Advocaten Liane van de Vrugt

VédéVé Legal BV /. Leonard Van den Ende

Baker & McKenzie Amsterdam N.V. Jos van der Schans

De Brauw Blackstone Westbroek

Gert-Jan van Gijs VAT Logistics (Ocean Freight) BV

Sjaak van Leeuwen Stichting Bureau Krediet Registratie

Petra van Raad PwC Netherlands

IJsbrand Van Straten S*tibbe*

Franck van Uden Baker & McKenzie Amsterdam N.V. Rodolfo Van Vlooten

Kennedy Van der Laan Janine Verweij

Office of Energy Regulation

Reinout Vriesendorp De Brauw Blackstone Westbroek

Frank Werger PwC Netherlands

Stephan Westera

STBROFK

De Brauw Blackstone Westbroek Marleen Zandbergen NautaDutilh Attorneys

Berto Winters

Christiaan Zijderveld Simmons & Simmons LLP

NEW ZEALAND

DLA Phillips Fox Inland Revenue Department Connor Archbold Bell Gully

Rowena Boereboom Lowndes Associates - Corporate and Commercial Law Specialists

James Caird Simpson Grierson, member of Lex Mundi Justin Cameron Lowndes Associates - Corporate and Commercial Law Specialists

Shelley Cave Simpson Grierson, member of Lex Mundu Ben Thomson

Mundi

MUNDI

RELL GUILLY

Mike Whale

Nelson Wu

NICARAGUA

Flias Alvarez

Rodríguez

ACZĂLAW

BENDAÑA & BENDAÑA

Blanca Buitrago

García & Bodán

Asociados

Orlando Cardoza

Thelma Carrion

Francisco Castro

PWC NICARAGUA

Montenegro

Erick Coto

García & Bodán

Construcción S.A.

Eugenia Cruz

Brenda Darce

CETREX

CETREX

Lex MUND

LEX MUNDI

Aguilar Castillo Love

Sergio David Corrales

MODULAR ARQUITECTURA Y

Gloria Maria de Alvarado

Luz Marina Espinoza

Luis Fuentes Balladares

AROUITECTURA FUENTES

Engelsberth Gómez

Denis González Torres

García & Bodán

Pro Nicaragua

Claudia Guevara

Aguilar Castillo Love

Maryeling Guevara

Federico Gurdian

Eduardo Gutierrez

Marianela Gutierrez

Aguilar Castillo Love

García & Bodán

AC7ALAW

ADIAS & MUNICO

ALVARADO Y ASOCIADOS, MEMBER OF

Maricarmen Espinosa de Molina

Molina & Asociados Central Law

ALVARADO Y ASOCIADOS, MEMBER OF

Terencio Garcia Montenegro

G.E. Electromecánica & Cia Ltda.

Dorisabel Conrado Consortium Taboada y Asociados

PwC Nicaragua

Susan Tov PwC New Zealand

Ben Upton

Matthew Wentz

SIMPSON GRIERSON, MEMBER OF LEX

Simpson Grierson, member of Lex

Lowndes Associates - Corporate

AND COMMERCIAL LAW SPECIALISTS

LOWNDES ASSOCIATES - CORPORATE

AND COMMERCIAL LAW SPECIALISTS

EXPORTADORA ATLANTIC S.A.

Minerva Adriana Bellorín

María José Bendaña Guerrero

Carlos Alberto Bonilla López

SUPERINTENDENCIA DE BANCOS

BUFETE JURIDICO OBREGON Y

Ross Crotty Lowndes Associates - Corporate and Commercial Law Specialists

PwC New Zealand Daniel De Vries VEDA ADVANTAGE

Kerr Dewe Lowndes Associates - Corporate and Commercial Law Specialists

Joanne Dickson Simpson Grierson, member of Lex Mแทน

Igor Drinkovic Minter Fluison Rudd Watts

Vince Duffin

VECTOR ELECTRICITY

Kate Lane

John Lawrence

Mark Lowndes

EMPLOYMENT

Robert Muir

lan Page

BRANZ

Mandy McDonald

Andrew Minturn

Catherine Otten

Mihai Pascariu

Russell McVeagh

John Powell

David Quigg

Nils Reardon

Ravin Sena

EASY EDEIGHT

Kelvin Sue

Mike Tames

PWC NEW ZEALAND

Howard Thomas

MUNDI

Russell McVeagh

Silvana Schenone

Maxim Sherstobitov

MINTER ELLISON RUDD WATTS

INSOLVENCY AND TRUSTEE SERVICES

SIMPSON GRIERSON, MEMBER OF LEX

Lowndes Associates - Corporate

AND COMMERCIAL LAW SPECIALISTS

QUIGG PARTNERS

QUALTECH INTERNATIONAL LTD.

LAND INFORMATION NEW ZEALAND

New Zealand Companies Office

MINTER ELLISON RUDD WATTS

Lina Lim

MUND

AUCKLAND CITY COUNCIL

Joseph Harrop Minter Ellison Rudd Watts

David Harte Insolvency and Trustee Services Richard Hellaby

Simpson Grierson, member of Lex Mundi Matt Kersey Russell McVeagh

MINTER ELLISON RUDD WATTS

Helen Langley Insolvency and Trustee Services

SIMPSON GRIERSON, MEMBER OF LEX

LOWNDES ASSOCIATES - CORPORATE

AND COMMERCIAL LAW SPECIALISTS

Ministry of Business, Innovation &

Ifedayo Iroche Perchstone & Graeys

Okorie Kalu

Atiku Lawal

Commission

Olufemi D. Lijadu

AIUMOGOBIA & OKEKE

Ishaya Livinus Etsu

COMMISSION (NERC)

Haliru Musia

KPMG

Ugochi Ndebbio

Pauline Nwafor

Kenechi Nwizu

IKEYI & ARIFAYAN

Afolake Obawunmi

OLANIWUN AJAYI LP

Wole Obayomi

Alliance Law Firm

Yetunde Obitayo

Damilola Odetola

Olaniwun Ajayi LP

Abimbola Odeyemi

Olufunlola Odunlami

Oluwakemi Oduntan

JADE & STONE SOLICITORS

LAGOS STATE GOVERNMENT

Godson Ogheneochuko

UDO UDOMA & BELO-OSAGIE

UDO UDOMA & BELO-OSAGIF

Nelson Ogbuanya

Ozofu Ogiemudia

DELOITTE-NIGERIA

Alayo Ogunbiyi

Niyi Ogunwole

Chudi Ojukwu

Patrick Okonjo

Dozie Okwuosah

Stephen Ola Jagun

Tumininu Oladipo

Olaseni Oladipupo

COMMISSION

NNENNA EJEKAM ASSOCIATES

NIGERIAN COMMUNICATIONS

JAGUN ASSOCIATES

PARTNERSHIP

Kunle Ogunbamowo

Abimbola Ogunbanjo

CHRIS OGUNBANJO & CO.

Abdulai, Taiwo & Co.

Ayokunle Ogundipe

PERCHSTONE & GRAEYS

Olaniyi Ogunwole

BASE4 INVESTMENT (NIG.) LTD.

BASE4 INVESTMENT (NIG.) LTD.

INFRASTRUCTURE CONSULTING

OKONJO, ODIAWA & EBIE

CENTRAL BANK OF NIGERIA

J.O. Odupitan

Nocs Consults

LAGOS STATE GOVERNMENT

Godwin Obla

OBLA & CO.

Fortis LP

CRC CREDIT BUREAU LIMITED

V Uche Obi

KPMG

Hakeem Muri-Okunola

LAGOS STATE GOVERNMENT

PUNUKA ATTORNEYS & SOLICITORS

NIGERIAN ELECTRICITY REGULATORY

CORPORATE AFFAIRS COMMISSION

WTS ADEBIYI & ASSOCIATES

Tochi Nwogu Punuka Attorneys & Solicitors

NIGERIAN COMMUNICATIONS

Mauricio Herdocia García & Bodán

Gerardo Hernandez Consortium Taboada y Asociados

Rodrigo Ibarra Rodney Arias & Muñoz

Eduardo Lacayo TransUnion

Brenda Martinez Consortium Taboada y Asociados

Fabiola Martinez Ventanilla Unica de Inversiones

José Mejía García & Bodán

Alvaro Molina Molina & Asociados Central Law

Jorge Molina Lacayo CETREX

Roberto Montes-Doña Arias & Muñoz

Soraya Montoya Herrera Molina & Asociados Central Law

Norma Elena Morales Barquero Arias & Muñoz

Jeanethe Morales Núñez Superintendencia de Bancos

Amilcar Navarro Amador García & Bodán

Michael Navas Pro Nicaragua

Jacinto Obregon Sanchez BUFETE JURIDICO OBREGON Y Asociados

José Aníbal Olivas Cajina Alvarado y Asociados, member of Lex Mundi

Andrea Paniagua PwC Dominican Republic

Róger Pérez Arias & Muñoz

Alonso Porras ACZALAW Jessica Porras

García & Bodán

Mazziel Rivera ACZALAW

Erwin Rodriguez PwC Nicaragua

Carlos Taboada Rodríguez Consortium Legal

Gabriel Sánchez G. Pro Nicaragua

Alfonso José Sandino Granera Consortium Taboada y Asociados

Rodrigo Taboada Consortium Taboada y Asociados

Carlos Téllez García & Bodán

Diogenes Velasquez ACZALAW

NIGER

Kassoum Abari VILLE DE NIAMEY

Symphorien Agbessadji BCEAO

Ahmadou Al Aminou Lo BCEAO

Takoubakoye Aminata Millennium Challenge Account

Mamoudou Aoula Ministère de l'Urbanisme, de l'Habitat et du Cadastre

Moussa Coulibaly Cabinet d'Avocats Souna-Coulibaly Moussa Dantia Centre des Formalites des Entreprises

Abdou Djando

EMTEF Boureïma Fodi Cabinet d'Avocats Souna-Coulibrity

Jean Claude Gnamien

Ibrahim Baoua Gogé Ministère de l'Économie et des Finances du Niger

Sani Halilou Alkali Damco Niger S.A., A.P. Moller Maersk Group's Representative

Moussa Gros Ibrahim Millennium Challenge Account

Abdoulaye Idé Ali Idrissa Sounna Toutelec Niger SA

Seybou Issifi Ville de Niamey

Armel Kpodo Sidoine Ari Malla Millennium Challenge Account

Issaka Manzo EGTC

André Monso PwC Côte d'Ivoire

Amadou Moussa Millennium Challenge Account Moukaïla Nouhou Hamani Cour Suppense

Sahabi Oumarou Themis International Consultants

Linda Rakotonavalona CABINET JOHN W. FFOOKS & Co. Naissa Sabiou Mamane

Cour Suprême Ousmane Sidibé

Audit & Conseil Sidibé & Conseil (A.C.S.A.)

Dominique Taty PwC Côte d'Ivoire Idrissa Tchernaka Etude d'Avocats Marc Le Bihan &

Collaborateurs Antoine Traore BCEAO

Fousséni Traoré PwC Côte d'Ivoire

Père Venance Logistique Commerciale D'afrique

(LCA) Emmanuel Yehouessi BCEAO

NIGERIA

FRNST & YOUNG

Sterling Partnership

Tony Elumelu Foundation

ljeoma Abalogu Gbenga Biobaku & Co

Mohammed K. Abdulsalam GITRAS LTD.

Innocent Abidoye Nnenna Ejekam Associates

> Oluseyi Abiodun Akinwunmi Akinwunmi & Busari Legal Practitioners

Patrick Abuka Abuka & Partners

Chetanna Achara Okonjo, Odjawa & Ebje Kentuadei Adefe Kentuadei Adefe, Legal Practitioners, Mediators and Arbitrators Ayobayo Babade

Perchstone & Graeys

Damilola Babalola

OLANIWUN AJAYI LA

Masud Balogun Olaniwun Ajayi LP

F.O. AKINRELE & CO.

Chinwe Chiwete

Ukata Christian

Nnamd Dimbga

Rebecca Dokun

Aluko & Oyebode

Weyinmi Edodo

Judith Egbeadumah

PERCHSTONE & GRAEYS

Emmanuel Egwuagu

Oyindamola Ehiwere

ALSEC NOMINEES LIMITED

NNENNA EJEKAM ASSOCIATES

Udo Udoma & Belo-Osagie

Nnenna Ejekam

Mary Ekemezie

Nelson Ekere

1st Attorneys

Nkem Ekwere

ALLIANCE LAW FIRM

Harrison Emmanuel

Abdulai, Taiwo & Co.

Deloitte-Nigeria

Wolemi Esan

Samuel Etuk

1ST ATTORNEYS

Chris Eze

OLANIWUN AJAYI LP

Ikeakonwu Emmanuel

Marcellina Eya Abang

Nnenna Ejekam Associates

WTS Adebiyi & Associates

Chief Law Agu Ezetah & Co.

Babatunde Fagbohunlu

Omowum Fajemiroye

Adanma Ezegbulam

Anse Agu Ezetah

ALUKO & OYEBODE

OLANIWUN ALAYLI P

ALLIKO & OYEBODE

Deloitte-Nigeria

Fatai Folarin

Niyi Folayan

FOLIZIT NIG LTD.

Bimbola Fowler-Ekar

IACKSON ETTL& EDU

Adejoke A. Gbenro

PERCHSTONE & GRAEYS

Chimezie Ihekweazu

CHIKWEM CHAMBERS

Femi David Ikotun

ZIONGATE CHAMERS

Nduka Ikevi

IKEYI & ARIFAYAN

ADEBANKE ADEOLA & CO.

Justice Idehen-Nathaniel

Olubunmi Fayokun

COMMISSION (NERC)

NIGERIAN ELECTRICITY REGULATORY

COLIN EGEMONYE & ASSOCIATES

Colin Egemonye

IPDC LIMITED

OBLA & CO.

Olaniwun Ajayi LP

Ngozi Chianakwalam

LEGAL STANDARD CONSULTING

Aleruchi Chisor-Wabali

PUNUKA ATTORNEYS & SOLICITORS

AFRIGLOBE SHIPPING LINES LTD.

Kunle Adegbite Canaan Solicitors Steve Adehi

STEVE ADEHI AND CO

Olufunke Adekoya Aelex, Legal Practitioners & Arbitrators

Hakeem Adeniji Lagos State Government Tolulope Aderemi

Perchstone & Graeys

Jackson, Etti & Edu

Yetunde Adewale Akinwunmi & Busari Legal Practitioners

Olusola Adun Nouveau Associates

Shola Afolabi F.O. AKINRELE & CO. Daniel Agbor

Udo Udoma & Belo-Osagie Aslar Agbowaje

Deloitte-Nigeria Kunle Ajagbe

Perchstone & Graeys

Olaoluwa Ajala Gbenga Вюваки & Co

Konyin Ajayi Olaniwun Ajayi LP

Mayowa Ajibade WTS Adebiyi & Associates

Ben Akabueze

Lagos State Government Udo Akalezi

KPMG Manuel Akinshola Jacobs & Bigaels

Tolulola Akintimehin Nouveau Associates

Dayo Akintoye Lagos State Government

Dafe Akpeneye

PwC Nigeria Folake Alabi

Olaniwun Ajayi LP

Belema Alagun Olaniwun Ajayi LP

Jonathan Aluju Olaniwun Ajayi LP

Segun Aluko Aluko & Oyebode

Francis Amadi Corporate Affairs Commission

Oluchi Aniaka Alliance Law Firm

Owolabi Animashaun GLOBALEX CLASSIC LIMITED

Sola Arifayan Ikeyi & Arifayan

Ige Asemudara

COMMISSION

Nigeria

Francis Ayodel

FOUZIT NIG LTD

Olusola Ayodele

Temitayo Arikenbi CRC Credit Bureau Limited

Patrick Ayanbanji Ojo

NIGERIAN COMMUNICATIONS

PUNUKA ATTORNEYS & SOLICITORS

MANUFACTURERS ASSOCIATION OF

Adefunke Oladosu AKINWUNMI & BUSARI LEGAL PRACTITIONERS

Moshood Olajide PwC NIGERIA

Adebayo Ologe PERCHSTONE & GRAEYS

Ayotunde Ologe SYNERGY LEGAL PRACTITIONERS AND CONSULTANTS

Ajibola Olomola KPMG

Oladipo Olukuewu OLADIPO OLUKUEWU & COMPANY

Sina Olumide IKEYI & ARIEAYAN

Adeshina Oluwaji Base4 Investment (Nig.) Ltd.

Kemi Oluwaji BASE4 INVESTMENT (NIG.) LTD.

l ekan Oluwaii Base4 Investment (Nig.) Ltd.

Abijo Oluwasegun

FMA Architects Ltd. lennifer Omozuwa

PERCHSTONE & GRAEYS Ekundayo Onajobi

UDO UDOMA & BELO-OSAGIE Ngozi Onianwa

PUNUKA ATTORNEYS & SOLICITORS Gabriel Onojason

Alliance Law Firm

Fred Onuobia G. ELIAS & CO. SOLICITORS AND **A**DVOCATES

Chiago Orakwusi KPMG

Donald Orji JACKSON, ETTI & EDU

Samuel Orji IKEYI & ARIFAYAN

Tunde Osasona WHITESTONE WORLDWIDE LTD.

Olufemi Ososanya HLB Z.O. OSOSANYA & CO.

Taiwo Oyedele PWC NIGERIA

Femi Oyetosho BIOS 2 LIMITED

Tunde Popoola CRC CREDIT BUREAU LIMITED

Radhika Roy Perchstone & Graeys

Akinwunmi Salau CHRIS OGUNBANJO & CO.

Yewande Senbore Olaniwun Ajayi LP

Taofeek Shittu Ikeyi & Arifayan

Christine Sijuwade Udo Udoma & Belo-Osagie

Olugbenga Sokan PERCHSTONE & GRAEYS

Adeola Sunmola UDO UDOMA & BELO-OSAGIE

Olufemi Sunmonu Femi Sunmonu & Associates-Qais CONRAD LAUREATE SOLICITORS & NOTARY PUBLIC

Rafiu Sunmonu DELMORE ENGINEERING AND CONSTRUCTION COMPANY LIMITED

Olubukola Thomas PERCHSTONE & GRAEYS

Evans Tomety Deloitte-Nigeria Ovie F. Ukiri AJUMOGOBIA & OKEKE Aniekan Ukpanah UDO UDOMA & BELO-OSAGIE Maxwell Ukpebor WTS ADEBIYI & ASSOCIATES

Adamu M. Usman F.O. AKINRELE & CO.

Ebere Uzum UDO UDOMA & BELO-OSAGIE

Oghogho Violet Eguasa Perchstone & Graeys

Lande Wright AKINWUNMI & BUSARI LEGAL PRACTITIONERS

Remi Yussuf Adol Engineering Services

NORWAY

Advokatfirmaet Hjort DA, member OF JUS LABORIS Erik Aasland Advokatfirma Ræder DA Sverre Ardø EXPERIAN NORWAY Jan L. Backer WIKBORG, REIN & CO.

Guro Bakke Haga PWC NORWAY

Rannveig Bakke Tvedten Homble Olsby Advokatfirma AS

Stig Berge Advokatfirmaet Thommessen AS

Jacob S. Bjønnes-Jacobsen Grette Law Firm DA

Tron Dalheim Arntzen de Besche Advokatfirma AS

Magnar Danielsen MINISTRY OF THE ENVIRONMENT Lars Davidsen

HAFSLUND Elisabeth Ege

Advokatfirma Ræder DA Knut Ekern

PWC NORWAY Lars Eliassen THE BRONNOYSUND REGISTER CENTER

Turid Ellingsen STATENS KARTVERK

Nikka Feldskou

GAC NORWAY AS Christian Friestad

PWC NORWAY Erlend Haaskjold Arntzen de Besche Advokatfirma

AS

Hilde Høksnes Advokatfirmaet Selmer DA Heidi Holmelin

Advokatfirmaet Selmer DA Odd Hylland

PwC Norway Knut-Aleksander Hymer Advokatfirma Ræder DA

Hanne Karlsen Advokatfirma Ræder DA

Bjørn H. Kise Advokatfirma Simonsen Vogt Wiig

Trond Larsen Experian Norway

Carl Longva GAC NORWAY AS

Per Einar Lunde PwC Norway

Knut Martinsen Advokatfirmaet Thommessen AS Ole Kristian Olsby HOMBLE OLSBY ADVOKATFIRMA AS Ståle Skutle Arneson Advokatfirma Simonsen Vogt Wiig

Marthe Stømner Smestad

Advokatfirmaet Schjødt AS Svein Sulland

Advokatfirmaet Selmer DA Sigurd Tuntland

ADVOKATEIRMA RÆDER DA Kai Sølve Urke

WIKBORG, REIN & CO. Anders Utne

Advokatfirma Ræder DA Oyvind Vagan

THE BRONNOYSUND REGISTER CENTER Ida Winters Homble Olsby advokatfirma AS

OMAN

ERNST & YOUNG Jehanzeb Afridi

AL BUSAIDY MANSOOR JAMAL & CO. Hamad Al Abri Muscat Electricity Distribution

COMPANY Zahir Abdulla Al Abri MUSCAT ELECTRICITY DISTRIBUTION

COMPANY Zlubaida Fakir Mohammed Al

Balushi CENTRAL BANK OF OMAN (CBO)

Mohammed Taki Al Jamalani CAPITAL MARKET AUTHORITY OF Oman

Najeeb Al Mahrooqi MUSCAT ELECTRICITY DISTRIBUTION COMPANY

Hanaan Al Marhuby PWC OMAN

Fatma Al Rashdi SNR DENTON & CO Amer Al Rawas

Omantel

Zuhaira Al Sulaimani Curtis Mallet-Prevost, Colt & Mosle LLP Majid Al Toky

Trowers & Hamlins Ibrahim Al-Abri

MUSCAT MUNICIPALITY Jalila Al-Akhzami

CAPITAL MARKET AUTHORITY OF ΟΜΑΝ

Khalid Khamis Al-Hashmi MUSCAT MUNICIPALITY

Zaid Al-Khattab Talal Abu Ghazaleh Legal (TAG-Legal)

Levan Al-Mawali Trowers & Hamlins

Mohamed Alrashdi MUSCAT MUNICIPALITY

Mohammed Alshahri Mohammed Alshahri & Associates Jihad Al-Taie

JIHAD AL-TAIE & ASSOCIATES Mona Taha Amer

QAIS AL-QASMI AND MONA AMER LAWYERS Hasan Juma Backer

HASAN JUMA BACKER TRADING & CONTRACTING Sadaf Ruchanan SNR DENTON & CO.

Ahmed Choudhry SNR DENTON & CO. Johnny Drysdale

Khwaja Shaheryar Aziz A.F. Ferguson & Co., Chartered

ACCOUNTANTS, A MEMBER FIRM OF

Najmi Bilgrami Collaborative

Waheed Chaudhary LEGIS INN Attorneys & Corporate

PwC NETWORK

(PVT) LTD.

CONSULTANTS

Faisal Daudpota

Junaid Daudpota

Harish Dhamania

PYRAMID PAKISTAN

Zaki Ejaz

SOLICITORS

Salman Faisal

Kausar Fecto

ACCOUNTANTS

KESC

Tabish Gaubar

HASEER I AW ASSOCIATES

Asim Hameed Khan

Asma Hameed Khan

SURRIDGE & BEECHENO

PAKISTAN PVT. LTD.

Rashid Ibrahim

PwC NETWORK

CONSULTANTS

CONSULTANTS

Muzaffar Islam

Saila Jamshaid

Tariq Nasim Jan

Rubina Javed

M Javed Hassan

DATACHECK PVT. LTD.

TEXPERTS INTERNATIONAL

TEXPERTS INTERNATIONAL

Aftab Ahmed Khan

SURRIDGE & BEECHENO

Guffran Atta Khan

HASEER I AW ASSOCIATES

ZAFAR & ASSOCIATES LLP

Rahman Sarfaraz Rahim Iqbal Rafiq - member of Russell Bedford

LEGIS INN ATTORNEYS & CORPORATE

Rashid Rahman Mir

Moazzam Mughal

KESC

Farah Malik

Mavra Mann

International

BOXING WINNER

Faiza Muzaffar

Maham Nabeel

ZAFAR & ASSOCIATES LLP

Rizwan Pir Muhammad

Manzar Naeem Qureshi

HAGLER BAILLEY PAKISTAN (PVT) LTD.

FRRAHIM HOSAIN ADVOCATES AND

CONSULTANTS

MAERSK LINE

Zaki Rahman

CORPORATE COUNSEL

Ameeruddin Rana

Abraham & Sarwana

Securities and Exchange

COMMISSION OF PAKISTAN

KHALID DAUDPOTA & CO.

KHALID DAUDPOTA & CO.

ZAKI & ZAKI ADVOCATES AND

Kausar Fecto & Co. Chartered

BROTHERS TRADING CORPORATION

A.F. FERGUSON & CO., CHARTERED

Accountants, a member firm of

Fiza Islam LEGIS INN Attorneys & Corporate

LEGIS INN Attorneys & Corporate

Akeel Bilgrami

SNR DENTON & CO. Francis D'Souza BDO JAWAD HABIB

lamie Gibson

TROWERS & HAMLINS

Justine Harding SNR DENTON & CO.

Christine Holland

Hussein

COMPANY

O. A. Kuraishy

Jose Madukakuzhy

Mansoor Jamal Malik

Krishnadas Mathilakath

AL BUSAIDY MANSOOR JAMAL & CO.

AL BUSAIDY MANSOOR JAMAL & CO.

Curtis Mallet-Prevost, Colt &

OMAN CABLES INDUSTRY (SAOG)

CURTIS MALLET-PREVOST, COLT &

AL BUSAIDY MANSOOR JAMAL & CO.

Ahmed Naveed Farooqui

Raghavendra Pangala SEMAC & PARTNERS LLC

Sulaiman Salmi

George Sandars

SNR DENTON & CO.

Charles Schofield

Rov Thomas

PAKISTAN

Ali Jafar Abidi

PwC NETWORK

Nadeem Ahmad

Waheed Ahmad

lawad Ahmed

Naima Ahmed

BUNKER LOGISTICS

Pyramid Pakistan

Pyramid Pakistan

Abraham & Sarwana

Syed Asif Ali

Zarina Aslam

CORPORATE COUNSEL

State Bank of Pakistan

Mirza Taqi Ud Din Ahmad

A.F. Ferguson & Co., Chartered

ACCOUNTANTS, A MEMBER FIRM OF

ORR, DIGNAM & CO., ADVOCATES

MAXIM INTERNATIONAL LAW FIRM

Ebrahim Hosain, Advocates and

MUHAMMAD FAROOO & CO

Nasir Mehmood Ahmed

Syed Akhter Ahmed

CHARTERED ACCOUNTANTS

Madhu Sathyaseelan

JIHAD AL-TAIE & ASSOCIATES

Addleshaw Goddard LLP

OMAN CABLES INDUSTRY (SAOG)

Khimji Ramdas

Pushpa Malani

PWC OMAN

Saman Malik

BANK MUSCAT

Yashnal Mehta

Subha Mohan

Mosle LLP

Bruce Palmer

MOSLELLP

CONTRACTING

S Madhu

Trowers & Hamlins

MUSCAT ELECTRICITY DISTRIBUTION

HASAN JUMA BACKER TRADING &

Khalid Rehman Surridge & Beecheno - Karachi

Jawad A. Sarwana Abraham & Sarwana

Rafiq Sazir Azam Chaudhry Law Associates Mohammad Ali Seena Surridge & Beecheno - Karachi

Mian Ali Shabbir Haseeb Law Associates

Huma Shah M/s Sheikh Shah Rana & Ijaz

Muhammad Siddique Securities and Exchange Commission of Pakistan

Mian Hamdoon Subhani M.H.S. Associates

Haris Syed Raza Maersk & Safmarine

Mian Haseeb ul Hassan Haseeb Law Associates

Najeeb Ullah Allied Bank Limited

Chaudhary Usman Ebrahim Hosain, Advocates and Corporate Counsel

Saleem uz Zaman Saleem uz Zaman & Co.

Saad Ehsan Waraich Surridge & Beecheno

Muhammad Yousuf Haider Shamsi & Co., Chartered Accountants

Ilyas Zafar Zafar & Associates LLP

Vaqar Zakaria Hagler Bailley Pakistan (Pvt) Ltd.

PALAU

FINANCIAL INSTITUTIONS COMMISSION PALAU PUBLIC UTILITY CORPORATION

Lisa Abraham Small Business Development Center (SBDC)

Kenneth Barden Attorney-at-Law

Ricardo Bausoch Bureau of Revenue, Customs and Taxation

Maria Cristina Castro Western Caroline Trading Co.

Rachel Dimitruk Dimitruk Law Office

Suzanne Finney Palau Historic Preservation Office

Anthony Frazier Ronnie Giman CTSI Logistics

Renan Jusay CTSI Logistics

Lily Rdechor Palau Environmental Quality Protection Board

William L. Ridpath WILLIAM L. RIDPATH, ATTORNEY AT LAW

David Shadel The Law Office of Kirk and Shadel Peter C. Tsao Western Caroline Trading Co.

PANAMA

Ernst & Young Fabrega, Molino & Mulino Eduardo Achurra Pardini & Asociados

Ascanio Alberola Ministry of Economy and Finances

Alejandro Alemán Alfaro, Ferrer & Ramírez

Aristides Anguizola Morgan & Morgan Mercedes Araúz de Grimaldo Morgan & Morgan

Lorena Arcia AIMAR GROUP

Khatiya Asvat Patton, Moreno & Asvat

Fernando Aued Arias, Fábrega & Fábrega

Ana Ayarza Panalpina World Transport LLP

Adelaida Barahona Dirección de Obras y Construcciones Municipio de Panama

Francisco A. Barrios G. PwC Panama

Gustavo Adolfo Bernal Sociedad Panameña de Ingenieros y Arouitectos

Carlos Klaus Bieberach Javier Bouche Union Fenosa - EDEMET -FDFCHI

Jose A. Bozzo Garrido & Garrido

Luis Carlos Bustamante Panamá Soluciones Logísticas Int. - PSLI

Hernando Carrasquilla Registro Público de Panamá

Irene Carrizo Ministry of Economy and Finances Aurelia Chen

Mossack Fonseca & Co. Julio Cesar Contreras III

Arosemena Noriega & Contreras Rigoberto Coronado Mossack Fonseca & Co.

: C0.

Arias, Fábrega & Fábrega Jorge G. Lombardi Dutari

Lombardi Aguilar Group Mailyn Espinosa

PwC Panama Enna Ferrer Alfaro, Ferrer & Ramírez

Eduardo De Alba

Jorge Garrido Garrido & Garrido

William Gonzalez

Angie Guzmán Morgan & Morgan

PwC Panama

Jonathan Kraemer Arosemena Noriega & Contreras

Ivettedel E.C. Llerena Pedreschi & Pedreschi Alexander Enrique Garcia Lopez Lombardi Aguilar Group

Ivette Elisa Martínez Saenz Patton, Moreno & Asvat Maricela Moreno Dirección de Obras y

Construcciones Municipio de Panama

Erick Rogelio Muñoz Sucre, Arias & Reyes Franklin I. Oduber

ANATI

Malory Olmos PwC Panama

Linda Quintero Pinzon Lozano & Asociados Arquitectos

Alfredo Ramírez Jr. Alfaro, Ferrer & Ramírez Mario Rognoni

Arosemena Noriega & Contreras Luz María Salamina

Asociación Panameña de Crédito Nelson E. Sales

Alfaro, Ferrer & Ramírez Carla Salvatierra

Dirección de Obras y Construcciones Municipio de Panama

Verónica Sinisterra Arosemena Noriega & Contreras

Raul Soto Arosemena Noriega & Contreras Marlaine Tuñón

Ministerio de Comercio e Industria Ramón Varela Morgan & Morgan

Juan Manuel Vasquez Dirección de Obras y Construcciones Municipio de Panama

PAPUA NEW GUINEA

Express Freight Management

Marjorie Andrew Consultative Implementation & Monitoring Council

Paul Barker Consultative Implementation & Monitoring Council

David Caradus PwC Papua New Guinea

Dickson NCDC MUNICIPALITY

Moira Eka

Ashurst LLP Richard Flynn

Ashurst LLP Clarence Hoot

IPA

Steven Kami Gadens Lawyers Stanley Kewa

PNG Power Ltd. John Leahy

Leahy Lewin Nutley Sullivan Lawyers

Heidi Liviko PwC Papua New Guinea

Bruce Mackinlay Credit & Data Bureau Limited

Stephen Massa Gadens Lawyers

Vaughan Mills Allens Arthur Robinson

Lata Milner Twivey Lawyers

Camillus Narokobi Naroкові Lawyers

Antonia Nohou PwC Papua New Guinea

Ray Paul PNG Customs Service

Lou Pipi NCDC Municipality

John Brian Sam PNG Customs Service Chey Scovell Manufactures Council Thomas Taberia

Leahy Lewin Nutley Sullivan Lawyers ACKNOWLEDGMENTS

Moreno Ruffinelli & Asociados

Raul H. Pereira de Souza Fleury

FIORIO, CARDOZO & ALVARADO

María Antonia Ramírez de

GWYNN & GWYNN - LEGAL

BDO RUBINSZTEIN & GUILLÉN

VOLIGA & OLMEDO ABOGADOS

Ninfa Rolanda Torres de Paredes

Natalio Rubinsztein

Mauricio Salgueiro

Federico Silva

Ferrere Abogados

Ruben Taboada

PwC Paraguay

AGENCIA PAREDES

Ferrere Abogados

Lia Zanotti

Equifax Peru S.A.

Walter Aguirre

PFRII

Carlos Vasconsellos

Ernesto Velázquez-Argaña

FIORIO, CARDOZO & ALVARADO

Vouga & Olmedo Abogados

PERONI, SOSA, TELLECHEA, BURT &

Narvaja, member of Lex Mundi

LIMA CHAMBER OF COMMERCE

Aguirre Abogados & Asesores

Alfonso Alvarez Calderón

ESTUDIO ALVAREZ CALDEROL

Mariela Angeles

Mirella Arteta

BEDFORD INTERNATIONAL

Guilhermo Auler

FORSYTH ABOGADOS

Maritza Barzola

Rueda Arce

Jorge Calle

RANSA

MUND

Mundi

Albela

SUNARP

SUNARP

Tomas Cosco

BEDFORD INTERNATIONAL

Ricardo de la Piedra

REDEORD INTERNATIONAL

Rubio Leguía Normand

Fernando Castro Muñiz, Ramírez, Peréz-Taiman &

OLAYA ABOGADOS

Cecilia Catacora

MUNDI

Marco Antonio Alarcón Piana

ESTUDIO OLAECHEA, MEMBER OF LEX

Russell Bedford Perú / Barzola &

Asociados S.C. - MEMBER OF RUSSELL

RUSSELL BEDFORD PERÚ / BARZOLA &

ASOCIADOS S.C. - MEMBER OF RUSSELL

Stephany Giovanna Bravo de

ESTUDIO OLAECHEA, MEMBER OF LEX

RUSSELL BEDFORD PERÚ / BARZOLA & ASOCIADOS S.C. - MEMBER OF RUSSELL

ESTUDIO OLAECHEA, MEMBER OF LEX

Alfonso De Los Heros Pérez

Patricia Demarini Traverso

Estudio Luis Echecopar García SRL

Norka Chirinos La Torre

ESTUDIO LUIS ECHECOPAR GARCÍA SRL

Rodolfo Vouga Muller

Rocío Penayo

Yolanda Pereira

COUNSFLORS

Gwynn

COUNSELLORS

BERKEMEYER, ATTORNEYS &

287

PARAGUAY

Administración Nacional de Electricidad

Magalí Rodríguez Alcalá Berkemeyer, Attorneys & Counselors Perla Alderete

Vouga & Olmedo Abogados

BDO RUBINSZTEIN & GUILLÉN

Peroni, Sosa, Tellechea, Burt &

Narvaja, member of Lex Mundi

SUPERINTENDENCIA DE BANCOS - BCP

Julio Gonzalez Caballero

Hugo T. Berkemever

BERKEMEYER, ATTORNEYS &

Enrique Benítez

COUNSELORS

Esteban Burt

Marcelo Cortese

Lorena Dolsa

COUNSELORS

Paolo Doria

NOTARY PUBLIC

Sergio Franco

PwC Uruguay

SERVIMEX SACI

PWC PARAGUAY

Santiago Gomez

Nadia Gorostiaga

Sigfrido Gross Brown

Carl Thomas Gwynn

GWYNN & GWYNN - LEGAL

GWYNN & GWYNN - LEGAL

BANCO CENTRAL DEL PARAGUAY

Estudio Jurídico Livieres Guggiari

Pablo Livieres Guggiari

Augusto César Mengual

FIORIO, CARDOZO & ALVARADO

Roberto Moreno Rodríguez

Moreno Ruffinelli & Asociados

Alessandro Molfesi

PANALPINA PARAGUAY

Natalia Oddone

COUNSFLORS

Berkemeyer, Attorneys &

Estudio Juridico Gross Brown

Ferrere Abogados

PwC Paraguay

COUNSELLORS

Counsellors

Norman Gwynn

Jorge Jimenez Rey

Nestor Loizaga

Ferrere Abogados

Mazacotte

Alcalá

Néstor Gamarra

Cortese & Asociados

Estefanía Elicetche

Natalia Enciso Benitez

Bruno Fiorio Carrizosa

FIORIO, CARDOZO & ALVARADO

FIORIO, CARDOZO & ALVARADO

Jorge Guillermo Gomez

Juan Bautista Fiorio Gimenez

Berkemeyer, Attorneys &

Peroni, Sosa, Tellechea, Burt & Narvaja, member of Lex Mundi

Peroni, Sosa, Tellechea, Burt &

Narvaja, member of Lex Mundi

288 **DOING BUSINESS 2014**

Paula Devescovi Barrios & Fuentes Abogados Carlos Diaz

SUNARP

José Carlos Eyzaguirre CONUDEL

Guillermo Ferrero ESTUDIO FERRERO ABOGADOS Luis Enrique Narro Forno

SUNAT Mariana Franco

Estudio Ferrero Abogados Luis Fuentes

BARRIOS & FUENTES ABOGADOS

Julio Gallo GALLO BARRIOS PICKMANN

Pedro Grados Smith SUPERINTENDENCY OF BANKING, INSURANCE AND PRIVATE PENSION FUND Administrator

Cecilia Guzmán-Barrón GALLO BARRIOS PICKMANN

Oscar I. Hernandez GAMMA CARGO S.A.C.

Carlos Hernández Ladera RANSA

Giuliana Higuchi BARRIOS & FUENTES ABOGADOS

lose Antonio Honda Estudio Olaechea, member of Lex Mundi

César Ballón Izquierdo Ransa

Rafael Junco CAMARA PERUANA DE LA CONSTRUCCION

Juan Carlos Leon Claudia López

BARRIOS & FLIENTES ABOGADOS

German Lora PAYET, REY, CAUVI ABOGADOS

Milagros Maravi Sumar Rubio Leguía Normand

Carlos Martínez RUBIO LEGUÍA NORMAND

Ricardo Martinez Alvarez ACREDITA S.A.C.

Carlos Martínez Ebell Rubio Leguía Normand Jesús Matos Estudio Olaechea, member of Lex

Mundi Alejandro Medina SUPERINTENDENCY OF BANKING, Insurance and Private Pension Fund

ADMINISTRATOR Cecilia Mercado

GAMMA CARGO S.A.C. Francisco Lira Miro Quesada

SUNARP

Ronaldo Moreno-Aramburú Barrios & Fuentes Abogados

Ariel Orrego-Villacorta Barrios & Fuentes Abogados

Max Panay Cuya SUNARP

Edmundo Paredes SUPERINTENDENCY OF BANKING, Insurance and Private Pension Fund ADMINISTRATOR

Lucianna Polar Estudio Olaechea, member of Lex MUNDI

Maribel Príncipe RUBIO LEGUÍA NORMAND

María José Puertas GALLO BARRIOS PICKMANN Bruno Marchese Quintana RUBIO LEGUÍA NORMAND Fernando M. Ramos

BARRIOS & FUENTES ABOGADOS

Jorge Reategui Estudio Ferrero Abogados

Sonia L. Rengifo BARRIOS & FUENTES ABOGADOS

Alonso Rey Bustamante PAYET, REY, CAUVI ABOGADOS Jose M. Reves

BARRIOS & FUENTES ABOGADOS Andrea Rieckhof

GALLO BARRIOS PICKMANN Yulissa Rivero

FORSYTH ABOGADOS

Rocio Rodriguez GAMMA CARGO S.A.C. Guillermo Acuña Roeder

Rubio Leguía Normand Erick Rojas CAMARA PERUANA DE LA CONSTRUCCION

Emil Ruppert Rubio Leguía Normand

Carolina Sáenz Llanos RUBIO I EGUÍA NORMAND

Adolfo Sanabria MUÑIZ, RAMÍREZ, PERÉZ-TAIMAN & OLAYA ABOGADOS

Arturo Ruiz Sanchez Rubio Leguía Normand

Victor Scarsi Luz del Sur

Martin Serkovic ESTUDIO OLAECHEA, MEMBER OF LEX MUNDI

Hugo Silva RODRIGO, ELÍAS, MEDRANO ABOGADOS Mario Solari Zerpa

SUNARP Liliana Tsuboyama Shiohama

ESTUDIO LUIS ECHECOPAR GARCÍA SRL Yahaida Uribe

BARRIOS & FUENTES ABOGADOS Jack Vainstein

VAINSTEIN & INGENIEROS S A José Antonio Valdez

Estudio Olaechea, member of Lex MUNDI

Mariella Vilela Guevara SUNARP

Manuel Villa-García ESTUDIO OLAECHEA, MEMBER OF LEX MUND

Vanessa Watanabe GALLO BARRIOS PICKMANN

Agustín Yrigoyen GARCÍA SAYÁN ÁBOGADOS

Heidy Zuzunaga Aguirre Abogados & Asesores

PHILIPPINES

SEC Manuel Batallones

Pearl Grace Cabali PUYAT JACINTO SANTOS LAW OFFICE Alexander Cabrera

Mylene Capangcol

Joanna Eileen Capones

SYCIP SALAZAR HERNANDEZ & GATMAITAN

Ruben Gerald Capones SYCIP SALAZAR HERNANDEZ & GATMAITAN

Cecile Margaret Caro SYCIP SALAZAR HERNANDEZ & GATMAITAN

Domingo Castillo SYCIP SALAZAR HERNANDEZ & GATMAITAN

Jon Edmarc Castillo SYCIP SALAZAR HERNANDEZ & GATMAITAN

Joseph Omar A. Castillo PUYAT JACINTO SANTOS LAW OFFICE

Sandhya Marie Castro Romulo, Mabanta, Buenaventura, Sayoc & de los Angeles, member of Lex Mundi

Kenneth Chua QUISUMBING TORRES, MEMBER FIRM OF BAKER & MCKENZIE INTERNATIONAL

Daniel Nicholas Darvin QUISUMBING TORRES, MEMBER FIRM OF Baker & McKenzie International

Reynaldo B. Daway REGIONAL TRIAL COURT (RTC) -Branch 90

Emerico O. de Guzman Angara Abello Concepcion REGALA & CRUZ LAW OFFICES (ACCRALAW)

Dino de los Angeles Romulo, Mabanta, Buenaventura, SAYOC & DE LOS ANGELES, MEMBER OF Lex Mundi

Emilio S. De Quiros Jr. REPUBLIC OF THE PHILIPPINES SOCIAL

SECURITY SYSTEM Anthony Dee SYCIP SALAZAR HERNANDEZ & GATMAITAN

Rafael del Rosario Romulo, Mabanta, Buenaventura,

Sayoc & de los Angeles, member of Lex Mundi Frances Yani Domingo

SYCIP SALAZAR HERNANDEZ & GATMAITAN Redel Domingo

MFRAICO

Larry Fernandez MANILA ELECTRIC COMPANY

Catherine Franco OLIISUMBING TORRES MEMBER FIRM OF Baker & McKenzie International

Geraldine S. Garcia FOLLOSCO MORALLOS & HERCE

Andres Gatmaitan SYCIP SALAZAR HERNANDEZ & GATMAITAN

Victor Genuino MERALCO

Jessica Hilado

Tadeo E Hilado

(ACCRALAW)

JAVIER LAW

OFFICE.

Gwen Grecia-de Vera PUYAT, JACINTO & SANTOS LAW OFFICE

PUYAT, JACINTO & SANTOS LAW

Angara Abello Concepcion

REGALA & CRUZ LAW OFFICES

Nancy Joan M. Javier

Thea Marie Jimenez

Salma Kuhutan

Ouasha Ancheta Pena & Nolasco

PUYAT JACINTO SANTOS LAW OFFICE

BAP CREDIT BUREAU, INC.

ISLA LIPANA & CO.

DEPARTMENT OF ENERGY

Carina Laforteza SYCIP SALAZAR HERNANDEZ & GATMAITAN

> Mary Rhauline Lambino SYCIP SALAZAR HERNANDEZ & GATMAITAN

Jose Voltaire Sagles

Rowena Fatima Salonga PUYAT JACINTO SANTOS LAW OFFICE

ANGARA ABELLO CONCEPCION

REGALA & CRUZ LAW OFFICES

Prople BPO, Inc

Neptali Salvanera

Richmund Sta Lucia

BAKER & MCKENZIE

BAKER & MCKENZIE

Carlos Martin Tayag

Anna Bianca Torres

Puyat, Jacinto & Santos Law

Patrick Tovey International Container Terminal

Romulo, Mabanta, Buenaventura, Sayoc & de los Angeles, member of

Romulo, Mabanta, Buenaventura, Sayoc & de los Angeles, member of

(ACCRALAW)

Froilan Savet

MERALCO

Felix Sy

Lex Mundi

OFFICE

SERVICES. INC.

LEX MUNDI

OFFICE

DRO

DMCI

Glenn T. Tuazon

Manuel V. Pangilinan

Ma. Melva Valdez

CALUYA & FERNANDEZ

Shirley Velasquez

Isagani Versoza

Ivy Villamor

Services, Inc.

POLAND

PWC POLAND

Draniewicz

Andrzei Balicki

DLA Piper Wiater sp.k.

WARDYŃSKI & PARTNERS

Michal Białobrzeski

Katarzyna Bilewska

Aleksander Borowicz

Adrian Branny

DENTONS

SP ZOO

Michał Barłowski

SERVICE

PROPLE BPO, INC

Erwin Villasanta

Vernon Ray Vinluan

DEPARTMENT OF ENERGY

Redentor C. Zapata

Gil Roberto Zerrudo

BUSINESS & LAW BLOG

Michał Anastasiu

Peter Young International Container Terminal

QUASHA ANCHETA PENA & NOLASCO

QUISUMBING TORRES, MEMBER FIRM OF

BAKER & MCKENZIE INTERNATIONAL

Agencia Transportowa Makro

Kaja Agnieszka Laszczych

I EKOLOGICZNEGO DR BARTOSZ

RAPOSO BERNARDO & ASSOCIADOS

Kancelaria Prawa Gospodarczego

HOGAN LOVELLS (WARSZAWA) LLP

BIURO INFORMACJI KREDYTOWEJ S.A.

Deloitte Doradztwo Podatkowe

MAYNILAD WATER SERVICES, INC.

JIMENEZ GONZALES BELLO VALDEZ

PUYAT, JACINTO & SANTOS LAW

Earla Kahlila Langit SYCIP SALAZAR HERNANDEZ & GATMAITAN

SYCIP SALAZAR HERNANDE7 &

Jaydee Justine Legaspi-Buduan

Romulo, Mabanta, Buenaventura,

SAYOC & DE LOS ANGELES, MEMBER OF

Grace Ann Lazaro

Isla Lipana & Co.

Benjamin Lerma

Esther Claudine F. Lim

Genevieve M. Limbo

Angara Abello Concepcion Regala & Cruz Law Offices

JIMENEZ GONZALES BELLO VALDEZ

SYCIP SALAZAR HERNANDEZ &

INTERNATIONAL CONTAINER TERMINAL

GATMAITAN

LEX MUNDI

(ACCRALAW)

ISLA LIPANA & CO.

Victoria Limkico

CALUYA & FERNANDEZ

Ronald Mark Lleno

Fleanor Lucas Roque

PUNONGBAYAN & ARAULLO

Jose Salvador Mirasol

Jesusito G. Morallos

Jomini C. Nazareno

Amanda Nograles

Freddie Naagas

Follosco Morallos & Herce

SCM CREATIVE CONCEPTS INC.

Romulo, Mabanta, Buenaventura,

SAYOC & DE LOS ANGELES, MEMBER OF

Romulo, Mabanta, Buenaventura,

SAYOC & DE LOS ANGELES, MEMBER OF

Romulo, Mabanta, Buenaventura,

SAYOC & DE LOS ANGELES, MEMBER OF

Maria Christina Ortua

Benedicto Panigbatan

Emmanuel C. Paras

SYCIP SALAZAR HERNANDEZ &

SYCIP SALAZAR HERNANDEZ &

SYCIP SALAZAR HERNANDEZ &

Elaine Patricia S. Reyes

Angara Abello Concepcion

REGALA & CRUZ LAW OFFICES

Ruben Gerald Ricasata

PUYAT JACINTO SANTOS LAW OFFICE

ROMULO, MABANTA, BUENAVENTURA, SAYOC & DE LOS ANGELES, MEMBER OF

Marianne Miguel SyCip Salazar Hernandez &

Romulo, Mabanta, Buenaventura,

SAYOC & DE LOS ANGELES, MEMBER OF

GATMAITAN

Services, Inc.

GATMAITAN

Lex Mundi

Lex Mundi

LEX MUNDI

Carla Ortiz

LEX MUND

GATMAITAN

GATMAITAN

Gatmaitan

Floriza Poblete

Isla Lipana & Co.

(ACCRALAW)

Ricardo J. Romulo

I FX MUNDI

Roberto Locsin

Kinga Cekiera STOPCZYK & MIKULSKI

Michal Chyla Deloitte Doradztwo Podatkowe Sp. z 0.0.

Krzysztof Ciepliński GIDE LOYRETTE NOUEL POLAND W/ADSA1A/

Tomasz Czech RAIFFEISEN BANK POLSKA S.A.

Michał Dąbrowski MINISTRY OF JUSTICE

Tomasz Dąbrowski MINISTRY OF ECONOMY

Stanisław Deńko IZRA ARCHITEKTÓW

Andrzej Dmowski RUSSELL BEDEORD DZO SP. 7 0.0. - MEMBER OF RUSSELL BEDFORD INTERNATIONAL

Bartosz Draniewicz Kancelaria Prawa Gospodarczego I EKOLOGICZNEGO DR BARTOSZ DRANIEWICZ Anna Drozd

MINISTRY OF FINANCE

Mateusz Dróżdż GIDE LOYRETTE NOUEL POLAND WARSAW

Edyta Dubikowska Squire Sanders Święcicki Krześniak SP.K.

Rafal Dziedzic GIDE LOYRETTE NOUEL POLAND WARSAW

Agnieszka Fedor WKB WIERCINSKI, KWIECINSKI, BAEHR

Krzvsztof Feluch WIERZBOWSKI EVERSHEDS, MEMBER OF EVERSHEDS INTERNATIONAL LTD.

Sofia Ferreira Enriquez RAPOSO BERNARDO & ASSOCIADOS

Marek Firlej Ministry of Finance

Lech Gilicinski K&L GATES POLAND

Judith Gliniecki WIERZBOWSKI EVERSHEDS, MEMBER OF Eversheds International Ltd.

Michał Gliński WARDYŃSKI & PARTNERS

Rafał Godlewski WARDYŃSKI & PARTNERS

Jaromir Grabowski Wojewódzki Inspektorat Nadzoru Budowlanego w Warszawie

Mirosław Hagemeier URZAD MIASTA LUBUN

Monika Hartung Wardyński & Partners

Łukasz Iwański FRGONOMIX

Justyna Jamroży CHADBOURNE & PARKE LLP

loanna lasiewicz GIDE LOYRETTE NOUEL POLAND Warsaw

Jakub Jedrzejak WKB WIERCINSKI, KWIECINSKI, BAEHR

Magdalena Kalińska WKB WIERCINSKI, KWIECINSKI, BAEHR

Tomasz Kański Sołtysiński Kawecki & Szlęzak

Mariusz Każuch MINISTRY OF FINANCE Katarzyna Kopyłowska DLA Piper Wiater sp.k.

Olga Koszewska CHADBOURNE & PARKE LLP

Kinga Kowalska GIDE LOYRETTE NOUEL POLAND Warsaw

Joanna Kozlowska RAPOSO BERNARDO & ASSOCIADOS Adam Krause KRAUSE LEGAL

Ewa Łachowska - Brol WIERZBOWSKI EVERSHEDS, MEMBER OF EVERSHEDS INTERNATIONAL 1 TD

Konrad Piotr Lewandowski Agnieszka Lisiecka

WARDYŃSKI & PARTNERS Wojciech Łuczka HOGAN LOVEUS (WARSZAWA) I I P

Krzysztof Markowski BIURO INFORMACJI KREDYTOWEJ S.A.

Tomasz Michalak MINISTRY OF FINANCE Sebastian Michalik

CARGO-PARTNER SPEDYCJA SP. Z.O.O. Tomasz Michalik

MDDP MICHALIK DŁUSKA DZIEDZIC I PARTNERZY

Marko Mihajic MAERSK LINE POLAND

Robert Mikulski STOPCZYK & MIKULSKI Michal Niemirowicz-Szczytt BNT NEUPERT ZAMORSKA & PARTNERZY

SP. I Zygmunt Niewiadomski WARSAW SCHOOL OF ECONOMICS

Joanna Nowakowska-Drapała NOTARIAT POISKI Filip Opoka

DI A PIPER WIATER SP.K Krzysztof Pawlak

SOFTYSIŃSKI KAWECKI & SZLEZAK Alexandra Pereira dos Reis RAPOSO BERNARDO & ASSOCIADOS

Łukasz Piehiak MINISTRY OF JUSTICE

Włodzimierz Płachciński SKANSKA S.A.

Adrian Praczuk MINISTRY OF FINANCE

Tomasz Protas WARBUD

Bartłomiej Raczkowski BARTŁOMIEJ RACZKOWSKI KANCELARIA PRAWA PRACY

Karol Ruszkowski HOGAN LOVELLS (WARSZAWA) LLP

Piotr Sadownik GIDE LOYRETTE NOUEL POLAND

WARSAW Aneta Saramak DELOITTE DORADZTWO PODATKOWF

Sp. 7 0.0. Katarzyna Sarek Bartłomiej Raczkowski Kancelaria PRAWA PRACY

João Banza PwC Portugal Joanna Sebzda-Załuska Manuel P. Barrocas

Karol Skibniewski Sołtysiński Kawecki & Szlęzak Zbigniew Skórczyński

CHADBOURNE & PARKE LLP Marek Sosnowski GIDE LOYRETTE NOUEL POLAND

GWW LEGAL

WARSOW

Rui Capote PLEN - Sociedade de Advogados, RI

Michał Steinhagen Fernando Cardoso da Cunha WARDYŃSKI & PARTNERS Gali Macedo & Associados

Michal Suska

Peter Świecicki

Łukasz Szegda

Izabela Szczygielska

WARDYŃSKI & PARTNERS

Maciej Szwedowski

Dariusz Tokarczuk

Rvszard Trykosko

WARSAW

Engineers

SP I

Squire Sanders Święcicki Krześniak

WKB WIERCINSKI, KWIECINSKI, BAEHR

Squire Sanders Święcicki Krześniak

Anna Tarasiuk-Flodrowska

GIDE LOYRETTE NOLIEL POLAND

Polish Association of Civil

Dominika Wagrodzka

Dariusz Wasylkowski

WARDYŃSKI & PARTNERS

Windmill Gasiewski & Roman

Jerzy Widzyk

Robert Windmill

WARRIN

LAW OFFICE

BLACKSTONES

Prol ogis

SP.J.

Steven Wood

Tomasz Zabost

Małgorzata Zamorska

RUSSELL BEDFORD DZO SP. Z

0.0. - MEMBER OF RUSSELL BEDFORD

Grazyna Zaremba

International

PORTUGAL

Ioana Abreu

PwC Portugal

ADVOGADOS RI

Victor Abrantes

ABREU ADVOGADOS

Bruno Andrade Alves

Natália Garcia Alves

Nuno Alves Mansilha

MIRANDA CORREIA AMENDOEIRA

& Associados - Sociedade de

Joana Andrade Correia

Filipa Arantes Pedroso

MEMBER OF LEX MUNDI

Miguel Azevedo

Diana Bandeira

BARROCAS ADVOGADOS

João Cadete de Matos

Mark Bekker

BEKKER LOGISTICA

BANCO DE PORTUGAL

Sucursal

Morais Leitão, Galvão Teles,

GARRIGUES PORTUGAL S.L.P. -

PEDRO RAPOSO & ASSOCIADOS

SOARES DA SILVA & ASSOCIADOS

RAPOSO BERNARDO & ASSOCIADOS

Abreu Advogados

BNT NEUPERT ZAMORSKA & PARTNERZY

BNT NEUPERT ZAMORSKA & PARTNERZY

HOGAN LOVELLS (WARSZAWA) LLP

FRGONOMIX

SP.K.

SP K

Tiago Castanheira Marques Abreu Advogados Susana Cebola

INSTITUTO DOS REGISTOS E DO Notariado

Marcelo Correia Alves BARROCAS ADVOGADOS

Joaquim Correia Teixeira EDP DISTRIBUIÇÃO - ENERGIA, SA Andreia Damásio

PEDRO RAPOSO & ASSOCIADOS

Miguel de Avillez Pereira Abreu Advogados

Cristina Dein DEIN ADVOGADOS

João Duarte de Sousa GARRIGUES PORTUGAL S.L.P. -SUCURSAL

Jaime Esteves PWC PORTUGAL

Bruno Ferreira Garrigues Portugal S.L.P. -SUCURSAL

Sofia Ferreira Enriquez Raposo Bernardo & Associados Ana Filipa Ribeiro

PwC Portugal

Tereza Garcia André Miranda Correia Amendoeira & Associados - Sociedade de Advogados RI

Francisco Goes Pinheiro AVM ADVOGADOS

Nuno Pimentel Gomes ABRELLADVOGADOS

Patricia Gomes Morais Leitão, Galvão Teles, SOARES DA SILVA & ASSOCIADOS, MEMBER OF LEX MUNDI

Tania Gomes Neville de Rougemont & Associados

Paulo Henriques P. Henriques - Consultoria, Lda

Miguel Inácio Castro Mouteira Guerreiro, Rosa Amaral & Associados - Sociedade de Advogados R.L.

Francisco Lemos AVM Advogados Portugal

Tiago Lemos PLEN - Sociedade de Advogados, RI

Bruno Lobato Mouteira Guerreiro, Rosa Amaral & Associados - Sociedade de Advogados R.L.

Jorge Pedro Lopes Polytechnic Institute of Bragança

Rita Lopes Morais Leitão, Galvão Teles, Soares da Silva & Associados, MEMBER OF LEX MUNDI

Helga Lopes Ribeiro Mouteira Guerreiro, Rosa Amaral & Associados - Sociedade de Advogados R.L.

Tiago Gali Macedo GALI MACEDO & ASSOCIADOS

Ana Margarida Maia Miranda Correia Amendoeira & Associados - Sociedade de ADVOGADOS RI

Miguel Marques dos Santos GARRIGUES PORTUGAL S.L.P. -SUCURSAL

Isabel Martínez de Salas GARRIGUES PORTUGAL S.L.P. -Sucursal

ACKNOWLEDGMENTS

289

Bruna Melo PwC Portugal

Susana Melo GRANT THORNTON LLP

Joaquim Luis Mendes GRANT THORNTON LLP

Marianne Mendes Webber Souza, Cescon, Barrieu & Flesch ADVOGADOS

João Moucheira INSTITUTO DOS REGISTOS E DO Notariado

António Mouteira Guerreiro Mouteira Guerreiro, Rosa Amaral & Associados - Sociedade de

Advogados R.L. Rodrigo Natanael Costa PWC PORTUGAL

Vânia Nicolau PEDRO RAPOSO & ASSOCIADOS Rita Nogueira Neto

SUCURSAL

Benedita Nunes

Catarina Nunes

Vitorino Oliveira

Rui Peixoto Duarte

ABREU ADVOGADOS

INSTITUTO DOS REGISTOS E DO

Pedro Pereira Coutinho

GARRIGUES PORTUGAL S.L.P. -

INSTITUTO DOS REGISTOS E DO

Tiago Pereira Monteiro

Inga Petkelyte-Kilikeviciene

RAPOSO BERNARDO & ASSOCIADOS

PLEN - Sociedade de Advogados,

PEDRO RAPOSO & ASSOCIADOS

Nelson Raposo Bernardo

PEDRO RAPOSO & ASSOCIADOS

INSTITUTO DOS REGISTOS E DO

Francisco Salgueiro

NEVILLE DE ROUGEMONT &

Maria do Ceu Santiago

Pedro Reis e Silva

Maria João Ricou

Filomena Rosa

Notariado

Associanos

MCS ADVOCADOS

GRANT THORNTON LLP

MEMBER OF LEX MUNDI

Filipe Santos Barata

Morais Leitão, Galvão Teles,

S.L.P. SUCURSAL EM PORTUGAL

SOARES DA SILVA & ASSOCIADOS,

GÓMEZ-ACEBO & POMBO ABOGADOS,

Pedro Santos

Raquel Santos

RAPOSO BERNARDO & ASSOCIADOS

Cuatrecasas, Gonçalves Pereira

Andreia Pires Prazeres

Acácio Pita Negrão

AVM Advogados

Frederica Pinto

PwC Portuga

Rita Pitacas

RI

António Luís Pereira Figueiredo

PwC Portuga

Νοταριάρο

SUCURSAL

Notariado

KPL LEGAL

MEMBER OF LEX MUNDI

GARRIGUES PORTUGAL S.L.P. -

Morais Leitão, Galvão Teles, Soares da Silva & Associados,

Susana Santos Valente Pedro Raposo & Associados

Cristina Serrazina PEDRO RAPOSO & ASSOCIADOS

Ana Sofia Silva CUATRECASAS, GONÇALVES PEREIRA

Carmen Silva CREDINFORMAÇÕES/ EQUIFAX

Luís Filipe Sousa PWC PORTUGAL

Francisco Sousa Guedes SGOC Sousa Guedes, Oliveira Couto & Associados, Soc. ADVOGADOS R L

Carmo Sousa Machado ABREU ADVOGADOS

Rui Souto PEDRO RAPOSO & ASSOCIADOS

João Paulo Teixeira de Matos GARRIGUES PORTUGAL S.L.P. -SUCURSAL

Ricardo Veloso VMP - Veloso, Mendes, Patoe Associados, Sociedade de ADVOGADOS RI

Antônio Vicente Marques AVM ADVOGADOS

PUERTO RICO (U.S.)

TRANSUNION DE PUERTO RICO

Viviana Aguilu PwC Puerto Rico

Alfredo Alvarez-Ibañez O'NEILL & BORGES

Salvador Antonetti O'NELL & BORGES

Juan Aquino O'NEILL & BORGES

Antonio A. Arias-Larcada McConnell Valdés LLC

Vanessa Badillo O'NEILL & BORGES

Hermann Bauer O'NELL & BORGES

Nikos Buyeda Ferrer Adsuar Muñiz Goyco Seda & Pérez-Ochoa, PSC

Jorge Capó Matos O'Neill & Borges

Samuel Céspedes Jr. McConnell Valdés LLC

Odemaris Chacon WILLIAM ESTRELLA | ATTORNEYS & COLINSFLORS

Walter F. Chow O'NEILL & BORGES

Manuel De Lemos MANUEL DE LEMOS AIA

Myrtelena Diaz-Pedrosa Adsuar Muñiz Goyco Seda & Pérez-Ochoa, PSC

Antonio Escudero McConnell Valdés LLC

Alfonso Fernandez IVYPORT LOGISTICAL SERVICES INC.

Ubaldo Fernandez O'Neill & Borges

Bennett Díaz Figueroa COLEGIO DE ARQUITECTOS Y ARQUITECTOS PAISAJISTAS DE PUERTO Rico

Julio A. Galíndez FPV & GALÍNDEZ CPAS, PSC - MEMBER OF RUSSELL BEDFORD INTERNATIONAL

Rocio Herrera BANCO POPULAR DE PUERTO RICO Pedro Janer CMA Architects & Engineers LLP

Larissa Maldonado American Bar Association

Jerry Marrero O'Neill & Borges Oscar O Meléndez-Sauri

Malley Tamargo & Meléndez-Sauri, LLC

Luis Mongil-Casasnovas MARTINEZ ODELL & CALABRIA

Jose Morales MULTI-PAK POSTAL SERVICE Isis Perez

O'NEILL & BORGES Victor Rodriguez MULTITRANSPORT & MARINE CO.

Victor Rodriguez PwC PUERTO RICO

Ana Margarita Rodríguez O'NEILL & BORGES

Victor R. Rodríguez O'Neill & Borges Loudres Rodriguez-Morera Antonio Roig

O'NEILL & BORGES Edgardo Rosa-Ortiz FPV & GALÍNDEZ CPAS, PSC - MEMBER OF RUSSELL BEDFORD

INTERNATIONAL Jorge M. Ruiz Montilla

McConnell Valdés LLC Patricia Salichs-Rosselló McConnell Valdés LLC

Sauri, LLC

Jennifer Tejada

Paola Uhiñas

O'NEILL & BORGES

Travis Wheatley

O'NEILL & BORGES

O'Neill & Borges

Hani Al Naddaf

& LEGAL CONSULTANTS

Rashed Albuflasa

NOBLE GLOBAL LOGISTICS

Monita Barghachieh

PINSENT MASONS LLP

Arnaud Depierrefeu

UGGC Avocats Doha

Karim El Gebaily

Fouad El Haddad

Chadia El Meouchi

PINSENT MASONS LLP

Dalal K. Farhat Harb

Arab Engineering Bureau

FIRM, MEMBER OF INTERLEGES

(EGAL)

LALIVE LLC

James Elwen

OATAR

Navuan Zouairabani

Tania Vazquez Maldonado

BANCO POPULAR DE PLIERTO RICO

BADRI AND SALIM EL MEOUCHI LAW

AL TAMIMI & COMPANY ADVOCATES

A. Rahman Mohamed Al-Jufairi

TALAL ABU GHAZALEH LEGAL (TAG-

BADRI AND SALIM EL MEOUCHI LAW

Advocates & Legal Consultants

FIRM, MEMBER OF INTERLEGES

Jaime Santos PIETRANTONI MÉNDEZ & ALVAREZ LLP

Eduardo Tamargo MALLEY TAMARGO & MELÉNDEZ-

BANCO POPULAR DE PUERTO RICO

OATAR FINANCIAL MARKETS AUTHORITY (QFMA)

ROMANIA

NATIONAL TRADE REGISTRY OFFICE NATIONAL UNION OF CIVIL LAW

Karim Hamdy Sultan AL-Abdulla & Partners

BADRI AND SALIM EL MEOUCHI LAW

AL TAMIMI & COMPANY ADVOCATES

AL TAMIMI & COMPANY ADVOCATES

BADRI AND SALIM EL MEOUCHI LAW

FIRM, MEMBER OF INTERLEGES

Arnaud Montouché

UGGC Avocats Doha

Safwan Moubaydeen

Declan Mordaunt

Dentons

Dentons

DENTONS

CLYDE & CO.

PwC OATAR

David Salt

CIVDE & CO

CLYDE & CO.

Nadine Naii

Zaher Nammour

Charbel Neaman

Sujani Nisansala

Michael Palmer

Mohamed Riaz

Annette Seiffert

Zain Al Abdin Sharar

SULTAN AL-ABDULLA & PARTNERS

PATTON BOGGS LLP

FIRM, MEMBER OF INTERLEGES

& LEGAL CONSULTANTS

Upuli Kasthuriarachchi

Walid Honein

Rafin laffer

PINC ONTAG

Sajid Khan

PWC QATAR

Frank Lucente

Elias Matni

& LEGAL CONSULTANTS

NOTARIES OF ROMANIA Nicolaie Adam Țuca Zbârcea & Asociații

Ana Anghel

ANGHEL STABB & PARTNERS Cosmin Anghel

CLIFFORD CHANCE BADEA SCA Mihai Anghel TUCA ZBÂRCEA & ASOCIAȚII

Gabriela Anton Ţuca Zbârcea & Asociații

Andrei Badiu 3B Expert Audit - member of

FNFI

RUSSELL BEDFORD INTERNATIONAL Florina Balanescu

Emanuel Băncilă

D&B David si Baias Law Firm Irina Elena Bănică POP PEPA SCA Attorneys-at-Law

Alexandra Barac POP PEPA SCA ATTORNEYS-AT-LAW

Monica Biciusca Anghel Stabb & Partners Paula Boteanu DLA PIPER DINU SCA

Alin Buftea DLA PIPER DINU SCA Alice Burtea POP PEPA SCA Attorneys-at-Law

Maria Cambien PwC Romania

Vadim Chiriac DLA PIPER DINU SCA

Diana Chitea D&B David și Baias Law Firm

Alin Chitu

Tuca Zbârcea & Asociatii Mariana Ciocoiu

Jinga, Maravela & Asociatii Cristina Ciuca

D&B David și Baias Law Firm Veronica Cocârlea

Jinga, Maravela & Asociatii Raluca Coman

CLIFFORD CHANCE BADEA SCA Anamaria Corbescu

SALANS FMC SNR DENTON EUROPE -Todor si Asociatii SCA

Oana Cornescu Țuca Zbârcea & Asociații Tiberiu Csaki

SALANS FMC SNR DENTON EUROPE – TODOR SI ASOCIATII SCA Radu Damaschin

Nestor Nestor Diculescu Kingston Petersen

Crina Danila Musat & Asociatii

Peter De Ruiter PwC Romania

Luminita Dima Nestor Nestor Diculescu Kingston PETERSEN

Adriana Dobre D&B DAVID SI BAIAS LAW FIRM

Madalina Dobre D&B David și Baias Law Firm

Rodica Dobre PwC Romania

Monia Dobrescu MUSAT & ASOCIATII

Ion Dragulin National Bank of Romania

Marina Dranga Drakopoulos Law Firm

Laura Adina Duca Nestor Nestor Diculescu Kingston Petersen

Alina Dumitrascu Cabinet Consultanta Economica MERCESCU Serban Epure

BIROUL DE CREDIT

Georgiana Evi CLIFFORD CHANCE BADEA SCA

Oana Felea POP PEPA SCA ATTORNEYS-AT-LAW Iulia Ferăstrău-Grigore

Jinga, Maravela & Ăsociatii Sorina Galea

PwC Romania

Adriana Gaspar Nestor Nestor Diculescu Kingston Petersen Monica Georgiadis

DLA PIPER DINU SCA

Laurentiu Gorun Drakopoulos Law Firm Mădălina Grigoraș Jinga, Maravela & Asociatii Marius Grigorescu

Leaua & Asociatii

Adina Grosu Salans FMC SNR Denton Europe – Todor si Asociatii SCA

Argentina Hincu SALANS FMC SNR DENTON EUROPE -Todor si Asociatii SCA

POP PEPA SCA ATTORNEYS-AT-LAW

NESTOR NESTOR DICULESCU KINGSTON

Ana-Maria Hrituc

Cristina lacobescu

PETERSEN

Horia Ispas

Mihai Jelea

Mircea Jinga

Crenguta Leaua

Leaua & Asociatii

Cristian Lina

Edita Lovin

LINA & GUIA SCA

COURT OF JUSTICE

Musat & Asociatii

Andreea-Maria Lupulet

Smaranda Mandrescu

Dumitru Viorel Manescu

NOTARIES OF ROMANIA

Săvescu & Asociații

Neil McGregor

Carmen Medar

MERCESCU

Mariana Mercescu

Cătălina Mihăilescu

Mihaela Mihu

Dan Minoiu

Bianca Mircea

Ana Mirea

Ioana Morar

Mona Musat

PETERSEN

PETERSEN

Musat & Asociati

Razvan Nanescu

Carmen Năstase

Adriana Neagoe

TUCA ZBÂRCEA & ASOCIATII

NATIONAL BANK OF ROMANIA

Manuela Marina Nestor

NESTOR NESTOR DICULESCU KINGSTON

Theodor Catalin Nicolescu

Nicolescu & Perianu Law Firm

DLA PIPER DINU SCA

Musat & Asociatii

Tuca Zbârcea & Asociatii

Todor si Asociatii SCA

Gelu Maravela

Alina Matei

NATIONAL UNION OF CIVIL LAW

Jinga, Maravela & Asociatii

McGregor & Partners S.C.A.

D&B David și Baias Law Firm

CABINET CONSULTANTA ECONOMICA

SALANS FMC SNR DENTON EUROPE -

POP PEPA SCA ATTORNEYS-AT-LAW

Nestor Nestor Diculescu Kingston

CLIFFORD CHANCE BADEA SCA

Ileana Lucian

Todor si Asociatii SCA

Diana Emanuela Ispas

Tuca Zbârcea & Asociatii

EVERSHEDS LINA & GUIA SCA

Jinga, Maravela & Asociatii

Andreea Lepadatu Salans FMC SNR Denton Europe -

RETIRED JUDGE OF ROMANIAN SUPREME

POP PEPA SCA ATTORNEYS-AT-LAW

POP PEPA SCA ATTORNEYS-AT-LAW

Sulica Protopopescu Vonica

Marius Pătrășcanu Jınga, Maravela & Asociatii

Steven Pepa POP PEPA SCA Attorneys-at-Law

Laurențiu Petre Săvescu & Asociații Alina Pintica Țuca Zbârcea & Asociații

Monica Pirvulescu POP PEPA SCA Attorneys-at-Law

Ana Maria Placintescu Musat & Asociatii

Carolina Pletniuc Lina & Guia SCA

Claudiu Pop POP PEPA SCA Attorneys-at-Law

Alina Elena Popescu Jinga, Maravela & Asociații

Iulian Popescu Mușat & Asociații

Mariana Popescu National Bank of Romania

Tiberiu Potyesz Bitrans Ltd.

Elena Preotescu DLA Piper Dinu SCA

Sebastian Radocea Țuca Zbârcea & Asociații

Cristian Radu Țuca Zbârcea & Asociații

Laura Radu STOICA & Asociații - Societate Civilă de Avocați

Ana Maria Ralea D&B David și Baias Law Firm

Alexandra-Elena Rimbu Jinga, Maravela & Asociatii

Anda Rojanschi D&B David și Baias Law Firm

Angela Rosca Taxhouse SRL

Adrian Rotaru Clifford Chance Badea SCA

Silvia Sandu Mușat & Asociații

Raluca Sanucean Țuca Zbârcea & Asociații

Andrei Săvescu Săvescu & Asociații

Alexandru Slujitoru D&B David și Baias Law Firm

Catalina Sodolescu Nestor Nestor Diculescu Kingston Petersen

Oana Soviani Salans FMC SNR Denton Europe – Todor si Asociatii SCA

David Stabb Anghel Stabb & Partners

Anca Stanciulescu Law Offices Cornel Tabarta

Lorena Stanciulescu Law Offices Lorena Stanciulescu

Ionut Stancu Nestor Nestor Diculescu Kingston Petersen

Sorin Corneliu Stratula Stratula Mocanu & Asociatii

Mariana Sturza Țuca Zbârcea & Asociații

Roxana Talasman Abrasu Nestor Nestor Diculescu Kingston Petersen Ruxandra Tarlescu PwC Romania

Florin Tineghe DLA PIPER DINU SCA

Laura Tiuca Salans FMC SNR Denton Europe – Todor si Asociatii SCA

Andra Trantea DLA Piper Dinu SCA Ada Țucă Jinga, Maravela & Asociații

Anca Maria Ulea Mușat & Asociații

Cristina Vedel POP PEPA SCA Attorneys-at-Law

RUSSIAN FEDERATION

ALLEN & OVERY LLP ESPRO REAL ESTATE Andrei Afanasiev Baker & MCKENZIE - CIS, LIMITED Marat Agabalyan HERBERT SMITH FREEHILLS CIS LLP Alexey Agafonov NORTH STAR Mike Allen RUSSIA CONSULTING LLC

Julia Andreeva Capital Legal Services LLC

Anatoly E. Andriash Norton Rose Fulbright (Central Europe) LLP

Mikhail Anosov Capital Legal Services LLC

Irina Anyukhina ALRUD Law Firm

Stefan Bakh Publishing House Customs Terminals

Konstantin Baranov

CMS Legal Maxim Barashev Barabashev & Partners Law Firm

Edward Bekeschenko Baker & McKenzie

Derek Bloom Capital Legal Services LLC

Egor Bogdanov Gide Loyrette Nouel, member of Lex Mundi

Margarita Borisenkova Bapis

Julia Borozdna Pepeuaev Group

Alexander Bryantsev LEVINE Bridge

Sergey Budylin *Rocнe & Duffay* Maria Bykovskaya

Gide Loyrette Nouel, member of Lex Mundi

Aleksandr Bystrov JSC Alan Cargo

> Svetlana Chechina Baker & McKenzie - CIS, Limited

Vasina Ekaterina ALRUD Law Firm Valeria Fedyuk

DLA PIPER RUS LIMITED Evgenia Fomicheva Mosinzhproekt OJSC

Olga Fonotova Norton Rose Fulbright (Central Europe) LLP Elvira Gadelshina Khrenov & Partners Oleg Ganeles

Roman Goldberg

Victoria Gourinovitch GROUPE SEB Andrey Griney

STATE DEVELOPMENT Andrey Gruzintsev

North Star Julia Iglina Egorov Puginsky Afanasiev &

Maria Ivakina ALRUD LAW FIRM

PARTNERS

Ivan Ivanov Finec

Anna Ivanova Egorov Puginsky Afanasiev & Partners Anton Kalanov Intrerexpertiza LLC, member of AGN Interentional

Guzaliya Kamalova Badis Pavel Karpunin

CAPITAL LEGAL SERVICES LLC Ekaterina Karunets

Baker & McKenzie - CIS, Limited Alexander Khretinin

HERBERT SMITH FREEHILLS CIS LLP Sergey Klimiashvili

JSC ALAN CARGO Anastasia Konovalova

Norton Rose Fulbright (Central Europe) LLP Oksana Kostenko

CMS Legal

Igor Kostjuk Hough Trofimov & Partners

Alyona Kozyreva Norton Rose Fulbright (Central Europe) LLP

Aleksey Kryuchkov DSK-1 JSC

Artem Kukin Yust Law Firm

Victoria Kushner Pepeliaev Group

Natalia Kuznetsova Russin & Vecchi

Ekaterina Evgenievna Lamanova MOESK

Vitalii Larionov Rosstandart

David Lasfargue Gide Loyrette Nouel, member of Lex Mundi

Olga Leonova Roche & Duffay

Stepan Lubavsky FINEC

Dmitry Lyakhov Russin & Veccнi

BADIS

Igor N. Makarov Baker & McKenzie - CIS, Limited Borisenkova Margarita

Andrey Mikhailov Hough Trofimov & Partners

Ekaterina Motyvan

Yust Law Firm Radmila Nikitina Yust Law Firm

Elena Ogawa LEVINE Bridge Aleksandr Panarin Logistic Service

Andrey Panov Norton Rose Fulbright (Central Europe) LLP Sergey Parinov ACKNOWLEDGMENTS

Maxim Yashkov Publishing House Customs

CAPITAL LEGAL SERVICES LLC

CLOSED STOCK COMPANY STS ENERGY

Egorov Puginsky Afanasiev &

Vladislav Zabrodin

Marina Zaykova

Roman Zhavner

Evgeny Zhilin

YUST LAW FIRM

RWANDA

BRALIRWA LTD.

Eric Cyaga

DELOITTE LLP

Edward Gasore

ECODESEP I TD.

Désiré Kamanzi

ENSAFRICA RWANDA

Marcellin Kamanzi

Julien Kavaruganda

Théophile Kazeneza

Bernice Kimacia

Isaïe Mhayimana

Richard Mugisha

TRUST LAW CHAMBERS

Elonie Mukandoli

Léopold Munderere

Pothin Muvara

Frank Muvunyi

Ernest Mwiza

TOWN NICE VIEW

Kizito Niyonshuti

ENSAFRICA RWANDA

Aimable Nkuranga

Martin Nkurunziza

NATIONAL BANK OF RWANDA

DELOITTE LLP

Hervé Ntege

ENSAFRICA RWANDA

Lucien Ruterana

Etienne Ruzibiza

FWSA

Lewis Manzi Rugema

ECOBANK RWANDA I TD.

Joy Ntare

CREDIT REFERENCE BUREAU AFRICA

EWSA

I TD

NATIONAL BANK OF RWANDA

CABINET D'AVOCATS-CONSEILS

Claude Mutabazi Abavo

MUTABAZI ABAYO LAW FIRM

PWC UGANDA

Frobisher Mugambwa

PwC

K-SOLUTIONS AND PARTNERS

CARINET D'AVOCATS KAZENEZA

CABINET D'AVOCATS MHAYIMANA

BOLLORÉ AFRICA LOGISTICS

NATIONAL BANK OF RWANDA

CAPITAL PERFORMANCE ADVOCATES

CABINET D'AVOCATS MHAYIMANA

Emmanuel Abijuru

Alberto Basomingera

K-Solutions and Partners

NATIONAL BANK OF RWANDA

Francois Xavier Kalinda

Université Nationale du Rwanda

Patrick Gashagaza

Jean Havugimana

PADTNEDS

TERMINALS

291

Russin & Vecchi Roman Peikrishvili TNB-Line

Andrey Pestov ZAO 2B2

Yulia Petrakova ALRUD Law Firm

Olga Pimanova

OF URBAN POLICY

Anna Polishuk

STATE DEVELOPMENT

Victor Poslavsky

Sergey Pozdnyakov ZAO ZNAK

EGOROV PUGINSKY AFANASIEV &

Egorov Puginsky Afanasiev &

Egorov Puginsky Afanasiev &

Maxim Rasputin

Vera Rikhterman

Mark Rovinskiy

Ionathan Russin

Stanislav Sachnev

Maria Sarycheva DLA Piper Rus Limited

RUSSIN & VECCHI

Russin & Vecchi

André Scholz

RÖDI & PARTNER

Kirill Shcherbakov

Victoria Sivachenko

ALRUD LAW FIRM

Inga Skvortsova

Alexey Soldatov

Maria Solovykh

INTERNATIONAL

LEX MUNDI

Ilva Titov

VTR

Major

Ivan Teselkin

Elena Tretiuhina

Irina Vasileva

Nikolay Vereshko

Aleksei Volkov

HISTORIES

Lex Mundi

ALRUD Law Firm

Valentina Subbotina

Ivetta Tchistiakova-Berd

GIDE LOYRETTE NOUEL, MEMBER OF

HERBERT SMITH FREEHILLS CIS LLP

Mikhailov & Partners - member of

RUSSELL BEDFORD INTERNATIONAL

NATIONAL BUREAU OF CREDIT

Maria Yadykina (Gorban)

GIDE LOYRETTE NOUEL, MEMBER OF

HOUGH TROFIMOV & PARTNERS

INTEREXPERTIZA LLC, MEMBER OF AGN

ABU Accounting Services

LAW FIRM CLIEF

Barabashev & Partners Law Firm

GROUPE SEB

PARTNERS

PARTNERS

PARTNERS

ALRUD LAW FIRM

Vyacheslav Platonov

Moscow Municipality Department

Sergei Pikin Energy Development Fund Sandrali Sebakara Bureau d'Etudes CAEDEC

Nelly Umugwaneza Advocare Rwanda

Florence Umurungi FREIGHT LOGISTIC SERVICES LTD.

Lilian Uwanziga Mupende ONE STOP CENTER Ravi Vadgama

CRB HOLDINGS LIMITED

SAMOA I FAVAL I AW

MINISTRY OF WORKS, TRANSPORT & INFRASTRUCTURE Mike Betham

TRANSAM LTD. Lawrie Burich

QUANTUM CONTRAX | TD. Shelly Burich

OUANTUM CONTRAX LTD.

Murray Drake Drake & Co.

Ruby Drake DRAKE & CO.

Fiona Ey CLARKE EY LAWYERS

Richard Tapeni Faaiuaso RICHARD'S LAW FIRM

Anthony Frazier Margaret Fruean MINISTRY OF COMMERCE, INDUSTRY AND LABOUR

Misa Ioane Esoto MISA FLECTRICAL

Siíliíli Aumua Isaia Lameko MINISTRY OF COMMERCE INDUSTRY AND LABOUR

Tuala Pat Leota PUBLIC ACCOUNTANT

Leulua'iali'i Tasi Malifa MALIFA LAW

Arthur R. Penn Lesa ma Penn

Faletasi Sao SAMOE REALTY ESTATE

Faiiletasi Elaine Seuao MINISTRY OF COMMERCE, INDUSTRY AND LABOUR

Keilani Soloi Soloi Survey Services

SAN MARINO

Mauro Amici Azienda Autonoma di Stato per i Servizi Pubblici

Simone Arcangeli Avvocato e Notaio

Renzo Balsimelli UFFICIO URBANISTICA

Dennis Beccari Studio Legale e Notarile Marani-Beccari

Gian Luca Belluzzi Studio Commerciale Belluzzi

Luciano Bollini Registro Imprese – Ufficio Industria, Artigianato e Commercio

Gianna Burgagni Studio Legale e Notarii f

Cecilia Cardogna Avvocato e Notaio

Fabrizio Castiglioni COSTRUZIONI EDILIZIE SAMMARINESI (C.E.S.) S.A.

Debora Cenni Studio Legale e Notarile Alberto Chezzi

STUDIO CHEZZI Marco Ciacci BANCA AGRICOLA Alessandro de Mattia

Azienda Autonoma di Stato per i Servizi Pubblici

Gilberto Felici Tribunale Unico della Repubblica di SAN MARINO

Simone Gatti WORLD LINE

Mario Giannini BANCA CENTRALE Giovanni Guerra

TELECOM ITALIA SAN MARINO S.P.A. Antonio Gumina BANCA CENTRALE

Anna Maria Lonfernini STUDIO LEGALE E NOTARILE

Cristina Lonfernini Studio Legale e Notarile Lonfernini

Erika Marani Studio Legale e Notarile Marani-BECCARI

BANCA CENTRALE

Lucia Mazza UFFICIO TECNICO DEL CATASTO

Daniela Mina STUDIO COMMERCIALE

Fabio Mazza

Oscar Mina Azienda Autonoma di Stato per i Servizi Pubblici

Gianlucca Minguzzi ANTAO PROGETTI S P A

Lorenzo Moretti Studio Legale e Notarile

Alfredo Nicolini I AWYER Sara Pelliccioni

BUSSOLETTI NUZZO & ASSOCIATI (BNM) Valeria Pierfelici

TRIBUNALE UNICO DELLA REPUBBLICA DI SAN MARINO

Cesare Pisani Telecom Italia San Marino S.p.A.

Giuseppe Ragini STUDIO NOTARÌLE E LEGALE

Roberto Ragini ANTAO PROGETTI S.P.A Marco Giancarlo Rossini

Studio Legale e Notarile Alessia Scarano

STUDIO SCARANO Daniela Tombeni S.M. STUDIO SPED

Marco Valli Bussoletti Nuzzo & Associati

(BNM) Andrea Vivoli

BANCA CENTRALE Monica Zafferani Deloitte Studio Tributario e Societario

SÃO TOMÉ AND PRÍNCIPE

António de Barros A. Aguiar SOCOGESTA Eudes Aguiar

Aguiar & Pedronho Studio

Adelino Amado Pereira Amado Pereira & Associados, Sociedade de Advogados

Rui Amaral Miranda Correia Amendoeira & Associados São Tomé and Príncipe André Aureliano Aragão

JURISCONSULTA & ADVOGADO Saul Fonseca MIRANDA CORREIA AMENDOEIRA & Associados - Sociedade de ADVOGADOS RI

Amadeu Goncalves MANUEL ROOUE LTDA.

Pedro Guiomar SUPERMARITIME SÃO TOMÉ

Fernando Lima da Trindade MINISTRY OF PUBLICS WORKS GEOGRAPHICAL-CADASTRE, NATURAL Resources, AND ENVIRONMENT

Raul Mota Cerveira MIRANDA CORREIA AMENDOEIRA & Associados - Sociedade de Advogados RI

Guilherme Posser da Costa POSSER DA COSTA ADVOGADOS Associados Hugo Rita

Terra Forma Ana Roque

Manuel Roque Ltda. José Manuel Roque

MANUEL ROQUE LTDA. Cláudia Santos Malaquias

MIRANDA CORREIA AMENDOEIRA & Associados - Sociedade de Advogados RI Rui Veríssimo

SOARES DA COSTA

Teresa Veríssimo SOARES DA COSTA

Antônio Vicente Marques AVM Advogados

SAUDI ARABIA

FRNST & YOUNG

SAUDI FLECTRICITY COMPANY Abdulaziz Abdullatif AI-SOAIB LAW FIRM Asad Abedi

THE LAW FIRM OF HATEM ARBAS GHAZZAWI & CO. Fayyaz Ahmad

JONES LANG LASALLE Anas Akel

BAFAKIH & NASSIEF Fayez Aldebs

PwC Saudi Arabia

Abdullah Al-Hashim AL-JADAAN & PARTNERS LAW FIRM

Omar AlHoshan ALHOSHAN CPAS & CONSULTANTS -CORRESPONDENT OF RUSSELL BEDFORD INTERNATIONAL

Mohammed Al-Jadaan AL-JADAAN & PARTNERS LAW FIRM Yousef A. Al-Joufi

AI-JOUELLAW FIRM Nabil Abdullah Al-Mubarak

SAUDI CREDIT BUREAU - SIMAH

Bander A. Alnogaithan The Law Office of Bander Alnogaithan

Saad Al-Owain UNIFIED REGISTRY- MINISTRY OF COMMERCE & INDUSTRY

Ahmed A. Al-Sabti SAUDI ARABIAN GENERAL INVESTMENT AUTHORITY

Mohammed Al-Soaib AL-SOAIB LAW FIRM

Wicki Andersen BAKER BOTTS LLP

John Balouziyeh DENTONS

Majed Mohammed Garoub Law Firm of Majed M. Garoub John Harris

Law Office of Hassan Mahassni

Abdoulaye Drame CABINET ABDOULAYE DRAME

CABINET D'AVOCAT CHEIKH FALL

CABINET D'AVOCAT CHEIKH FALL

CABINET D'AVOCAT CHEIKH FALL

SCP MAME ADAMA GUEYE &

SCP SENGHOR & SARR, NOTAIRES

Customs (Direction de la Reglementation Douaniere)

PricewaterhouseCoopers Tax &

Etude Notariale Moussa Mbacke

DIRECTION DU DEVELOPPEMENT URBAIN

COMMISSION DE RÉGULATION DU

Amadou Moustanha Ndiave

SCP NDIAYE & DIAGNE, NOTAIRES

PRICEWATERHOUSECOOPERS TAX &

CABINET MAITRE MOUSTAPHA NDOYE

CABINET JOHN W. FFOOKS & CO.

Amadou Drame

Cheikh Fall

Bakary Faye

Seynabou Faye

Balla Gningue

Antoine Gomis

Papa Bathie Gueye

Mamadou Guye

Étude SCP Mes Ka

RMA SÉNÉGAI

Alioune Ka

Mahi Kane

Sidy Kanoute

GENI & KEBE

RDS

AVOCAT À LA COUR

Mouhamed Kebe

Moussa Mbacke

Dame Mbave

RMA Sénégal

Layti Ndiaye

LEGAL SA

Aly Mar Ndiaye

TRANSFRET DAKAR

Birame Mbaye Seck

Papa Alboury Ndao

Secteur de l'Electricité

BOLLORÉ AFRICA LOGISTICS

CABINET MOCODOU NDOUR

Mariama Ndiaye

Macodou Ndour

Moustapha Ndoye

Camille Razalison

Elhadji Madiop Sene

Daniel-Sédar Senghor

SCP SENGHOR & SARR, NOTAIRES

Babacar Sall

COSELEC.

SENELEC

Associés

Yava Sow

Geni & Kebe

SECOM-AFRIQUE

Tex Courrier

Ndongo Samba Sylla

FOUNDATION ROSA LUXEMBURG

Traore Tamsir Ousmane

Djibril Sy

CADASTRE SENEGAL

Codou Sow-Seck

Mbacké Sene

BDS

Ousseynou Lagnane

LEGAL SA

Associés

Associés

BDS

JONES LANG LASALLE Chadi F. Hourani Hourani & Associates

Amgad Husein DENTONS

Zaid Mahayni

Eyad R. Reda

Nadeem Shaikh

Abdul Shakoor

Archana Sinha

Arvind Sinha

Peter Stansfield

Abdul Aziz Zaibag

Alzaibag Consultants

Bolloré Africa Logistics

Société Civile Professionnelle

D'Avocats François Sarr &

Khaled Abou El Houda

Symphorien Agbessadji

Ahmadou Al Aminou Lo

CABINET KANJO KOITA

Soudki Zawaydeh

PwC Saudi Arabia

SENEGAL

Associés

BCEAO

BCEAO

Magatte Dabo

TRANSFRET DAKAR

Cheikhou Dia

Ibrahima Diagne

Amadou Diouldé Diallo

Ministère de l'Urbanisme et de

SCP NDIAYE & DIAGNE, NOTAIRES

Abdoul Aziz Dieng Centre de Gestion Agréé de Dakar

DIRECTION DU DEVELOPPEMENT URBAIN

RMA Sénéga

GAINDE 2000

L'ASSAINISSEMENT

Maciré Diallo

Fidèle Dieme

Issa Dione

Abdou Birahim Diop

Angelique Pouye Diop

ART INGEGIERIE AFRIOUE

BOLLORÉ AFRICA LOGISTICS

Andrée Diop-Depret

Agence chargée de la Promotion

DE L'INVESTISSEMENT ET DES GRANDS

Mohamed Abdoulave Diop

Amadou Diop

GAINDE 2000

TRAVALIX

GA 2 D

Fodé Diop

SENELEC

SENELEC

GROUP

GROUP

GLOBE MARINE SERVICES CO.

GLOBE MARINE SERVICES CO.

RCS Pvt. Ltd. Business Advisors

RCS Pvt. Ltd. Business Advisors

AL-JADAAN & PARTNERS LAW FIRM

DLA PIPER

Babacar Thiome Senelec

Antoine Traore BCEAO

Emmanuel Yehouessi BCEAO Diouf Yoro

COSELEC

SERBIA

PD Elektrodistribucija Beograd d.o.o.

Milos Andjelkovic Wolf Theiss

Aleksandar Andrejic Prica & Partners Law Office

Vlada Babic *Aır Speed* Milan Brkovic

Association of Serbian Banks

Marina Bulatovic Wolf Theiss Ana Čalić

Prica & Partners Law Office

Ivan Cavdarevic Prica & Partners Law Office

Jovan Cirkovic Harrison Solicitors

Vladimir Dabić The International Center for Financial Market Development

Vladimir Dasić Bojović Dašić Kojović

Vera Davidović Marić, Mališić & Dostanić O.a.d., CORRESPONDENT LAW FIRM OF GIDE LOYRETTE NOUEL

Simon Dayes CMS Cameron McKenna

Stojan Denkic PwC Serbia

Lidija Djeric Law Offices Popovic, Popovic, Samardzija & Popovic

Uroš Djordjević Živković & Samardžić Law Office Ņemanja Djukic

ŽIVKOVIĆ & ŠAMARDŽIĆ LAW OFFICE

Jelena Kuveljic Dmitric Law Offices Zecevic & Lukic

Stefan Dobrić Law Offices Janković, Popović & Mitić

Veljko Dostanic Marić, Mališić & Dostanić o.a.d., correspondent law firm of Gide Loyrette Nouel

Dragan Draca PwC Serbia

Jelena Gazivoda Law Offices Janković, Popović & Mitić

Danica Gligorijevic Prica & Partners Law Office

Ana Jankov Bojović Dašić Kojović

Nikola Janković Law Offices Janković, Popović & Mitić

Milovan Jocovic Bojović Dašić Kojović

Aleksandra Jović CMS Cameron McKenna

Nemanja Kačavenda *A.D. InterEuropa, Belgrade* Dimitris Katsaros

Dimitris Katsaros IKRP Roкas & Partners Cedomir Kokanovic Nikouc Kokanovic Otasevic Law Office Ivan Krsikapa Ninković Law Office Zach Kuvizić

Kuvizic & Tadic Law Office Krzysztof Lipka PwC Serbia

Ruzica Macukat Serbian Business Registers Agency Miladin Maglov

Serbian Business Registers Agency Rastko Malisic

Marić, Mališić & Dostanić o.a.d., correspondent law firm of Gide Loyrette Nouel

Aleksandar Mančev Prica & Partners Law Office

Ines Matijević-Papulin Harrison Solicitors Jelena Milacic Nikolic Kokanovic Otasevic Law

OFFICE Aleksandar Mladenović

IKRP Rokas & Partners Marina Nikolic

Moravčević, Vojnović & Zdravković u saradnji sa Schonherr

Dimitrije Nikolić Cargo T. Weiss d.o.o. Djurdje Ninković

Ninković Law Office

Bojana Noskov Wolf Theiss Jelena Obradović Živković & Samardžić Law Office

Zvonko Obradović Serbian Business Registers Agency

Darija Ognjenović Prica & Partners Law Office

Vladimir Perić Prica & Partners Law Office

Mihajlo Prica Prica & Partners Law Office

Ana Radivojević PwC Serbia

Ljiljana Ristic Kuvizic & Tadic Law Office Stojan Semiz

CMS CAMERON MCKENNA Dragana Stanojević

USAID Business Enabling Project (by Cardno Emerging Markets USA)

Dubravka Stijović Marić, Mališić & Dostanić o.a.d., correspondent Law Firm of Gide Loyrette Nouel

Petar Stojanović Joksovic, Stojanovic and Partners

Ana Tomic Joksovic, Stojanovic and Partners

Jovana Tomić Živković & Samardžić Law Office

Snežana Tosić Serbian Business Registers Agency

Sanja Vesic A.D. InterEuropa, Belgrade

Srećko Vujaković Moravčević, Vojnović & Zdravković u saradnji sa

Schonherr Tanja Vukotić Marinković Serbian Business Registers Agency Miloš Vulić Prica & Partners Law Office Miloš Živković

Živković & Samardžić Law Office

SEYCHELLES

International Law & Corporate Services Ltd. Ministry of Labour and Human Resources Development

Public Utilities Corporation

Gerry Adam Mahe Shipping Co. Ltd.

Andre D. Ciseau Seychelles Ports Authority

Alex Ellenberger Locus Architecture Pty. Ltd.

Gerard Esparon Ministry of National Development

Conrad Lablache Pardiwalla Twomey Lablache

Malcolm Moller AppLEBY

> Joe Morin Mahe Shipping Co. Ltd.

Margaret Nourice Stamp Duty Commission

Brian Orr MEJ Electrical

> Divino Sabino Pardiwalla Twomey Lablache

Kieran B. Shah Barrister & Attorney-at-Law

SIERRA LEONE

Alfred Akibo-Betts National Revenue Authority Gideon Ayi-Owoo PwC Ghana

Abdul Akim Bangura Association of Clearing and

Forwarding Agencies Sierra Leone Mallay F. Bangura National Power Authority

National Power Authorit Philip Bangura Bank of Sierra Leone

Desmond Dalton Beckley DALTTECH / DESMI ENTERPRISES

Cheryl Blake B&J Partners

Sonia Browne CLAS LEGAL

Charles Campbell Charles Campbell & Co.

Paul Chiy *CLAS LEGAL* Leslie Theophilus Clarkson

AHMRY SERVICES Susan E. Coker

ESSCON Services

Kpana M. Conteh National Revenue Authority

Michaela Kadijatu Conteh Wright & Co.

Sahid Conteh National Revenue Authority

Abu Bakr Dexter

E.E.C. Shears-Moses & Co. Momoh Dumbuya

National Power Authority Joseph Fofanah

Office of the Administrator and Registrar General (OARG)

Manilius Garber Jarrett-Yaskey, Garber & Associates: Architects (JYGA) ACKNOWLEDGMENTS

Soo How Koh PwC Singapore

Ashok Kumar

Yvonne Lay

Lee Lay See

Grace Lee

MINISTRY OF FINANCE

RAJAH & TANN LLP

Eng Beng Lee Rajaн & Tann LLP

SINGAPORE CUSTOMS

James Leong

Yik Wee Liew

PWC SINGAPORF

William Lim

Girish Naik

Sushil Nair

DREW NAPIER

Max Ng

PWC SINGAPORE

POLARIS LAW CORPORATION

KINETICA PTE. LTD., IN ASSOCIATION

WITH KELVIN CHIA PARTNERSHIP

STEVEN TAN PAC - MEMBER OF

ENERGY MARKET AUTHORITY

Siu Ing Teng Singapore Land Authority

BECA CARTER HOLDINGS & FERNER

RUSSELL BEDFORD INTERNATIONAL

NTAN CORPORATE ADVISORY PTE LTD.

Nicole Tang Credit Bureau Singapore Pte Ltd.

Shari Rasanayagam

Manoj Sandrasegara

David Sandison

PWC SINGAPORE

DREW NAPIER

Kwan Kiat Sim

Douglas Tan

Hak Khoon Tan

Nicky Tan

Joseph Toh

(S.E. Asia) PTE. LTD.

Peck Wong Subordinate Courts

Siew Kwong Wong

YEO-LEONG & PEH LLC

Stefanie Yuen Thio

RAIAH & TANN LLP

Katarína Bartal

REPUBLIC

TSMP Law Corporation

SLOVAK REPUBLIC

Martina Behuliaková

GEODESY CARTOGRAPHY AND

Allen & Overy Bratislava, s.r.o.

CLS ČAVOJSKÝ & PARTNERS, S.R.O.

CADASTRE AUTHORITY OF THE SLOVAK

Jennifer Yeo

Wilson Zhu

ENERGY MARKET AUTHORITY

RAJAH & TANN LLP

Kexin I im

SUBORDINATE COURTS

Wong Partnership LLP

Ho Ming Lee Accounting & Corporate

REGULATORY AUTHORITY, ACRA

CREDIT BUREAU SINGAPORE PTE LTD.

K. Latha

Wong Kum Hoong Energy Market Authority

Accounting & Corporate

REGULATORY AUTHORITY, ACRA

293

Francis Kaifala WRIGHT & CO. Mariama Seray Kallay GOVERNMENT OF SIERRA LEONE

NATIONAL REVENUE AUTHORITY

Raymond Fleance Kamara

NATIONAL REVENUE AUTHORITY

Millicent Lewis-Ojumu

Corneleius Max-Williams

NATIONAL POWER AUTHORITY

MINISTRY OF LABOR AND SOCIAL

Nana Adioa Anaisewa Sev

NATIONAL REVENUE AUTHORITY

Harold McCarthy

Mohamed Salisu

MINISTRY OF FINANCE

Foday Ahmed Musa

DESTINY SHIPPING AGENCIES LTD.

A. Santos Kamara

Alieyah Keita

PwC Ghana

CLAS LEGAL

SECURITY

PWC GHANA

Edward Siaffa

Fatmata Sorie

WRIGHT & CO.

Wright & Co.

Associates

Alhaji Timbo

AHMRY SERVICES

Darcy White

Franklyn Williams

Yada Williams

Rowland Wright

WRIGHT & CO

SINGAPORE

DI A PIPER

Schenker

OFFICE

Lim Ah Kuan

SP PowerGrid Ltd.

Malcolm BH Tan

Shi-Chien Chia

Hooi Yen Chin

Chee Beow Chng

Beng Chye Chua

RAJAH & TANN LLP

William Chua

Kit Min Chye

TAN PENG CHIN LLC

Fric Heah Kian Heng

PWC SINGAPORE

Insolvency & Public Trustee's

MINISTRY OF TRADE & INDUSTRY

MINISTRY OF TRADE & INDUSTRY

You Ying Karen Hsu Wong Tan & Molly Lim LLC

POLARIS LAW CORPORATION

ALLEN & GLEDHILL LLP

PwC Ghana

Eddinia Swallow

Alpha Tejan-Jalloh

TROPICAL AND ENVIRONMENTAL

NATIONAL POWER AUTHORITY

Mohamed Ahmad Tunis

SIERRA LEONE BUSINESS FORUM LTD.

YADA WILLIAMS AND ASSOCIATE

George Kwatia

Silvia Belovičová White & Case s.r.o.

Peter Bollardt Čechová & Partners, member of Lex Mundi and WSG

Ján Budinský Slovak Credit Bureau, s.r.o.

Peter Cavojsky CLS Čavojský & Partners, s.r.o.

Katarína Čechová Čechová & Partners, member of Lex Mundi and WSG

Kristina Čermáková Peterka & Partners

Elena Červenová White & Case s.r.o.

Matus Chmelo Peterka & Partners

Tomas Cibula White & Case s.r.o.

Jan Dvorecky Green Integrated Logistics (Slovakia) s.r.o.

Sona Farkasova Monarex Audit Consulting

Matej Firicky White & Case s.r.o.

Simona Haláková Čechová & Partners, member of Lex Mundi and WSG

Peter Hodál White & Case s.r.o.

Veronika Hrušovská PRK Partners s.r.o.

Lucia Huntatová JNC Legal s.r.o.

Vladimir Ivanco White & Case s.r.o.

Miroslav Jalec Zapadoslovenska energetika, a.s.

Tomáš Kamenec Dedák & Partners

Sebastian Klokner Čechová & Partners, member of Lex Mundi and WSG

Roman Konrad Profinam, s.r.o.

Miroslav Kopac National Bank of Slovakia

Petra Krchova Вlaha, Erben & Partneri

Jaroslav Krupec Peterka & Partners

Sonja Lozo Вlана, Erben & Partneri Maria Malovcova

PwC Slovakia Jozef Malý

Detvai Ludik Malý Udvaros

Přemysl Marek Peterka & Partners

Thomas Mehes Panalpina Slovakia, s.r.o.

Jaroslav Niznansky Katarína Nováková

Monarex Audit Consulting Peter Ondrejka

Ministry of Economy Veronika Pázmányová

White & Case s.r.o.

Ladislav Pompura Monarex Audit Consulting Simona Ranavá

White & Case s.r.o. Marek Samoš

White & Case s.r.o.

Christiana Serugova PwC Slovakia Michal Simunic Čechová & Partners, member of Lex

Mundi and WSG Jakub Skaloš Ministry of Economy

Jaroslav Škubal PRK Partners s.r.o.

Lubica Suhajova *PwC Slovakia* Andrea Šupáková

Detvai Ludik Malý Udvaros Maria Svidroňová Monarex Audit Consulting

Natália Tunegová Čechová & Partners, member of Lex

Mundi and WSG Jakub Vojtko

JNC LEGAL S.R.O. Otakar Weis PwC Slovakia

Petra Zabuďková White & Case s.r.o.

Dagmar Zukalová Zukalová - Advokátska kancelária s.r.o.

SLOVENIA

Marjan Babič Agency of the Republic of Slovenia for Public Legal Records and Related Services

Ana Berce Odvetniki Šelih & Partnerji

Damjana Bogataj Demšar Agency of the Republic of Slovenia for Public Legal Records and Related Services

Jana Bozic Law Firm Miro Senica and Attorneys, d.o.o

Erika Braniselj Notary Office Braniselj

Črtomir Brvar ENERGY AGENCY OF THE REPUBLIC OF SLOVENIA

Akos Burjan PwC Slovenia

Franc Cmok Filipov o.p.d.o.o. in cooperation with Schoenherr Rechtsanwalte GmbH

GмвH Nada Drobnic KPMG

Ana Filipov Filipov o.p.d.o.o. in cooperation with Schoenherr Rechtsanwalte GmbH

Alenka Gorenčič Deloitte LLP

Mira Goršič PwC Slovenia Eva Gostisa

Law Office Jadek & Pensa d.n.o. - o.p.

Hermina Govekar Vičič Kreditni biro SISBON, d.o.o.

Barbara Guzina DELOITTE LLP Samo Heric

Heric Attorney-at-Law Damjana Iglič

Bank of Slovenia Dunja Jandl CMS Reich-Rohrwig Hainz

Andrej Jarkovič Law Firm Janežič & Jarkovič Ltd. Jernej Jeraj CMS Reich-Rohrwig Hainz

Sabina Jereb Ministry for Environmental and Spatial Planning

Ana Kavčič Agency of the Republic of Slovenia for Public Legal Records and Related Services

Transocean Shipping Miro Košak

Notary Office Košak Brigita Kraljič

CMS Reich-Rohrwig Hainz Marko Kranjc CMS Reich-Rohrwig Hainz

CMS Reich-Rohrwig Hainz Nina Kristarič Law Office Jadek & Pensa d.n.o.

- *o.p.* Tjaša Lahovnik

Ódvetniki Šelih & Partnerji Borut Leskovec Law Office Jadek & Pensa d.n.o. – o.p.

Tanja Magister DELOITTE LLP

Jera Majzelj Odvetniki Šelih & Partnerji

Matjaž Miklavčič

Mateja Mikloška Odvetniki Šelih & Partnerii Evelina Novak

PwC Slovenia Nejc Novak Law Firm Miro Senica and

Attorneys, d.o.o Ela Omersa

CMS Reich-Rohrwig Hainz Pavle Pensa

LAW OFFICE JADEK & PENSA D.N.O. - O.P.

Nataša Pipan Nahtigal Odvetniki Šelih & Partnerij

Petra Plevnik Law Firm Miro Senica and Attorneys, d.o.o

Bojan Podgoršek *Notariat*

Marija Remic Agency of the Republic of Slovenia for Public Legal Records and Related Services

Kostanca Rettinger Kreditni biro SISBON, d.o.o.

Marijana Ristevski PwC Slovenia

Ines Rostohar Law Firm Miro Senica and Attorneys, d.o.o

Patricija Rot Law Office Jadek & Pensa D.N.O. - O.P.

Bostjan Sedmak Attorney Office Kosmac d.o.o.

Jaka Simončič Law Office Jadek & Pensa d.n.o. - 0.P.

Andreja Škofič *Deloitte LLP*

Branka Španič Law Office Jadek & Pensa d.n.o. - 0.p.

Jožef Strmšek Bank of Slovenia

Gregor Strojin Supreme Court of the Republic of Slovenia Tilen Terlep Odvetniki Šelih & Partnerji Edward Brooks

BUSINESS LAW BC

Beric Croome

Havdn Davies

Henk De Klerk

Gretchen de Smit

Steve Donninger

Jeff Epstein

Elise Gibson

Kim Goss

Roelof Grové

ADAMS & ADAMS

Richard Hadebe

Jenna Hamilton

White & Case LLP

WEBBER WENTZEI

Tobie Jordaan

Lisa Koenig

TRANSUNION

Christa Koklow

PROPERTY COMMISSION)

Leza Marie Kotzé

SHEPSTONE & WYLIE

SHEPSTONE & WYLIE

WERRER WENTZEI

Eric Levenstein

WERKSMANS INC.

Johnathan Leibbrandt

Amanda Lotheringen

PROPERTY COMMISSION)

Thomas Makamo

RIVONINGO ENGINEERS

Kyle Mandy PwC South Africa

PROPERTY COMMISSION)

Duncan McMeekin

BOWMAN GILFILLAN INC.

CLIFFE DEKKER HOFMEYR INC.

Norton Rose Fulbright South

CIPC (COMPANIES AND INTELLECTUAL

Abraham and Mulligan Financial

Burton Meyer

Gabriel Meyer

Katlego Mmuoe

Sizwe Msimang

Consultants

Graeme Palmer

GARLICKE & BOUSFIELD INC.

Glory Moumakwe

PROPERTY COMMISSION)

BOWMAN GILFILLAN INC.

Abraham Mulligan

AFRICA

CIPC (COMPANIES AND INTELLECTUAL

Joey Mathekga CIPC (Companies and Intellectual

Paul Lategan

Christopher Holfeld

CLIFFE DEKKER HOFMEYR INC.

CIPC (COMPANIES AND INTELLECTUAL

CITY OF LOHANNESBURG

Rawlins Wales & Partners

BIDVEST PANALPINA LOGISTICS

Associates Architects

Tim Gordon-Grant

BOWMAN GILFILLAN INC.

BOWMAN GILFILLAN INC.

GROSSKOPFF LOMBART HUYBERECHTS &

DN FREIGHT

WEBBER WENTZEL

Veronica De Freitas

FNS

FNS

ENS

Brendon Christian

Activate Architecture (Pty) Ltd.

Melita Trop Law Firm Miro Senica and Attorneys, d.o.o

CUSTOMS ADMINISTRATION OF THE

LAW OFFICE JADEK & PENSA D.N.O.

SOLOMON ISLANDS

Michael Ipo Whitlam K Togamae Lawyers

SOLOMON ISLANDS CUSTOMS

Pacific Architects Ltd.

Anthony Frazier

Nathan Kama

John Katahanas

John Keniapisia

Nancy Kwalea

Dennis McGuire

Norman Nicholls

Livingston Saepio

Martin B. Sam

AUTHORITY

ACCOUNTANTS

Gerald Stenzel

John Sullivan

Pamela Wilde

SOUTH AFRICA

Nicolaos Akritidis

PARADIGM ARCHITECTS

Claire Barclay CLIFFE DEKKER HOFMEYR INC.

Consultants

Ross Alcock

Lauren Barnett

WERKSMANS INC.

Kobus Blignaut

Kerri Brockway

WEBBER WENTZEL

ATTORNEY

ENS

SOL - LAW

AFFAIRS

TRADCO SHIPPING

Honiara City Council

COMMERCE

SOL - LAW

AUTHORITY

Haelo Pelu

AFFAIRS

Melanie Khalegedi

Whitlam K Togamae Lawyers

SOLOMON ISLANDS CHAMBER OF

SOLOMON ISLANDS ELECTRICITY

MINISTRY OF JUSTICE AND LEGAL

SOLOMON ISLANDS ELECTRICITY

Gregory Joseph Sojnocki

Morris & Sojnocki Chartered

Whitlam K. Togamae Whitlam K Togamae Lawyers

MINISTRY FOR JUSTICE AND LEGAL

Q & N West Export Trading House

Gerome Mogamat Abrahams

Abraham and Mulligan Financial

Sol - Law

I AWYER

Katja Wostner BDO Svetovanje d.o.o. Nina Žefran

DELOITTE LLP

- O P

Don Boykin

Alojz Zupančič

REPUBLIC OF SLOVENIA

Tina Žvanut Mioč

Álvaro Rifá

Uría Menéndez

CLIFFORD CHANCE

Ius Laboris

MUNDI

Javier Romeu

LIGHTSOURCE

IRERDROLA SA

IUS LABORIS

laime Salvador

Jaime Ruiz Rocamora

CUATRECASAS, GONÇALVES PEREIRA

Guillermo Rodrigo García

Noemi Rodriguez Alonso

Eduardo Rodríguez-Rovira

TIBA INTERNACIONAL S.A.

Javier Ruz Cerezo

Álvaro Rvan Murua

Iñigo Sagardoy de Simón

SAGARDOY ABOGADOS, MEMBER OF

Russell Bedford España Auditores

Gómez-Acebo & Ромво Аводадоѕ

GÓMEZ-ACEBO & POMBO ABOGADOS

Francisco Téllez de Gregorio

GARRIGUES AROGADOS Y ASESORES

GARRIGUES ABOGADOS Y ASESORES

Metropolitana de Aduanas y

Roberto Tojo Thomas de

TRANSPORTES & ICONTAINERS.COM

VMP - VELOSO, MENDES, PATO

GARRIGUES ABOGADOS Y ASESORES

E Associados, Sociedade de

Ivan Tintore Subirana

Y CONSULTORES, S.L. - MEMBER OF

RUSSELL BEDFORD INTERNATIONAL

Eduardo Santamaría Moral

J&A GARRIGUES, S.L.P.

Ramón Santillán

BANCO DE ESPAÑA

Pablo Santos

Cristina Soler

Uría Menéndez

Tributarios

TRIBLITARIOS

Adrián Thery

Carranza CLIFFORD CHANCE

Alejandro Valls

Ricardo Veloso

Advogados RI

Juan Verdugo

Fernando Vives Ruiz

I&A GARRIGUES, S.L.P.

Melissa Abevasinghe

TIRUCHELVAM ASSOCIATES

Tiruchelvam Associates

CEYLON ELECTRICITY BOARD

Asanka Abeysekera

Sanath Dasanayake

Savantha De Saram

Chamindi Ekanayake

NITHYA PARTNERS

F.J. & G. DE SARAM, MEMBER OF

D.L. & F. DF SARAM

Chamari de Silva

LEX MUNDI

Gerard David

SJMS Associates

TRIBUTARIOS

SRI LANKA

BAKER & MCKENZIE

Victoriano Travieso STEPINLAW S.L.P.

Raimon Tagliavini

SAGARDOY ABOGADOS, MEMBER OF

URÍA & MENÉNDEZ, MEMBER OF LEX

Joshua Parbhu White & Case LLP

Janine Pt

Kwanele Radebe The Standard Bank of South Africa Limited

Vivek Ramsaroop Bowman Gilfillan Inc.

Hansuya Reddy Norton Rose Fulbright South Africa

Jenny Retief BIDVEST PANALPINA LOGISTICS

Lucinde Rhoodie Cliffe Dekker Hofmeyr Inc.

Lauren Richards Bowman Gilfillan Inc.

Mark Ross PwC South Africa

Andres Sepp Office of the Chief Registrar of Deeds

Richard Shein Bowman Gilfillan Inc.

Alex Short Russell Bedford International

David Short Fairbridges Attorneys

Themba Sikhosana Cliffe Deккеr Hofmeyr Inc.

Archana Sinha RCS Pvt. Ltd. Business Advisors Group

Arvind Sinha RCS Pvt. Ltd. Business Advisors GROUP

Rajat Ratan Sinha RCS Pvt. Ltd. Business Advisors Group

Jane Strydom TransUnion

Anton Theron Tonkin Clacey

Bright Tibane Bowman Gilfillan Inc.

Lerato Tshabalala CLIFFE DEKKER HOFMEYR INC.

Dawid Van der Berg BDO Spencer Steward Southern African Co-Ordination (Pty) Limited

Naomi Van der Merwe BDO Spencer Steward Southern African Co-Ordination (Pty) Limited

Colin Van Rooyen TransUnion

Anastasia Vatalidis Werksmans Inc.

Pete Williams FEDEx

Merwyn Wolder Redlow Solar Power

Andrew Wood Grosskopff Lombart Huyberechts & Associates Architects

SOUTH SUDAN

The Judiciary of South Sudan Santino Tito Tipo Adibo Nile Pharmacy Marya Ajith Ministry of Justice

Abrahim Akoi Ministry of Finance Gabriel Aliga Equity Bank South Sudan Ltd. Monyluak Alor Kuol Liberty Advocates LLP Ian Alsworth-Elvey

Southern Sudan Beverages Limited (SSBL) Gabriel Isaac Awow

Ministry of Justice Premal Bataviya

Infotech Group Gabriel Muorwel Buoc Central Bank of South Sudan

Hoth Giw Chan Southern Sudan Beverages Limited (SSBI)

Francis Yousif Christopher Central Bank of South Sudan Canon Undo Elisa Mukasi Ministry of Commerce, Industry & Investment

Michael Fend South Sudan Electricity Company Peter Gatkouth Kor

Peter Gatkouth Kor Ministry of Justice

Kersten Jauer Ministry of Finance Godfrey Khayo

SPEDAG INTERFREIGHT Alexander Kitain

Deloitte Economic Governance Project in South Sudan (EGPSS)

Biju Kumar MS Bolloré Africa Logistics Kur Paul Kuol

CENTRAL BANK OF SOUTH SUDAN Josepho Lokuku

Jophco Engineering and Construction

Robert Lwoki South Sudan Land Commission

Hakim-D Mabior Nyueny Ministry of Justice

Petro Maduk Deng Qatar National Bank South Sudan

Nicholas Malesi UAP Insurance Sudan Limited

Richard Marisin

UAP Insurance Sudan Limited Ramadhan A.M. Mogga Ramadhan & Law Associates

Mulla Mulla Advocates

Peter Atem Ngor Rhino Star

Hannington O. Ouko Equity Bank South Sudan Ltd. Daniel Kech Puoch

Central Bank of South Sudan

Lomoro Robert Bullen Lomoro & Co. Advocates

Alfred Sokiri Lokujo South Sudan Investment Authority

Eugene Torero Ignai Trade Mark East Africa Garr

Paul Ukuni South Sudan Business Forum Samuel T. Youziel

Ministry of Electricity and Dams

SPAIN

Allen & Overy Raposo Bernardo & Associados Basilio Aguirre Registro de la Propiedad de España

Orson Alcocer DLA Piper Spain S.L. Angel Alonso Hernández Uría & Menéndez, member of Lex Mundi

Joana Andrade Correia Raposo Bernardo & Associados Ana Armijo

Ashurst LLP Antonio Bautista Cleanergetic SEERS Solutions,

S.L.U. Denise Bejarano

Pérez - Llorca Andrés Berral Clifford Chance

Vicente Bootello Garrigues Abogados y Asesores Tributarios

Agustín Bou Jausas

> Héctor Bouzo Cortejosa Solcaisur S.L.

Laura Camarero

Baker & McKenzie Jesús Camy Registro de la Propiedad Granada

Ignacio Castrillón Jorge IBERDROLA S.A.

Lorenzo Clemente Naranjo Garrigues Abogados y Asesores Tributarios

Jaume Cornudella i Marquès PwC Spain

Juan Jose Corral Moreno Cuatrecasas, Gonçalves Pereira

Miguel Cruz Amorós PwC Spain

Pelayo de Salvador Garrigues Abogados y Asesores Tributarios

Almudena del Río Galán Colegio de Registradores de la Propiedad y Mercantiles de España

Agustín Del Río Galeote Góмеz-Асево & Ромво Аводадоs

Iván Delgado González Pérez - Llorca

Rossanna D'Onza Baker & McKenzie

Iván Escribano Garrigues Abogados y Asesores Tributarios

Antonio Fernández Garrigues Abogados y Asesores Tributarios

Luis Fernandez Del Pozo Colegio de Registradores de la Propiedad y Mercantiles de España

Sofia Ferreira Enriquez Raposo Bernardo & Associados

Jorge Garcia Carrique DLA PIPER SPAIN S.L.

Ignacio García Errandonea Garrigues Abogados y Asesores Tributarios

Monica Garcia Prieto Arquitecta Monica Garcia Prieto

Borja García-Alamán Garrigues Abogados y Asesores Tributarios

Pedro Garrido Chamorro Notaría Perales-Farrés

Luis Giménez Godosar Giménez Torres & Yúfera Abogados

Juan Ignacio Gomeza Villa Notario de Bilbao Carlos Gonzalez Gutierrez-Barquin Asociación Española de la Industria Eléctrica

Esther González Pérez Uría & Menéndez, member of Lex Mundi

Wenceslao Gracia Zubiri Gracia Carabantes Abogados

Vicente Guilarte Gutiérrez Colegio de Registradores de la Propiedad y Mercantiles de España

Jorge Hernandez Equifax Iberica

TRIBLITARIOS

Jaime Llopis

Tributarios

Marina Lorente

Alberto Lorenzo

BANCO DE ESPAÑA

Joaquin Macias

Alberto Manzanares

Ignacio Martín Martín

CAZORLA ABOGADOS, SLP

José Manuel Mateo

Jorge Martín-Fernández

Garrigues Abogados y Asesores

Guillermo Garcia Mavoral

Valentin Merino Lopez

Alberto Monreal Lasheras

Nicolás Nogueroles Peiró

Colegio de Registradores de la

Álvaro Felipe Ochoa Pinzón

GARRIGUES ABOGADOS Y ASESORES

PROPIEDAD Y MERCANTILES DE ESPAÑA

CLEANERGETIC SEERS SOLUTIONS,

VALENTIN MERINO ARQUITECTOS, SL.

ASHURST LLP

ASHURST LLP

Fernández

TRIBUTARIOS

S.L.U.

PWC SPAIN

PWC SPAIN

TRIBUTARIOS

Juan Oñate

Carlos Pardo Sanz

J&A GARRIGUES, S.L.P.

GIMÉNEZ TORRES & YÚFERA

Daniel Parejo Ballesteros

GIMÉNEZ TORRES & YÚFERA

Maria Jose Perez Martin

Nelson Raposo Bernardo

Colegio de Registradores de la

PROPIEDAD Y MERCANTILES DE ESPAÑA

GÓMEZ**-A**CEBO & POMBO ABOGADOS

RAPOSO BERNARDO & ASSOCIADOS

I INKLATERS

Abogados

Óscar Parra

Carolina Posse

Maria Redondo

Baker & McKenzie

ABOGADOS

Eva Mur Mestre

CLIFFORD CHANCE

Daniel Marín

Carlos Hernández Metropolitana de Aduanas y Transportes & Icontainers.com

GARRIGUES ABOGADOS Y ASESORES

CUATRECASAS, GONÇALVES PEREIRA

GARRIGUES ABOGADOS Y ASESORES

Diego Luis Luque Hurtado Cazorla Abogados, SLP

Gómez-Acebo & Pombo Abogados

Alejandro Huertas León

Manjula Ellepola F.J. & G. De Saram, member of Lex Mundi

Amila Fernando Julius & Creasy Anjali Fernando F.J. & G. De Saram, member of

Lex Mundi Bimal Fernando

BIMAL & PARTNERS

Lasantha Garusinghe TIRUCHELVAM ASSOCIATES

Jivan Goonetilleke D.L. & F. DE SARAM

Naomal Goonewardena Nithya Partners

P. Mervyn Gunasekera LAN Management Development Service

Lalanga Gunawardane SJMS Associates

Thilanka Namalie Haputhanthrie Julius & Creasy

Mahinda Haradasa Varners Lanka Office

Dharshika Herath Gunaratne Sudath Perera Associates

Sonali Jayasuriya D.L. & F. De Saram

Shamalie Jayatunge Tiruchelvam Associates

Sanjaya Jayawardene Progressive Design Associates

Mahes Jeyadevan PwC Sri Lanka

Niral Kadawatharatchie Freight Links International (Pte) Ltd.

Yudhishtran Kanagasabai PwC Sri Lanka

Charana Kanankegamage F.J. & G. De Saram, MEMBER OF Lex MUNDI

Neelakandan Kandiah Murugesu & Neelakandan

Uma Kitulgoda F.J. & G. De Saram, member of Lex Mundi

Janaka Lakmal Credit Information Bureau Ltd. Ishara Madarasinghe F.J. & G. De Saram, member of

Lex Mundi Ramani Muttettuwegama

Tiruchelvam Associates

Laila Nasry Tiruchelvam Associates

Michael Paiva Tiruchelvam Associates

Nirosha Peiris Tiruchelvam Associates

Mahinda Perera Varners Lanka Office

Tharika Pussewela SJMS Associates

Lilangi Randeni F.J. & G. De Saram, member of Lex Mundi

Sanjeewanie Rathnayake Credit Information Bureau Ltd.

Hiranthi Ratnayake PwC Sri Lanka

Paul Ratnayeke Paul Ratnayeke Associates

Rozani Rodrigo Sudath Perera Associates Janath Silva SA Engineers Shane Silva Julius & Creasy Kumar Subramaniam

SJMS Associates A.H. Sumathipala

Murugesu & Neelakandan J.M. Swaminathan

Julius & Creasy Thilini Thilakaratne Tiruchei vam Associates

Bandula S. Tilakasena Ceylon Electricity Board

Shehara Varia F.J. & G. De Saram, member of Lex Mundi Charmalie Weerasekera

John Wilson John Wilson Partners

ST. KITTS AND NEVIS

ST. KITTS ELECTRICITY DEPARTMENT Michella Adrien The Law Offices of Michella Adrien

Nicholas Brisbane Brisbane O'Garro Alvaranga

Idris Fidela Clarke Financial Services Regulatory Commission

Neil Coates PwC Antigua

Nadrine Daniel Customs and Excise Department Tamara Daniel

Henderson Legal Chambers Jan Dash

Liburd and Dash Rodney Harris

Customs and Excise Department Marsha T. Henderson

Henderson Legal Chambers Dahlia Joseph Daniel Brantley & Associates

Damian E. S. Kelsick Keisick, Wilkin and Ferdinand

Adeola Moore

Inland Revenue Authority Mahailia Pencheon

PwC Antigua Sandrine Powell-Huggins Henderson Legal Chambers

Nervin Rawlins Inland Revenue Authority

Larkland M. Richards Larkland M. Richards & Associates

Reginald Richards R & R Electrical Engineering Air Conditioning & Refrigeration Services Ltd.

Corey Rodney Customs and Excise Department

Tony Scatliffe II R & T Design-Build Consultants Group Ltd

Heidi Lynn Sutton Law Offices of T.A.C.T. LIBURD & H.D. SUTTON

Warren Thompson Construction Management and Consulting Agency Inc. (CMCAI)

Larry Vaughn Customs and Excise Department Leonora Walwyn *WalwynLaw*

ST. LUCIA

Charles Mangal and Paul

Michelle Anthony-Desir Du Boulay, Anthony & Co. Clive Antoine Ministry of Sustainable Development, Energy, Science and

TECHNOLOGY Thaddeus M. Antoine FRANCIS & ANTOINE

Gerard Bergasse Tropical Shipping

Desma F. Charles Registry of Companies and Intellectual Property

Shannon Chitolie Gordon & Gordon Co.

Sean Compton MELON DESIGN: ARCHITECTURE

Swithin Donelly Ministry of Economic Affairs, Economic Planning & National

DEVELOPMENT Raquel Du Boulay-Chastanet Du Boulay, Anthony & Co.

Kurt Elibox BLUEPRINT CONSTRUCTION LTD.

Peter I. Foster

Peter I. Foster & Associates Peterson D. Francis

PETERSON D. FRANCIS WORLDWIDE SHIPPING & CUSTOMS SERVICES LTD. Garth George St. Lucia Electricity Services Ltd.

Michael B.G. Gordon Gordon & Gordon Co.

Claire Greene-Malaykhan Peter I. Foster & Associates

Claude Guillaume Interisland Architects and Planners

Anderson Lake Bank of Saint Lucia Limited

Louisa Lewis-Ward PwC Barbados

Clare Mallaychan Peter I. Foster & Associates Stephen Mcnamara

McNAMARA & Co.

Candace Polius Nicholas John & Co.

Catherine Sealys Procurement Services International Michael Sewordor

Ministry of Communications, Works, Transport and Public Utilities

Renee St. Rose Peter I. Foster & Associates

Shellone Surage Peter I. Foster & Associates

Diana Thomas Peter I. Foster & Associates

Leandra Gabrielle Verneuil Chambers of Jennifer Remy & Associates

Andie A. Wilkie Gordon & Gordon Co. Brenda M. Williams

BDO ST. LUCIA

ST. VINCENT AND THE GRENADINES

ST. VINCENT ELECTRICITY SERVICES LTD. Mrs. Kay R.A. Bacchus-Browne Kay Bacchus-Browne Chambers SURINAME

AURORA ARCHITECTS

HANDELS-, KREDIET- EN INDUSTRIE

Kathleen Juanita Brandon

COMPETITIVENESS UNIT SURINAME

PARAMARIBO CUSTOM BROKER &

DCA ACCOUNTANTS & CONSULTANTS

Advocatenkantoor Kraag

Sieglien Burleson

G. Clide Cambridge

Dennis Chandansingh

Anneke Chin A Lin

Helen Doelwiit

Association

SURIPRINT

Dirk Heave

JADNANANSINGH NOTARY

Anoeschka Debipersad

A.E. DEBIPERSAD & ASSOCIATES

SURINAME TRADE & INDUSTRY

N.V. ENERGIEBEDRIJVEN SURINAME

MINISTRY OF TRADE AND INDUSTRY

Rudrepersad Khoen Khoen

Henk Naarendorp Chamber of Commerce & Industry

Chamber of Commerce & Industry

BDO Abrahams Raijmann &

BDO Abrahams Raijmann &

Frank E. M. Raijmann

N.V. GLOBAL EXPEDITION

Albert D. Soedamah

Radjen A. Soerdjbalie

Silvano Tjong-Ahin

Milton van Brussel

Cindy Uden

PARTNERS

PARTNERS

ASSOCIATION

Andy Wong

OF SURINAME

Anthony Wong

SWAZILAND

TRANSUNION ITC

NOTARIAAT R.A. SOERDJBALIE

MANAGEMENT INSTITUTE GLIS

LAWYER & SWORN TRANSLATOR

BDO Abrahams Raijmann &

BDO Abrahams Raijmann &

Jennifer van Dijk-Silos

LAW FIRM VAN DIJK-SILOS

Dayenne Wielingen-Verwey

N.V. ENERGIEBEDRIJVEN SURINAME

General Contractors Association

Office of the Registrar Swaziland

SWAZILAND ELECTRICITY COMPANY

SURINAME TRADE & INDUSTRY

VERENIGING SURINAAMS BEDRIJFSLEVEN,

Carol-Ann Tjon-Pian-Gi

LAWEIRM SOFDAMAH & ASSOCIATES

Marcel K. Eyndhoven

Kenneth Foe A Man

Susilkumar Gyandath

ACHARYA ADVOCATEN

BM Oemraw

N.V. GLOBAL EXPEDITION

Joanne Pancham

Marcel Persad

PARTNERS

PARTNERS

Adiel Sakoer

VERENIGING SURINAAMS BEDRUESLEVEN.

PACKER

BANK (HAKRINBANK) N.V.

Aurin Bennett Aurin Bennett Architects

Allan P. Burke Perry's Customs and Shipping Agency, Ltd.

Stanley DeFreitas Defreitas & Associates Bernadine Dublin

LABOUR DEPARTMENT

Tamara Gibson-Marks

ELIZABETH LAW CHAMBERS

ERROL E. LAYNE CHAMBERS

Moulton Mayers Architects

Commerce & Intellectual Property

Commerce & Intellectual Property

HIGH COURT REGISTRAR

Stanley John

Errol E. Layne

Moulton Mayers

Richard Peterkin

PWC ST. LUCIA

Beth-ann Roth

Martin Sheel

OFFICE (CIPO)

PWC ST. LUCIA

OFFICE (CIPO)

Omer Abdel Ati

Wael Abdin

Abdalla Abuzeid

OMER ABDEL ATI SOLICITORS

Ali Abdelrahman Khalil

Shami, Khalil & Siddig Advocates

SUDANESE COMMERCIAL LAW OFFICE

Abdalla A. Abuzeid & Associates

Mohamed Ibrahim Adam

Al Fadel Ahmed Al Mahdi

Mahmoud Elsheikh Omer &

AMERICAN SUDANESE CONSULTING INC.

Dr. Adam & Associates

AL MAHDI LAW OFFICI

Heba EL Sayed Abdu

Associates Advocates

Ahmed M. Elhillali

Mohamed Ibrahim

Ahmed Mahdi

Tarig Monim

Nafisa Omer

Rayan Omer

Amel M. Sharif

Marwa Taha

Co. Ltd.

Tarig Mubarak

Somarain Oriental Co

Associates Advocates

Amin Mekki Medani

MAHMOUD ELSHEIKH OMER &

EL KARIB & MEDANI ADVOCATES

EL KARIB & MEDANI ADVOCATES

OMER ABDEL ATI SOLICITORS

OMER ABDEL ATI SOLICITORS

Mohamed Alaa Eldin Osman

Darka for Trading & Services

MAHMOUD ELSHEIKH OMER &

Shami, Khalil & Siddig Advocates

Associates Advocates

SUDAN

Andrea Young-Lewis

Anya Trim

ESG GLOBAL IMPACT

Victor Chang LCS & PARTNERS

Christine Chen

Lex Mundi

Hui-ling Chen

WINKLER PARTNERS

Nicholas V. Chen

PAMIR LAW GROUP

Patrick Chen

Yo-Yi Chen

Lexcel Partners

FORMOSA TRANSNATIONAL

Formosa Transnational

VIA JUSTICE LAW OFFICES

Fei & Cheng Associates

Tsar & Tsai Law Firm, member of

Chun-Yih Cheng

Yu-Chung Chiu

Dennis Chou

Peter Dernbach

WINKIER PARTNERS

Philip T. C. Fei

Mark Harty

ICS & PARTNERS

Sophia Hsieh

Barbara Hsu

SDV LOGISTICS

Robert Hsu

Tony Hsu

JONES DAY

SDV LOGISTICS

PAMIR LAW GROUP

Jack J.T. Huang

Margaret Huang

ICS & PARTNERS

Nicole Huang

LCS & PARTNERS

Charles Hwang

Charlotte J. Lin

ICS & PARTNERS

WINKIER PARTNERS

Gladys Kao

Howard Kuo

Chih-Shan Lee

WINKIER PARTNERS

Michael D. Lee

PAMIR LAW GROUP

TAIPEI CITY GOVERNMENT

REXMED INDUSTRIES CO., LTD.

Lilian Lin FINANCIAL SUPERVISORY COMMISSION,

Deep & Far, Attorneys-at-Law

Yu Lee

Justin Liang

Frank Lin

Lisa Lin

Rich Lin

Stacy Lo

Asia Law

BAKER & MCKENZIE

BANKING BURFAU

Ming-Yen Lin

LCS & PARTNERS

Kang-Shen Liu

Lexcel Partners

LEXCEL PARTNERS

Christopher Neumeyer

YANGMING PARTNERS

PwC Taiwan

YANGMING PARTNERS

Lex Mundi

MINISTRY OF INTERIOR

WINKLER PARTNERS

Edgar Y. Chen Tsar & Tsai Law Firm, member of

Musa Dlamini M.L. Dlamini Attorneys

Veli Dlamini INTERFREIGHT PTY. LTD.

Ncamsile Hlanze DHI

Phumlile Tina Khoza SWAZILAND BUILDING SOCIETY Mbuso Kingsley

LANG MITCHELL ASSOCIATES Andrew Linsey

PWC SWAZILAND

Dommy Lukhele DHI

Mangaliso Magagula MAGAGULA & HLOPHE

Nhlanhla Maphanga LANG MITCHELL ASSOCIATES

Sabelo Masuku Maphanga Howe Masuku NSIRANDE

Bongani Mtshali FEDERATION OF SWAZILAND EMPLOYERS AND CHAMBER OF COMMERCE

George Mzungu M&E Consulting Engineers

Jerome Ndzimandze FJ Building Construction

Kobla Quashie Kobla Quashie and Associates John Resting

BICON CONSULTING ENGINEERS José Rodrigues

Rodrigues & Associates

Bongani Simelane MUNICIPAL COUNCIL OF MBABANE

Manene Thwala THWALA ATTORNEYS Bradford Mark Walker

BRAD WALKER ARCHITECTS

SWEDEN

Magnus Andersson Gärde Wesslau Advokatbyrå

Mats Berter MAQS LAW FIRM

Stefan Bessman BAKER & MCKENZIE

Karl Biörlin Advokatfirman Lindahi

Teodor Brissman PWC SWEDEN

Alexander Broch Öresunds Redovisning AB

Yves Chantereau Swedish Federation of Consulting ENGINEERS AND ARCHITECTS

Ake Dahlqvist

Jenny Dangré Advokatfirman Vinge KB, member OF LEX MUNDI

Sebastian Fichtel Advokatfirman Vinge KB, member OF LEX MUNDI

Ylva Forsberg ROSCHIER SWEDEN

Magnus Graner Advokatfirman Lindahl

Peder Hammarskiöld HAMMARSKIÖLD & C.O.

Lars Hartzell Elmzell Advokatbyrå AB, member OF IUS LABORIS

Emil Hedberg ROSCHIER Sweden Erik Hygrell WISTRAND ADVOKATBYRÅ

Magnus Johnsson PWC SWEDEN

Niklas Körling Wistrand Advokatbyrå

Caroline Lagergréen Elmzell Advokatbyrå AB, member OF IUS LABORIS

Jasmine Lawson PwC Sweden

Ari Leinnonen SCHEIWILLER SVENSSON

ARKITEKTKONTOR AB Rikard Lindahl Advokatfirman Vinge KB, member of Lex Mundi

Johan Lindberg Advokatfirman Lindahl

Inger Lindhe LANTMÄTERIET

Jens Malmqvist Advokatfirman Lindahl Christoffer Monell MANNHEIMER SWARTLING

Advokatbyrå Johan Nylander CMA SCANDINAVIA AB

Michael Nyman Advokatfirman Lindahl

Eric Ödling Advokatfirman Vinge KB, member OF LEX MUNDI Karl-Arne Olsson

Gärde Wesslau Advokatbyrå Kiell Olsson

Advokateirman Lindahi Ola Lo Olsson Elmzell Advokatbyrå AB, member

OF JUS LABORIS Mattias Ömulf Hökerberg & Söderqvist

Advokatbyrå KB Jesper Schönbeck Advokatfirman Vinge KB, member OF LEX MUNDI

Sara Siöholm FOYEN ADVOKATEIRMA AB

Gustav Ståhl BAKER & MCKENZIE Bo Thomaeus

GÄRDE WESSLALLADVOKATBYRÅ Astrid Trolle Adams

MILLER ROSENFALCK LLP Fredrik Wahlberg Hammarskiöld & Co.

Albert Wållgren Advokatfirman Vinge KB, member OF LEX MUNDI

SWITZERLAND

ERNST & YOUNG

HANDELSREGISTERAMT DES KANTONS Beat M. Barthold FRORIEP RENGGLI Marc Bernheim

Staiger, Schwald & Partner Ltd. Sébastien Bettschart ABELS Avocats

Myriam Büchi-Bänteli PwC Switzerland

Lucas Bühlmann PwC Switzerland Martin Burkhardt

LENZ & STAEHELIN

Massimo Calderan Altenburger Ltd. Legal and Tax Meinrad Vetter

Flurin von Planta

Planta & Planta

Patrick Weber

Stefan Zangger

Wadih Abou Nasr

Boulos Al Ashhab

Mouazza Al Ashhab

Rawaa Al Midani

Bisher Al-Houssami

DAMASCUS UNIVERSITY

Syrian Strategic Think Tank

Diaa Dannan Talal Abu Ghazaleh Legal (TAG-

Mohammad Khaled Darwicheh

Talal Abu Ghazaleh Legal (TAG-

MEETHAK - LAWYERS & CONSULTANTS

Arab International University

Jamil Ammar

RESEARCH CENTER

Ghada Armali

Karen Baroud

PWC LEBANON

DENTONS

LEGAL)

LEGAL)

Nada ElSayed

PWC LEBANON

Anas Ghazi

Hudda Hasree

Yazan Hosari

Amgad Husein

PWC LEBANON

Azzam Kaddour

Mazen N. Khaddour

DENTONS

CENTER

Randa Moftah

Gabriel Oussi

Oussi Law Firm

Housam Safadi

Sarkis & Associates

TAIWAN, CHINA

GIBSIN ELECTRICAL CONSULTANCY

CHEN, SHYUU & PUN

Mark Brown

WINKLER PARTNERS

Safadi Bureau

Fadi Sarkis

CENTRAL BANK OF SYRIA

CENTRAL BANK OF SYRIA

Mohammad Joumaa

INTERNATIONAL LEGAL BUREAU

INTERNATIONAL LEGAL BUREAU

Loubna Khoury Auditing Consulting Accounting

SARKIS & ASSOCIATES

John Balouziyeh

PWC LEBANON

Alina Achy

CENTER

CENTER

Forwarder

H. Altass

PWC LEBANON

EKZ Elektrizitätswerke des Kantons Zürich

BELSPED GLOBAL LOGISTICS

SYRIAN ARAB REPUBLIC

AUDITING CONSULTING ACCOUNTING

AUDITING CONSULTING ACCOUNTING

MINISTRY OF ECONOMY & TRADE

AL-ISRAA INTERNATIONAL FREIGHT

Economiesuisse

Andrea Cesare Canonica Swiss Customs

Sonia de la Fuente ABELS AVOCATS

Stefan Eberhard

ABELS AVOCATS Suzanne Eckert

Wenger Plattner Brigitte Ernst

COMMERCIAL REGISTER OF THE CANTON Zurich

Jana Essebier VISCHER AG

Benjamin Fehr PwC Switzerland

> Amiel Feldman BAKER & MCKENZIE

Robert Furter

Pestalozzi, member of Lex Mundi Gaudenz Geiger

Staiger, Schwald & Partner Ltd. Riccardo Geiser

Altenburger Ltd. Legal and Tax Debora Ghilardotti

MOLINO ADAMI GALANTE

Michael Gwelessiani Commercial Register of the Canton **ZURICH**

Nicolas Herzog Niedermann Rechtsanwälte

Patrick Hünerwadel LENZ & STAEHELIN

David Jenny Vischer AG

Mattias Johnson FRORIEP RENGGLI

Cyril Kaiser LENZ & STAEHELIN

Ludmila Koroleva Audiconsult SA - member of RUSSELL BEDFORD INTERNATIONAL

Michael Kramer Pestalozzi, member of Lex Mundi

Deborah Maravic LENZ & STAFHELIN

Armin Marti PwC Switzerland

Barbara Meyer VISCHER AG

Andrea Molino MOLINO ADAMI GALANTE

Andreas Müller ANDREAS MÜLLER ARCHITEKTEN

Roland Niklaus NCMB Notaires associés

Gema Olivar Pascual

PwC Switzerland Daniela Reinhardt PwC Switzerland

Guy-Philippe Rubeli Pestalozzi, member of Lex Mundi Marc Schenk

MIGROS-GENOSSENSCHAFTS-BUND

SWISSTOPO, DIRECTORATE FOR

ORRICK, HERRINGTON & SUTCLIFFE LLP

PwC Switzerland Daniel Schmitz

PwC Switzerland Roland Stadler

Andreas Staubli

PwC Switzerland

Daniel Steudler

CADASTRAL SURVEYING

Thomas Strassner

Joseph Ni Good Earth CPA

Mark Ohlson Yangming Partners

Patrick Pai-ChiangChu Lee AND LI

Bee Leay Teo Baker & McKenzie Sean Tung

LCS & PARTNERS Chao-Yu Wang

Yangming Partners Fran Wang

YANGMING PARTNERS

Yi-Fan Wang Yangming Partners

Richard Watanabe PwC Taiwan

Ja Lin Wu Council for Economic Planning & Development Pei-Yu Wu Baker & McKenzie Alex Yeh ICS & Partners

TAJIKISTAN

Barki Tojik BDO Tajikistan

CIBT - Credit Information Bureau

in Tajikistan

Timur Abdulaev Legal Consulting Group

Bakhtiyor Abdulhamidov Akhmedov, Azizov & Abdulhamidov Attorneys

Bakhtiyor Abdulloev ABM Trans Service LLC

Zarrina Adham Humo and Partners

Zulfiya Akchurina GRATA Law Firm

Shavkat Akhmedov Akhmedov, Azizov & Abdulhamidov Attorneys

Khujanazar Aslamshoev Colibri Law Firm

Amirbek Azizov Ministry of Labor & Social Protection

Denis Bagrov Colibri Law Firm

Jienshoh Bukhoriev USAID BEI Business Environment Improvement Project (by Pragma Corporation)

Firuz Bulbulov The Collegium of Auditors of Tajikistan

Ashraf Sharifovich Ikromov Samad soz LLC

Amirhonov Ilhom ABM Trans Service LLC

Elena Kaeva PwC Kazakhstan

Assel Khamzina PwC Kazakhstan

Rahmon Muratov KN Івгаком FZCo.

Rustam Nazrisho Nazrisho & Mirzoev Law Firm, LLC

Firdavs S. Mirzoev Nazrisho & Mirzoev Law Firm, LLC

Emin Sanginov Ministry of Labor & Social Protection Tatyana Savinykh PwC Kazakhstan

Marina Shamilova Legal Consulting Group

Sherzod Sodatkadamov Nazrisho & Mirzoev Law Firm, LLC Maltuba Ujdjabaeva National Association of Business

TANZANIA

Zukra Ally PwC Tanzania Said Athuman Tanzania Revenue Authority

Moses Dancan Gapes

Beatus Idama PKF Accountants & Business Advisor Tanzania

Protase R. G. Ishengoma Ishengoma, Karume, Masha & Magal Advocates

John R. Kahyoza

Kamanga W. Kapinga *Мко*ло & Co Advocates

Wilbert B. Kapinga MKONO & CO ADVOCATES

Antonia Kilama REX Attorneys

Shani Kinswaga PwC Tanzania

Adam Lovett Norton Rose Fulbright

Amalia Lui

FB Attorneys Christine M.S. Shekidele Tanzania Revenue Authority

Victoria Makani VELMA Law Chambers Robert Makaramba

High Court of Tanzania Commercial Division

Hyacintha Benedict Makileo National Construction Council

Siri A. Malai Malai Freight Forwarders Ltd. Ludia Massawe

NMM Attorneys Hellen Masumba

PwC Tanzania Sophia Mgonja

Tanesco Ltd. Nimrod Mkono Mkono & Co Advocates

George Mpeli Kilindu RFX Attorneys

Ayoub Mtafya Nexlaw Advocates

Gerald Nangi FB Attorneys

Maningo Nassoro Prime Minister's Office

Stella Ndikimi East African Law Chambers Burure Ngocho

Ishengoma, Karume, Masha & Magai Advocates

Alex Thomas Nguluma REX Attorneys

Neema Nyiti CRB Africa Legal

Cyril Pesha CRB Africa Legal Abdul Qaubid Abdallah CRB Africa Legal Shamiza Ratansi Adept Chambers

Frederick Ringo Adept Chambers Charles R.B. Rwechungura

CRB AFRICA LEGAL Nabihah Seif Sakchai Limsiripothong Weerawong, Chinnavat &

Tanadee Pantumkomol

Thidarat Patjaisomboon

SECURITIES AND EXCHANGE

Pochianapanichakul

Alexander Polgar

VICKERY & WORACHAI I TO

ANTARES CONSULTING LTD

CHANDLER & THONG-EK

TILLEKE & GIBBINS

Chitchai Punsan

TILLEKE & GIBBINS

Commission

Cynthia M. Pornavalai

Supan Poshyananda

SECURITIES AND EXCHANGE

Chinnavit Putanapibul

Rangsima Rattana

PwC Thailand

SIAM CITY LAW OFFICES LTD.

LEGAL EXECUTION DEPARTMENT

Thavorn Rujivanarom

Arnon Rungthanakarn

Maythawee Sarathai

Tax Consultants Limited

MAYER BROWN JSM

TILLEKE & GIBBINS

Salisa K. Skinner

TILLEKE & GIBBINS

Kowit Somwaiya

Nuttakom Sorakum

ORBIS LEGAL ADVISORY LTD.

Rachamarn Suchitchon

Securities and Exchange

Picharn Sukparangsee

Kesara Summacarava

Luxsiri Supakijjanusorn

SIAM CITY LAW OFFICES LTD

Siripong Supakijjanusorn

PricewaterhouseCoopers Legal & Tax Consultants Limited

Naddaporn Suwanvajukkasikij

MAYER BROWN JSM

LAWPLUS LTD.

Hunt Talmage Chandler & Thong-ek

Supanon Triumnuk

Paisan Tulapornpipat

Pleotian Uttarachai

SIAM CITY I AW OFFICES I TD.

Sutharm Valaisathien

THAILAND LIMITED (ILCT)

VICKERY & WORACHAI LTD.

Pattara Vasinwatanapong

BLUE OCEAN LOGISTICS CO., LTD.

INTERNATIONAL LEGAL COUNSELLORS

TILLEKE & GIBBINS

SIAM CITY LAW OFFICES LTD.

LAWPLUS LTD.

Commission

CHANDLER & THONG-EK

SIAM CITY LAW OFFICES LTD.

Somchai Sathiramongkolkul

PRICEWATERHOUSECOOPERS LEGAL &

Charunun Sathitsuksomboon

Theerapat Sombatsatapornkul

Ratana Poonsombudlert

Thawatchai Pittayasophon

CHANDLER & THONG-EK

APL

Commission

Thunsamorn

NATIONAL CREDIT BUREAU CO. LTD.

PEANGPANOR LTD.

Surapol Opasatien

Harold K. Vickery Jr. Vickery & Worachai Ltd.

Patcharaporn Vinitnuntarat

SIAM CITY LAW OFFICES LTD.

Pimvimol Vipamaneerut

TILLEKE & GIBBINS

Athicha Vuttiviroi

MAYER BROWN JSM

Ahmet Yesilkaya

Somchai Yungkarn

CHANDLER & THONG-EK

BANCO CENTRAL DE TIMOR-LESTE

Henrique Araujo Sobreira

Jose Pedro Camoes

Miguel Carreira Martins

Miranda Correia Amendoeira &

Associação dos Advogados Timor

NATIONAL UNIVERSITY OF TIMOR-LESTE

Miranda Correia Amendoeira &

Renato Guerra de Almeida

UNIDO BUSINESS REGULATORY

MIRANDA CORREIA AMENDOEIRA &

TIMOR-LESTE

(BCTL)

DI A PIPER

Associados

I ESTE

(UNTL)

Associados

Associanos

CONSULTANT

Joana Custoias

Anthony Frazier

Eusebio Guterres

Jackson Lay Palm Spring Estate

Vega Ramadhan

Fernando Torrão Alves

Tim Robert Watson

Agence Epauc Nouvelle

Edzodzi Délato Adonsou

Direction de l'Habitat et du

PATRIMOINE IMMOBILIER

Secteur de l'Electricité

Symphorien Agbessadji

Kokou Gadémon Agbessi

SCP MARTIAL AKAKPO & ASSOCIÉS

Ordre National des Architectes du

Nicolas Kossi Akidietan

Richard Kowovi A. Akpoto-

Direction des Services Technique

Koudzo Mawuéna Agbemaple

Autorité de Réglementation du

CAIXA GERAL DE DEPOSITOS (CGD)

Naomi Leong

PWC INDONESIA

PwC Indonesia

Christian Yo

TOGO

de la Mairie

BCEAO

CABINET LUCREATIE

Franck Akakpo

Martial Akakno

Togo (ONAT)

Kougblenou

STUDIO ALPHA A.I.C.

MAERSK LINE

PwC Indonesia

DELOITTE LLP

TILLEKE & GIBBINS

Auradee Wongsaroj

CHANDLER & THONG-EK

East African Law Chambers Evarist Sekaboyi

FROSTEE ATTORNEYS

Robi Simon Frostee Attorneys

Eve Hawa Sinare REX Attorneys

Aisha Ally Sinda Mkono & Co Advocates

Richard Sisa Gapcs

David Tarimo

PwC Tanzania Reginald Tarimo

Bank of Tanzania Sarah Thomas Massamu

Adept Chambers

Regis Tissier Bolloré Africa Logistics

THAILAND

DLA PIPER Janist Aphornratana PwC THAILAND

Aungsurus Areekul Thai Contractors Association under H.M. The King's Patronage

Chanakarn Boonyasith Siam City Law Offices Ltd.

Chalee Chantanayingyong Securities and Exchange Commission

Stefan Chapman Chandler & Thong-ek

Chinnavat Chinsangaram Weerawong, Chinnavat & Peangpanor Ltd.

Wachakorn Chiramongkolkul PwC Thailand

Sirijitt Choosak Siam City Law Offices Ltd.

Ramin Chuayriang Metropolitan Electricity Authority

Paul Connelly International Legal Counsellors Thailand Limited (ILCT)

Laksamon Dhamminch Antares Consulting Ltd

Alexandre Dupont ORBIS LEGAL ADVISORY LTD.

Frederic Favre Vovan & Associes

Seetha Gopalakrishnan PwC Thailand

Amélie Guardiola Vovan & Associes

Sitra Horshinchai SIAM CITY LAW OFFICES LTD.

Yothin Intaraprasong CHANDLER & THONG-EK Muncharee Ittipalin

APL Pattaraporn Kaiboriboon

TILLEKE & GIBBINS

Siri Lerdsirisopon

VOVAN & ASSOCIES

LawPlus Ltd. Saran Kleesuwan

Mohamed Taieb Mrabet BANQUE CENTRALE DE TUNISIE

Conservation Foncière Tunisia

BANQUE CENTRALE DE TUNISIE

Chafter Raouadi Law Firm

Société Tunisienne de l'Elecricité et

CAF JURIDIQUE ET FISCAL SARL

Atf Nasri Ferchiou & Associés

Imen Nouira

Olfa Othmane

Habiba Raouadi

Hédi Rezgui

DU GAZ (STEG)

Koubaa Rym

Rachid Tmar

Anis Wahabi

Armada Ltd. Sti.

ERNST & YOUNG

Somay Hukuk Bürosu

Exchanges of Turkey

Emre Akarkarasu

3e Danismanlik Ltd. Sti.

PricewaterhouseCoopers

Aydaş Liman Kurman Attorneys-

Besim Berk Akcan

Frol Acun

Özak Tekstil

PWC TURKEY

Basak Akin

Serdar Akinci

Susen Aklan

Doniz Akman

Sezin Akoğlu

PEKIN & PEKIN

Simge Akyüz

Inci Alaloglu

Asli Alper

Moroglu Arseven

Elif Arabacıoğlu

Selin Barlin Aral

Paksoy Law Firm

Melsa Ararat

Firat Arkun

KPMG

Banu Aslan

BEZEN & PARTNERS

ARKLIN LAW OFFICE

MOROGIU ARSEVEN

Ergun Benan Arseven

Ilkav Arslantaslı Bilen

Mehmet Gün & Partners

CORPORATE GOVERNANCE FORUM OF

TURKEY, SABANCI UNIVERSITY

Ekin Altıntaş

PwC Turkey

Devres Law Office

TABOGLU & DEMIRHAN

Zeynep Alemdaroğlu

SARIIBRAHIMOĞLU LAW OFFICE

MINISTRY OF ECONOMY

SERAP ZUVIN LAW OFFICES

BENER LAW OFFICE, MEMBER OF IUS

AT-LAW

LABORIS

Cuneyt Akcal

UNDERSECRETARIAT OF TREASURY

Umut Akabay Ministry of Customs and Trade

Union of Chambers and Commodity

TURKEY

AWT AUDIT & CONSEIL

CRK

Ahmadou Al Aminou Lo BCEAO

Prosper Gato Amegnido GROUPE GATO

Coffi Alexis Aquereburu Aquereburu and Partners Cabinet d'Avocats

Cécile Assogbavi Etude Notariale Assogbavi

Sylvanus Dodzi Awutey CABINET LUCREATIF

Koli-Yidaou Bako Compagnie Energie Electrique du Togo (CEET)

Sockna Diaby PwC Côte d'Ivoire

Koffi Joseph Dogbevi

Simon Dogbo Maersk Line

Amatékoé Kangni SCP Martial Akakpo & Associés

Vitalice Kangni SCP Martial Akakpo & Associés

Komivi Kassegne Compagnie Energie Electrique du Togo (CEET)

Bleounou Komlan Avocat à la Cour

Hokaméto Kpenou Autorité de Réglementation du Secteur de l'Electricité

Sibivi Elina Lawson-Atutu SCP Martial Akakpo & Associés

Emmanuel Mamlan SCP Martial Akakpo & Associés

Adeline Messou PwC Côte d'Ivoire

Yawovi Negbegble Autorité de Réglementation du Secteur de l'Electricité

Comlan Eli-Eli N'soukpoé SCP Martial Akakpo & Associés

Olivier Pedanou Cabinet Lucreatif

Oesimbola Randriamampianina Савілет Јонл W. Frooks & Co. Nourou Sama

Compagnie Energie Electrique du Togo (CEET)

Diagne Souadou BCEAO

Dominique Taty PwC Côte d'Ivoire

Mouhamed Tchassona Traore Etude Me Mouhamed Tchassona Traore

Inès Mazalo Tekpa Cabinet Lucreatif

Antoine Traore BCEAO

Fousséni Traoré PwC Côte d'Ivoire

Père Venance Logistique Commerciale D'Afrique (LCA)

Prince Zacharie Adjé Wilson-Adjete CABINET DE MAÎTRE GALOLO SOEDJEDE

Emmanuel Yehouessi BCEAO

Edem Amétéfé Zotchi SCP Martial Akakpo & Associés TONGA

Inoke Afu Pacific Finance & Investment Ltd. Lord Dalgety

ELECTRICITY COMMISSION Delores Elliott DATA BUREAU (TONGA) | IMITED

Kolotia Fotu Ministry of Labour, Commerce and

Industries

Peni Lavakeiaho Makoni Ministry of Works

James Lutui Crown Law

Salesi Mataele Oceantranz Tonga Ltd.

Sione Tomasi Naite Fakahua Faканиа-Fa'отиsia & Associates Laki M. Niu

Lakı Nıu Offices Alani Schaumkel

DateLine Trans-Am Shipping Ralph Stephenson

Stephenson Associates Hiva Tatila Tonga Development Bank

Fine Tohi Dateline Trans-Am Shipping

Lesina Tonga Lesina Tonga Law Firm Distquaine P. Tu'ihalamaka Ministry of Labour, Commerce and

Industries Kisione Tupou JKCA

Christine Uta'atu UTA'ATU & Associates Fataimoemanu Lafaele Vaihu F.L. Vaihu Law Firm Jone Vuli Westpac Bank of Tonga

TRINIDAD AND TOBAGO

REGULATED INDUSTRIES COMMISSION Christopher Alexander Phoenix Logistics (Trinidad) Ltd.

Elena Araujo Arawo Law

Rene Austin Trinidad & Tobago Electricity Commission

Karen Bridgewater-Taylor Registrar General's Department of Trinidad and Tobago Tiffanny Castillo M. Hamel-Smith & Co., member of

Lex Mundi Donielle K. Charles Fitzwilliam Stone Furness-Smith & Morgan

Stacy Lee Daniell M. Hamel-Smith & Co., member of Lex Mundi

Luis Dini HSMDT Ltd.

Carol Dos Santos Water and Sewage Authority of Trinidad and Tobago

Sheryl Anne Haynes Town and Country Planning Division

Nadia Henriques M. Hamel-Smith & Co., member of Lex Mundi

Melissa Inglefield M. Hamel-Smith & Co., member of Lex Mundi Rachel Maria Jaggernauth LEX Caribbean

Aisha Kujifi Employers' Consultative Association of Trinidad & Tobago Ann-Marie Mahabir M. Hamel-Smith & Co., member of Lex Mindu

David Montgomery D. Montgomery & Co. correspondent of Russell Bedford International

Nicole Moonan Registrar General's Department of Trinidad and Tobago

Dean Nieves TransUnion

Marjorie Nunez LEX Caribbean

Kevin Nurse Johnson, Camacho & Singh Steven M. Paul

J.D. Sellier & Co.

Sonji Pierre Chase Johnson, Camacho & Singh Brandon Primus

LEX Caribbean

Fanta Punch M. Hamel-Smith & Co., member of Lex Mundi

Mark Ramkerrysingh Fitzwilliam Stone Furness-Smith & Morgan

Ramlogan Town and Country Planning Division

Kelvin Ramsook Trinidad & Tobago Electricity Commission

Myrna Robinson-Walters M. Hamel-Smith & Co., member of Lex Mundi

Anne Rocke Registrar General's Department of Trinidad and Tobago

Andre Rudder J.D. Sellier & Co.

Alice Salandy GSAL Designs Ltd.

Gregory Salandy GSAL Designs Ltd.

Nicholas Sinanan Јонлѕол, Самасно & Singh

Jonathan Walker M. Hamel-Smith & Co., member of Lex Mundi

Allyson West

Grantley Wilshire M. Hamel-Smith & Co., member of Lex Mundi

TUNISIA

Samir Abdelly Abdelly & Associes Ilhem Abderrahim Société Tunisienne de l'Élecricité et du Gaz (STEG)

Salma Abida Ministère de la Justice

Mohamed Ammar Société Tunisienne de l'Elecricité et du Gaz (STEG)

Mohamed Moncef Barouni ACR

Adly Bellagha Adly Bellagha & Associates Hend Ben Achour Adly Bellagha & Associates Leila Ben Mbarek

Legalys Saif Allah Ben Mefteh

Abdelly & Associes

Amel Ben Rahal Banque Centrale de Tunisie

Miriam Ben Rejeb CAF Juridique et Fiscal SARL

Abdelfetah Benahji FERCHIOU & ASSOCIÉS

Peter Bismuth Tunisie Electro Technique

Salaheddine Caid Essebsi Caid Essebsi and Partners Law Firm

Salma Chaari Abdelly & Associes

Elyes Chafter CHAFTER RAOUADI LAW FIRM Zine el Abidine Chafter

Chafter Raouadi Law Firm

Abdelmalek Dahmani

Mohamed Lotfi El Ajeri

Mohamed Derbel

Myriam Escheikh

Noureddine Ferchiou

CAF JURIDIQUE ET FISCAL SARL

GIDE LOYRETTE NOUEL, MEMBER OF

GIDE LOYRETTE NOUEL, MEMBER OF

Société Tunisienne de l'Elecricité et

Chafter Raouadi Law Firm

CAF JURIDIQUE ET FISCAL SARL

EL AJERI LAWYERS, PARTENAIRE DE DS

Jomaa Mahmoud CAF Juridique et Fiscal SARL

Mohamed Ali Masmoudi

CAF JURIDIQUE ET FISCAL SARL

CAF JURIDIQUE ET FISCAL SARL

Mabrouk Maalaoui

Ferchiou & Associés

Wafa Essayeh

Slim Gargouri

Samah Ghrab

Imene Hanafi

Anis Jabnoun

Atf Jebali Nasri

Badis ledidi

Sami Kallel

Faycal Karoui

DU GAZ (STEG)

Larbi Khedira

Selim Knani

PwC TUNISIA

Avocats

Dina Magroun

Emna Mazouni

Sarah Mehazaa

Radhi Meddeb

Comete Engineering

Comete Engineering

Kallel & Associates

LEX MUNDI

LEX MUNDI

LEGALYS

PWC TUNISIA

RDO

Avocats

I FGALYS

CPA

LEGALYS

DAHMANI TRANSIT INTERNATIONAL

El Ajeri Lawyers, Partenaire de DS

Société Tunisienne de l'Elecricité et

Afef Challouf

DU GAZ (STEG)

Melis Atasagun Рекіл & Bayar Law Firm

Melis Avunduk PricewaterhouseCoopers

Levent Aydaş Aydaş Liman Kurman Attorneysat-Law

Aybike Aygun Sariibrahimoğlu Law Office

Elvan Aziz Paksoy Law Firm

Derya Baksı Tarlan – Baksi Law Firm

Z. İlayda Balkan ADMD - Mavioglu & Alkan Law Office

Naz Bandik Çakmak Avukatlık Bürosu

Hüseyin Barun Sıstem Lojistik

Sedef Bașci Devres Law Office

Güray Batur Ministry of Justice

Ayça Bayburan ADMD - Mavioglu & Alkan Law Office

Erhan Baykotan Akkartal Ithalat Ihracat

Harun Bayramoglu ITKIB Istanbul Textile and Apparel Exporters' Association

Nergis Beșiroğlu Cerrahoğlu Law Firm

Serdar Bezen Bezen & Partners

Yeşim Bezen Bezen & Partners

Ayşe Eda Biçer Çakmak Avukatlık Bürosu

Taner Gokmen Bolayir Serap Zuvin Law Offices

Melis Buhan Рекіл & Рекіл

Irfan Bumin PERA Construction

İdil Çağal Kuyan PricewaterhouseCoopers

Cezmi Batuhan Çağatay PRICEWATERHOUSECOOPERS Osman Caliskan

Ministry of Justice Esin Çamlıbel

Turunç Law Office Maria Lianides Çelebi

Bener Law Office, member of lus Laboris Cemal Çelik

Energy Market Regulatory Authority

Ipek Merve Çelik Рекіл & Рекіл

M. Fadlullah Cerrahoğlu Cerrahoğlu Law Firm

Emel Çetin Paksoy Law Firm

lsa Coșkun Ministry of Finance

Yavuz Dayıoğlu PricewaterhouseCoopers

Okan Demirkan Kolcuoğlu Demirkan Attorneysat-Law

Orkun Deniz Kredit Kayıt Bureau Rüchan Derici *3e Danışmanlık Ltd. Şti.* Kazım Derman

Kredit Kayit Bureau Emine Devres Devres Law Office

Ebru Dicle Turkish Industry and Business Association

Hamide Handan Diri Morogu Arseven

Irmak Dirik Pekin & Pekin

Didem Doğar Paksoy Law Fırm

Alper Dönmez *Özak Tekstil* Murat Volkan Dülger

Dülger Law Firm Dilara Duman

Duman Law Office Safa Mustafa Durakoğlu Çakmak Avukatlık Bürosu

Özgür Ekinci PwC Turkey Gökben Erdem Dirican

Рекіл & Рекіл Aycan Erdoğan

PwC TURKEY

Onur Ergun Taboglu & Demirhan

Muzaffer Eroglu Kocaeli University, Hukuk Fakültesi

Asli Ersanli Moroglu Arseven

İlke Fadıllıoğlu GSG Avukatlık Ortaklığı Umurcan Gago

PwC Turkey Zeynephan Gemicioğlu Cerrahoğlu Law Firm

Sabiha Nur Göllü Bener Law Office, member of lus Laboris

Osman Nuri Gönenç Central Bank of the Republic of Turkey

Gunhan Gonul Çakmak Avukatlik Bürosu

Berkay Gul Moroglu Arseven

Zeki Gündüz PwC Turkey

Remzi Orkun Guner ADMD - Mavioglu & Alkan Law Office

Onur Güngör TIM Turkish Exporters Assembly

Burcu Guray Moroglu Arseven

Deniz Gürbüz Boğazıçı Elektik Dağıtım A.Ş. (BEDAŞ) Deniz Gurel Turkish INDUSTRY AND BUSINESS Association

Ayşegül Gürsoy Cerrahoğlu Law Firm Gülsah Güven

Dülger Law Firm

Özhan Güven Mehmet Güzel Ministry of Customs and Trade Ece Ilter PWC Turkey Canan Imancli Moroglu Arseven

Gül Incesulu Çakmak Avukatlık Bürosu İbrahim Özçelik TIM Turkish Exporters Assembly

Kenan Özdemir

Ilkav Lale Ozer

MINISTRY OF JUSTICE

MOROGUL ARSEVEN

Korkut Özkorkut

ANKARA UNIVERSITY

3e Danışmanlık Ltd. Şti.

YASED - International Investors

Gunduz Simsek Gago Avukatlik

KOLCHOĞI I DEMIRKAN ATTORNEYS-

BENER LAW OFFICE, MEMBER OF IUS

Fatih Ozturk

Association

Gülce Peker

Ahmed Pekin

PEKIN & PEKIN

Ferhat Pekin

Neriman Pelit

Batuhan Şahmay

AT-LAW

LABORIS

Bilge Saltan

Dülger Law Firm

Hakkı Şekerbay

SECURITY

TURKEY

Birol Sezer

Müsavirlik A.S.

Sezil Simsek

Selim Sarıibrahimoğlu

Ömer Kayhan Seyhun

PricewaterhouseCoopers

Zafer Ertunc Sirin

Istanbul Universitesi

Ayse Ülkü Solak

MOROGLU ARSEVEN

Halit Suiçmez

TECHNOLOGY

Cağıl Sünbül

Semih Sütcü

CONSULTANCY CO.

TABOGLU & DEMIRHAN

Aylin Tarlan Tüzemen

Tarlan – Baksi Law Firm

PRICEWATERHOUSECOOPERS

TURKISH INDUSTRY AND BUSINESS

Esin Taboğlu

Güzel Toker

Berna Toksoy

Association

Elif Tulunay

Turunç Law Office

Noyan Turunç Turunc Law Office

Burcu Tuzcu Ersin

SARIIBRAHIMOĞLU LAW OFFICE

SOLMAZ CUSTOMS BROKERAGE &

ADMD - MAVIOGLU & ALKAN LAW

MOROGUL ARSEVEN

Nursel Ucuzsatar

CONSULTANCY CO.

Ürün Ülkü

OFFICE

Dilara Ucar

PRICEWATERHOUSECOOPERS

SOLMAZ CLISTOMS BROKERAGE &

SARIIBRAHIMOĞLU LAW OFFICE

MINISTRY OF LABOUR AND SOCIAL

CENTRAL BANK OF THE REPUBLIC OF

Istanbul Denetim ve Yeminli Mali

MINISTRY OF SCIENCE, INDUSTRY AND

PEKIN & BAYAR LAW FIRM

ORTAKUGI

Özlem Özyiğit

Avse Unal

Furkan Ünal

Mustafa Ünal Eryürekli Law Office

Hazal Ungan

Pekin & Pekin

TUSIAD

(EGAL)

Anil Uysal

Barış Yalçın

PwC TURKEY

PWC TURKEY

Erman Yalcın

Ayşegül Yalçınmani

CERRAHOĞLU LAW FIRM

Sevinav Yese Kovats

A.Cağrı Yıldız

Cağatay Yılmaz

Rana Yılmaz

Murat Yülek

YILMAZ LAW OFFICES

YILMAZ LAW OFFICES

TRAINING SERVICES LTD.

. Serap Zuvin Law Offices

MAGISTRATE'S COURT AT MENGO

Ministry of Lands, Housing &

Angualia, Busiku & Co. Advocates

Byamugisha & Rwaheru Advocates

Angualia, Busiku & Co. Advocates

TUMSIIME, KABEGA & CO. ADVOCATES

SEYANI BROTHERS & CO. (U) LTD.

Uganda Investment Authority

MARMA TECHNICAL SERVICES

URBAN DEVELOPMENT

Daniel Angualia

Leria Arinaitwe

Alex Ayesigye Ministry of Finance

Justine Bagyenda

Bernard Baingana

Joseph Baliddawa

JB Byamugisha

Lawrence Byensi

Matovu Emmy

Ninsiima Irene

Sarfaraz Jiwani

Lwanga John Bosco

MacDusman Kabega

Godwin Kakande

Richard Kamajugo

Francis Kamulegeya

PwC Uganda

UGANDA REVENUE AUTHORITY

MARMA TECHNICAL SERVICES

BANK OF UGANDA

PwC Uganda

Michael Akampurira

AKAMPURIRA AND PARTNERS

Sebalu & Lule Advocates

Çağlar Yurttürk

YUKA LAW OFFICE

Serap Zuvin

UGANDA

Süleyman Yolcu

OFFICE

RENAISSANCE DEVELOPMENT

ADMD - Mavioglu & Alkan Law

Ankara Chamber of Commerce

PGLOBAL GLOBAL ADVISORY AND

Ü. Barış Urhan

Turunç Law Office

PGLOBAL GLOBAL ADVISORY AND TRAINING SERVICES LTD.

Talal Abu Ghazaleh Legal (TAG-

Selahattin Burak Iplikci PricewaterhouseCoopers

Sevi Islamagec Moroglu Arseven

Kadir Orcun Issevenler Moroglu Arseven Baris Kalayci

Менмет Gün & Partners Ibrahim Kara

Kredit Kayit Bureau

Faruk Kavak Central Bank of the Republic of

Firat Baris Kavlak Kavi ak Law Firm

Siddik Kaya Ministry of Customs and Trade

Uğur Kaynakçıoğlu

Devres Law Office

Betül Kencebay TUYID - Turkish IR Society

Burak Kepkep Kepkep International Legal Counseling

Süleyman Kısaç Turk Telekom

Özlem Kızıl Voyvoda Cakmak Avukatlık Bürosl

Fatih Koca

Çiğdem Koğar Central Bank of the Republic of Turkey

Ayse Busra Kose Moroglu Arseven

Cengiz Koyuncu Tektron Dış Tıc. Ltd. Şti.

Ceren Kuluhan Duman Law Office Mert Kutlar

ADMD - MAVIOGLU & ALKAN LAW OFFICE

Altan Liman Aydaş Liman Kurman Attorneysat-Law

Orhan Yavuz Mavioğlu ADMD - Mavioglu & Alkan Law Office

Dilek Menteş Cerrahoğlu Law Firm

Günes Mermer Çakmak Avukatlık Bürosu

Maral Minasyan Kolcuoğlu Demirkan Attorneysat-Law

Erhan Seyfi Moroglu Moroglu Arseven

Şila Muratoğlu Bayırlı & Muratoğlu Law Fırm

Melis Oget Koc Serap Zuvin Law Offices Pelin Oguzer

Moroglu Arseven

Ozgecan Oksuz Özel & Özel Attorneys-at-Law

lpek Okucu GSG Avukatlik Ortakliği

Mert Oner KPMG

Mehmet Otrar Cerrahoğlu Law Firm

Remzi Ozbay DSD Deri Sanayicileri Dis Ticaret Aggrey Kankunda AA&L Associates

John Karahunga Land Registry

Phillip Karugaba MMAKS Advocates

Edwin Karugire Kiwanuka & Karugire Advocates

Baati Katende Katende, Ssempebwa & Co. Advocates

David Katende EnviroKAD

John W. Katende Katende, Ssempebwa & Co. Advocates

Sim K. Katende Katende, Ssempebwa & Co. Advocates

Soogi Katende Katende, Ssempebwa & Co. Advocates

Didymus Byenkya Kato Ataco Freight Services Ltd.

Muhammad Kattan UNCTAD (United Nation Conference on Trade and Development) and Asycuda

Peter Kauma Kiwanuka & Karugire Advocates

Assumpta Kemigisha Nangwala, Rezida & Co. Advocates

Muzamiru Kibeedi Kıbeedi & Co.

Sebaggala M. Kigozi Uganda Manufactures Association

Innocent Kihika Sноливі Musoкe & Co.

Mubaraka Nkuutu Kirunda Uganda Manufactures Association

Geoffrey Kiryabwire High Court of Uganda

Kiryowa Kiwanuka Kiwanuka & Karugire Advocates

Robert Komakec Arch Forum Ltd.

Charles Koojo Urban Research and Training Consultancy

Byarugaba Kusiilla Brigitte Sнопиві Musoкe & Co.

Brigitte Kusiima Sendi Shonubi, Musoke & Co. Advocates

Anita Kusima Kampala Capital City Authority (KCCA)

Ida Kussima Katende, Ssempebwa & Co. Advocates

Lillian Helen Kuteesa Nangwala, Rezida & Co. Advocates

Arthur Kwesiga Uganda Registration Services Bureau

Robinah Lutaaya PwC Uganda

Michael Malan Compuscan CRB Ltd.

Paul Mbuga Sebalu & Lule Advocates Paul Moores

FBW GROUP Richard Mubiru

MINISTRY OF FINANCE

Cornelius Mukiibi С. Микііві Sentamu & Co. Advocates Andrew Munanura Kamuteera

Sebalu & Lule Advocates Peters Musoke Shonubi, Musoke & Co. Advocates

Rachel Mwanje Musoke MMAKS Advocates

Sarah Musumba PwC Uganda Jimmy M. Muyanja

Muyanja & Associates Joseph Mwangalo

Nicholas Mwasame Walyemwa Shonubi Musoke & Co.

Noah Mwesigwa Shonubi, Musoke & Co. Advocates

Eva Nalwanga Gitta Kasirye Byaruhanga and Co. Plaxeda Namirimu

KATENDE, SSEMPEBWA & CO.

Innocent Ngobi Ndiko Ngobi Ndiko Advocates

Diana Ninsiima

Accountants

MMAKS Advocates

Florence Nsubuga

NANGWALA, REZIDA & CO.

SEBALU & LULE ADVOCATES

SBI INTERNATIONAL HOLDINGS AG

Shonubi, Musoke & Co. Advocates

SEYANI BROTHERS & CO. (U) LTD.

Winifred Tarinyeba Kiryabwire

GRAND & NOBLE, CERTIFIED PUBLIC

DHL GLOBAL FORWARDING (U) LTD.

UGANDA REGISTRATION SERVICES

Remmy George Wamimbi

JSC THE STATE EXPORT-IMPORT BANK

STATE CLISTOMS SERVICE OF LIKRAINE

AKAMPURIRA AND PARTNERS

Charles Lwanga Ssemanda

UMEME LIMITED

William Okello

Moses Segawa

Cameo Shay

Alan Shonubi

Parbat Siyani

MAKERERE UNIVERSITY

Obed Tindyebwa

Ambrose Turyahabwe

Bemanya Twebaze

Isaac Walukagga

MMAKS Advocates

Accountants

Bureau

UKRAINE

OF UKRAINF

ILF INTEGRITES

II F INTEGRITES

UKRAINE

Rotov Alexander

Yaroslav Abramov

Denys Absalyamov

JSC Ukrenergochermet

Oleksandr Aleksyeyenko

Confederation of Builders of

Uganda

Alex Rezida

ADVOCATES

James Kagiri Njoroge Price & King Certified Public

Advocates

PwC Uganda Sophia Nampijja

Yulia Bondar HLB Ukraine

Timur Bondaryev Arzinger & Partners

> Alexander Borisov Zovnishinformaudit C

Oleg Y. Alyoshin Vasil Kisil & Partners

ASTAPOV LAWYERS INTERNATIONAL

EGOROV PUGINSKY AFANASIEV &

EGOROV PLIGINSKY AFANASIEV &

Andrey Astapov

LAW GROUP

Ron J. Barden

Svitlana Berezhna

Julia Bilonozhko

PwC Ukraine

ILF INTEGRITES

Gleb Bialyi

PARTNERS

DENTONS

Yevgen Blok

II F INTEGRITES

PARTNERS

Glib Bondar

HIB ÚKRAINF

Avellum Partners

Valeriv Bondar

Oleg Boichuk

Lilia Boulakh DLA Piper Ukraine LLC

Alexander Buryak PwC Ukraine

Taras Chernikov Egorov Puginsky Afanasiev & Partners

Luliia Chervonooka Vasil Kisil & Partners Serhiy Chorny

BAKER & MCKENZIE Aleksandr Deputat

Elit Group Nadiia Dmytrenko

Egorov Puginsky Afanasiev & Partners

Mariana Dudnyk PwC Ukraine

Igor Dykunskyy BNT & Partner Max Fedorchenko Law Firm IP & C. Consult, LLC

Ganna Fokina *Ulysses*

Dmytro Galagan Ulysses

Leonid Gilevich Ilyashev & Partners

Oleksandra Gorak DLA Piper Ukraine LLC

Volodymyr Grabchak Arzinger & Partners

Sergiy Gryshko CMS Cameron McKenna

Valeriia Gudiy Ilyashev & Partners

Mykola Heletiy Chadbourne & Parke LLP

Oksana Ilchenko Egorov Puginsky Afanasiev & Partners

PARTNERS Jon Johannesson IBCH

Oleksii Kharitonov INYURPOLIS Law Firm

Tatiana Kheruvimova KPMG Olga Khoroshylova Egorov Puginsky Afanasiev & Partners

Andriy Kirmach Chadbourne & Parke LLP Natalia Klochun

Arzinger & Partners Andrii Knysh Egorov Puginsky Afanasiev &

Partners Maksym Kopeychykov

ILYASHEV & PARTNERS Vitaliy Kornev

Asters Anton Korobeynikov

Sayenko Kharenko Andrey Kosharny

Elit Group Arina Kostina

Ulysses

Denys Kulgavyi Dentons

Vitaliy Kulinich Egorov Puginsky Afanasiev & Partners

Oleksandr Kurdydyk DLA Piper Ukraine LLC

Tatyana Kuzmenko Astapov Lawyers International Law Group

Oles Kvyat Asters

Oleksii Latsko Egorov Puginsky Afanasiev & Partners

Mariana Legotska Asters

Maksym Libanov National Securities and Stock Market Commission

Olga Lubiv KPMG

Anastasiya Lytvynenko Kibenko, Onika & Partners Law Firm

Angela Mahinova Sayenko Kharenko

Vitaly Makhinchuk Gestors

Anastasia Maksimchuk ILF Integrites

Yulia Malyshko Daмco

Oleksandr Maydanyk Egorov Puginsky Afanasiev & Partners

Arsenyy Milyutin Egorov Puginsky Afanasiev & Partners

Vadim Mizyakov Asters

Anna Moliboga KPMG

Katerina Moskalyuk Lavrinovich and partners

Adam Mycyk Chadbourne & Parke LLP

Nataliya Mykolska Sayenko Kharenko

Iurii Nekliaiev Egorov Puginsky Afanasiev & Partners

Yuriy Nikolaychuk

Olexander Olshansky Sayenko Kharenko Oleksandr Padalka Asters

Mikhail Pergamenshik

KONNOV & SOZANOVSKY

Konstantin Pilkov

Andriy Pozhidayev

Dmytro Pshenychnyuk

DLA PIPER UKRAINE LLC

Vadym Samoilenko

Marina Savchenko

Vladimir Sayenko

SAYENKO KHARENKO

ASTAPOV LAWYERS INTERNATIONAL

LAW FIRM IP & C. CONSULT, LLC

CAI & LEONARD

Asters

ASTERS

LAW GROUP

Olga Serbul

Stepan Shef

HI B UKRAINE

Alla Shevchenko

RNT & PARTNER

Hanna Shtona

DENTONS

DENTONS

BAKER & MCKENZIE

Markian B. Silecky

Anna Sisetska Vasil Kisil & Partners

GLOBALINK TRANSPORTATION &

LOGISTICS WORLDWIDE LLP

CMS CAMERON MCKENNA

EGOROV PUGINSKY AFANASIEV &

Natalia Spiridonova

INYURPOLIS LAW FIRM

Andriy Stelmashchuk

VASII KISII & PARTNERS

Roman Stepanenko

EGOROV PUGINSKY AFANASIEV &

Andriy Stetsenko CMS Cameron McKenna

Mykola Stetsenko

AVELIUM PARTNERS

Gleb Sydorchuk

Aleksandr Tanana

E.G. DEVELOPMENT

Kristina Tataru

Yaroslav Teklyuk

Svitlana Teush

Sergey Titenko

Anna Tkachenko

Dmvtro Tkachenko

Zakhar Tropin

PROXEN & PARTNERS

Valeriia Tryfonova

Andriy Tsvyetkov

GESTORS

VASIL KISIL & PARTNERS

DLA PIPER UKRAINE LLC

(NFRC)

Dentons

VASIL KISIL & PARTNERS

Arzinger & Partners

NATIONAL COMMISSION FOR STATE

REGULATION IN THE SPHERE OF ENERGY

PwC Ukraine

Yuriy Slavinskiy

Evgen Solovyov

ILYASHEV & PARTNERS

Anna Spichenko

Eugene Starikov

PARTNERS

PARTNERS

Dамсо

Anzhelika Shtukaturova

Ruslan Tumanyan GLOBALINK TRANSPORTATION & LOGISTICS WORLDWIDE LLP

Oleg Tymkiv PwC Ukraine

Slava Vlasov PwC Ukraine

Yuriy Volovnik Egorov Puginsky Afanasiev & Partners

Zeeshan Wani GLOBALINK TRANSPORTATION & LOGISTICS WORLDWIDE LLP

Artur Yalovyy ILF Integrites

Olexiy Yanov Law Firm IP & C. Consult, LLC

Anna Yarenko Astapov Lawyers International Law Group

Yulia Yashenkova Astapov Lawyers International Law Group

Aleksandra Yevstafyeva Egorov Puginsky Afanasiev & Partners

Polina Zagnitko Chalas and Partners Law Firm

Galyna Zagorodniuk DLA PIPER | JKRAINE | | C

Tatiana Zamorska KPMG

Anna Zhebeleva INYURPOLIS Law Firm

Anna Zorya Ulysses

UNITED ARAB EMIRATES

Mahadevan A Mediterranean Shipping Company (UAE) LLC Niyas Abdulkader

Aramex Emirates LLC Makhdoom Ahmed

Veracor Printing Press LLC Yakud Ahmed

Orchid Gulf

Abdul Amir Ahmed Abdulla Kodarzi Jalal Ahmed Group

Kara Ajani Trowers & Hamlins LLP

Obaid Saif Atiq Al Falasi Dubai Electricity and Water Authority

Salah El Dien Al Nahas Hadel Al Dhahiri & Associates

Essam Al Tamimi Al Tamimi & Company Advocates & Legal Consultants

Humam Al Zaqqa Adnan Saffarini Consultants

Saeed Al-Hamiz Central Bank of the UAE

Ibrahim Alhossani Dubai Courts

Ahmed AlMazrouie Emcredit

Yousef Al-Suwaidi Dubai Courts

Deepak Amin Inchcape Shipping Services

Adnan Amiri Baker Botts LLP

Wicki Andersen Baker Botts LLP Sara Apostolides SNR Denton & Co. Manavalan Arumugam Fros Group

T. Suresh Babu Landmark Group

Elmugtaba Bannaga Bin Suwaidan Advocates & Legal Consultants

Prakash Bhanushali Alsahm Al Saree Transport & Clearing

Hiten Bhatia Silver Line Transportation Jennifer Bibbings

TROWERS & HAMLINS LLP Rashid Bin Humaidan DUBAI ELECTRICITY AND WATER

Authority Maryam Bin Lahej Dubai Courts

Aed Bouchakra Huqooq Legal Practice

Mazen Boustany HABIB AL MULLA & Co. Shameer C.T.K DCFC LOGISTICS & DISTRIBUTION LLC Joe Carrol DENTONS

R. Chandran Transworld Shipping & Logistics LLC Sudesh Chaturvedi

GULF AGENCY COMPANY LLC Nasser Chhipa Cargo Line Shipping Services II C

Lisa Dale Al Tamimi & Company Advocates & Legal Consultants

Krishna Das Ceva Logistics

Shirish Deshpande Arabian Automobiles

Steven D'Souza Alokozay International Ldt Karim El Gebaily Talal Abu Ghazaleh Legal (TAG-

LEGAL)

DENTONS Ruth Feng

Ruth Feng Silk Road Shipping L.L.C

Anthea Fernandes Nasser Malalla Advocates & Legal Consultants

Laëtitia Fernandes Helene Mathieu Legal Consultants

Jane Flournoy Dentons

Michael George Dar Al-Handasah

Rohit Ghai Al Jabha Group

DENTONS

Saleem H.B. National Trading and Development Est.

Rasha Haloub PwC United Arab Emirates Jayaram Hariharan

Vasco Global Maritime Sydene Helwick Al Tamimi & Company Advocates & Legal Consultants Rebecca Houlgate

louigate

Ali Ibrahim BELYOHA ARCHITECT & ENGINEERING CONSULTANTS Mohamed Ifthikar Jamaldeen KUEHNE + NAGEL LLC

Meena Jairaj Retail Logistics

Iman Kaiss Trowers & Hamlins LLP

Mohammad Z. Kawasmi Al Tamimi & Company Advocates & Legal Consultants Dean Kern

PwC United Arab Emirates Naeem Khan

Mohammed Eshaq Trading Company

Jai Kishan Khushaldasani JMD Clearing & Forwarding

Kaled Kilani Aramex Emirates LLC

B.S. Krishna Moorthy Landmark Group

Praveen Kumar

Sharaf Logistics LLC

Senthil Kumar GLG Shipping

Suneer Kumar Al Suwaidi & Company

Suresh Kumar X-Architects

> John Kunjappan Maersk Kanoo LLC

Ashraf Kunjimoidu AL YOUSUF ELECTRONICS

Charles S. Laubach Afridi & Angell, member of Lex Mundi

Zachriya M. APL Emirates LLC

Sohail Maklai Mohammed Eshaq Trading Company

Satish Mapara Globe Apex Management Consultants

Premanand Maroly Vasco Global Maritime

Harish Matabonu Arty Transport Co LLC

Helene Mathieu Helene Mathieu Legal Consultants

Roland Monteath Agility Global Logistics

Abdulqader Mossa

Dubai Courts Badih Moukarzel Huoooo Legal Practice

Ahmed Nassar Hassan Humaid Al-Suwaidi Advocates & Legal Consultancy

Senthil Nathan FREIGHT SYSTEMS

Cathy Ninen

AMI MIDDLE EAST

Dentons

Seifeldin Nour Trowers & Hamlins LLP

Sami Odeh ART Consultants

Ravi Parambott IAL Logistics Emirates LLC

Vijendra Vikram Singh Paul Talal Abu Ghazaleh Legal (TAG-Legal) Jaya Prakash Al Futtaim Logistics

Praveen Pudhuvail Dubai Express LLC (Freightworks Branch) Garv Watts

Zouhdi Yakan

Natasha Zahid

BAKER BOTTS LLP

Kanchan Adik

Simon Allison

Robert Arnison

DIA PIPER

Anna Austin

Tilly Baderin

Paul Bagon

Matthew K J Ball

Marie Batchelor

Michael Bradley

Marlies Braun

Rukky Brume

IIP

WEDLAKE BELL LLP

PwC United Kingdom

SIMMONS & SIMMONS LLP

CLEARY GOTTLIEB STEEN & HAMILTON

MAYER BROWN INTERNATIONAL LLP

Sebastian Cameron

Michael Canvin

CROWN AGENTS LTD.

Peter Caplehorn

SCOTT REOWNERGG

BUSINESS LAW BC

Jennifer Colegate

Michael Collard

Gillian Craig MacRoberts LLP

Jonathan Dawe

GRANT DAWF LLP

Kirsten Dunlon

Patrick Elliot

Tammy Evans

Kristy Ewer

Edel Farrelly

Steven Fink

IIP

WEDLAKE BELL LLP

MEMERY CRYSTAL LLP

LATHAM & WATKINS LLP

DHL GBS (UK) LIMITED

PwC United Kingdom

LATHAM & WATKINS LLP

CLEARY GOTTLIEB STEEN & HAMILTON

Hannah Faulkner

Matthew Fisher

Nick Francis

James Franklin

Robert Franklin

CLYDE & CO.

BROWNRUDNICK LLP

5 PUMP COURT CHAMBERS

SHEPHERD & WEDDERBURN

Lindsay Edkins Weil, Gotshal & Manges LLP

Weil, Gotshal & Manges LLP

Brendon Christian

BIRKETTS LLP

STOKES PARTNERS LLP

UNITED KINGDOM

CONSULTANTS

& LEGAL CONSULTANTS

AL TAMIMI & COMPANY ADVOCATES

Law House Advocates and Legal

MAYER BROWN INTERNATIONAL LLP

MAYER BROWN INTERNATIONAL I I P

PRICEWATERHOUSECOOPERS LEGAL LLP

Weil, GOTSHAL & MANGES LLP

SASTO & KLINGER SOLICITORS

Anish Punwnai Panacore Resources

Samer Qudah Al Tamimi & Company Advocates & Legal Consultants

TALAL ABU GHAZALEH LEGAL (TAG-

RASTI LARI GENERAL TRADING CO. LLC

Mohammed Quttaineh

DUBAL FLECTRICITY AND WATER

Yusuf Rafiudeen

HST LOGISTICS LLC

Eshagh Rasti Lari

HUQOOQ LEGAL PRACTICE

Mohammed Ahmed Saleh

Sandra Rebeiz

Amer Saadeh

DAR CONSULTANTS

DUBAI MUNICIPALITY

Claus Schmidt

PANALPINA GUI F

Herbert Schroder

Khurram Shahzad

Hassan Shakrouf

HYDER CONSULTING

Vivek Sharma

PIL (U.A.E) LLC

Vasant Shetty

Shailen Shukla

Arvind Sinha

Shekhar Sinha

Wavne Smith

Johnson Soans

AL FUTTAIM LOGISTICS

Jayanthi Suseelan

MAERSK KANOO II C

Taha Tawawala

AL SUWAIDI & COMPANY

DUBAI LAND DEPARTMENT

Hamad Thani Mutar

Manoj Thanwani

Sebastian Thomas

AL FUTTAIM LOGISTICS

P. Vijayagopal Yang Ming (UAE) LLC

Justin Varghese

DURAL COURTS

Choithrams

ZAFCO

Mohammed Sultan Thani

Tien Tai

DENTONS

Extron Electronics M.E.

RAIS HASSAN SAADI LLC

Sreekumar Sivasankaran

GLOBELINK WEST STAR SHIPPING LLC

GROUP

Sukhwinder Singh Apparel LLC

EROS GROUP

M. Vivekanand Shetty

RAIS HASSAN SAADI LLC

JUMBO ELECTRONICS CO. LLC

RCS Pvt. Ltd. Business Advisors

PANALPINA GUI F

Sarathe

NAFFCO

EMCREDIT

(FGAL)

AUTHORITY

Sujaya Rao

Ildiko Gergely Clyde & Co.

Tony Grant Grant Dawe LLP

Donald Gray Darwin Gray LLP

Siobhan Haire Cleary Gottlieb Steen & Hamilton

Helen Hall DLA PIPER UK LLP

Alex Henderson PwC United Kingdom

Neville Howlett PwC United Kingdom

Stephen Hubner Shepherd & Wedderburn

Daden Hunt Birketts LLP

Karl Hurley Ofgem

Richard Isham Wedlake Bell LLP

Shahid Jamil Laтнам & Watкins LLP

Adam Jones Birketts LLP

Jolita Kajtazi Grant Dawe LLP

Robert Keen British International Freight Association

Katherine Keenan WEDLAKE BELL LLP

Amrit Khosa Lатнам & Watkins LLP

Henry Kikoyo BrownRudnick LLP

Rebecca Knight PwC United Kingdom

Pascal Lalande Her Majesty's Land Registry Keavy Larkin

OFGEM

Sinead Lawrence CBI - The Confederation of British Industry

Alasdair Lewis Her Majesty's Land Registry

Matthew Longstaff Cleary Gottlieb Steen & Hamilton LLP

Ryan Lynch Memery Crystal LLP

Neil Maclean Shepherd & Wedderburn

Neil Magrath UK Power Networks

Christopher Mallon Skadden, Arps, Slate, Meagher & Flom LLP

Peter Manley DLA PIPER UK LLP

Andrew Maple Approved Inspector Services Limited

Paul Marmor Sherrards Solicitors

Jane Marsden Memery Crystal LLP Kate Matthews

Boddy Matthews

Charles Mayo Simmons & Simmons LLP

Darren McCreery Department for Communities and Local Government Neil Munroe ACCIS - Association of Consumer Credit Information Suppliers Stephanie Pasquill Memery Crystal LLP Matthew Percival CBI - The Confederation of British Industry Chris Perkins PricewaterhouseCoopers Legal LLP

James Perry Ashurst LLP Stewart Perry CLYDE & Co.

Juliet Pickworth Sherrards Solicitors Steve Pocock

Crown Agents Ltd. Ross Pooley

LATHAM & WATKINS LLP Ashley Poorun Lubbock Fine - member of Russell Bedford International Nicholars Robertson Mayer Brown International LLP Keith Robinson

SHERRARDS SOLICITORS Alex Rogan Skadden, Arps, Slate, Meagher &

Flom LLP Philip Rogers

CLYDE & Co. Jack Rutherford SIMMONS & SIMMONS LLP

Renuka Sharma Clyde & Co.

lan Sharpe Experian Ltd. Andrew Shutter Cleary Gottlieb Steen & Hamilton

LLP Sandra Simoni

DEPARTMENT FOR COMMUNITIES AND LOCAL GOVERNMENT Robyn Skerratt

Lucy Slater Cleary Gottlieb Steen & Hamilton LLP

Richard Smith Mayer Brown International LLP

Stacey-Jo Smith Companies House

Karen Stewart Mayer Brown International LLP Paul Timmins Approved Inspector Services Limited

Hugh Travers Barrister

Louise Verrill BrownRudnick LLP

Stephanie Walker PricewaterhouseCoopers Legal LLP

Jasmine Wall Air Sea Worldwide (U.K.) Limited

Geoff Wilkinson Wilkinson Construction Consultants Philip Williams

DLA PIPER UK LLP Dermot Winters MERRIT & COMPANY

Kathy Xiang Cleary Gottlieb Steen & Hamilton LLP

Yolanda Yong Ashurst LLP Kristy Zander Mayer Brown International LLP Evgeny Zborovsky Weil, Gotshal & Manges LLP David Ziyambi Latham & Watkins LLP

UNITED STATES

Michael Aktipis Phillip Anzalone ATELIER ARCHITECTURE 64, PLLC Pamy J. S. Arora CORNELL GROUP, INC.

Victor Chiu Cleary Gottlieb Steen & Hamilton LLP

Sheri P. Chromow KattenMuchinRosenman LLP

Richard Conza Cleary Gottlieb Steen & Hamilton LLP Brendan Cyr

Cleary Gottlieb Steen & Hamilton LLP

Giuseppe Delli Carpini Cargo Tours

Vilas Dhar Dhar Law, LLP

Joshua L. Ditelberg Seyfarth Shaw LLP

Michael Dyll Texas International Freight

Gary Eaton Eaton Electric, Inc.

Irma Foley Orrick, Herrington & Sutcliffe LLP

Daphney François Cleary Gottlieb Steen & Hamilton LLP Patrick Fuller Cleary Gottlieb Steen & Hamilton LLP

LLP Anita Gambhir

Cornell Group, Inc. Robert Goethe

Cornell Group, Inc. Boris Grosman

L & B ELECTRICAL INTERNATIONAL Sonya H.S. Lee

Cleary Gottlieb Steen & Hamilton

Thomas Halket Halket Weitz LLP

Adam Jackson Heintz Morrison and Foerster

Steven Horowitz Cleary Gottlieb Steen & Hamilton LLP

Nancy Israel Law Office of Nancy D. Israel Neil Jacobs

LP NI Jacobs & Associates

Christopher Andrew Jarvinen Berger Singerman

Charles L. Kerr Morrison and Foerster Joshua Kochath

Comage Container Lines Arthur Kohn

CLEARY GOTTLIEB STEEN & HAMILTON

John LaBar HNERY, McCord, BEAN, MILLER, GABRIEL & LABAR, PLLC Michael Lazerwitz

Cleary Gottlieb Steen & Hamilton

Jen Leary CliftonLarsonAllen

Timothy Lee Cleary Gottlieb Steen & Hamilton LLP ACKNOWLEDGMENTS

Eduardo Ameglio Guyer & Regules, member of Lex

Arcia Storace Fuentes Medina

Rigoberto Paredes Ayllón

PANALPINA WORLD TRANSPORT

Leticia Barrios Bentancourt

GUYER & REGULES, MEMBER OF LEX

JIMÉNEZ DE ARÉCHAGA, VIANA &

RIGOBERTO PAREDES & ASSOCIATES

Mundi

Bernardo Amorín

OLIVERA ABOGADOS

Sebastián Arcia

Alicia Badanian

Pablo Balao Gay

Alicia Barral

PwC URUGUAY

Juan Bonet

Sofia Borba

Sofia Borba

Virginia Brause

Leonardo Couto

Svlvia Díaz

María Durán

HUGHES & HUGHES

Maria Jose Echinope

Jiménez de Aréchaga, Viana &

Jose Maria Facal & Co.

Mundi

BRALISE

BRALISE

Noelia Eiras

HUGHES & HUGHES

Gabriel Ejgenberg

BERGSTEIN ABOGADOS

Analía Fernández

BERGSTEIN ABOGADOS

Hector Ferreira

Federico Florin

Sergio Franco

PwC Uruguay

Diego Galante

GALANTE & MARTINS

Pablo Galmarini

Renato Guerrieri

Andrés Hessdörfer

Marcela Hughes

HUGHES & HUGHES

Gonzalo Iglesias

ESTUDIO INCIARTE

Elías Mantero

OLIVERA ABOGADOS

ABOGADOS

GALMARINI

Mundi

AROGADOS

MUNDI

MUNDI

HUGHES & HUGHES

Juan Federico Fischer

FISCHER & SCHICKENDANTZ

Guyer & Regules, member of Lex

Andres Fuentes Arcia Storace Fuentes Medina

GUYER & REGULES, MEMBER OF LEX

Arcia Storace Fuentes Medina

GUYER & REGULES, MEMBER OF LEX

Alfredo Inciarte Blanco

Javier Fernández Zerbino

Bado, Kuster, Zerbino & Rachetti

PwC Uruguay

Marianela Fernandez

BERGSTEIN ABOGADOS

BERGSTEIN ABOGADOS

ABOGADOS

303

Macey Levington CLEARY GOTTLIEB STEEN & HAMILTON

Bradford L. Livingston SEYFARTH SHAW LLP

David Macpherson JK Moving Services International

A Edward Major A Edward Major, Counsellorsat-1 aw

Paul Marquardt Cleary Gottlieb Steen & Hamilton LLP

John McGill Jr. Cleary Gottlieb Steen & Hamilton

Richard M. Meth Fox Rothschild LLP

Kerry Mohan Seyfarth Shaw LLP

Kelly J. Murray PwC United States David Newberg Collier, Halpern, Newberg,

Nolletti, & Bock

MEMBER OF LEX MUNDI

LINK LINES LOGISTICS INC

RICHARDS, LAYTON & FINGER, P.A.,

Cleary Gottlieb Steen & Hamilton

CLEARY GOTTLIEB STEEN & HAMILTON

Sandra Rocks Cleary Gottlieb Steen & Hamilton

UNIVERSITY OF ALABAMA SCHOOL

NYC DEPARTMENT OF BUILDINGS

MORRISON AND FOERSTER

MILROSE CONSULTANTS, INC.

Cleary Gottlieb Steen & Hamilton LLP

CORPORATE SOLVENCY STRESS TESTING

Manuel Santiago

William Shawn

David Smith

Michael Temin

TURNER & TURNER

F.W. Turner

Frank Wolf

Advisors L3C

URUGUAY

GRAFTZ NUÑFZ

Isabel Abarno

MUNDI

Olivera Abogados

Juan Manoel Albacete

Guyer & Regules, member of Lex

Fox Rothschild LLP

SHAWNCOULSON LLP

Samuel Nolen

Aileen Nowlan

Darrell Pierce

Igor Putilov

Imke Ratschko

Kenneth Rosen

Richard Rosen

Joshua Roy

Імке Ratschko PLC

Jonathan Reinstein

IIP

İΙΡ

LLP

OF LAW

Dykema

Enrique Martínez Schickendantz Asociación de Despachantes de Aduana del Uruguay

Andrea Medina Arcia Storace Fuentes Medina Arogados

Leonardo Melos Bergstein Abogados

Ignacio Mendiola Jiménez de Aréchaga, Viana & Brause

Juan Manoel Mercant Guyer & Regules, Member of Lex Mundi

Ricardo Mezzera Mezzera Abogados

Matilde Milicevic Santana Equifax - Clearing de Informes

Alejandro Miller Artola Guyer & Regules, member of Lex Mundi

Pamela Moreira Ferrere Abogados

Agustin Muzio PwC Uruguay

Juan Martín Olivera Olivera Abogados

María Concepción Olivera Olivera Abogados

Ricardo Olivera García *Olivera Abogados*

Juan Orticochea Guyer & Regules, member of Lex Mundi

Federico Otegui PwC Uruguay

Virginia Palleiro Arcia Storace Fuentes Medina Abogados

Hugo Pereira Arcia Storace Fuentes Medina Abogados

Martin Pérez Tomeo Galante & Martins

Mariana Pisón Bergstein Abogados

Walter Planells Ferrere Abogados

María José Poey Guyer & Regules, member of Lex Mundi

María Carolina Queraltó Arcia Storace Fuentes Medina Abogados

Alejandro Santi Estefan OLIVERA ABOGADOS

Mariana Saracho Guyer & Regules, member of Lex Mundi

Carolina Sarroca Arcia Storace Fuentes Medina Arogados

Eliana Sartori PwC Uruguay

Leonardo Slinger Guyer & Regules, member of Lex Mundi

Beatriz Spiess Guyer & Regules, member of Lex Mundi

Dolores Storace Arcia Storace Fuentes Medina Abogados

Alejandro Taranto Estudio Taranto

Augusto Tricotti Softron Juan Ignacio Troccoli Fischer & Schickendantz Mariana Venturino Arcia Storace Fuentes Medina Abogados

Gerardo Viñoles Viñoles Arquitect Studio

UZBEKISTAN

Globalink Logistics Group International Legal Group

PwC Uzbekistan Uzbekenergo

Dilshod S. Abduraimov Yoon & Yang LLC

Zulfiya Akchurina GRATA Law Firm

Mels Akhmedov BAS Law Firm

Natalya Apukhtina Dentons

Umid Aripdjanov Colibri Law Firm

Nail Hassanov Leges Advokat Law Firm

Anvar Ikramov

Ashur Law Firm Mouborak Kambarova

Dentons Khurshid Kasimdzhanov

M&M MILITZER & MÜNCH Nurali Eshibaevich Khalmuratov National Institute of Credit Information (NICI) of the Central Bank of the Republic of Uzbekistan

Shukhrat Khudayshukurov Advokat-Himoya Law Office

Laziza Rakhimova GRATA Law Firm Mirzaaziz Ruziev

GRATA Law Firm Jamol Ryskiyev

Legalmax Law Firm Muzaffar Salomov

Credit Bureau "Credit Information Analitic Centre" LLC

Nizomiddin Shakhabutdinov Leges Advokat Law Firm Nargiza Turgunova

GRATA Law Firm Laziza Walter

GRATA Law Firm Arlan Yerzhanov GRATA Law Firm

Shuhrat Yunusov BAS Law Firm

VANUATU

DEPARTMENT OF ENVIRONMENTAL PROTECTION & CONSERVATION (DEPC)

Fr8 Logistics Ltd. Vanuatu Financial Services Commission

Tony Joel Alvos UNELCO

Loïc Bernier Caillard & Kaddour

Garry Blake Ridgway Blake Lawyers

Astrid Boulekone Vanuatu Chamber of Commerce Andv Cottam

NATIONAL BANK OF VANUATU

Paul de Montgolfier Cabinet AJC, an independent correspondent member of DFK International

Frederic Derousseau Vate Electrics

Delores Elliott Data Bureau (Vanuatu) Limited

Silas Charles Hakwa Silas Charles Hakwa & Associates

Didier Hamel-Landry Cabinet AJC, an independent correspondent member of DFK International

Remy Janet

Colin B. Leo Colin Bright Leo Lawyers

Philippe Mehrenberger UNELCO

Mark Pardoe South Sea Shipping Ltd.

Harold Qualao Qualao Consulting Ltd. QCL

Katua Rezel Department of Lands, Surveys & Records

Evelyne Robert Ridgway Blake Lawyers

Martin Saint Hilaire Cabinet AJC, an independent correspondent member of DFK International Mark Stafford

BARRETT & PARTNERS

VENEZUELA, RB

Yanet Aguiar Despacho de Abogados miembros de Norton Rose Fulbright, S.C.

Juan Enrique Aigster Hoet Pelaez Castillo & Duque

Servio T. Altuve Jr. Servio T. Altuve R. & Asociados

Cesar Casas Torres Casas Rincon Gonzalez Rubio & Asociados

Sergio Casinelli Despacho de Abogados miembros de Norton Rose Fulbright, S.C.

Mariano De Alba Despacho de Abogados miembros de Norton Rose Fulbright, S.C.

Arturo De Sola Lander De Sola Pate & Brown, Abogados - Consultores

Juan Domingo Cordero Baker & McKenzie

Carlos Domínguez Hernández Hoet Pelaez Castillo & Duque

Maria Gabriela Galavis Hoet Pelaez Castillo & Duque

Jose Garcia PwC Venezuela

Jose Alfredo Giral Baker & McKenzie

Andres Gonzalez Crespo Casas Rincon Gonzalez Rubio & Asociados

Diego Gonzalez Crespo Casas Rincon Gonzalez Rubio & Asociados

Enrique Gonzalez Rubio Casas Rincon Gonzalez Rubio & Asociados

Andres Felipe Guevara Baker & McKenzie Alfredo Hurtado Hurtado Esteban & Asociados - member of Russell Bedford International Van Dinh Thi Quynh

BEDFORD INTERNATIONAL

LVN & Associates

INDOCHINE COLINSEL

Lien Duong Hong

Quang Ha Dang

Giang Ha Thi Phuong

Than Tam Hoang KTC Assurance & Business

BEDFORD INTERNATIONAL

Le Hong Phong Bizconsult Law Firm

Tran Quang Huy

Kim Ngoan Huynh

Jean Claude Junin

SDV LOGISTICS

Anh Tuan Le

BANK OF VIETNAM

Indochine Counsel

Le Thi Loc

YKVN

Thuy Le Nguyen Huy

Huynh Tuong Long

Tien Ngoc Luu

Tran Dinh Muoi

Duv Minh Ngo

Tung Ngo Thanh

Bui Thi Thanh Ngoc

Nguyen Duc Ngoc

Tuyen Ngoc Nguyen

Nguyen Ngoc Oanh

Indochine Counsel

BAKER & MCKENZIE

Khanh Ly Nguyen

BEDFORD INTERNATIONAL

Minh Tuan Nguyen

VIET PREMIER LAW LTD.

Linh D. Nguyen

Oanh Nguyen

BAKER & MCKENZIE

VILAF - Hong Duc Law Firm

PCB Credit Information Joint

Ho Chi Minh City Power Corporation (EVN HCMC)

Hoang Kim Oanh Nguyen

KTC Assurance & Business Advisors - member of Russell

VILAF - HONG DUC LAW FIRM

SEAREFICO

DS Avocats

STOCK COMPANY

VBLAW

VISION & ASSOCIATES

Gide Loyrette Nouel, member of I fx Mundi

Hai Long Khuat

INDOCHINE COLINSEL

YKVN

LEX MUNDI

Nguyen Thi Hong Van

VILAF - HONG DUC LAW FIRM

GIDE LOYRETTE NOUEL, MEMBER OF

CREDIT INFORMATION CENTRE - STATE

Thang Huynh DFDL Mekong Law Group

Advisors - member of Russell

GIDE LOYRETTE NOUEL, MEMBER OF

Dang The Duc

PwC VIETNAM

Thu Ha

Lex Mundi

PwC VIETNAM

KTC Assurance & Business Advisors - member of Russell

PwC VIETNAM

Thuy Linh Do

Linh Doan

Gabriela Longo Palacios, Ortega y Asociados Pedro Mendoza

Mendoza Davila Toledo

Maritza Meszaros Baker & McKenzie

Amavris Muñoz

Bruno Paredes

Logistika TSM

- Consultores

CONAPRI

CONAPRI

Deysi Patiño Ortega

Eduardo Porcarelli

PALACIOS ORTEGA Y ASOCIADOS

Juan Carlos Pró-Rísquez

NORTON ROSE FULBRIGHT, S.C.

Melissa Puga Santaella

José Alberto Ramirez

Eduardo Ruesga

Francisco Seijas

Sara Trimboli

John Tucker

Baker & McKenzie

Felipe Urdaneta

AMERICAS INTERACTIVA

Laura Silva Aparicio

PWC VENEZLIELA

HOET PELAEZ CASTILLO & DUQUE

Pedro Saghy Despacho de Abogados miembros de

NORTON ROSE FULBRIGHT, S.C.

HOET PELAEZ CASTILLO & DUQUE

HOET PELAEZ CASTILLO & DUQUE

Carlos Velandia Sanchez

REGISTRAL (AVEDER)

Bernardo Wallis

losé Vivas

VIETNAM

UNIVERSITY

LEX MUNDI

Nguven Anh Thu

Frederick Burke

BAKER & MCKENZIE

Samantha Campbell

Giles Thomas Cooper

Phuong Dzung Dang

VISION & ASSOCIATES

Nguyen Dang Viet

BIZCONSULT LAW FIRM

DUANE MORRIS LLC

GIDE LOYRETTE NOUEL, MEMBER OF

I AWYER

DATACRÉDITO - EXPERIAN VENEZUELA

Asociación Venezolana de Derecho

Despacho de Abogados miembros de Norton Rose Fulbright, S.C.

PANALPINA WORLD TRANSPORT LLP

University of Economics and

Business, Vietnam National

DESPACHO DE ABOGADOS MIEMBROS DE

Lorena Mingarelli Lozzi De Sola Pate & Brown, Abogados - Consultores

HOFT PELAEZ CASTILLO & DUOLE

José Manuel Ortega Pérez

Palacios, Ortega y Asociados

PALACIOS, ORTEGA Y ASOCIADOS

Luis Esteban Palacios Wannoni

John R. Pate De Sola Pate & Brown, Abogados Phuc Nguyen Mayer Brown JSM (Vietnam)

Thanh Hai Nguyen Baker & McKenzie

Trang Nguyen Credit Information Centre - State Bank of Vietnam

Tram Nguyen Huyen Gide Loyrette Nouel, member of Lex Mundi

Tam Nguyen Tinh Gide Loyrette Nouel, member of I fx Mundi

Lien Huong Nguyer Mayer Brown JSM

Hung Duy Pham KTC Assurance & Business Advisors - member of Russell Bedford International

Quynh Pham Si Hai VILAF - Hong Duc Law Firm

Vu Anh Phan Indochine Counsel

Hyunh Truong Que Phuong Prime Construction & Trading Co, Ltd.

Cristian Predan

Dang Anh Quan Truong Nhat Quang

YKVN Nguyen Que Tam CSP LEGAL LLC

CSP LEGAL LLC Yee Chung Seck Baker & McKenzie

Orsolya Szotyory-Grove Mayer Brown JSM

Van Anh Thai KTC Assurance & Business Advisors - member of Russell Bedford International

Le Thanh Phong Duane Morris LLC

Tan Heng Thye CSP LEGAL LLC

Antoine Toussaint Gide Loyrette Nouel, member of Lex Mundi Chi Anh Tran Baker & McKenzie

Quang Tran Indochine Counsel

Quang Tuong Tran Indochine Counsel

Bac Tran Phuong LuatViet - Advocates & Solicitors

Giang Truong SDV Logistics

Nam Hoa Truong Indochine Counsel

Nguyen Anh Tuan DP Consulting Ltd.

Thuy Duong Van Baker & McKenzie

Anh Thu Vu Mayer Brown LLP

Dzung Vu LVN & Associates

Son Ha Vuong Vision & Associates

WEST BANK AND GAZA

Hani Abdel Jaldeh

Ata Al Biary Haytham L. Al-Zubi AL-ZUBI LAW OFFICE Mohammad Amarneh EU Police Mission in the Palestinian Territories (EUPOL COPPS) Yaser Al-Adimi

CONSTRUCTION & TRADE

Khaled Al-Buraihi

LEGAL SERVICES

OFFICE (ALCO)

Ali Al-Hebshi

OFFICE (ALCO)

Abdalla Al-Meqbeli

Walaa Al-Megbeli

Al-Hasan Al-Qotary

Ismail Ahmed Alwazir

Abdulla Farouk Luqman

Zuhair Abdul Rasheed

LAW OFFICES OF SHEIKH TARIQ

Khaled Mohammed Salem Ali

Luqman Legal Advocates & Legal

LEGAL RESEARCH

CONSULTANTS

Esam Nadeesh

OFFICE (ALCO)

Abdullah

CONSULTANTS

Saeed Sobbi

SAFED HASSAN SOHRI

AL SUWAIDI & COMPANY

AL SUWAIDI & COMPANY

Khaled Hassan Zaid

Yemen Chamber of Shipping

Chipampe Chansa-Kalonga

PATENTS AND COMPANIES REGISTRATION

Bonaventure Chibamba Mutale

Chibesakunda & Company, member

Mwelwa Chibesakunda

CORPUS LEGAL PRACTITIONERS

BUILDING INSPECTION AND CITY

OF DIA PIPER GROUP

Sydney Chisenga

Emmanuel Chulu

Hamukombo Collins

PLANNING DEPARTMENT

Harjinder Dogra

Arshad A. Dudhia

Robin Durairajah

OF DLA PIPER GROUP

Charles Haanyika

Mubanga Kangwa

OF DLA PIPER GROUP

Mutale Kasonde

UTHINK LIMITED

MUSA DUDHIA & COMPANY

Chibesakunda & Company, member

Chibesakunda & Company, member

CHIBESAKUNDA & COMPANY, MEMBER

PwC Zambia

PwC Zambia

Taha Tawawala

Nigel Truscott

ZAMBIA

Fuis & Co

AGENCY (PACRA)

Hashimi

Abdul Gabar A. Al-Adimi for

Khaled Al-Buraihi for Advocacy &

Mohamed Taha Hamood Al-

Монамед Тана Намоод & Со.

Advocacy and Legal Consultations

Advocacy and Legal Consultations

ABDALLA AL-MEQBELI & ASSOCIATES

ABDALLA AL-MEQBELI & ASSOCIATES

Alwazir Consultants, Advocates &

LUQMAN LEGAL ADVOCATES & LEGAL

Advocacy and Legal Consultations

RUSSELL BEDFORD INTERNATIONAL

Abdulkader Al-Hebshi

Moayad Amouri PwC Thaer Amro

Amro & Associates Law Office Hanna Atrash CMG

Nada Atrash Architecture & Design

Firas Attereh Hussam Attereh Group for Legal Services

Nizam Ayoob Ministry of National Economy

Ali Faroun Palestinian Monetary Authority

Philip Farrage BDO

Maher Hanania Equity Legal Group

George Handal

Bethlehem Freight Samir Hulileh

PADICO Holdings

Hiba I. Husseini Husseini & Husseini

Rami Husseini Husseini & Husseini

Bilal Kamal Ittqan Attorneys-at-Law

Rasem Kamal Kamal & Associates - Attorneys and Counsellors-at-Law

Mohamed Khader LAUSANNE TRADING CONSULTANTS

Emir Mushahwar Law Offices of Nabil A. Mushahwar

Absal Nusseibeh Husseini & Husseini

Samer Odeh Land Registration

Wael Saadi PwC

Samir Sahhar HLB Samır B. Sahhar Certified Public Accountants

Kareem Fuad Shehadeh A.F. & R. Shehadeh Law Office

Nadeem Shehadeh A.F. & R. Shehadeh Law Office Raja Shehadeh

A.F. & R. Shehadeh Law Office Husein Sholi

JUSTICE SECTOR ASSISTANCE PROJECT - JSAPII

Maysa Sirhan Palestinian Monetary Authority

YEMEN, REP.

Central Bank of Yemen Khalid Abdullah Sheikh Mohammed Abdullah Sons (est. 1927) Tariq Abdullah Law Offices of Sheikh Tariq Abdullah

Fernas Al Meqbeli Abdalla Al-Meqbeli & Associates

Walaa Al Meqbeli Abdalla Al-Meqbeli & Associates

of DLA Piper Group Perine N. Kasonde Environmental Council of Zambia Vincent Malambo Malambo and Company

Clyde Mbazima Chibesakunda & Company, member of DLA Piper Group

Harriet Mdala Musa Dudhia & Company

Jyoti Mistry PwC Zambia

Robert Mlanzi Building Inspection and City Planning Department

Chansa Mulela CHIBESAKUNDA & COMPANY, MEMBER OF DLA PIPER GROUP

Chintu Y. Mulendema CYMA

Chiluba Mumba ENERGY REGULATION BOARD (ERB)

Mutule Museba Corpus Legal Practitioners

Nchima Nchito Nchito and Nchito Advocates

Kangwa Francis Ngomba Building Inspection and City Planning Department

Kanti Patel Christopher Russell Cook & Co.

Solly Patel Christopher Russell Cook & Co.

Rodwyn Peterson Chibesakunda & Company, member of DLA Piper Group

Miriam Sabi ZRA - Taxpayer Services

W.P. Saunders BDO Zambia Audit Services

John Serlemitsos Platinum Gold Equity

Valerie Sesia Customized Clearing And Forwarding Ltd.

Sharon K. Sichilongo Zambia Development Agency

Mildred Stephenson Credit Reference Bureau Africa

Dumisani Tembo Dumisani Tembo & Company

Marcus Tnzonzo Sikaulu Lungu Mupeso Legal Practitijoners

Lungisani Zulu University of Zambia

ZIMBABWE

Mark Badenhorst PwC South Africa

Richard Beattie The Stone/Beattie Studio

Tim Boulton Manica Africa Pty. Ltd. Peter Cawood PwC ZIMBABWE

Antony Chagonda Sawyer & Mkushi

Pauline Chamunorwa *Guтu & Cнікоwero* Benjamin Chikowero

Gutu & Chikowero Grant Davies

Manica Africa Pty. Ltd. Paul De Chalain

PwC South Africa Beloved Dhlakama

DHLAKAMA B. ATTORNEYS

ACKNOWLEDGMENTS **305**

Canaan Farirai Dube Dube, Manikai and Hwacha Legal Practitioners - DMH Commercial Law Chambers

Farayi Dyirakumunda Expert Decision Systems Zimbabwe

Paul Fraser

LOFTY & FRASER

Daniel Garwe

Jessica Gracie

GILL, GODLONTON & GERRANS

Dube, Manikai and Hwacha Legal Practitioners - DMH Commercial

Dube, Manikai and Hwacha Legal Practitioners - DMH Commercial

Zimbabwe Electricity Transmission

Dube, Manikai and Hwacha Legal Practitioners - DMH Commercial

Abraham Kudzai Maguchu

GILL, GODLONTON & GERRANS

Obert Chaurura Gutu

Edwin Isaac Manikai

& DISTRIBUTION COMPANY

GUTU & CHIKOWERO

Selby Hwacha

LAW CHAMBERS

I AW CHAMBERS

R.T. Katsande

LAW CHAMBERS

Manuel Lopes

PWC ZIMBABWE

Memory Mafo

Rita Makarau

David Masaya

PWC ZIMBARWE

PRACTITIONERS

Lloyd Mhishi

H.P. Mkushi

Evans Moyo

Sawyer & Mkushi

Sternford Moyo

Gloria Mawarire

SCANIEN & HOLDERNESS

HIGH COURT ZIMBABWE

Zanudeen Makorie

COGHLAN, WELSH & GUEST

MAWERE & SIBANDA LEGAL

Coghlan, Welsh & Guest

Thembiwe Mazingi

MHISHI LEGAL PRACTICE

Scanlen & Holderness

Scanlen & Holderness

Alec Muchadehama

Benjamin Mukandi

T. Muringani

Eldard Mutasa

PRACTITIONERS

PRACTITIONERS

(PVT) LTD.

HIGH COURT ZIMBABWE

Alec Tafadzwa Muza

MAWERE & SIBANDA LEGAL

Namatirai Muzarakuza

Phathisile Paula Ncube

Mawere & Sibanda Legal

GILL, GODLONTON & GERRANS

BDO TAX & Advisory Services

Freight World (Pvt) Ltd.

Duduzile Ndawana

Maxwell Ngorima

Edwell Ngwenya

GUTU & CHIKOWERO

SPEARTE

Freight World (Pvt) Ltd.

Mbidzo Muchadehama & Makoni

Peter Lloyd

PLANET

306 DOING BUSINESS 2014

John Ridgewell BCHOD and Partners Unity Sakhe Kantor & Immerman Oleen Singizi Expert Decision Systems Zimbabwe

Tinashe Zindi Scanlen & Holderness Ruvimbo Zhewe Expert Decision Systems Zimbabwe



WWW.DOINGBUSINESS.ORG



ISBN 978-0-8213-9984-2



SKU 19984